
Pittsburgh | Pitts







It's all about getting a ring.

Enjoy a sizable home-field advantage when you stock up on game day items at Giant Eagle. Bring on the blitz with authentic Italian hoagies, wings of every spice and flavor, hearty sandwich rings and more — all your tailgate favorites from Giant Eagle, where we're as fanatical about food as you are about the Steelers.



Official supermarket of the Pittsburgh Steelers.

Table of Contents

Media Information 2-18



2006 Steelers Schedule	2
2005 NFL Final Standings	3
2006 NFL Week-by-Week Schedule	4-5
Steelers Staff Directory	6-7
Important Dates	7
Heinz Field Information	8-9
Steelers Media Guidelines	10-13
Steelers Community Relations Programs	14-18

Football Staff 19-46



Bill Cowher Bio	20-25
Coaches/Scouts/Staff bios	26-46

2006 Players 47-290



48-259
260-268
269-276
277-285
286-287
288-289
290

2005 Season in Review 291-318



Final Regular Season Statistics	292-293
Regular Season Game Summaries	294-309
Postseason Game Summaries	310-313
Starting Lineups	314-315
Season Highs	316

Cover and Photos: Pittsburgh Steelers/Mike Fabus

Steelers History 317-386



History of the Steelers	318-323
Steelers Longest Plays	324
Opponents Longest Plays	325
Coldest/Warmest Games	326
Records at Heinz Field	326
Records/Attendance at Three Rivers Stadiu	m 327
Steelers in the Pro Bowl	328-329
Steelers Postseason Experience	330
Steelers in the Postseason	331
Steelers in the Hall of Fame	332-333
Steelers in Overtime	334
Year-by-Year Home/Away Records	334
Biggest/Wins Worst Losses	335
Scoring Highs	335
Steelers in Tie Games	335
Steelers Attendance Figures	336-337
Monday/Thursday/Saturday/Sunday Night	Results 338
Regular Season Streaks	339
When the Steelers Rush for 200-Yards	339
AFC Central/North Division Races	340-342
Steelers Quarterback Records	343
Steelers MVPs	343
All-Time Jersey Numbers	344-349
73 Years with the Steelers	350-357
Where the Steelers Finished	357
Preseason Results	358-359
Steelers vs. Opponents	360-368
Steelers vs. AFC/NFC	368
The Last Time	369
All-Time Roster	370-377
All-Time Head Coaches	377
All-Time Assistant Coaches	377
All-Time Draft Picks	378-386
Contract of the Contract of th	

Steelers Records 387-449



All-Time Leaders	388-399
Opponent Records	399
Team Records	400-402
Year-by-Year First Downs	403
Year-by-Year Offensive/Defensive Statistics	404-405
Year-by-Year Leaders	406-412
All-Time Cumulative Statistics	413-449
Notes	450-456

Steelers 2006 Schedule

Preseason Schedule



Saturday, Aug. 12, 4:05 p.m. [KDKA]

at Arizona Cardinals



Saturday, Aug. 19, 8:00 p.m. (KDKA)

Minnesota Vikings




SAME

Friday, Aug. 25, 8:00 p.m. (ESPN) at Philadelphia Eagles

Thursday, Aug. 31, 7:30 p.m. (KDKA)

Carolina Panthers



Regular Season Schedule



Thursday, Sept. 7, 8:30 p.m. [NBC]

Miami Dolphins



Monday, Sept. 18, 8:30 p.m. [ESPN]

at Jacksonville Jaguars

1EK

Sunday, Sept 24, 1:00 p.m. [CBS]

Cincinnati Bengals

WEEK 4

Sunday, Oct. 1 **Bye Week**



Sunday, Oct. 8, 8:15 p.m. (NBC) at San Diego Chargers



Sunday, Oct. 15, 4:15 p.m. (CBS)

Kansas City Chiefs



Sunday, Oct. 22, 1:00 p.m. [CBS]

at Atlanta Falcons



Sunday, Oct. 29, 4:15 p.m. (CBS)

at Oakland Raiders



Sunday, Nov. 5, 4:15 p.m. [CBS]

Denver Broncos

Sunday, Nov. 12, *1:00 p.m. (Fox)

New Orleans Saints



WEEK 11

WEEK 12

WEEK 13

Sunday, Nov. 19, *1:00 p.m. [CBS at Cleveland Browns

Sunday, Nov. 26, *1:00 p.m. [CBS] at Baltimore Ravens



Sunday, Dec. 3, *1:00 p.m. (Fox) **Tampa Bay Buccaneers**



Thursday, Dec. 7, 8:00 p.m. (NFL Network)

Cleveland Browns



Sunday, Dec. 17, *1:00 p.m. [CBS]



at Carolina Panthers



Sunday, Dec. 24, 1:00 p.m. [CBS] **Baltimore Ravens**



Sunday, Dec. 31, *1:00 p.m. (CBS) at Cincinnati Bengals



* Game times are subject to change.



2005 Final Standings

American Foo	otball C	onfer	ence				National Foot	ball Co	onfere	nce			
EAST DIVISIO	N						EAST DIVISION						
	W	L	T	Pct.	Pts	OP		W	L	T	Pct.	Pts	OF
y-New England	10	6	0	.625	379	338	y-New York Giants	11	5	0	.688	422	314
Miami	9	7	0	.562	318	317	x-Washington	10	6	0	.625	359	293
Buffalo	5	11	0	.312	271	367	Dallas	9	7	0	.600	325	308
New York Jets	4	12	0	.250	240	355	Philadelphia	6	10	0	.375	310	388
NORTH DIVIS	ION						NORTH DIVISION	ON					
	W	L	T	Pct.	Pts	OP		W	L	T	Pct.	Pts	OF
y-Cincinnati	11	5	0	.688	421	350	y-Chicago	11	5	0	.688	260	202
x-Pittsburgh	11	5	0	.688	389	258	Minnesota	9	7	0	.562	306	344
Baltimore	6	10	0	.375	265	299	Detroit	5	11	0	.312	254	345
Cleveland	6	10	0	.375	232	301	Green Bay	4	12	0	.250	298	344
SOUTH DIVISI	ION						SOUTH DIVISION						
	W	L	T	Pct.	Pts	OP		W	L	T	Pct.	Pts	OF
*y-Indianapolis	14	2	0	.875	439	247	y-Tampa Bay	11	5	0	.688	300	274
x-Jacksonville	12	4	0	.750	361	269	x-Carolina	11	5	0	.688	391	259
Tennessee	4	12	0	.250	299	421	Atlanta	8	8	0	.500	351	341
Houston	2	14	0	.125	260	431	New Orleans	3	13	0	.188	235	398
WEST DIVISIO	IN						WEST DIVISION	N					
	W	L	T	Pct.	Pts	OP		W	L	T	Pct.	Pts	OF
y-Denver	13	3	0	.812	395	258	*y-Seattle	13	3	0	.812	452	271
Kansas City	10	6	0	.625	403	325	St. Louis	6	10	0	.375	363	429
San Diego	9	7	0	.562	418	312	Arizona	5	11	0	.312	311	387
Oakland	4	12	0	.250	290	383	San Francisco	4	12	0	.250	239	428



Wild Card Weekend

SATURDAY, JAN. 7, 2006

NFC: Washington 17, at Tampa Bay 10 AFC: New England 28, Jacksonville 3

SUNDAY, JAN. 8, 2006

NFC: Carolina 23, N.Y. Giants O. AFC: Pittsburgh 31, Cincinnati 17

Divisional Playoffs

SATURDAY, JAN. 14, 2006

NFC: Seattle 20, Washington 10

AFC: Denver 27, New England 13 SUNDAY, JAN. 15, 2006

AFC: Pittsburgh 21, Indianapolis 18 NFC: Carolina 29, Chicago 21

Championship Games

SUNDAY, JAN. 22, 2006

AFC: Pittsburgh 34, Denver 17 NFC: Seattle 34, Carolina 14

Super Bowl XL

SUNDAY, FEB. 5, 2006 AT FORD FIELD IN DETROIT, MICH. Pittsburgh 21, Seattle 10

AFC - NFC Pro Bowl

SUNDAY, FEB. 12, 2006, HONOLULU, HAWAII

NFC 23, AFC 17

46. Atlanta At New Orleans

8:30

PITTSBURGH Steelers

2006 National Football League Schedule

We	eek 1		W	eek 4		W	eek7	
Fox	-Tv National Weekend			S-Ty National Weekend			C-Tv National Weekend	
	rsday, September 7			nday, October 1			iday, October 22	
1.	Miami At Pittsburgh	8:30		s: Denver, N.Y. Giants, Pittsburgh, Tarr	ра Вац		s: Baltimore, Chicago, New Orleans	. St.
Sun	day, September 10		47.		1:00		s, San Francisco, Tennessee	772
2.	Atlanta At Carolina	1:00	48.	San Diego At Baltimore	1:00	88.	Pittsburgh At Atlanta	1:00
3.	New Orleans At Cleveland	1:00	49.	Minnesota At Buffalo	1:00	89.	New England At Buffalo	1:00
4.	Seattle At Detroit	1:00	50.	New Orleans At Carolina	1:00	90.	Carolina At Cincinnati	1:00
5.	Philadelphia At Houston	1:00	51.	Miami At Houston	1:00	91.	Jacksonville At Houston	1:00
6.	Cincinnati At Kansas City	1:00	52.	San Francisco At Kansas City	1:00	92.	San Diego At Kansas City	1:00
7.	Buffalo At New England	1:00	53.	Indianapolis At N.Y. Jets	1:00	93.	Green Bay At Miami	1:00
8.	Denver At St. Louis	1:00	54.	Dallas At Tennessee	1:00	94.	Detroit At N.Y. Jets	1:00
9.	Baltimore At Tampa Bay	1:00	55.	Detroit At St. Louis	4:05	95.	Philadelphia At Tampa Bay	1:00
10.		1:00	56.	New England At Cincinnati	4:15	96.	Denver At Cleveland	4:05
11.	San Francisco At Arizona	4:15	57.	Cleveland At Oakland	4:15	97.	Washington At Indianapolis	4:15
12.	Chicago At Green Bay	4:15	58.	Jacksonville At Washington	4:15	98,	Arizona At Oakland	4:15
13.		4:15	59.	Seattle At Chicago	8:15	99.	Minnesota At Seattle	4:15
	Indianapolis At N.Y. Giants	8:15		nday, October 2			nday, October 23	0.00
	day, September 11		60.	Green Bay At Philadelphia	8:30	100	I. N.Y. Giants At Dallas	8:30
	Minnesota At Washington	7:00	W	eek 5		W	eek 8	
16.	San Diego At Oakland	10:15				P. D.	To be a second of the second	
We	ek 2			K-Tv National Weekend			S-Tv National Weekend	
-				nday, October B			iday, October 29	
	-Tv Hational Weekend			s: Atlanta, Cincinnati, Houston, Sea		45.0	s: Buffalo, Detroit, Miami, Washingt	
	day, September 17	0.00	61.		1:00		. San Francisco At Chicago . Atlanta At Cincinnati	1:00
	Tampa Bay At Atlanta	1:00	62.	Buffalo At Chicago	1:00			
18.	Oakland At Baltimore	1:00	63.	St. Louis At Green Bay	1:00		. Arizona At Green Bay . Seattle At Kansas City	1:00
19.	9	1:00	64.	Tennessee At Indianapolis	1:00		. Baltimore At New Orleans	1:00
20.	Cleveland At Cincinnati	1:00	65.		1:00			1:00
21.	Contract of the Contract of th	1:00	66.	Miami At New England	1:00		. Tampa Bay At N.Y. Giants . Jacksonville At Philadelphia	1:00
22.	Houston At Indianapolis	1:00	67.	Service Branch Color Color Color	1:00		. Houston At Tennessee	1:00
23.		1:00	68.	Washington At N.Y. Giants	1:00		. St. Louis At San Diego	4:05
24.		1:00	69.	Kansas City At Arizona	4:05		N.Y. Jets At Cleveland	4:15
25.		1:00	70.		4:05		. Indianapolis At Denver	4:15
26. 27.	St. Louis At San Francisco Arizona At Seattle	4:05	72.	Dakland At San Francisco Dallas At Philadelphia	4:05		. Pittsburgh At Oakland	4:15
28.	CHECK DECIME	4:05			8:15		. Dallas At Carolina	8:15
29.	Kansas City At Denver	4:15	73.		8:15		nday, October 30	0.13
30.	New England At N.Y. Jets	4:15 4:15	74.	nday, October 9	8:30		. New England At Minnesota	8:30
31.	Tennessee At San Diego		14.	Baltimore At Denver	8:30	114	. New England At Millinesota	0,50
	Washington At Dallas	8:15	W	eek 6		W	eek 9	
32.	Pittsburgh At Jacksonville	8:30	CD	S-Ty National Weekend		CR	S-Tv National Weekend	
JE.	Pittsburgh At Jacksonville	0:30					day, November 5	
We	ek 3			nday, October 15 s: Cleveland, Green Bay, Indianapol	it.		s: Arizona, Carolina, N.Y. Jets, Phila	dalahir
env	-Tv National Weekend			s: Cievelana, Green Bay, Indianapol ksonville, Minnesota, New England	15,		. Cincinnati At Baltimore	1:00
	day, September 24		75.	N.Y. Giants At Atlanta	1:00		. Green Bay At Buffalo	1:00
	: Dallas, Kansas City, Dakland, Sa	- Diagra	76.	Carolina At Baltimore	1:00		. Miami At Chicago	1:00
	N.Y. Jets At Buffalo	1:00	77.	Houston At Dallas	1:00		. Atlanta At Detroit	1:00
34.	Green Bay At Detroit	1:00	78.	Buffalo At Detroit	1:00		. Tennessee At Jacksonville	1:00
	Washington At Houston	1:00	79.	Philadelphia At New Orleans	1:00		. Houston At N.Y. Giants	1:00
36.	Jacksonville At Indianapolis	1:00	80.	Seattle At St. Louis	1:00		. Kansas City At St. Louis	1:00
	Tennessee At Miami	1:00	81.	Cincinnati At Tampa Bay	1:00		. New Orleans At Tampa Bay	1:00
38.	Chicago At Minnesota	1:00	82.	Tennessee At Washington	1:00		. Dallas At Washington	1:00
39.		1:00	83.	Miami At N.Y. Jets	4:15		. Minnesota At San Francisco	4:05
40.	Carolina At Tampa Bay	1:00	84.	Kansas City At Pittsburgh	4:15		. Denver At Pittsburgh	4:15
41.	Control of the Contro	4:05	85.	San Diego At San Francisco	4:15		. Cleveland At San Diego	4:15
42.		4:15	86.	Oakland At Denver	8:15		. Indianapolis At New England	8:15
	Philadelphia At San Francisco	4:15		nday, October 16			nday, November 6	
	N.Y. Giants At Seattle	4:15	87.		8:30		. Oakland At Seattle	8:30
	Denver At New England	8:15						
		40.00		er Games grouped by early, la				

2006 National Football League Schedule

Week 10	
FOX-Tv National Weekend	
Sunday, November 12	
129. Cleveland At Atlanta	1:00
130. San Diego At Cincinnati	1:00
131. San Francisco At Detroit	1:00
132. Buffalo At Indianapolis	1:00
133. Houston At Jacksonville	1:00
134. Kansas City At Miami	1:00
135. Green Bay At Minnesota	1:00
136. N.Y. Jets At New England	1:00
137. Chicago At N.Y. Giants	1:00
138. Washington At Philadelphia	1:00
139. New Orleans At Pittsburgh	1:00
140. Baltimore At Tennessee	1:00
141. Denver At Oakland	4:05
142. Dallas At Arizona	4:15
143. St. Louis At Seattle	4:15
NBC Game TBD	8:15
Monday, November 13	
144. Tampa Bay At Carolina	8:30
Wooled	

CBS-Tv National Weekend

Sunday, November 19	
145, Atlanta At Baltimore	1:00
146. St. Louis At Carolina	1:00
147. Pittsburgh At Cleveland	1:00
148. Indianapolis At Dallas	1:00
149. New England At Green Bay	1:00
150. Buffalo At Houston	1:00
151. Oakland At Kansas City	1:00
152. Minnesota At Miami	1:00
153. Cincinnati At New Orleans	1:00
154. Chicago At N.Y. Jets	1:00
155. Tennessee At Philadelphia	1:00
156. Washington At Tampa Bay	1:00
157. Detroit At Arizona	4:05
158. Seattle At San Francisco	4:05
159. San Diego At Denver	4:15
NBC Game TBD	8:15
Monday, November 20	
160. N.Y. Giants At Jacksonville	8:30

Week 12

FOX-Ty National Weekend

Thursday, November 23	
161. Miami At Detroit	12:30
162. Tampa Bay At Dallas	4:15
163. Denver At Kansas City	8:00
Sunday, November 26	
164. New Orleans At Atlanta	1:00
165. Pittsburgh At Baltimore	1:00
166. Jacksonville At Buffalo	1:00
167. Cincinnati At Cleveland	1:00
168. Philadelphia At Indianapolis	1:00
169. Arizona At Minnesota	1:00
170. Chicago At New England	1:00
171, Houston At N.Y. Jets	1:00
172. San Francisco At St. Louis	1:00
173. N.Y. Giants At Tennessee	1:00
174. Carolina At Washington	1:00
175. Oakland At San Diego	4:05
NBC Game TBD	8:15
Monday, November 27	
176. Green Bay At Seattle	8:30

FOX-Ty National Weekend	
Thursday, November 30	
177. Baltimore At Cincinnati	8:00
Sunday, December 3	
178. San Diego At Buffalo	1:00
179. Minnesota At Chicago	1:00
180. Kansas City At Cleveland	1:00
181. N.Y. Jets At Green Bay	1:00
182. Jacksonville At Miami	1:00
183. Detroit At New England	1:00
184. San Francisco At New Orleans	1:00
185. Dallas At N.Y. Giants	1:00
186. Tampa Bay At Pittsburgh	1:00
187. Arizona At St. Louis	1:00
188. Indianapolis At Tennessee	1:00
189. Atlanta At Washington	1:00
190. Houston At Oakland	4:05
191. Seattle At Denver	4:15
NBC Game TBD	8:15
Monday, December 4	
192. Carolina At Philadelphia	8:30

CBS-Tv National Weekend

Thursday, December 7	
193. Cleveland At Pittsburgh	8:00
Sunday, December 10	
194. N.Y. Giants At Carolina	1:00
195. Oakland At Cincinnati	1:00
196. New Orleans At Dallas	1:00
197. Minnesota At Detroit	1:00
198. Tennessee At Houston	1:00
199. Indianapolis At Jacksonville	1:00
200. Baltimore At Kansas City	1:00
201. New England At Miami	1:00
202. Buffalo At N.Y. Jets	1:00
203, Atlanta At Tampa Bay	1:00
204. Philadelphia At Washington	1:00
205. Seattle At Arizona	4:05
206. Green Bay At San Francisco	4:05
207. Denver At San Diego	4:15
NBC Game TBD	8:15
Monday, December 11	
208. Chicago At St. Louis	8:30

Week 15

FOX-Ty National Weekend	
Thursday, December 14	
209. San Francisco At Seattle	8:00
Saturday, December 16	
210. Dallas At Atlanta	8:00
Sunday, December 17	
211. Cleveland At Baltimore	1:00
212. Miami At Buffalo	1:00
213. Pittsburgh At Carolina	1:00
214. Tampa Bay At Chicago	1:00
215. Detroit At Green Bay	1:00
216. N.Y. Jets At Minnesota	1:00
217. Houston At New England	1:00
218. Washington At New Orleans	1:00
219. Philadelphia At N.Y. Giants	1:00
220. Jacksonville At Tennessee	1:00
221. Denver At Arizona	4:05
222. Kansas City At San Diego	4:05
223. St. Louis At Oakland	4:15
NBC Game TBD	8:15
Monday, December 18	

224. Cincinnati At Indianapolis

CBS-Tv National Weekend	
Thursday, December 21	
225. Minnesota At Green Bay	8:00
Saturday, December 23	
226. Kansas City At Oakland	8:00
Sunday, December 24	
227. Carolina At Atlanta	1:00
228. Tennessee At Buffalo	1:00
229. Tampa Bay At Cleveland	1:00
230. Chicago At Detroit	1:00
231. Indianapolis At Houston	1:00
232. New England At Jacksonville	1:00
233. New Orleans At N.Y. Giants	1:00
234. Baltimore At Pittsburgh	1:00
235. Washington At St. Louis	1:00
236. Arizona At San Francisco	4:05
237. Cincinnati At Denver	4:15
238. San Diego At Seattle	4:15
Monday, December 25	
239. Philadelphia At Dallas	5:00
240. N.Y. Jets At Miami	8:30
Contract of the Contract of th	-

CBS-Tv & FDX-TV National Week	end
Saturday, December 30	
241. N.Y. Giants At Washington	8:00
Sunday, December 31	
242. Buffalo At Baltimore	1:00
243. Green Bay At Chicago	1:00
244. Pittsburgh At Cincinnati	1:00
245. Detroit At Dallas	1:00
246. Cleveland At Houston	1:00
247. Miami At Indianapolis	1:00
248. Jacksonville At Kansas City	1:00
249. St. Louis At Minnesota	1:00
250. Carolina At New Orleans	1:00
251. Oakland At N.Y. Jets	1:00
252. Atlanta At Philadelphia	1:00
253. Seattle At Tampa Bay	1:00
254. New England At Tennessee	1:00
255. San Francisco At Denver	4:15
256. Arizona At San Diego	4:15
NBC Game TBD	8:15

Postseason

Saturday, January 6 AFC & NFC Wild Card Playoffs (NBC) Sunday, January 7 AFC & NFC Wild Card Playoffs (CBS & Fox) Saturday, January 13 AFC & NFC Divisional Playoffs (CBS & Fox) Sunday, January 14 AFC & NFC Divisional Playoffs [CBS & Fox] Sunday, January 21 AFC & NFC Championship Games (CBS & Fox) Sunday, February 4 Super Bowl XLI At Dolphins Stadium, South Florida (CBS) Saturday, February 10 AFC-NFC Pro Bowl In Honolulu, Hawaii (CBS)

PITTSBURGH Steelers

Steelers Staff Directory



Administrative/Football Offices

UPMC SPORTS PERFORMANCE COMPLEX

3400 South Water Street Pittsburgh, PA 15203 Phone: 412-432-7800

Administration

Daniel M. Rooney, Chairman Arthur J. Rooney II, President John R. McGinley, Vice President Arthur J. Rooney Jr., Vice President Charles H. Noll,

Administration Advisor

Diane Lowe, Administrative Assistant

Janet Rusnak,

Administrative Assistant

Business Office

Mark Hart, Director of Business
Jim Ellenberger, Controller
Geraldine Glenn, Human Relations/
Office Coordinator

Omar Khan, Business Operations Coordinator

Jodie Spagnolli, Business Accounting Coordinator

Meghan Matesa, Payroll/Benefits Administrator

Rebecca Mihalcik,

Administrative Assistant

Kelly Serafin, Administrative Assistant

Media Relations

Dave Lockett,

Communications Coordinator

Burt Lauten, Public Relations/
Media Manager

Vicky Iuni, Administrative Assistant
Sam Kasan, Intern

Community Relations

Michele Rosenthal, Community Relations Manager Stacie Lawrence, Administrative Assistant

Photography

Mike Fabus, Team Photographer Karl Roser, Intern

Information Technology

Scott Phelps, Information Technology Manager Jon Pugliano, Intern

Steelers.com/Steelers Digest

Bob Labriola, Editor
Teresa Varley,
Assistant Editor /Website

Coaching Staff

Bill Cowher, Head Coach

Dick LeBeau, Defensive Coordinator

Ken Whisenhunt,

Offensive Coordinator

Russ Grimm, Assistant Head Coach/ Offensive Line Coach

Bruce Arians, Wide Receivers Coach Keith Butler, Linebackers Coach James Daniel, Tight Ends Coach Dick Hoak, Running Backs Coach Ray Horton, Assistant

Defensive Backs Coach

John Mitchell.

Defensive Line Coach

Darren Perry,

Defensive Backs Coach

Kevin Spencer,

Special Teams Coach
Mark Whipple, Quarterbacks Coach
Lou Spanos, Defensive Assistant
Matt Raich, Offensive Assistant
Chet Fuhrman, Conditioning Coach
Ray Jackson, Player Development
Marcel Pastoor,

Conditioning Assistant

Chrissy Bulger,

Administrative Assistant

Mia Daudet.

Administrative Assistant

Football Operations

Kevin Colbert, Director of Football Operations

Doug Whaley,

Pro Personnel Coordinator

Ron Hughes,

College Scouting Coordinator

Joe Greene, Special Assistant/

Joe Greene, Special Assistant/ Pro and College Personnel

Phil Kreidler, Pro/College Scout Mark Gorscak, College Scout

Kelvin Fisher, College Scout Bruce McNorton, College Scout

Dan Rooney, College Scout

Dave Petett, Blesto Scout

Bill Nunn, College Personnel Maureen Mannion.

Administrative Assistant Karen Mercalde,

Administrative Assistant

Brandon Hunt, Intern

Football Equipment Staff

Rodgers Freyvogel, Equipment Manager

Rich Baker, Field Manager

Video

Bob McCartney, Video Coordinator Andy Lizanich, Video Assistant Rob Brakel, Video Assistant

Athletic Training Staff

John Norwig, Head Athletic Trainer Ryan Grove,

Assistant Athletic Trainer

Ariko Iso, Assistant Athletic Trainer

Medical Staff

Dr. James P. Bradley, Physician, Orthopedic

Dr. Francis Mah, Opthalmologist

Dr. Joseph Maroon,

Neurological Surgeon

Dr. Richard Rydze, Physician, M.D.

Dr. Abraham J. Twerski,

Physician, Consultant

Dr. Anthony P. Yates, Physician, M.D.

Office Staff

Tyrone Ryan, Receptionist



Steelers Staff Directory

Marketing/Merchandise/

HEINZ FIELD

100 Art Rooney Avenue
Pittsburgh, PA 15212
Main Switchboard: 412-697-7700
Ticket Office: 412-323-1200

Marketing

Tony Quatrini, Director of Marketing Rick Giugliano, Marketing Coordinator John Wodarek, Marketing Manager Rick Fairbend, Producer/

Pete Gergely, Production Assistant Lynne Molyneaux, Marketing/

Broadcasting Manager

Community Relations Manager

Mike Marchinsky,

Marketing Assistant

John Simpson, Marketing Assistant

Breanne Mueller, Client Services

Amy Regan, Client Services

Constance M. Hoffman,

Administrative Assistant

Merchandising

EXECUTIVE OFFICES

Tim Carey, Merchandise Manager Robb Gedrys, Merchandise Division Manager – Store Operations Kristen Beers, Merchandise

Accounting Manager

Renae McNabb,

Administrative Assistant

HEINZ FIELD

Sam Rogiero, Merchandise Division Manager -Heinz Field/Distribution Janice O'Toole

Janice o Toole

Sheryl Speer

GROVE CITY OUTLETS

Brian Rogiero Stephanie Smith Debbi Gabler

MONROEVILLE MALL

Mimi Zabela Courtney Duzuk

Joyce Guerruccio

PITTSBURGH MILLS

Susan Kalafut Daniel Griffith

Mary Dattola PETERSEN EVENTS CENTER

Jim Moon

Sam DiMenno

Ticket Operations

Ben Lentz, Ticket Manager Libby Patcher, Season Ticket Assistant Ellie Sham, Ticket Office Chris McMurtrie, Ticket Office Mike Karczewski, Ticket Office

PSSI Stadium Corporation

HEINZ FIELD

900 Art Rooney Avenue Pittsburgh, PA 15212-5721 Phone: 412-697-7150

Stadium Operations

Jim Sacco, Executive Director of Stadium Management

Bruan Michaels.

Stadium Finance Coordinator

Rob Thompson,

Event Operations Coordinator

Greg Hoyer,

Event Operations Assistant

Brian Opacic, Stadium

Operations Coordinator

Don Colton,

Stadium Operations Assistant

Chris Ecton.

Sports Turf Manager

John Fox, Playing Surface Staff

Andy Lipinski, Playing Surface Staff

Aaron Ramella, Playing Surface Staff

Jim Tabaka, Shipping and

Receiving/Operations

Heidi Edwards, Amphitheater Project Coordinator

Jody Lutes,

Stadium Accounting Manager

Bernie DeLuca, Suite Manager

Cayce Little, Club Marketing/

Guest Services Manager

Maria DeNunzio, Guest Services

Dave Steiner, Audio/

Visual Technician

Geneva Jordan, Receptionist

Beth Kaniuff,

Administrative Assistant

Ken Fulton, Director of Security

Training Camp

SAINT VINCENT COLLEGE

Latrobe, PA 15650 Phone: 724-539-8515



Important Dates

July 28 – Team Reports to Camp Aug. 7 – Hall of Fame Game, Canton, Ohio

Aug. 12 – Preseason Opener at Arizona

Aug. 19 - Preseason Game vs. Minnesota

Aug. 24 - Team breaks camp

Aug. 25 – Preseason Game at Philadelphia

Aug. 29 - Roster cutdown to 65 players.

Aug. 31 – Preseason Finale vs. Carolina

Sept. 2 – Roster cutdown to 53 players

Sept. 2 – NFL Europe League exemptions expire.

Sept. 3 – Clubs may establish a practice squad of eight players.

Sept. 7-11 – NFL Kickoff Weekend 2006

Sept. 7 – Season Opener vs. Miami

2005

PITTSBURGH Steelers

Heinz Field Fun Facts

Owner: Sports and Exhibition Authority of Pittsburgh and Allegheny County

Developer: Pittsburgh Steelers

Tenants: Pittsburgh Steelers, University of Pittsburgh,

concerts, public assembly, etc.

Architect: HOK Sports

Construction Manager: Hunt Construction Group/

Mascaro (A Joint Venture)

Ground Breaking: June 18, 1999

Square Footage: 1.49 million square feet

Seating Capacity: 65,050 seats [19-21 inch wide, all

with cup holders)

Club Seating: 7,400 seats (20-21 inch wide)

Suites: 1,544 seats (129 suites totaling over 38,000

square feet)

Club Lounges: 2 each approximately 45,000 square

feet

Restrooms: 24 women's, 24 men's and 8 family. Fixtures include 487 lavatories, 835 water closets and 204 urinals.

Concessions: 47 concession stands.

Merchandise: 7 novelty stores

Locker Rooms: Steelers locker room is 6,000 square feet, Panthers locker room is 4,600 square feet and both visiting locker rooms are 2,600 square feet.

Scoreboard: 27 x 95 Sony LED Video Board [one of the NFL's largest] Aspect ratio is three times wider than a conventional TV. Six images can be shown at once or one image can fill the entire screen.

Television Sets: 400 televisions linked to main scoreboard to automatically display special notifications about the game in progress.

Playing Surface: The turf, DD GrassMaster, is natural grass and is a combination of Kentucky bluegrasses, reinforced with polypropylene fibers that are sewn vertically into the sod every ¾ of an inch. That sand based stabilization product was developed in Holland by Desso DLW Sports System in the late 1980s and has been installed in playing surfaces since 1992. The field heating system utilizes 30 miles of piping to keep the field at 62 degrees.

Sight Lines: 60 feet from sideline to first row and 25 feet from end zone to first row.

Escalators: 5

Elevators: 7 Passenger and 2 Freight

Pedestrian Ramps: 4

Coca-Cola Great Hall: Located on the ground level of the East side of Heinz Field. The Coca-Cola Great Hall is home to Pittsburgh Steelers and University of Pittsburgh memorabilia, Hall of Fame artifacts, Benkovitz, Quaker Steak & Lube and Primanti Brothers

High School Murals: Throughout Heinz Field there are 60 murals from area high schools that have won a WPIAL or City League Football Championship.

CONSTRUCTION DETAILS

Cast in Place Concrete: 48,000 cubic yards

Amount of Structural Steel: 12,000 tons

Augercast Piles: 10,442 lineal feet

Paint: 30,000 gallons (provided by PPG Industries)

Glass: 50,000 square feet (provided by PPG

Industries)

Numbers of Doors: 1,100

Miles of Railings: 7

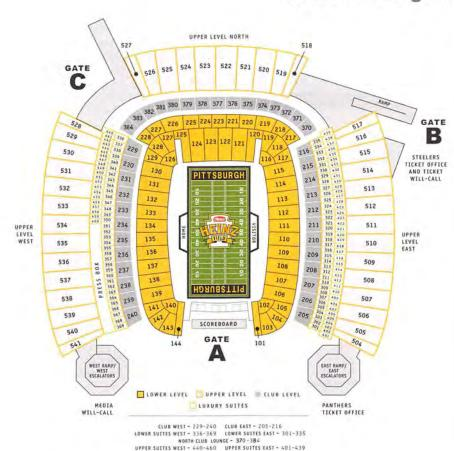
Drainage, Irrigation and Heating Pipes Under the

Field: 1.85 miles

HEINZ KETCHUP

Bottles Facts: The bottles are exact replicas - down to the embossed "57" on the bottle's neck - of the Heinz Ketchup 14 ounce glass bottle. Each bottle includes 8,000 pounds of fiberglass, 375 feet of neon tubing and 20,500 light-emitting diodes (LEDs). Each Heinz Ketchup Bottle measures 35 feet by 9 feet and each weighs 8,000 pounds, both totaling 16,000 pounds, the equivalent of 53 - 300 pound NFL linemen. If the Heinz Ketchup bottles were filled with Heinz Ketchup, they would contain 1,664,000 fluid ounces each. That is enough to give each person seated at Heinz Field at least one 14-ounce bottle of ketchup to take home. If both bottles were emptied, the entire football field would be covered in 3/4 inches of ketchup, Approximately 4,500 footballs could fit into each scoreboard ketchup bottle.

Heinz Field Diagram





z



Pittsburgh Steelers Media Guidelines

Media Relations Staff

Dave Lockett, Communications Coordinator
Burt Lauten, Public Relations/Media Manager
Vicky Iuni, Public Relations Assistant
Sam Kasan, Public Relations Intern

Media Relations Contact Information

DURING THE WEEK:

Direct - (412) 432-7820 Main - (412) 432-7800

Fax - (412) 432-7878

GAME DAY (HEINZ FIELD):

Press Box - [412] 697-7198

Media Workroom - [412] 697-7700, x-6530

Press Box Fax - [412] 697-7125

MEDIA-ONLY SITE

The Steelers Media Relations department offers a "Media Only" section on the teams website, www.steelers.com. This service enables registered media to obtain necessary game releases, stats, rosters, injury reports, quotes and much more, including media policies and information about Heinz Field. To register for this service:

Go to www.steelers.com/mediarelations/ and register as a new user below the left hand navigation bar.

Follow the instructions on the Media Relations page, and once your registration is approved, you will receive an email and can access all information.

Please email feedback@media.steelers.com with any questions or problems.

The Steelers reserve the right to deny access at the team's discretion to the Media-Only portion of the club's website.

Press Information

All Steelers press releases and weekly media packets are distributed vial email and are posted on the team's Media-Only site, www.steelers.com/mediarelations/. Most general press releases are also posted on www.steelers. com. Please see the above guidelines to register for the Steelers' Media-Only site.

Please contact Steelers media relations to be added to the team's email distribution list for all press releases and media advisories.

Media can access the latest league press information by visiting the NFL's media site at www.nflmedia.com. The NFL's official website address is www.nfl.com.

Driving Directions

DIRECTIONS TO HEINZ FIELD FROM AIRPORT:

- Take Route 60 South toward Pittsburgh, which turns into I-279 North.
- . Follow I-279 through the Fort Pitt Tunnel.
- Keep to the left and merge left to cross the Ft.
 Duquesne Bridge.

- Exit to left (Exit 11) after crossing bridge and turn left at first traffic light onto Allegheny Avenue.
- · Follow to North Shore Drive, which circles Heinz Field.

DIRECTIONS TO AIRPORT FROM HEINZ FIELD:

- Head north on Art Rooney Avenue toward Reedsdale Street.
- Turn left on Reedsdale Street and merge onto I-279 South toward I-376 East/Fort Pitt Bridge/Airport/ Monroeville.
- Continue on I-279 South and it will turn into US 22 West/US 30 West.
- . Take US 22 West toward Airport.

DIRECTIONS TO STEELERS PRACTICE FACILITY FROM AIRPORT

- Take Route 60 South toward Pittsburgh, which turns into I-279 North.
- Follow I-279 North through Fort Pitt Tunnel. Get in right lane before entering tunnel.
- Exit tunnel and follow sign toward 376 East/Monroeville.
- Get in left lane and exit left at Grant Street exit (it will be your first exit).
- Go through light and make first right turn at next light onto First Avenue.
- . Make second left turn onto "B" Street.
- . Make first right turn onto Second Avenue.
- Follow Second Avenue past Tenth Street Bridge, and all the way to the Hot Metal Bridge (29th Street).
- Turn right onto Hot Metal Street/29th Street and cross the Hot Metal Bridge.
- At the end of the bridge make an immediate left at the first light onto South Water Street.
- The Steelers offices are located in the third building on the right.

DIRECTIONS TO AIRPORT FROM STEELERS PRACTICE FACILITY

- Turn left out of parking lot and go to first light.
- . Turn right at light and cross Hot Metal Bridge.
- . Turn left at light onto Second Avenue.
- Follow Second Avenue past 10th Street Bridge (on left) and Armstrong Tunnels (on right).
- . Continue past next light and make a left on "B" Street.
- Make first right onto First Avenue and continue two blocks to light.
- . Turn left onto Grant Street and stay in left lane.
- Follow signs toward I-279 South/Fort Pitt Tunnel/Airport.
- Go through Fort Pitt Tunnel and continue on I-279 South and it will turn into US 22 West/US 30 West.
- Take US 22 West toward Airport.



Pittsburgh Steelers Media Guidelines

DIRECTIONS TO STEELERS TRAINING CAMP FROM PITTSBURGH (WEST)

- Follow I-376 East approximately 12-13 miles to the Pennsylvania Turnpike/I-76.
- Follow the Turnpike/I-76 East for approximately 11 miles.
- Take first exit (Exit #7 Irwin) and follow signs for Route 30 East.
- . Continue on Route 30 East for approximately 18 miles.
- As you come down a long hill just before getting to Latrobe, you will see a sign on the right for St. Vincent College at a traffic light.
- . Turn left onto the St. Vincent campus.
- . Turn left just prior to the practice fields.
- If you arrive at Arnold Palmer Airport (on right), you've gone too far.

DIRECTIONS TO STEELERS TRAINING CAMP FROM EAST

- . Follow Pennsylvania Turnpike/1-76 West to New Stanton.
- . Follow Route 119 North to Route 30 East.
- . Follow Route 30 East to Latrobe.
- As you come down a long hill just before getting to Latrobe, you will see a sign on the right for St. Vincent College at a traffic light.
- . Turn left onto the St. Vincent campus.
- . Turn left just prior to the practice fields.
- If you arrive at Arnold Palmer Airport (on right), you've gone too far.

Credentials

Home Games: Credential requests for Steelers home games must be submitted in writing to Vicky luni at iuniv@steelers.nfl.com or via fax at [412] 432-7878.

Due to recommended security procedures, user names must be provided for every credential that is requested.

Please specify which credential users need field access throughout the entire game and those who need pre-game field access only.

All parties should be aware that the names submitted for the credentials must be the names that show up to the stadium with valid government-issued photo identification. Once the credentialed members of the media arrive at Heinz Field, their credential number will be on a security list and matched with a name.

Credentials cannot be transferred or altered on game days or days leading up to the game to reflect a credential user other than the person the credential was issued to by the Steelers organization.

Media who are assigned to cover every Steelers home game may apply for season credentials. Season-long credentials will be distributed prior to the team's first preseason game.

Media who receive credentials on a game-by-game basis must pick up their credentials at Media Will Call located at the southwest corner of Heinz Field (next to Gate A).

Government-issued photo identification is required to pick up credentials at Will Call.

Due to recommended security procedures, the Steelers do not mail out credentials.

Road Games: Pittsburgh media traveling to Steelers' road games must submit their credential & room requests to the attention of Vicky luni no later than seven days prior to the road game.

Game Day

PARKING

Parking at and around Heinz Field is limited and not all credentialed media will receive a parking pass. Following are additional game day parking recommendations for media who do not receive parking passes:

Utilize parking areas Downtown, in Station Square or one of the Port Authoritu's Park and Ride Lots.

Downtown parking is available at eight [8] Pittsburgh Parking Authority Garages, the Mon Wharf and the Convention Center. Recommended private garages include the Blattner-Brunner Building, the PPG Building, Fifth Avenue Place and US Steel Building.

From Downtown parking lots, media can access Heinz Field via sidewalks on the Roberto Clemente Bridge and the Ft. Duquesne Bridge.

Reserved, pre-sold parking lots around the stadium open five hours before kickoff.

Satellite Truck parking requests must be submitted by completing the satellite parking request form which can be obtained through the media relations portion of the Steelers website, www.steelers.com.

Television trucks will park in the satellite truck lot located on Allegheny Avenue, across from the Carnegie Science Center, adjacent to the stadium.

Duestions regarding satellite truck parking should be directed to Vicky luni at iuniv@steelers.nfl.com.

WILL CALL

Media Will Call is located at the southwest corner of Heinz Field next to Gate A.

All media picking up credentials on game day must do so at Media Will Call.

Media Will Call opens three hours prior to kickoff.

A valid form of government-issued photo identification is required to pick up credentials.

Media Will Call is not the same as the general ticket Will Call window, which is located between the Coca-Cola Great Hall and Gate B on the northeast side of Heinz Field.

HONE LINES

Media interested in setting up a game day phone line at Heinz Field should log onto www.steelers.com/mediaphones. Please contact Bryan Michaels with any questions at [412] 597-7141.



Pittsburgh Steelers Media Guidelines

INTERNET

The press box and photo rooms at Heinz Field are equipped with wireless internet access.

DIRECTIONS TO HEINZ FIELD LOCKER ROOMS (FROM PRESS BOX)

Steelers: Exit press box to the left to elevator bank. Take elevator to ground level. Proceed straight through Steelers Administrative Offices lobby to rear doors. Walk through doors approximately 30 feet and Steelers locker room is on your right. For the Steelers interview room, make a sharp right prior to the rear doors of the Steelers lobby.

Visitors: Exit press box to the left to elevator bank. Take elevator to ground level. Proceed straight through Steelers Administrative Offices lobby to rear doors. Proceed through the rear lobby doors and make a left. Follow corridor about 50 yards. The visiting locker room is on your right. The visiting interview room is inside the locker room entrance.

Training Camp

CREDENTIALS

Media seeking credentials to the Steelers training camp at Saint Vincent College (Latrobe, Pa.) must first contact the team's media relations department for approval. Guidelines will be provided at that time. The Steelers reserve the right to deny media credentials to the team's training camp. Requests will be reviewed on a case-by-case basis.

CHECK-IN

All media covering Steelers training camp must immediately check in at the team's media relations office located at St. Benedict Hall. All media must exchange a valid photo ID for a media credential. IDs can be picked up at the Steelers' PR office or main camp office in Benedict Hall prior to departure.

Credentialed media will receive access to designated areas of the Steelers training camp facility, including the media workroom in Benedict Hall, practice fields and the cafeteria. Interviews are prohibited in the team's cafeteria.

Media members are prohibited from entering the players'/coaches' dormitory at any time.

PARKING

Upon check-in media will be provided with a parking pass and will be directed to park in the upper parking lot behind the team's dormitories. Parking passes are required for all media attending Steelers training camp.

INTERVIEWS

All interview requests must be approved by the Steelers media relations department.

Players are generally available on the field after each practice as well as outside the team's cafeteria.

Coach Cowher is generally available on the field on a daily basis after the team's final practice of the day. On the days when Coach Cowher holds his weekly press conference, he will not be available to media after practice.

Assistant Coaches are generally available after each practice with the approval of the Steelers media relations department.

All interview requests for Steelers owners, director of football operations or other football/non-football staff must first be approved by Steelers media relations.

Live shots are allowed in designated areas at Steelers training camp. Steelers media relations must be notified in advance of any TV live shots.

TV/radio sit-down interviews must be approved in advance by Steelers media relations.

Locker room access is prohibited during training camp.
Interviews of any kind are prohibited in the team's cafeteria.

PRACTICE FIELD ACCESS

Credentialed print and electronic media are allowed to watch Steelers practices in their entirety. All media must be at field level. Media are prohibited from watching practice from the hillside without prior approval from the team's media relations department.

All access guidelines will be explained to media upon arrival.

Video photographers are allowed to tape warm-ups, individual position and one-on-one drills. Video photographers are prohibited from taping any team drills, including 7-on-7 drills or anytime the players are in a team formation.

Media are allowed to tape stand-ups during the designated periods when video cameras may shoot practice. Any other exceptions must be cleared through Steelers media relations.

Still photographers are generally allowed to shoot throughout the entirety of practice.

Media are prohibited from interacting with players and coaches during practice.

In the event of inclement weather, the team may be forced to practice indoors. Media may be allowed to attend indoor practices (at the team's discretion), but access will be limited.

Media are asked to silence cell phones and pagers before entering the practice area.

The Steelers reserve the right to change their access policy without prior notice.



Pittsburgh Steelers Media Guidelines

In-Season/Off-Season

STEELERS PRACTICE FACILITY

All Steelers daily football operations take place at the team's headquarters (practice facility) at the UPMC Sports Performance Complex and not at Heinz Field. Coaches and players are at Heinz Field only on game days.

All media visiting Steelers headquarters must sign in at the front desk upon arrival.

All media must remain in the team's media workroom while at the team's headquarters.

Media are not permitted to wait in the team's lobby area.

Media setting up for sit-down interviews must be chaperoned to designated areas by Steelers media relations.

Coaching offices and team meeting rooms are off limits to media.

Interviews and any videotaping the Steelers parking lot are prohibited. The team requires all interviews at the team's headquarters only be conducted in the team's locker room and other areas specifically designated by the team's media relations department.

PRACTICE FIELD ACCESS

Local Pittsburgh media only are allowed to watch Steelers practices. All access guidelines will be explained to media upon arrival.

Out of town media are prohibited from watching any portion of the team's practices.

Video photographers are allowed to tape warm-ups, individual position and one-on-one drills. Video photographers are prohibited from taping any team drills, including 7-on-7 drills or anytime the players are in a team formation.

Media are allowed to tape stand-ups during the designated periods when video cameras may shoot practice. Any other exceptions must be cleared through Steelers media relations.

Still photographers are generally allowed to shoot throughout the entirety of practice.

Media are prohibited from interacting with players and coaches during practice.

Media are asked to silence cell phones and pagers before entering the practice area.

The Steelers reserve the right to change their access policy without prior notice.

INTERVIEWS

All interview requests must be approved by the Steelers media relations department. The Steelers ask that media respect the privacy of players/coaches/staff and refrain from approaching any members of the organization or their families at their places of residence. Media that continue to violate this request may have their access to the team's practice facility or on game days subjected to review.

Players are generally available in the locker room only at lunchtime and after practice on Wednesdays and Thursdays. Players are available in the locker room after practice only on Fridays. Player interviews are not to be conducted on the practice field or in other areas outside of the locker room without prior approval from the Steelers media relations department. Still photographers are not allowed in the Steelers locker room.

Coach Cowher will hold a weekly press conference every Tuesday at noon in the Steelers media workroom. He will also be available after practice on Thursdays (upon request) in the media workroom.

Assistant coaches are available only with the approval of the Steelers media relations department. The best time to interview assistant coaches is as they leave the field after practice.

All interview requests for Steelers owners, director of football operations or other football/non-football staff must first be approved by Steelers media relations.

Live shots are allowed in designated areas at Steelers headquarters. Steelers media relations must be notified in advance of any TV live shots.

Satellite trucks are required to park on the side of the Steelers practice facility (near the train tracks). Media must seek prior approval for any exceptions.

TV/radio sit-down interviews must be approved in advance by Steelers media relations.

Interviews of any kind are prohibited in the team's cafeteria.

PARKING

All media are required to park on the opposite side of the Steelers' indoor practice facility from the team's offices. Media with physical disabilities should make prior arrangements with Steelers media relations for access to handicapped parking. STAFF

FOOTBALL



Steelers Community Relations Programs

Mission Statement

The Pittsburgh Steelers are proud to be a part of the western Pennsylvania community. The organization's strong commitment to this area dates back to 1933 when Arthur J. Rooney first founded the team.

Steelers chairman Dan Rooney and president Art Rooney II are known as two of the most active NFL owners and are some of Pittsburgh's most involved executives in civic affairs. Steelers players, coaches and front office staff are involved in appearances, charitable donations and outreach programs with non-profit and community groups. It's our way of giving back to the community that has given us so much for nearly 75 years!

Community Outreach Programs

ALL-PRO DAD

Steelers' center Jeff Hartings is a member of the All-Pro Dad Team, a program of Family First. The All-Pro Dad Team is a resource for men who want to become better fathers. Team members include active NFL players, coaches and alumni who speak to fathers about positive parenting through radio and TV spots and billboards. To learn more about All-Pro Dads, visit www.allprodad.com.

BOYS & GIRLS CLUB

The Steelers annually sponsor the Boys and Girls Club of Western Pennsylvania Dapper Dan Flag Football League and host the league championships at the UPMC Sports Performance Complex indoor practice facility.

200 Boys and Girls Club members are annually treated to a private screening at Loews Cineplex, Waterfront, as part of the Loews Day at the Movies Program. Steelers players sign autographs at the event and visit with the kids.

Fullback Verron Haynes works regularly with children at the Boys & Girls Clubs of Western Pennsylvania in their after-school program.

CANCER CARING CENTER

Head Coach Bill Cowher serves as honorary chair of the annual walk-a-thon, which is held each fall. For more information on the walk and Center services, call the Cancer Caring Center at 412/622-1212.

The Cancer Caring Center is dedicated to helping people diagnosed with cancer, their families and friends cope with the emotional impact of cancer. Services include general and specialized support groups at 18 sites, professional counseling, a



telephone helpline, children's programs, "Live Well With Cancer" workshops and newsletters, resource library and more. The Center is a local charity with no national office; all funds raised in Pittsburgh stay in Pittsburgh to help area residents.

A portion of the proceeds from the annual Steelers Style Fashion Show goes to the Cancer Caring Center.

CARING PROGRAM FOR CHILDREN

The Steelers were a founding partner of the Caring Program for Children, which provides health care for children who do not have health insurance and also funds the Caring Place, a center for grieving children.

The annual Hoge/Starks/Ward golf outing is held at Southpointe Golf Club and is chaired by wide receiver Hines Ward and offensive lineman Max Starks, along with former Steelers running back Merril Hoge.

The players also attend a luncheon honoring students who have raised money for their peers.

CENTRAL BLOOD BANK BLOOD DRIVE

The Steelers hold an annual blood drive in the Steelers locker room at Heinz Field around the holidays. Players' wives participate by serving in the canteen. Please check the website this fall for information on the next blood drive.

CHILDREN'S HOSPITAL

Steelers players make frequent visits to Children's Hospital of Pittsburgh to bring a smile to kids who are battling health issues. It's truly a sight that warms your heart.

The team annually holds a collection at Heinz Field at a regular season home game for the Free Care Fund. Steelers fans are very generous each year to help the kids at Children's Hospital.

Steelers Community Relations Programs

DUQUESNE UNIVERSITY MIND, HEART & SPIRIT AWARD

The Steelers and WDVE Radio partner to present the Duquesne University Mind Heart and Spirit Award to a high school student athlete for each Steelers home game. Each week, guidance counselors from area high schools are encouraged to nominate a senior whom they feel is dedicated to academics and athletics. At the end of the year, the top scholar is awarded with a \$1,000 scholarship.

EXTRA MILE EDUCATION FOUNDATION

Every time the Steelers score from the Red Zone at Heinz Field, H.J. Heinz Company makes a donation to the Extra Mile Education Foundation. The foundation provides support for four parochial elementary schools educating children of inner-city families. Extra Mile Education Foundation subsidies, obtained through philanthropic support, make tuition in the schools affordable for disadvantaged families seeking a quality, values-based education. Extra Mile is dedicated to helping to sustain these schools for the community on an ongoing basis, as a needed supplement to the financial commitments of the Diocese of Pittsburgh, the parents and families of the children and the schools.

FOR KIDS SAKE

The Steelers are a partner in KDKA TV's For Kids Sake Program, a public service campaign that promotes the family through healthy self-esteem and positive parenting. The program continues to have a positive impact on the lives of local families.

GATORADE/STEELERS 5K RACE, FITNESS WALK AND KIDS' KICKOFF RUN

The 18th annual Gatorade/Steelers 5K Race, Fitness Walk and Kids' Kickoff Run is moving to Labor Day Weekend, Sunday, September 3, at 9:30 a.m. at Heinz Field. The race, previously held each year in June, is making the scheduling change to be part of

the Steelers Kickoff Week festivities at Heinz Field. including the annual Coors Light Kickoff Rib and Music Festival. The race, which benefits the Art Rooney Scholarship Fund, helps provide college scholarships for a graduating senior at the high schools located on Pittsburgh's North Side. The competitive event is sanctioned by USA Track and Field with a 3.1-mile level course on the North Side highlighted by a spectacular finish on the warning track in Heinz Field. In addition to Gatorade, Giant Eagle, WDVE-FM and KDKA-TV serve as associate sponsors. Online registration for the Gatorade/Steelers 5K will be available in mid-summer by visiting www.steelers. com. Applications are also available by calling the race hotline at (412) 697-7713 or by emailing 5K@ steelers.com.

GREATER PITTSBURGH COMMUNITY FOOD BANK

The team annually holds a food drive at a home game to encourage fans to help the needy during the holidays.

HIGH SCHOOL TILE MURALS PROGRAM

A unique element of Heinz Field is the display of tile murals created by area high schools to celebrate football in Western Pennsylvania.

Sixty schools participated in the project by creating, painting, glazing and firing tile murals featuring football at their school, in Pittsburgh or the Steelers in particular.

The murals were installed throughout Heinz Field and are a very popular feature.

HOLY FAMILY INSTITUTE-PITTSBURGH STEELERS COURAGE HOUSE

Greta Rooney chairs the annual Courage House Awards luncheon. Each year a Steelers player is chosen as the Ed Block Courage Award winner for overcoming illness or injury.





Steelers Community Relations Programs



MAKE-A-WISH

The Steelers organization works closely with The Make-A-Wish Foundation to grant wishes. The wishes include meeting favorite players and a behind the scenes look at the Steelers practice facility.

MCDONALD'S STEELERS KIDZONE SHOW

In 2002, the Steelers created the first-ever team television program geared specifically for children, the McDonald's Steelers KidZONE show. It's a half hour program, hosted by six Pittsburgh-area kids, that airs every Sunday locally on Pittsburgh's CW at 10:30 a.m. It is filmed in front of a live audience at Heinz Field with a different Steelers player as the guest each week.

MENTORING PARTNERSHIP OF SOUTH-WESTERN PENNSYLVANIA

Mentoring Partnership of Southwestern Pa. benefitted from kicker Jeff Reed's leg this past season. For every field goal, Morgan Stanley donated \$300 to the organization, which supports quality mentoring relationships for youth in need in Allegheny County. It is an affiliate of The National Mentoring Partnership.

STEELERS WOMEN'S TRAINING CAMP

Capitalizing on the popularity of Football 101 for Women, the Steelers were the first team to hold Women's Training Camp at St. Vincent College in Latrobe. 200 women of all ages around the country participate in calisthenics and learn various football skills as taught by Steelers alumni. After their "workout" they have a private autograph session with the

Steelers alumni and watch the team's Highlight Film before heading back to the field to watch the team practice. Visit www.steelers.com around Memorial Day for information on this year's camp.

REBUILDING TOGETHER PITTSBURGH

The Steelers, along with 84 Lumber, serve as sponsors of Rebuilding Together Pittsburgh. This annual program renovates the homes of low-income elderly in the Pittsburgh area with a goal of safety for the homeowner. Dwight White, former Steelers defensive lineman, serves as local spokesman for the charity. Steelers staff and other alumni participate in the program each year along with 84 Lumber employees.

SALVATION ARMY - PROJECT BUNDLE-UP

Players and their families annually take disadvantaged children shopping for winter outerwear as part of the Salvation Army's Project Bundle-Up program. Patricia Rooney, wife of Steelers chairman Dan Rooney, and Joe DiNardo, retired WTAE-TV weatherman, are founders of the program.

SHOP WITH A STEELER

The Steelers partner with Dick's Sporting Goods for the annual Shop with a Steeler event. Forty underprivileged children from United Way of Allegheny County agencies receive a Dick's gift card and have the chance to shop with Steelers players for holiday gifts for themselves and their families.



STEELERS EXPERIENCE

Steelers Experience, a free interactive theme park, is open at Training Camp on days when the team has an afternoon practice at St. Vincent College, as well as along Art Rooney Avenue at all Steelers home games.



Steelers Community Relations Programs

STEELERS STYLE FASHION SHOW/TASTE OF THE STEELERS

Part of a fundraising weekend called Steelers Style: Fashion, Food and Football, the Steelers' annual fashion show features current players and their families modeling clothing from local retailers. The Show is chaired by Greta Rooney with two current Steelers players serving as co-captains. Proceeds benefit the University of Pittsburgh Medical Center Thomas E. Starzl Transplantation Institute and the Cancer Caring Center. The UPMC Starzl Transplantation Institute is the world's largest and busiest program, where surgeons perform more types of solid organ transplants than any other institution. The Starzl Institute is internationally renowned for its groundbreaking research and recognized for its seminal contributions in patient care leading to improved patient outcomes.

Taste of the Steelers the same weekend features a sampling of culinary delights at Heinz Field, along with an exciting auction of unique, one-of-a-kind items.

SUSAN G. KOMEN PITTSBURGH FOUNDATION-RACE FOR THE CURE

The Steelers partner with Choice One Communications as silver sponsors of the Komen Pittsburgh Race for the Cure. Staff members and their families participated in the race, which benefits Breast Cancer research.

As part of Breast Cancer Awareness Month, Steelers players, coaches and staff participate in "Denim Day" each October and members of Zeta Tau Alpha sorority distribute pink breast cancer awareness ribbon stickers at Steelers Experience before an October home game each year. Special Steelers Race for the Cure t-shirts are sold through Steelers retails outlets, including the Internet, each October with the net proceeds going to the Susan G. Komen Foundation Pittsburgh.

TOYS FOR TOTS-MARINE CORPS

Steelers fans generously brighten the lives of needy children during the holidays by donating to the annual Marine Corps Toys for Tots drive.

UNITED WAY

A Steelers player serves as the team's United Way spokesman and makes several appearances at corporate United Way campaigns each year.

The annual Hometown Huddle is a program throughout the NFL partnering players with local United Way agencies to encourage volunteerism and giving back to the community.



URBAN IMPACT FOUNDATION

The Urban Impact Foundation is a faith-based, nonprofit corporation which fosters Christian community development on Pittsburgh's North Side. One of the ways Urban Impact Foundation reaches out to the North Side community is through athletic programs and events where many learn about the mentoring, educational and family programs.

Center Jeff Hartings and several other players participate in a football clinic held by UIF on Pittsburgh's North Side each summer. Jeff has taken a great interest in the program and working with some of his teammates to donate money to the foundation for individual performance by the Steelers each season.

VETERANS/MILITARY

Steelers players visit the local VA Hospitals to spend time with the patients who have served our country.

At several home games each year, veterans and active military personnel are honored for their service to America.

PITTSBURGH Steelers

Steelers Community Relations Programs



Youth Football

HIGH SCHOOL COACH OF THE WEEK

Each week during the local high school football season, the team selects a high school coach the "Hagan Ice Cream High School Coach of the Week". The coaches are honored with a ceremony during the two minute warning at Steelers home games.

At the end of the high school football season, the "Hagan Ice Cream High School Coach of the Year" is announced.

NFL/NFF/STEELERS COACHING ACADEMY

The Steelers hold an annual Coaching Academy geared toward youth football coaches. In the class-room they learn coaching philosophy, offensive, defensive and special teams skills, along with health and safety tips and communications with both players and parents.

JUNIOR PLAYER DEVELOPMENT (JPD)

The NFL and the Steelers annually host a Junior Player Development program for boys and girls ages 12-14. This program was developed by the NFL as an introductory/developmental youth tackle football program, designed to teach every participant every position, through a step-by-step progression of skill instruction packaged in a re-adaptive, fun and entertaining manner. All participants receive instruction from local high school coaches and counseling through a life skills/character development curriculum.

NFL PUNT PASS & KICK

The Steelers annually host Punt, Pass & Kick team championships. Forty boys and girls from the tri-state area compete at Heinz Field. For information on local Punt, Pass & Kick competitions, visit www.nflyouthfootball.com.

NFL PLAY IT SMART PROGRAM


This successful educational program expanded from three to four high schools in the Pittsburgh market in 2005. Westinghouse High School, McKeesport and Valley High Schools were joined by Aliquippa High School. Targeted at kids from inner city environments where family and community support are generally lacking, the program is designed to take a studentathlete's passion for sport and intense dedication to their team and transform it into a force for greater good in their lives and has exceeded everybody's expectations. At the heart of the program is the placement of an academic coach in high schools. The academic coaches work to mentor football players, plus boys and girls participating in other team sports; help students achieve individual, team, academic, and career goals; coordinate programs with school personnel, coaches, and community volunteers; tailor programs to match community needs and resources and organize player participation in community projects. The success of this program is seen in the fact that more student athletes are taking the SAT, including juniors, and more seniors are going to college. The students are also taught life skills which will help them in all areas of their future as well as encouraged to volunteer for various community service projects.

LISC/NFL GRASS ROOTS INITIATIVE

The NFL Grassroots program is part of the NFL Youth Football Fund, a \$150 million fund established by the NFL and the NFL Players Association to support youth football initiatives and donated more than \$1.6 million annually to build or renovate youth football fields across the country.

The program is a joint venture among the NFL, NFLPA and the Local Initiatives Support Corporation (LISC), the country's leading community development support organization.

The NFL, NFLPA and LISC identify local non-profit, neighborhood-based agencies in each city, which are provided with financing and technical assistance to improve the quality and safety of football fields in their local schools, parks and neighborhoods. The local agencies will then oversee the construction, maintenance, and programming of the fields.



2005





Bill **Cowher**

HEAD COACH

Bill Cowher led the Steelers to their first Super Bowl title in 26 years by capturing the team's fifth Lombardi Trophy after defeating the Seattle Seahawks, 21-10, in Super Bowl XL.

The longest-tenured head coach in the NFL, Cowher is in his 15th season as coach of his hometown Steelers after being hired by the team on Jan. 21, 1992. His 15 seasons with the Steelers ranks ninth in NFL history for longest head-coaching service with one team.

Cowher has been consistently successful throughout his career, leading the Steelers to a league-leading .632 winning percentage in the regular season since 1992 and missing the playoffs just four times.

In the first 14 seasons under Cowher, the Steelers have earned 10 postseason berths, captured eight division titles, advanced to six AFC Championship games, made two Super Bowl appearances and won one Super Bowl title. He is one of only six coaches in NFL history to claim at least eight division titles.

Cowher, 49, has 26 years of NFL experience, including five as a player, seven as an assistant coach and 14 as a head coach. Cowher ascended the coaching ranks from a special teams coach to defensive coordinator to become one of the youngest head coaches in NFL history.

Cowher, joined the legendary Paul Brown as the only coach in NFL history to lead a team to six consecutive trips to the playoffs in his first six seasons. He became only the ninth NFL head coach to win 140 games with one team when the Steelers defeated the Cleveland Browns, 41-0, on Dec. 24, 2005. Cowher has compiled a 153-91-1 [.627] overall record, including 141-82-1 [.632] in the regular season. His .627 career winning percentage is the highest in Steelers history.

Cowher earned his 50th regular-season win Nov. 3, 1996, in his 73rd game to become the eighth-fastest coach in NFL history to reach that mark. He claimed his 100th regular-season coaching victory in a 16-13 overtime win versus Cleveland [Sept. 29, 2002]. His 100th win overall — including postseason — came Dec. 21, 2001, vs. Minnesota.

Cowher has won 153 games as a head coach and ranks second in team victories behind Chuck Noll (209 wins). His 245 games coached as the Steelers head

coach rank second in team history, trailing only Noll (366 games).

During Cowher's tenure, the Steelers have featured a trademark running attack and a solid, aggressive defense. In 14 years, the team has averaged a league-leading 135 rushing yards a game and has rushed for more yards (30,311) than any team in the NFL during the period, the only club to rush for more than 30,000 yards. In that same period, the offense has churned out a league-high 96 100-yard rushing games—followed by Dallas' 82.

Cowher has built a defense that mirrors his fiery attitude. In the 224 regular-season games since becoming head coach, the defense has allowed an average of 94.1 rushing yards a game and 193.3 yards passing.

In 2005, the Steelers posted an 11-5 regular-season record and earned a wild card berth in the AFC playoffs. Cowher then led the Steelers on an unprecedented postseason run in which they became the NFL's first sixth-seeded team to win the Super Bowl.

With a 7-5 record after 12 games, Cowher led the Steelers on an eight-game winning streak that ended with a 21-10 victory over the Seattle Seahawks in Super Bowl XL. In the process, the Steelers became the first team in NFL history to win nine road games in a single season, including the playoffs, and also became the first NFL team to win four games away from home in a single postseason.

The 2005 season was not without adversity, as starting quarterback Ben Roethlisberger missed four games due to injury. In the postseason, they faced four of the NFL's top six offenses and emerged victorious while holding each team to less than 20 points.

The 2004 season was also regarded as one of Cowher's finest head-coaching performances as he was named The Sporting News' Coach of the Year in a vote by the NFL Head Coaches. Despite numerous injuries—to many key positions such as quarterback, nose tackle and running back—the Steelers established a club-record 15-1 season, the most regular-season wins in NFL history for an AFC team. Additionally, Cowher captured his eighth divisional title in 13 years and advanced to the AFC Championship for the fifth time as the Steelers'



BILL COWHER

head coach, clinching home field advantage throughout the playoffs for the fourth time.

The 2003 season began with high expectations and a spectacular season-opening performance versus AFC-North rival Baltimore, the eventual division champion. Injuries, especially along the offensive line, and inconsistency disrupted the season. Though the Steelers' two-year reign as division champs ended, the Steelers battled to the very end, another trademark of Cowher's teams. The season-finale at Baltimore, which had no standings implications, was a classic that ended in a Ravens' 13-10 overtime victory.

In 2002, Cowher once again led the Steelers to the postseason. Entering the season as heavy favorites for the Super Bowl, the Steelers staggered to a 0-2 and 1-3 start. But Cowher's intuitive change at starting quarterback—from Pro Bowler Kordell Stewart to backup Tommy Maddox—sparked the Steelers, who won nine of their remaining 12 games to capture the first AFC North Championship and compiled a 10-5-1 record. The Steelers defeated Cleveland in the AFC Wild Card game before losing the AFC Divisional playoff game in overtime to the host Tennessee Titans, 34-31.

Cowher guided the Steelers back to the postseason in 2001 after a three-year absence. Despite predictions to the contrary, the team captured its 15th AFC Central crown—the sixth under Cowher—and posted an AFC best 13-3 regular-season record.



After achieving great success in his first six seasons as the Steelers head coach, the team experienced two subpar seasons in 1998 and '99, and missed the playoffs again in 2000. Many predicted the same for the 2001 Steelers.

Determined to reverse the fortunes of the previous three seasons, Cowher rededicated himself—and the team. He instilled a commitment and focus that were earmarks of teams from Cowher's first six campaigns. A rigorous offseason conditioning program and an intense, physical training camp characterized the 2001 team.

After a humiliating 21-3 season-opening defeat at Jacksonville, the Steelers developed a resolve over the course of the next three weeks that led the team on a journey of success.

The tragic events of Sept. 11, 2001, coupled with an NFL scheduled bye week, gave the Steelers an unusual three-week reprieve. While some teams may have been affected adversely from the layoff, the Steelers re-energized and refocused to win 13 of their last 15 games en route to the AFC Championship game—the fourth appearance under Cowher.

Through all of Cowher's successes, the 2000 season could rate as one of his finest coaching performances. After two non-playoff seasons and many predicting a similar fate in 2000, the Steelers lost the first three games of the year and the critics seemed prophetic. However, Cowher once again met the challenge and rallied the team to a 9-4 finish, a surge that kept the Steelers in playoff contention until the last game of the season.

The 1999 season marked his second straight losing season. In a year that began with a 2-0 start and high expectations, the 1999 Steelers ended with a lackluster 1-7 finish and a 6-10 record, the worst of Cowher's career.

In 1998, Cowher experienced unchartered territory. For the first time in his head-coaching career, the Steelers did not make the playoffs. Nevertheless, despite several key injuries throughout the season, especially along the offensive line, the team remained competitive and had opportunities to clinch a playoff berth until the 15th week of the season.

😝 ріттѕвикан Steelers

BILL COWHER

The elements heading into 1997 didn't favor the Steelers. Ten key players departed from the previous season, a new defensive coordinator was hired and a first-year quarterback took control of the offense. Still, the Steelers overcame those obstacles to post an 11-5 record, and Cowher led his team to their third home AFC Championship game in four seasons. After defeating New England (7-6), the Steelers season ended with a 24-21 loss to the eventual-Super Bowl Champion Denver Broncos.

While the 1996 outcome didn't compare to the Super Bowl appearance of the previous season, it might have been one of Cowher's best coaching jobs at that point of his young career. For the second straight season, Cowher was forced to overcome losses of key starting personnel on a team that already featured a re-tooled offense. During the course of the season, the Steelers had 14 starters miss 64 starts due to injury. Those adjustments forced Cowher to play 40 different starters throughout the season. Despite this adversity, Cowher led the Steelers to their fifth-consecutive playoff berth and their fourth AFC Central title in five seasons.

In 1995, at the age of 38, Cowher became the youngest head coach to lead his team to a Super Bowl. Along the way, Cowher's team captured its third AFC Central Division title in four years, made its fourth straight playoff appearance and won the Steelers' first AFC title since 1979.

The Steelers' 11-5 regular-season record was the second best in the AFC, which exceeded the expectations of most. In the offseason, the team lost seven veterans through free agency and trades. They had to play four games without starting quarterback Neil O'Donnell and almost the entire season without 1994's starting cornerbacks Deon Figures and Rod Woodson, a perennial All-Pro. In addition, linebacker Chad Brown missed six games after a phenomenal start.

Despite the setbacks, Cowher was able to rally his team from a near-disastrous 3-4 start to an NFL-best eight-game winning streak and a bye in the first round of the playoffs. This was accomplished with a major change in both offensive and defensive strategies, as the Steelers made key adjustments to compensate for their personnel losses.

The 1995 Steelers led the AFC in scoring with 407 points and set eight new offensive team records. They also led the NFL in time of possession (an average of 32:36). On defense, they established new team marks for fewest yards allowed rushing and fewest yards per game rushing (82.6/game). Their 22 interceptions were second most in the NFL.

In 1994, the Steelers won 12 regular-season games (most in the AFC) en route to winning the Central Division title and hosting the AFC Championship Game. The Steelers won their first NFL rushing title since 1976 and the defense ranked second in the league, compiling an NFL best 55 sacks. Cowher recorded his first postseason win by defeating Cleveland, 29-9, on January 7, 1995, in the Divisional Playoff game. The Steelers came up three yards short in the AFC Championship Game, losing to San Diego (17-13).

The 1993 Steelers started slowly at 0-2, but six wins in the next seven games brought the team to a 6-3 mark and first place in the AFC Central division. On the final weekend of the regular season the Steelers claimed the final AFC Wild-Card berth after winning three of the last five games. Offensively, the team finished with the exact same AFC rankings as the previous year, but it improved from 21st to 13th in NFL passing rankings. The defense jumped from eighth to first in AFC total defense rankings, and from 17th to third in NFL run defense.

Cowher was introduced as the Steelers head coach on January 21, 1992, 26 days after the retirement of Hall of Fame coach Chuck Noll. At the age of 34, Cowher was two years younger than Noll was upon becoming the Steelers' head coach in 1969.

Cowher returned to his hometown following seven years as an assistant under Marty Schottenheimer in Cleveland and Kansas City. His appointment as the Steelers head coach immediately followed a three-year stint as defensive coordinator and linebackers coach for the Chiefs.

In his first 13 years of coaching, Cowher had never been associated with a team that posted a losing record. In fact, in 15 of his 20 seasons as a coach, Cowher's teams have advanced to the playoffs.

In his first year as head coach, Cowher was selected as the 1992 National Football League's Coach of the Year by the Associated Press and The Sporting News. Cowher was also named Pittsburgh's Man of the Year in Sports by the Dapper Dan Club. He directed the Steelers to their first AFC Central Division crown in eight years with an 11-5 record, the team's best mark since they won Super Bowl XIV in 1979. One of four AFC teams to win 11 games in 1992, the Steelers shared the best record in the conference as Cowher became one of only 12 coaches in NFL history to win 11 games in his first season as head coach.





Cowher began his coaching career in 1985 with the Cleveland Browns. At age 28, he was the league's second-youngest assistant coach.

He served on Schottenheimer's staff as the Browns' special teams coach in 1985-86 and secondary coach in 1987-88. As secondary coach, Cowher's 1987 group produced 23 interceptions to tie for third in the AFC, while in 1988 the Cleveland defense ranked fourth overall in the conference. The following year Cowher joined Schottenheimer on the Kansas City coaching staff.

In 1989, Cowher's first season as a 32-year-old defensive coordinator, the Kansas City defense led the AFC and ranked second in the NFL in total defense. The following year the unit led the league in three categories with 60 sacks, 25 fumbles recovered and 45 takeaways. In 1991 the Chiefs ranked third in the conference and fifth overall in the NFL en route to a 10-6 finish and a Wild-Card playoff berth.

A former linebacker and special teams standout, Cowher enjoyed a five-year NFL playing career with the Browns (1980-82) and the Philadelphia Eagles (1983-84). He signed with Philadelphia in 1979 as an undrafted free-agent rookie, but was the last linebacker waived in training camp after playing in three preseason games. The following year he signed with Cleveland and earned a roster spot, playing in all 16 games, including two starts at inside linebacker.

Cowher sat out the 1981 campaign after suffering a season-ending knee injury in the third preseason game. In 1982 he started at outside linebacker in two games while playing in all nine contests. He was also named special teams captain.

Cowher was traded to Philadelphia prior to the start of the 1983 season (Aug. 21) for a ninth-round draft pick. He was selected the Eagles' most valuable special teams player that year and played in all 16 games. In 1984, a knee injury kept him out of all but four games and ended his career as a player. Cowher returned to Cleveland the following season and began his coaching career as a member of Schottenheimer's Browns staff.

Cowher grew up in the Crafton area, west of Pittsburgh. He is a 1975 graduate of Carlynton High School, where he excelled in football, basketball and track. He was selected honorable mention All-State in football as a senior before moving on to North Carolina State, where he earned four letters and was a three-year starter at linebacker. As a senior in 1978, Cowher was selected team captain and Most Valuable Player after leading the defense in tackles for the second straight year. He also received the 1978 Cary Brewbaker Award as the school's outstanding defensive lineman as selected by the coaching staff. In 1979, Cowher graduated with a bachelor of science degree in education.

William Laird Cowher was born May 8, 1957 in Pittsburgh. It was at North Carolina State that Cowher met his wife, Kaye. Also a graduate of North Carolina State, Kaye and her twin sister Faye played professional basketball for the New York Stars of the Women's Professional Basketball League.

The Cowhers have three daughters: Meagan Lyn (20), a standout basketball player at Princeton University; Lauren Marie (18) and Lindsay Morgan (15).



2006 PLAYERS



BILL COWHER

Cowher's Coaching Timeline

1985-1986 Cleveland Browns S

Special Teams Coach

1986-1988 Cleveland Browns

Secondary Coach

1989-1991 Kansas City Chiefs Defensive Coordinator/ Linebackers Coach

1992-2005 Pittsburgh Steelers Head Coach

Cowher's Steelers Career Record

	Won	Lost	Tied	Pct.	Finish
1992	11	5	0	.688	AFC Central Champion
1993	9	7	0	.563	2nd in AFC Central (Wild Card)
1994	12	4	0	.750	AFC Central Champion
1995	11	5	0	.688	AFC Champ./AFC Central Champ
1996	10	6	0	.625	AFC Central Champion
1997	11	5	0	.688	AFC Central Champion
1998	7	9	0	.438	3rd in AFC Central
1999	6	10	0	.375	4th in AFC Central
2000	9	7	0	563	3rd in AFC Central
2001	13	3	0	813	AFC Central Champion
2002	10	5	1	656	AFC North Champion
2003	6	10	0	.375	3rd in AFC North
2004	15	1	0	.938	AFC North Champion
2005	11	5	0	.688	Super Bowl Champion/ 2nd in AFC North (Wild Card)

Totals 141 82 1 .632

POSTSEASON

	Won	Lost	Pct.	Finish
1992	0	1	.000	Advanced to divisional round
1993	0	1	.000	Lost in wild card round
1994	1	1	.500	Advanced to Championship game
1995	2	1	.667	Advanced to Super Bowl
1996	1	1	.500	Advanced to divisional round
1997	1	1	,500	Advanced to Championship game
2001	1	1	.500	Advanced to Championship game
2002	1	1	.500	Advanced to divisional round
2004	1	1	.500	Advanced to Championship game
2005	4	0	1.000	Won Super Bowl XL
Totals	12	9	.571	The second secon

Cowher's Career Coaching Record

Year	Team	Record	Position
1985	Cleveland Browns	12-4*	Special Teams Coach
1986	Cleveland Browns	8-8*	Special Teams Coach
1987	Cleveland Browns	10-5*	Secondary Coach
1988	Cleveland Browns	10-6*	Secondary Coach
1989	Kansas City Chiefs	8-7-1	Def. Coord./LBsCoach
1990	Kansas City Chiefs	11-5*	Def. Coord./LBs Coach
1991	Kansas City Chiefs	10-6*	Def. Coord./LBs Coach
1992	Pittsburgh Steelers	11-5*	Head Coach
1993	Pittsburgh Steelers	9-7*	Head Coach
1994	Pittsburgh Steelers	12.4*	Head Coach
1995	Pittsburgh Steelers	11-5*	Head Coach
1996	Pittsburgh Steelers	10-6*	Head Coach
1997	Pittsburgh Steelers	11-5*	Head Coach
1998	Pittsburgh Steelers	7-9	Head Coach
1999	Pittsburgh Steelers	6-10	Head Coach
2000	Pittsburgh Steelers	9-7	Head Coach
2001	Pittsburgh Steelers	13-3*	Head Coach
2002	Pittsburgh Steelers	10-5-1*	Head Coach
2003	Pittsburgh Steelers	6-10	Head Coach
2004	Pittsburgh Steelers	15-1+	Head Coach
2005	Pittsburgh Steelers	11-5*	Head Coach
+AFC a	nd team record		

*Team earned playoff berth

	Cow	her's	Overa	II Red	ord
--	-----	-------	-------	--------	-----

	Pre-	Regular	AFC	Super
Year	Season	Season	Playoffs	Bowl
1992	2-2	11-5	0-1	
1993	2-3	9-7	0-1	
1994	1-3	12-4	1-1	
1995	1-3	11-5	2-0	0-1
1996	2-3	10-6	1-1	
1997	5-0	11-5	1-1	
1998	3-2	7-9		
1999	1.3	6-10		
2000	3-2	9-7		
2001	3-1	13-3	1-1	
2002	2-2	10-5-1	1-1	
2003	1-3	6-10		
2004	2-2	15-1+	1-1	
2005	3-1	11-5	3.0	1.0
Totals	31-30	141-82-1	11-8	1-1

Steelers in Close Games

Steelers	ili Ciuse Gaines		
Year	7pts	3pts	1pt.
1992	4-1	2-1	1-0
1993	3-1	2-0	1-0
1994	5-2	2-1	0-0
1995	3-2	3-0	0-0
1996	1-1	1.0	0-0
1997	5-2	3-2	1-0
1998	5-3	1-2	0-1
1999	2-5	1-2	0-1
2000	1-3	1-3	1-0
2001	5-2	2-2	0-0
2002	4-1-1	4-1-1	0-0-1
2003	2-5	0.2	0-0
2004	6-0	3-0	1-0
2005	2-4	2-2	1-0
Totals	48-32-1	27-18-1	6-2-1

NFL's Longest Coaching Tenures with One Team

Coach, Team (Seasons)	Years
George Halas, Chicago Bears [1920-29, '33-42, '46-55, '58-67]	40
Earl (Curly) Lambeau, Green Bay (1921-49)	29
Tom Landry, Dallas (1960-88)	29
Don Shula, Miami (1970-95)	26
Steve Owen, N.Y. Giants (1930-53)	24
Chuck Noll, Pittsburgh (1969-91)	23
Bud Grant, Minnesota (1967-83, '84)	18
Hank Stram, Kansas City (1960-74)	15
*Bill Cowher, Pittsburgh (1992-05)	14
*Joe Gibbs, Washington (1981-92, '04-05)	14
Paul Brown, Cleveland (1950-62)	13
* Active Coaches	

.281

BILL COWHER

REGULAR SEASON ONLY							Division
Team	Record	Team	W	L	Т	Pct.	Titles
Cincinnati Bengals	20-8	Pittsburgh	141	82	1	.632	8
Cleveland Browns	17-5	Green Bay	141	83	0	.629	6
Baltimore Ravens	13-7	Denver	138	86	0	.616	3
Tennessee Titans	11-12	Kansas City	132	92	0	.589	4
Jacksonville Jaguars	8.9	Miami	129	95	0	.576	3
San Diego Chargers	7-1	Minnesota	129	95	0	.576	4
Oakland Raiders	5.1	San Francisco	129	95	0	.576	6
Buffalo Bills	5-2	Philadelphia	125	98	1	.560	4
Indianapolis Colts	4-1	New England	124	100	Ô	.554	7
Detroit Lions	4-1	Dallas	123	101	0	.549	6
New York Jets	4-1	Indianapolis	122	102	0	.545	4
Miami Dolphins	4-2	Tennessee	120	104	0	.536	3
Kansas City Chiefs	4-3	Jacksonville	94	82	0	.534	2
New England Patriots	4-3	Buffalo	116	108	0	.518	2
Washington Redskins	3.0	New York Giants	112	111	1	.502	2
Atlanta Falcons	3.0.1	Tampa Bay	112	112	0	.500	2
Chicago Bears	3-0-1	Baltimore	78	81	1	.491	1
Arizona Cardinals	2-1	Seattle	108	116	0	482	2
Carolina Panthers	2.1	Oakland	107	117	0	.478	3
New York Giants	2-1	St. Louis	107	117	0	478	3
	2-1	Carolina	82	94	0	.466	2
Tampa Bay Buccaneers Green Bay Packers	2-2	San Diego	103	121	0	.460	3
Minnesota Vikings	2.2	Atlanta	101	122	1	.453	2
Philadelphia Eagles	2-2	New York Jets	99	125	0	.442	5
Seattle Seahawks	2-4	Washington	98	125	1	.440	1
Houston Texans		New Orleans	97	127	0	.433	1
	1-1	Chicago	96	128	0	.429	2
New Orleans Saints	1-1	Detroit	91	133	0	.406	1
Dallas Cowboys	1-2	Cleveland	56	110	0	.375	0
Denver Broncos	1-2	Arizona	79	145	0	.353	0
St. Louis Rams	1-2	Cincinnati	79	145		.353	1
San Francisco 49ers	1-3	Cincinnati	(9	145	0	.353	1

Head Coaches with Most Wins with One Team

REGULAR SEASON ONLY			
Name/Team	Years	Record	Pct.
George Halas (Chicago)	1920-29, '33-42'46-55, '58-67	318-148-31	.682
Don Shula (Miami)	1970-95	257-133-2	.658
Tom Landry (Dallas)	1960-88	250-162-6	.607
Earl (Curly) Lambeau (Green Bay)	1921-49	209-104-21	.657
Chuck Noll (Pittsburgh)	1969-91	193-148-1	.566
Paul Brown (Cleveland)	1946-62	158-48-8	.767
Bud Grant (Minnesota)	1967-83, '84	158-96-5	.621
Steve Owen (New York Giants)	1930-53	151-100-17	.602
*Bill Cowher (Pittsburgh)	1992-Pres.	141-82-1	.632
*Joe Gibbs (Washington)	1981-92, '04-Pres.	140-76-0	.648

Houston

141-82-1

Total

No. Name	Yrs.	Regular Season	Post- Season	Tota
1. Marty Schottenheimer	20	186-124-1	5-12	191-136-1
2. Bill Parcells	18	163-123-1	11-7	174-130-1
3. Joe Gibbs	14	140-76-0	17-6	157-82-0
4. Bill Cowher	14	141-82-1	12-9	153-91-1
5. Mike Holmgren	14	138-86-0	11-9	149-95-0
6. Mike Shanahan	13	122-74-0	8-4	130-78-0
7. Dick Vermeil	15	120-109-0	6-5	126-114-0
8. Dennis Green	12	108-83-0	4-8	112-91-0
9. Bill Belichick	11	99-77-0	11-2	110-78-0
10. Tony Dungy	10	102-58-0	5-8	107-66-0

Best W	inning Per	centage :	Since 1992

No. Name	Record	Winning Pct.
1. Tony Dungy	102-58	.638
2. Jimmy Johnson	61-35	.635
3. Bill Cowher	141-82-1	.632
4. Andy Reid	70-42	.625
5. Mike Shananan	122-74	.622

18

46 0

^{*} Active Coaches





Dick **LeBeau**

DEFENSIVE COORDINATOR

Dick LeBeau begins the third year of his second tour of duty with the Steelers, for whom he experienced much success during the mid-1990s as both the team's defensive backs coach and defensive coordinator.

Considered the architect of the Steelers' famed "zone blitz", LeBeau was named the Steelers' defensive coordinator Jan. 16, 2004, after spending the 2003 season with the Buffalo Bills.

His impact on the coaching staff was profound as the Steelers returned to the top of the NFL in total defense and rushing defense. Last year, LeBeau's defensive game plans played an integral part in stopping four of the NFL's top five offenses in the playoffs, including limiting Seattle to just 10 points in Super Bowl XL.

LeBeau, 68, has been involved in the NFL for 47 years, 14 as a player and the past 33 as a coach. Prior to his return to Pittsburgh, LeBeau served one year as the assistant head coach with the Buffalo Bills and the previous two-plus years as the head coach of the Cincinnati Bengals.

After six seasons in Pittsburgh from 1992-96, when he coached the secondary [1992-94] and then was defensive coordinator (1995-96), LeBeau returned to Cincinnati as the Bengals' assistant head coach/defensive coordinator (1997-2000). He was later promoted to head coach Sept. 25, 2000, (after three games) and served in that capacity for two more seasons.

LeBeau began his coaching career as a special teams coach for the Philadelphia Eagles from 1973-75. He also was the defensive backs at Green Bay (1976-79) and Cincinnati (1980-83), before serving his first term as the Bengals' defensive coordinator from 1984-91.

Prior to entering the coaching ranks, LeBeau produced an outstanding pro career from which he still holds the NFL all-time record of 171 consecutive games for a cornerback and currently is tied for seventh all-time in the NFL with 62 career interceptions. His nine interceptions in 1970 led the NFC and his 62 career interceptions ranked third in the NFL at the time of his retirement. LeBeau also appeared in three Pro Bowls.

LeBeau was born Sept. 9, 1937, in London, Ohio. He and his wife Nancy have one son, Brandon Grant.

LeBeau's Coaching Timeline

1973-1975 Philadelphia Eagles Special Teams Coach

1976-1979 Green Bay Packers Defensive Backs Coach

1980-1983 Cincinnati Bengals Defensive Backs Coach

1984-1991 Cincinnati Bengals Defensive Coordinator/ Defensive Backs Coach

1992-1994 Pittsburgh Steelers Secondary Coach

1995-1996 Pittsburgh Steelers Defensive Coordinator

1997-2000 Cincinnati Bengals Assistant Head Coach/ Defensive Coordinator*

2000-2002 Cincinnati Bengals Head Coach*

2003 Buffalo Bills Assistant Head Coach

2004-2006 Pittsburgh Steelers Defensive Coordinator

Named head coach after three games in 2000 season.



Ken Whisenhunt

OFFENSIVE COORDINATOR

Ken Whisenhunt enters his third season as the Steelers' offensive coordinator and has earned high praise for installing a balanced offensive attack while adding a slice of trickery into the weekly game plan.

Promoted to his new position on Jan. 20, 2004, after serving the previous three years as the team's tight ends coach, Whisenhunt begins his 10th season as an NFL coach.

Last year, the Steelers averaged 26.8 points per game in the playoffs, posting 34 points in the AFC Championship Game at Denver, who finished the regular season among the best in scoring defense [16.1 avg.). Additionally, Pittsburgh averaged nearly 140 yards rushing per game during the regular season to rank fifth in the NFL.

The Steelers showed significant improvement in 2004 under Whisenhunt while re-establishing their proud running attack. Overall, the Steelers' offense improved from 22nd in the NFL to 16th in 2004, and the rushing attack finished second in the NFL compared to 31st from the previous season.

Whisenhunt, 44, joined the Steelers coaching staff as tight ends coach in January, 2001, when Mike Mularkey was promoted to offensive coordinator. He spent the 2000 season as tight ends coach for the New York Jets and was closely involved in offensive game-planning.

Prior to the Jets, he spent the 1999 season coaching special teams for the Cleveland Browns. Whisenhunt's first NFL coaching job was with the Baltimore Ravens in 1997, when he coached tight ends for two seasons.

Whisenhunt began his coaching career at Vanderbilt University, where he coached special teams, tight ends and H-Backs for the Commodores from 1995-96. In 1996, he oversaw Bill Marinangel, who led all NCAA Division I punters with an average of 46.6 yardsper-punt and finished third in the nation with a 42.7 net punting average.

A graduate of Georgia Tech, Whisenhunt played nine seasons as a tight end/H-Back for the Atlanta Falcons [1985-88], Washington Redskins [1989-90] and New York Jets [1991-93]. He caught 62 passes for 601 uards and six touchdowns and earned a reputation as a well-rounded tight end and special teams player.

Whisenhunt finished his Georgia Tech career ranked second on the Yellow Jackets' all-time receiving yardage list [1,264 yards] and fourth in career receptions [82]. He was a consensus All-Atlantic Coast Conference and honorable mention All-America selection as a senior in 1984 when he averaged 19.1 yards-per-

Born Feb. 28, 1962, in Atlanta, Ga., Whisenhunt and his wife, Alice, live in Pittsburgh with their son, Kenneth Jr. (15), and daughter Mary Ashley (13).

Whisenhunt's Coaching Timeline

1995-1996 Vanderbilt University Special Teams,

Tight Ends & H-Backs

1997-1998 Baltimore Ravens Tight Ends 1999

Cleveland Browns Special Teams

2000 New York Jets Tight Ends 2001-2009 Pittsburgh Steelers Tight Ends 2004-2006 Pittsburgh Steelers Offensive Coordinator





Russ **Grimm**

ASSISTANT HEAD COACH/OFFENSIVE LINE COACH

Russ Grimm is in his sixth season as the Steelers offensive line coach and serves as Bill Cowher's assistant head coach.

Grimm, 46, joined the Steelers Jan. 10, 2000, as only the second offensive line coach in Bill Cowher's 15 seasons and has made an indelible impact in developing the Steelers' offensive line. Grimm's value to the coaching staff was recognized by Cowher, who promoted Grimm to assistant head coach prior to the 2004 season, the only coach to hold that title in Cowher's 15 years.

In his 25 years in the NFL, Grimm has only been associated with two teams. He spent 19 years as a player and a coach with the Washington Redskins prior to his appointment with the Steelers.

Under his guidance in 2005, the Steelers averaged nearly 140 yards rushing per game during the regular season to rank fifth in the NFL and they also grinded out 181 rushing yards in their Super Bowl XL victory over the Seattle Seahawks.

Grimm has molded a formidable and tough offensive front anchored by All-Pro guard Alan Faneca, who earned his fourth Pro Bowl start in 2006 in five appearances, and center Jeff Hartings, who made his second Pro Bowl appearance in 2006 and has developed into one of the best centers in the NFL in just five seasons.

Grimm has tutored seventh-year offensive tackle Marvel Smith, who has blossomed into a Pro Bowl player, and guard Kendall Simmons, who has entrenched himself as a starter since the second week of his rookie season in 2002. He also has been instrumental in the development of third-year tackle Max Starks and center Chukky Okobi.

A native of Scottdale, Pa., and a graduate of the University of Pittsburgh, Grimm coached the Redskins' offensive line from 1997-2000. He is credited with the development of Washington tackles Jon Jansen and Chris Samuels, who each earned starting spots as rookies on the Redskins' offensive line. Prior to coaching the offensive line, Grimm spent five seasons (1992-96) as Washington's tight ends coach.

Grimm started 11 seasons at guard for the Redskins [1981-91] and helped lead the team to four Super Bowl appearances and three victories. He was voted to four consecutive Pro Bowls [1983-86] and was a first-team selection to the 1980s all-decade team. He was among the 10 finalists for induction into the Pro Football Hall of Fame in 2006.

An All-American center at Pitt, Grimm was selected by the Redskins in the third round of the 1981 NFL Draft. His younger brother, Donn, was a starting linebacker on Notre Dame's 1988 national championship team.

Born May 2, 1959, Grimm has been inducted into the Western Pennsylvania Sports Hall of Fame. He has four children, Chad (21), Cody (19), and fraternal twins Devin and Dylan (16).

Grimm's Coaching Timeline

1992-1996 Washington Redskins Tight Ends

1997-2000 Washington Redskins Offensive Line

2001-2003 Pittsburgh Steelers Offensive Line

2004-2006 Pittsburgh Steelers Assistant Head Coach/ Offensive Line





Bruce **Arians**

RECEIVERS COACH

Bruce Arians enters his third season as the Steelers wide receivers coach.

Arians, named to the Steelers' coaching staff on Jan. 24, 2004, has over 30 years of coaching experience, including 13 years in the NFL. Arians and Head Coach Bill Cowher have worked together previously on the same staff for the Kansas City Chiefs when Cowher was the defensive coordinator and Arians coached the running backs.

Arians, 53, helped All-Pro wide receiver Hines Ward become one of the best wideouts in the NFL over the past three seasons. During Arians' three seasons with Pittsburgh, Ward has been to the Pro Bowl twice and was named Super Bowl XL MVP after finishing with 123 receiving yards and one touchdown. Ward also became the Steelers' all-time receptions leader, surpassing Hall-of-Famer John Stallworth.

Prior to the Steelers, Arians spent three seasons (2001-2003) as the offensive coordinator for the Cleveland Browns. In 2002 under Arians' guidance, the Browns scored their most points since the 1987 season and also improved in virtually every major offensive category from the three years prior to his arrival.

Arians was instrumental in the development of Indianapolis Colts quarterback Peyton Manning, while serving as the Colts' quarterback coach for three years (1998-2000). Under Arians' tutelage, Manning totaled 4,413 yards and 33 touchdowns in 2000 to break his own club season record. His 33 touchdown passes in 2000 established a Colts' franchise record previously held by John Unitas.

He began his coaching career in 1975 as a graduate assistant at Virginia Tech. A 1974 Hokie graduate, Arians played quarterback and was voted the team's most valuable player as a senior.

Arians then held an assistant coaching position at Mississippi State (running backs and wide receivers) from 1978-80 before heading to Alabama to coach the running backs from 1981-82 under the legendary Paul "Bear" Bruant.

He was also the head coach at Temple University from 1983-88. Arians also held positions with the Kansas City Chiefs (running backs, 1989-92), Mississippi State (offensive coordinator, 1993-95), New Orleans Saints (tight ends, 1996) and Alabama (offensive coordinator, 1997).

Arians was born Oct. 3, 1952, in Paterson, N.J. He and his wife Christine have a son, Jake [27], and daughter, Kristi Anne (25).

E	Ariens Coa	ching ilmeline				
	1975-1976	Virginia Tech	Graduate Assistant	1993-1995	Mississippi State	Offensive Coordinator
	1977	Virginia Tech	Running Backs	1996	New Orleans Saints	Tight Ends
	1978-1980	Mississippi State	Running Backs and Wide	1997	Alabama	Offensive Coordinator
	Receivers	1998-2000	Indianapolis Colts	Quarterbacks		
	1981-1982	Alabama	Running Backs	2001-2003	Cleveland Browns	Offensive Coordinator
	1983-1988	Temple University	Head Coach	2004-2006	Pittsburgh Steelers	Wide Receivers
	1989-1992	Kansas City Chiefs	Running backs			

STEELERS HISTORY





Keith **Butler**

LINEBACKERS COACH

Keith Butler enters his fourth year on the Steelers' coaching staff after joining the staff prior to the 2003 season.

Butler was named the Steelers' linebackers coach Jan. 28, 2003, after serving the previous four seasons in a similar capacity with the Cleveland Browns [1999-02].

Butler has been instrumental in the development of the Steelers' highly regarded linebacking corps. The unit includes two Pro Bowl players—James Farrior and Joey Porter—as well as developing starters Clark Haggans and Larry Foote. Butler also helped groom one of the team's defensive surprises James Harrison, an original rookie free agent with the Steelers in 2000 who re-signed with the team just before training camp in 2004 after a year's absence.

In 2005, Butler's linebacking crew helped the Steelers rank first in the AFC and fourth in the NFL in total defense. The sack tandem of Porter [10.5] and Haggans [9.0] ranked as the best for a linebacker duo in the entire NFL.

Prior to joining the Browns' staff, Butler spent nine years coaching in the college ranks, beginning his

coaching career at his alma mater, the University of Memphis, where he coached linebackers from 1990-97 and also coached defensive ends and special teams (1995-97). He then served as defensive coordinator and linebackers coach at Arkansas State University in 1998.

Butler, 50, was selected by the Seattle Seahawks in the second round of the 1978 NFL Draft and played linebacker for 10 seasons (1978-87) with Seattle. He started 132-of-146 games in his career and still ranks second on the club's all-time tackles list with 813.

A three-year starter at inside linebacker for Memphis, Butler led the school in tackles his junior and senior seasons. He finished his collegiate career with 384 tackles and seven interceptions. He was named a 1977 Associated Press All-American and played in the 1977 Senior Bowl and Blue-Gray All-Star Game.

Butler was born May 16, 1956, in Anniston, Ala. He and his wife Janet have three sons—Blake [23], Brandon [21] and Brett [19].

	aching Timeline				
1990-97	Memphis	Linebackers	1999-2002	Cleveland Browns	Linebackers
1995-1997	Memphis	Linebackers, Defensive Ends & Special Teams	2003-2006	Pittsburgh Steelers	Linebackers
1998	Arkansas State	Defensive Coordinator and Linebackers			





James Daniel

TIGHT ENDS COACH

James Daniel begins his third season with Pittsburgh after being one of six new coaches to join the staff prior to the 2004 season.

Named the Steelers' tight ends coach Jan. 24, 2004. Daniel, 53, spent the previous seven seasons [1997-2003) with the Atlanta Falcons, mostly as the Falcons' tight ends coach except for one year (2000) when he coached the offensive line.

During his tenure at Atlanta, Daniel was instrumental in the development of Pro Bowl tight end Alge Crumpler, who set a team receptions mark for tight ends in 2002 and 2003 with 44 and 36, respectively.

He began his NFL coaching career as the tight ends coach of the New York Giants from 1993-96. However, Daniel's first experience at the pro level occurred through the NFL's Fellowship Program in 1988 with the New Orleans Saints and in 1992 with the Denver

Broncos and Head Coach Dan Reeves. He served under Reeves for his first 11 years in the NFL.

Daniel began his coaching career in the college ranks as the offensive line coach at Auburn [1981-92) for Head Coach Pat Dye. During Daniel's 12 years at Auburn, the Tigers appeared in nine postseason bowl games, four of his linemen earned All-America honors and several were selected All-Southeastern Conference.

Prior to Auburn, Daniel coached for 11 years at Enterprise [Ala.] High School from 1974-80, during which 11 of his offensive linemen earned college scholarships.

As a collegian, Daniel was a three-year starter and four-year letterwinner at Alabama State from 1970-73.

Daniel, born Jan. 17, 1953, is married (Myrtis) with no children.

Daniel's Coaching Timeline

1974-1980 Enterprise (Ala.) H.S. Offensive Line

1981-1992 Auburn Offensive Line

1993-1996 New York Giants **Tight Ends** 1997-2003 Atlanta Falcons Tight Ends 2000 Atlanta Falcons Offensive Line 2004-2006 Pittsburgh Steelers Tight Ends



Dick **Hoak**

RUNNING BACKS COACH

Dick Hoak, the longest tenured coach in Steelers history, is in his 45th year with the team and his 35th consecutive season as a Steelers assistant coach.

He served as offensive backfield coach for 20 seasons under Chuck Noll, before being named running backs coach by Bill Cowher on Jan. 27, 1992, the only coach retained from the previous Steelers' staff.

During Hoak's 14 seasons under Cowher, the Steelers' 30,311 rushing yards are the most in the NFL, making them the only club to rush for more than 30,000 yards during that time. Pittsburgh has led the league in rushing yards in three of the past 14 years [1994, 1997 and 2001] and has been ranked in the top five in eight of the past 14 seasons.

For the past 10 years, Hoak has guided running back Jerome Bettis to a Hall of Fame career. Bettis retired at the end of 2005 ranked fifth in NFL history and second on the Steelers' all-time rushing list behind Franco Harris. He also rushed for at least 100 yards in a team-record 50 games.

Hoak joined the Steelers' staff in 1972 under Noll after one year of coaching high school football and just two years after retiring from an outstanding playing career for the Steelers. The Steelers' seventh-round draft choice out of Penn State in 1961, Hoak spent 10 seasons in the Pittsburgh backfield. He led the Steelers in rushing three times (1965, 1968, 1969) and played in one Pro Bowl (1969) after finishing the 1968 season fourth in the NFL with 858 rushing yards.

When he retired following the 1970 season, Hoak had gained 3,965 rushing yards and ranked second in team history. Presently, he is fifth behind Hall of Famers Franco Harris and John Henry Johnson as well as Frank Pollard and Bettis.

In addition, Hoak ranks 12th in Steelers history for career touchdowns with 33, seventh in rushing touchdowns with 25, fifth in rushing yards (3,965) and fourth in rushing attempts (1,132). He also had 146 receptions for 1,452 yards and eight touchdowns in his career.

As a standout running back and quarterback for Penn State from 1958-60, Hoak was named his team's MVP as a senior. He graduated in 1961 with a bachelor's degree in social studies.

Born Dec. 8, 1939, in Jeannette, Pa., Hoak and his wife Lynn have three children, daughters Kelly and Katie, and son Richard. The Hoaks live in Greensburg.

Hoak's Coaching Timeline

1972-1991 Pittsburgh Steelers Offensive Backfield 1992-2006 Pittsburgh Steelers Running Backs





Ray **Horton**

ASSISTANT DEFENSIVE BACKS COACH

Ray Hornton is in his third season with the Steelers after being one of the six new members of the coaching staff that joined the team prior to the 2004 season.

Named the team's assistant defensive backs coach Jan. 24, 2004, Horton replaced Darren Perry, who was promoted to defensive backs coach.

Horton has accumulated 12 years of NFL coaching experience following a solid 10-year NFL playing career. Prior to his Steelers' appointment, Horton spent the previous two seasons at Detroit as the Lions' secondary coach.

Horton, 46, who enters his 13th season coaching in the National Football League, received his first coaching opportunity as an assistant defensive backs coach for the Washington Redskins from 1994-96.

He then was hired as defensive backs coach for the Cincinnati Bengals (1997-01).

Horton played cornerback for the Bengals from 1983-88 and played in Super Bowl XXIII. He finished his career with the Dallas Cowboys from 1989-92 and was a member of the Cowboys' Super Bowl XXVI Championship squad.

Horton played at the University of Washington, where he earned All Pac-10 honors. He was a second-round selection by the Bengals in the 1983 NFL Draft [53rd overall].

Horton was born April 12, 1960, in Tacoma, Wash. He and his wife Leslie have a daughter, Taylor (19), who attends Wheaton College, and a son, Jarren [15].

Horton's Coaching Timeline

1994-1996 Washington Redskins Assistant Defensive Backs

1997-2001 Cincinnati Bengals Defensive Backs

2002-2003 Detroit Lions

Secondary

2004-2006 Pittsburgh Steelers Assistant Defensive Backs





John **Mitchell**

DEFENSIVE LINE COACH

John Mitchell is in his 13th season as the Steelers' defensive line coach, ranking him as one of the longest tenured members of the Steelers coaching staff. He is second in seniority only to coach Dick Hoak on the Steelers staff.

Mitchell, who joined the Steelers' coaching staff Jan. 31, 1994, is in his 33rd season of coaching, including 16 years at the college level and two in the United States Football League. This is his 16th season as an NFL coach.

Mitchell has been instrumental in the development of the Steelers defensive linemen, including two-time Pro Bowl nose tackle Casey Hampton and defensive end Aaron Smith, who earned his first Pro Bowl appearance in 2005. He also helped develop defensive end Brett Keisel and nose tackle Chris Hoke, who filled in sensationally for an injured Hampton during the 2004 season.

Under his guidance, Pittsburgh's defensive front helped shut down its opponents' offensive rushing attack all season in 2005. The Steelers ranked third in the NFL in rushing defense, allowing just 85.5 yards per game.

A former All-America defensive end for Alabama, Mitchell was the first African-American to play for the Crimson Tide. Mitchell's early years in coaching were spent studying under two of college football's greatest coaches. He began his coaching career in 1973 as defensive line coach under Paul "Bear" Bryant at Alabama [1973-76]. He then spent six seasons as

defensive line coach at Arkansas (1977-82) on Lou Holtz's staff.

In 1983, Mitchell made his first move to the professional level. From 1983-85 he served as defensive line coach for the USFL's Birmingham Stallions and returned to the college ranks in 1986 as defensive ends coach at Temple.

Mitchell began a four-year stint in 1987 as linebackers coach at Louisiana State (1987-90) under former Steelers' linebacker coach Mike Archer, who was the head coach. In 1990, Mitchell became the first African-American defensive coordinator in Southeastern Conference (SEC) history when he was named LSU's defensive coordinator. He also coached the Tigers' linebackers.

Mitchell, 54, joined the NFL ranks in 1991 with the Cleveland Browns, where he tutored two Pro Bowl defensive tackles, Michael Dean Perry and Rob Burnett. Mitchell accepted his current appointment following three seasons coaching the defensive line for the Browns.

A two-time Junior College All-American defensive end at Eastern Arizona Junior College in 1969-70, Mitchell then transferred to Alabama. A starter at defensive end from 1971-72, Mitchell earned All-America honors in 1972. He earned a bachelor's degree in social work in 1972.

Born Oct. 14, 1951, in Mobile, Ala., Mitchell and his wife Joyce live in Pittsburgh.

Mitchell's Coaching Timeline 1987-1989 Louisiana State 1973-1976 Alabama Defensive Line Linebackers 1977-1982 Arkansas Defensive Line 1990 Louisiana State Defensive Coordinator/ Linebackers 1983-1985 Birmingham Stallions Defensive Line 1991-1993 Cleveland Browns (USFL) Defensive Line 1986 Defensive Ends 1994-2006 Pittsburgh Steelers Defensive Line Temple

2005

Z





Darren Perry DEFENSIVE BACKS COACH

Darren Perry a standout Steelers safety during the 1990s, returned to Pittsburgh in 2003 as the Steelers assistant defensive backs coach. Perry was promoted to defensive backs coach prior to the 2004 season. Named to the Steelers staff, Jan. 28, 2003, Perry begins his fourth season with the Steelers.

Perry, 37, has been credited with the rapid development of Steelers All-Pro safety, Troy Polamalu. Under Perru's tutelage, Polamalu has become one of the NFL's top safeties, earning trips to the past two Pro Bowls and establishing a reputation as the most versatile safety in the league.

Prior to returning to Pittsburgh, Perry served the 2002 season as the safeties coach for the Cincinnati Bengals, who were led by current Steelers' defensive coordinator Dick LeBeau.

Perru was originally drafted by the Steelers in the eighth round of the 1992 NFL Draft-the Steelers first draft under Bill Cowher-and immediately became a starter at free safety. Perry played seven seasons (1992-98)

with the Steelers and started the first 110 games of his career, including the postseason. Perry played in 139-of-141 possible games, missing only two games in 1997 due to a groin injury.

Perry, who was the starting safety in Super Bowl XXX, is currently tied for seventh in Steelers history with 32 interceptions.

Perry signed with the San Diego Chargers in 1999 but did not play due to a neck injury. He finished his playing career in 2000 as the starting free safety for the New Orleans Saints.

During his collegiate career at Penn State, Perry collected 15 interceptions to tie for second in school history. He established school records for interception return yards [299] and interceptions for touchdowns [3]. Perry had six interceptions his senior year and returned two for TDs.

Born Dec. 29, 1968, Perry and his wife Errika have four children-Danielle [14], Dominique (11), Dedriana (7) and Devan (3).

Perry's Coaching Timelin	e
---------------------------------	---

2002

Cincinnati Bengals Safeties

2003

Pittsburgh Steelers Assistant Defensive Backs

2004-2006 Pittsburgh Steelers Defensive Backs



Kevin Spencer

SPECIAL TEAMS COACH

Kevin Spencer is in his fifth season on the Steelers staff, after joining the team on Feb. 13, 2002, as special teams coach. A 15-year NFL coaching veteran, Spencer was selected as the 2003 NFL Special Teams Coach of the Year by the league's special teams coaches.

In 2005, Spencer guided the Steelers special teams to one of the best units in the NFL. Pittsburgh posted two punt returns for touchdowns in 2005, marking the second time the team has accomplished the feat in his four-year tenure with the Steelers. The unit also ranked as one of the best in net punting average, allowing a 34.5 average for fourth in the AFC.

Prior to his current position, Spencer spent the previous four seasons in the same capacity with the Indianapolis Colts (1998-2001). He also served three seasons with the Oakland Raiders as the special teams and quality control coach (1995), assistant linebackers coach (1996) and a defensive assistant (1997). He began his NFL career in 1991 as a coaching assistant with the Cleveland Browns.

While at Indianapolis, Spencer worked with former Colts kicker Mike Vanderjagt, regarded as one of the premier kickers in the NFL.

Spencer, 52, began his coaching career in 1975 as a graduate assistant at the State University of New York, where he also coached wrestling and lacrosse. He also coached at Detroit Country Day High School (1977-78) in Birmingham, Mich., before becoming a graduate assistant at Cornell (1979-80). Spencer held positions as the head freshman coach (1981-85) and offensive coordinator (1986) at Ithaca College. From 1987-90, he served four years as the head coach at Wesleyan (Conn.) University, where he compiled a 14-26 overall record, including a 6-2 mark in 1990.

As a collegian, Spencer played football and lacrosse at Springfield (Mass.) College (1972-75) and earned a master's degree from SUNY-Cortland in 1976.

Born Nov. 2, 1953, in Queens, N.Y., Spencer and his wife, Rosemarie, live in Pittsburgh. He has two children, sons Timothy [8] and Jack [7].

pencer's C	oaching Timelin				
975-1976	SUNY-Cortland	Graduate Assistant	1991-1994	Cleveland Browns	Coaching Assistant
977-1978	Detroit Country Day H.S.	Assistant Coach	1995	Oakland Raiders	Quality control
979-1980	Cornell	Graduate Assistant	1996	Oakland Raiders	Assistant Linebacker
981-1985	Ithaca College	Head Freshman Coach	1997	Oakland Raiders	Defensive Assistant
986	Ithaca College	Offensive Coordinator	1998-2001	Indianapolis Colts	Special Teams
987-1990	Wesleyan (Conn.)	Head Coach	2002-2006	Pittsburgh Steelers	Special Teams



Mark Whipple

QUARTERBACKS COACH

Mark Whipple joined the Steelers staff Jan. 24, 2004, as the team's quarterbacks coach, after a highly successful career as a collegiate head coach.

During his 16 years as a head coach, Whipple developed an impressive reputation as both a head coach and offensive strategist.

His impact on the Steelers' staff was immediate as he was instrumental in the development of 2004 first-round draft pick Ben Roethlisberger, who abruptly became the Steelers' starting quarterback as a rookie after an injury to Tommy Maddox. With Whipple's guidance, Roethlisberger became the youngest starting quarterback to win a Super Bowl (XL) and also was the first quarterback in league history to lead his team to the AFC Championship Game in each of his first two seasons. In 2004, he also became the first NFL quarterback to finish a season undefeated with a 13-0 record in the games he started.

Whipple had been the head coach at the University of Massachusetts for six years [1998-2003] while posting a 49-25 [.662] overall record. He compiled five winning seasons, captured two conference championships and led the Minutemen to a Division I-AA national championship in 1998. Whipple also was a head coach at New Haven [1988-93].

In his 16-year head-coaching career, Whipple compiled an overall record of 121-59 (.672). Prior to being named head coach at Massachusetts, Whipple served for four years (1994-97) as the head coach at his alma mater Brown University, where he accumulated a 24-16 (.600) overall record without a losing season.

Whipple, 49, earned multiple awards during his headcoaching career, including the American Football Coaches Association's GTE Division I-AA National Coach of the Year award in 1998.

Whipple began his coaching career at St. Lawrence (1980) and also head assistant coaching positions with Union College (1981-82), Brown (1983), Arizona Wranglers (USFL, 1984) and at New Hampshire (1986-87).

A 1979 graduate of Brown, Whipple, who earned a bachelor's degree in political science, was the starting quarterback for the Bears in 1977 and 1978, leading the Bears to a 13-5 record and a pair of second-place lvy League finishes. He also was a member of Brown's 1976 lvy League championship team, the first lvy League football championship in school history.

During his three-year varsity career, Whipple completed 175-of-340 passes for 2,365 yards and 13 touchdowns. He also was a four-year letterman as a shortstop on the Bears' baseball team. Whipple was inducted into the Brown Athletic Hall of Fame in 1996.

Whipple, born April 1, 1957, in Tarrytown, N.Y., and his wife Brenda have two sons, Spencer [17] and Austin [12].

Whipple's Coaching Timeline 1980 St. Lawrence Univ. Assistant Coach 1986-1987 Univ. of New Hampshire Offensive Coordinator 1981-1982 Union College Offensive Coordinator 1988-1993 Univ. of New Haven Head Coach 1983 Brown University Wide Receivers 1994-1997 Brown University Head Coach 1984 Arizona Wranglers Offensive Quality Control 1998-2003 Univ. of Mass. Head Coach (USFL) 2004-2006 Pittsburgh Steelers Quarterbacks



Matt **Raich**

OFFENSIVE ASSISTANT

Matt Raich is in his third year as an offensive assistant, joining the coaching staff prior to the 2004 season after spending the previous two years as an intern in the Steelers player personnel department.

In his position, Raich helps the offense and the entire coaching staff with its game preparation, video analysis and scouting of opponents.

Raich, a Monaca native, was a standout middle linebacker at Westminster College from 1989-1992 and a member of Titans' 1989 NAIA National Championship team. He was a three-time NAIA All-American and ended his career as the school's all-time leading tackler. Prior to joining the Steelers' scouting department, Raich served two seasons as an assistant coach and recruiting coordinator at Robert Morris [2000-02]. He also held assistant coaching positions at Glenville State [1999], Robert Morris [1996-99] and Westminster [1993-94]. In addition, he served as the defensive coordinator and secondary coach for the Hildesheim Invaders Football Club in the German Federal League in 1999.

Raich resides in Pittsburgh.



Lou **Spanos**

DEFENSIVE ASSISTANT

Lou Spanos is in his 13th season with the Steelers and his 12th year as a defensive assistant for the coaching staff. He is one of only three assistant coaches to be on both the Super Bowl XXX and Super Bowl XL coaching staffs.

As a defensive assistant, Spanos assists the defensive coaching staff with game preparation, video analysis and scouting of Steelers' opponents.

A 1994 graduate of the University of Tulsa, he was a four-year letterman and three-year starter at offen-

sive center. Spanos stayed at Tulsa for a year after his playing career concluded to assist coaching the linebackers. He then joined the Steelers as an intern in the scouting department. After his one-year internship, Spanos was promoted to his current position of defensive assistant.

Spanos and his wife Timme reside in Pittsburgh with their two sons, Zachary (6) and Caleb (3), and daughter Gabriella (1).





Chet **Fuhrman**

CONDITIONING COORDINATOR

Chet Fuhrman is in his 15th season as the conditioning coordinator for the Steelers after he was hired in February, 1992. A native of Harrisburg, Pa., Fuhrman is in his 32nd year in the field of strength and conditioning.

Fuhrman received the 2005 NFL Strength Coach of the Year Award, which was voted upon by his fellow NFL peers, and the 2005 Super Bowl Achievement Award because of his team's achievement. He was also the recipient of the 2001-2002 Presidents Award for his contribution to the field of strength and conditioning. These awards were presented by the Professional Football Strength and Conditioning Coaches Society, of which Fuhrman is a member.

This past year Fuhrman was selected to be a member of the Governor's Advisory Council on Physical Fitness and Sports. The council's mission is to improve the quality of life for all Pennsylvanians by providing leadership that

promotes physically active lifestyles and links families, communities, schools, worksites, health care and media.

Fuhrman, 55, is a graduate from the University of Central Oklahoma in 1973 with a degree in Physical Education. He spent the next five years as a teacher, strength coach and assistant football coach at Harrisburg and Steelton-Highspire high schools. He served as the assistant strength and conditioning coach at Penn State University from 1979-81. Fuhrman was then named the first strength and conditioning coach at Weber State University in Ogden, Utah, in 1981, before returning to Penn State to take charge of the strength and conditioning program in 1982. He served as the head strength and conditioning coach for the Nittany Lions for 10 years before taking the position with the Steelers.

Fuhrman and his wife, Lisa, have three children: daughters Erica [18] and Maria [11], and son Michael [16].

Fuhrman's Coaching Timeline

1974-1979 Harrisburg and

Strength Coach & Steelton-Highspire Assistant Football Coach High Schools

1979-1981 Penn State University Assistant Strength & Conditioning Coach

1981-1982 Weber State Univ.

Strength & Conditioning Coach 1982-1992 Penn State University Strength & Conditioning Coach

1992-2006 Pittsburgh Steelers Conditioning Coordinator



Marcel **Pastoor**

CONDITIONING ASSISTANT

Marcel Pastoor enters his third season as the Steelers' assistant strength and conditioning coach and his sixth with the team.

Pastoor assists conditioning coach Chet Fuhrman with the strength and conditioning program.

Pastoor received his undergraduate degree from Virginia Tech in exercise physiology and kinesiology in 2000. He completed his Masters from the University of Pittsburgh, graduating with honors in Exercise Physiology in 2003.

Prior to the Steelers, Pastoor interned with the Washington Redskins in 1998 and was the volunteer Assistant Strength Coach for Radford University from 1999-2001.

Pastoor was recently married to the former Cayce Little. The couple resides in Pittsburgh.



Raymond Jackson

PLAYER DEVELOPMENT

Raymond Jackson begins his second season with the Steelers and fourth in the NFL.

Jackson joined the Steelers to work in the area of player programs. His responsibility is to assist players in the area of life skills on and off the field; such as continuing education, internships, investment information and in making a smooth transition to life after football.

Jackson also assists conditioning coach Chet Fuhrman with the strength and conditioning program for the players.

Prior to joining the Steelers, Jackson worked in player development and the scouting department for the Cleveland Browns. He also assisted Cleveland's special teams coach with breaking down tape.

A former cornerback with the Buffalo Bills (1995-98) and the Cleveland Browns (1999-2001), Jackson began his NFL career as a fifth round draft choice of the Bills out of Colorado State where he earned his bachelor's degree in social work.

Born Feb. 17, 1973, in Gary, Ind., Jackson and his wife Natalie have two children, son Raymond Jr. (11) and daughter Alissa (8).



Kevin Colbert

DIRECTOR OF FOOTBALL OPERATIONS

Kevin Colbert begins his seventh year as the Steelers director of football operations. A Pittsburgh native, Colbert was named to his position Feb. 15, 2000.

Colbert oversees the personnel area of the team and supervises the scouting staff. Among his duties, Colbert is in charge of administering player acquisitions and transactions, including the NFL Draft, free agent signings and trades, and evaluating pro and college personnel. He also serves as the Steelers' liaison with the NFL office and the other NFL teams on football matters.

Colbert served as the Detroit Lions pro scouting director from 1990 to 1999. He was responsible for scouting NFL players, the NFL Europe League and the Canadian Football League. He also assisted in the evaluation of college talent.

Prior to joining the Lions, Colbert spent five seasons as

a college scout for the Miami Dolphins [1985-89] and one season [1984] with the BLESTO Scouting Service.

Colbert began his career as a coach and has experience in three sports—football, basketball and baseball. He was the backfield coach and recruiting coordinator at Ohio Wesleyan University for three years [1981-83] and in 1984 also served as the school's head baseball coach.

From 1979-81, Colbert was a graduate assistant basketball coach at Robert Morris. He also served as the school's head baseball coach in 1981.

Born Jan. 29, 1957, Colbert graduated from North Catholic High School in Pittsburgh and received his bachelor's degree from Robert Morris in 1979. He and his wife, Janis, have three children, daughters Kacie (23) and Jennifer (20), and son Daniel (17).

Colber	t's Coaching Timeli	ne			
1984	BLESTO	Scout	1990-1999	Detroit Lions	Pro Scouting Director
1985-	1989 Miami Dolphins	College scout	2000-2006	Pittsburgh Steelers	Director of Football Operations





Ron Hughes COLLEGE SCOUTING COORDINATOR

Ron Hughes is in his fourth year as the Steelers' college scouting coordinator. Named to his position April 30, 2003, Hughes had served as a consultant for the Steelers for two-plus years prior to his appointment.

Hughes, 62, a Charleroi High School and California University of Pennsylvania graduate, spent 18 seasons with the Detroit Lions, serving his last four years as the Lions' vice president of player personnel until his departure prior to the 2001 season. He coordinated and supervised all of the Lions' college and pro scouting in his role as vice president.

After coaching football at the high school level in the Pittsburgh area for 14 years, Hughes began his career in professional football in 1979 as scout for BLESTO scouting service. He joined the Lions scouting department in 1983 and was later promoted to director of pro scouting and then to director of player personnel in 1990.

Hughes and his wife Adrianne have three childrensons Ted (38) and Scott (35), and daughter Jennifer [29] - and three grandchildren.



Doug Whaley PRO SCOUTING COORDINATOR

Doug Whaley is in his ninth season as the Steelers pro personnel coordinator after spending the three previous years as an area scout with the Seattle Seahawks. In his current position, Whaley is responsible for scouting Steelers' opponents and evaluating pro players.

Whaley joined Seattle in July, 1996, and was in charge of scouting college players throughout the east coast. Prior to joining Seattle, Whaley spent the 1995 season as an assistant in the Steelers' pro personnel department.

A native of nearby Upper St. Clair, Whaley lettered four seasons at the University of Pittsburgh as a safety and linebacker. After earning a degree in business finance, Whaley worked for one year as a retail stockbroker on Wall Street before joining the Steelers in 1995.

Whaley attended Upper St. Clair High School in Pittsburgh, lettering in football, wrestling and track.

Whaley is single and lives in Pittsburgh.



Phil **Kreidler**

PRO/COLLEGE SCOUT

Phil Kreidler is in his 16th season with the Steelers as a college and pro scout. After spending his first eight years with the team scouting college players, Kreidler was given additional responsibilities of scouting pro teams in 2000.

Kreidler served as a full-time intern in the Steelers' personnel department in 1991-92 and was named to the scouting staff in June 1992.

From 1988-90, Kreidler served as a graduate assistant

coach at the University of Cincinnati, where he helped coach the wide receivers and quarterbacks.

Kreidler, 40, attended Furman University, where he played free safety. He was a member of the 1985 I-AA national finalist and Southern Conference champion Paladin squad. He graduated in 1988 with a degree in history.

Kreidler and his wife, Kim, have one son, Jeff (2), and live in Pittsburgh.



Kelvin **Fisher**

COLLEGE SCOUT

Kelvin Fisher enters his seventh season as a Steelers college scout after joining the team in June 2000.

Prior to joining the Steelers, Fisher served one year as the coordinator of academic accountability at his alma mater, Arizona State University. At Arizona State, he was a liaison between student-athletes, coaches, professors and academic counselors.

A four-year starting fullback for Arizona State (1988-91), Fisher graduated in 1992 with a degree in social work. Upon graduation, he signed with the New York Jets as a free agent in 1992.

Fisher worked as a juvenile probation officer in Maricopa County, Ariz., from 1993-96, and with the State Office for Service to Children and Family in Portland, Oregon (1996-99).

A native of Ambridge, Pa., Fisher currently lives in Queen Creek, Ariz., with his wife Angela and two children, Kelvin Jr. (13) and Kailie (12).



Mark **Gorscak**

COLLEGE SCOUT

Mark Gorscak is in his 12th season with the Steelers. This is Gorscak's ninth year as an area scout after spending his first three years as the Steelers' BLESTO scout.

Gorscak previously coached on the high school and college levels for 16 years. His first coaching experience was at Perkiomen [Pa.] Prep School. He followed that with coaching assignments at Western Maryland College, Dickinson College (his alma mater), Gulliver Prep (Fla.) High School and two tenures at Weber State University.

In 1987, between stints at Weber State, he became the

first general manager of the Pittsburgh Gladiators in its inaugural season of the Arena Football League.

Additionally, Gorscak has been an athletic administrator at Dickinson and Weber State. He graduated with a degree in psychology from Dickinson and received a master's degree in sports administration from St. Thomas University in Miami, Fla.

Gorscak is a native of Donora, Pa., and currently resides in Pittsburgh.



Bruce McNorton

COLLEGE SCOUT

Bruce McNorton is in his seventh season as member of the Steelers' scouting department.

McNorton, who joined the Steelers in May 2000, had previously worked with Kevin Colbert, Director of Football Operations, as a part-time scout with the Detroit Lions.

McNorton, 45, enjoyed a 10-year playing career as a defensive back with the Lions and Miami Dolphins.

A highly successful coach at Pontiac Northern High School in Michigan, McNorton was was selected the 1999 Class A Coach of the Year and led his team to the state quarterfinals.

He has three children, daughters Mykeshia (21) and Britteny (20), and son Bruce Jr. (15).



Bill Nunn

COLLEGE SCOUT

BIII Nunn is in his 39th season in the Steelers player personnel department where he helps evaluate college talent.

After originally joining the Steelers as a scout in 1968, Nunn was promoted to assistant director of player personnel in 1970, when he served the dual role of training camp director and personnel scout. Prior to joining the Steelers, Nunn was both the sports editor and managing editor for the Pittsburgh Courier. Nunn is a graduate of West Virginia State University where he earned a degree in English. During his college career, he captained the only unbeaten basketball team in the nation and was elected to the West Virginia State University Sports Hall of Fame.

Nunn and his wife, Frances, live in Pittsburgh. The Nunn's have one daughter, Lynell Wilson, and a son, William III, and three grandchildren.



David **Petett**

College Scout

David Petett enters his third year with the Steelers and his second as a BLESTO scout after serving as player personnel intern in 2004.

Prior to joining the Steelers, Petett served one year [2003] as a student assistant at the University of Wisconsin where he assisted with the defensive line. Petett, 26, attended Lehigh University, where he lettered all four years as a defensive tackle. He graduated with a degree in political science in 2001.

Petett is a native of Pittsburgh and currently lives in Wexford, Pa.





Dan **Rooney Jr.**

COLLEGE SCOUT

Dan Rooney, Jr. is in his 10th year as a college scout. Rooney primarily scouts the southeastern region of the United States. He is the son of Steeler Chairman Dan Rooney.

Rooney graduated from Washington and Jefferson College in 1986 with a degree in business administration. He played football for legendary Head Coach John Luckhart during his enrollment at the college. Rooney was an All-Conference safety as a sophomore and a special teams player as a junior and senior. After graduation, Rooney worked under Coach Luckhart as an assistant coach from 1986 to 1990.

In 1991, Rooney spent a season with the NFL Europe League office then located in Dallas TX. His primary responsibilities were to Team Dallas, a spare parts team that supplied the league with replacements for injured players.

In 1993 Rooney moved to Durham N.C., where he taught and coached at the high school level. He coached for Gary Merrill at Northern Durham High, one of the state's top high school programs. From 1995-1997, Rooney coached at Leesville Road High in Raleigh N.C.

Rooney and his wife, Dr. Allison Evanoff Rooney, live in Gastonia N.C. They have two sons, John Patrick (7) and Brendan Charles (4).



Joe **Greene**

SPECIAL ASSISTANT/COLLEGE & PRO PERSONNEL

Joe Greene is in his third year as a special assistant for pro and college personnel for the Steelers.

The legendary Hall of Famer returned to the team where he gained a reputation as one of the best defensive tackles in the history of the NFL.

Greene returned in March, 2004, to the Steelers organization for the first time since 1992. He assists in evaluating college and pro players as well as in other scouting activities.

Greene spent the prior eight seasons as the defensive line coach for the Arizona Cardinals.

After a brilliant 13-year NFL playing career (1969-1981), Greene worked briefly as a color analyst for CBS Sports. He returned to the NFL in 1987 as the defensive line coach for the Steelers until 1992. Greene then joined the Miami Dolphins as a defensive line coach for four seasons (1992-1995) before accepting the same position with the Cardinals.

Born in Elgin, Texas, Greene was the Steelers No. 1 draft pick — the first player selected by Hall of Fame Head Coach Chuck Noll — and the fourth player selected overall in the 1969 NFL Draft.

He and his wife, Agnes, have three children — sons Major and Delon, who both played at Greene's alma mater North Texas State, and a daughter, Joquel. The Greene's also have six grandchildren.



Bob McCartney

VIDEO/FACILITIES COORDINATOR

Bob McCartney has had many responsibilities in his 33 years as the Steelers' film and video director. He was named film director in 1973, until the advent of video in 1986 when the NFL went from film to videotape format.

Prior to taking over the filming operation, McCartney worked in the Steelers' ticket office. He also currently serves as the Steelers facility coordinator for their head-

quarters in the UPMC Sports Performance Complex.

McCartney, a Pittsburgh native, attended South Catholic High School. He graduated from Wheeling [W.Va.] Jesuit College in 1972 with a bachelor's degree in English.

Born May 16, 1950, in Pittsburgh, McCartney and his wife Gail have two children, daughter Kathleen [24] and son Robert [19]. The McCartneys live in Pittsburgh.



John **Norwig**

HEAD ATHLETIC TRAINER

John Norwig is in his 15th year as the Steelers' head athletic trainer and his 27th year in athletic training.

His career began in 1979 as athletic trainer at Bellefonte (Pa.) High. Norwig then served six years as assistant trainer and health education instructor at Penn State (1980-85). During that time he assisted the San Francisco 49ers at their 1984 training camp. He then became head athletic trainer at Vanderbilt (1986-91) before joining the Steelers.

Norwig earned a bachelor's degree in health and physical education from Penn State in 1979 and a master's in health education in 1984. He is a member of the American College of Sports Medicine, American Orthopedic Society for Sports Medicine and the National Athletic Trainers Association.

Born Nov. 6, 1957, in Hanover, Pa., Norwig and his wife Emily have three children, daughter Erin (13), and sons Nicholas (10) and Luke (8). The Norwigs live in the North Hills.



Ryan **Grove**

Assistant Athletic Trainer

Ryan Grove a former athletic training intern for the Steelers, rejoined the team in March 1999 as the club's assistant athletic trainer.

Grove graduated magna cum laude, receiving his bachelor of science degree in athletic training from the University of Pittsburgh in 1993 and a master's degree in athletic training/exercise physiology in 1996.

An Indiana, Pa., native, Grove previously served as an assistant athletic trainer at East Tennessee State University, where he was the head athletic trainer for the school's men's

basketball, baseball and tennis teams. He also served as an intern athletic trainer for the Steelers for the 1992-93 seasons and a graduate athletic trainer for the team from 1994-96. In April 1996, Grove worked as the athletic trainer for the Tri-Star Pictures movie Jerry Maguire.

Grove is a member of the Pennsylvania Athletic Trainers' Society and National Athletic Trainers' Association.

Born Jan. 27, 1971, Grove and his wife, AnnMarie, reside in Pittsburgh. The couple has one daughter, Samantha Ann [3], and one son, Tyler Ryan [1].





Ariko **Iso**

ASSISTANT ATHLETIC TRAINER

Ariko Iso is in her fifth season as an assistant athletic trainer for the Steelers. The first and only full-time female athletic trainer in the NFL, Iso generated international notoriety when she was announced as the Steelers' assistant athletic trainer. She is responsible for assisting the Steelers' athletic training and medical staff in all areas.

Iso, who spent five seasons as head football athletic trainer at Portland State University, gained NFL experience by working as an intern with the Steelers during the team's 2000 and 2001 training camps.

Iso spent six years at Portland State and was promoted from assistant athletic trainer to associate athletic trainer in 2001. Prior to working with the football team, Iso worked with the Vikings' women's basketball and wrestling teams and the track and field squad.

Iso graduated from Oregon State in 1993 with a bachelor of science and also earned a master's of art from San Jose State in 1995.

Iso is single and resides in Pittsburgh.



Rodgers **Freyvogel**

EQUIPMENT MANAGER

Rodgers Freyvogel is in his 27th season with the Steelers and his 10th as the team's equipment manager.

Freyvogel oversees all of the purchasing, fitting, customizing, issuing and reconditioning of the Steelers equipment and uniforms.

Freyvogel joined the Steelers as field manager in 1980 and was responsible for the preparation and maintenance of the Steelers' practice fields, while assisting equipment manager Tony Parisi.

Born Aug. 13, 1951, in Pittsburgh, Freyvogel grew up on Pittsburgh's North Side, where he attended North Catholic High School. He and his wife Rebecca currently live in Warrendale. They are the parents of two sons, William (7) and Trevor (5).



Rich Baker

FIELD MANAGER/ASST. EQUIPMENT MANAGER


Rich Baker begins his 10th season as the Steelers' field manager/assistant equipment manager and his 13th with the team.

He joined the organization in 1994 after a two-year stint as a warehouse sales representative with Frito Lay.

Baker, 39, assists equipment manager Rodgers Freyvogel in the issuing and reconditioning of the players' equipment and uniforms.

Baker majored in elementary education at Indiana University of Pennsylvania.

Born June 14, 1967, in Pittsburgh, Pa., Baker is a native of Homestead and attended Steel Valley High School. He and his wife Patty live in Pittsburgh.









Rodney Bailey

DEFENSIVE END

HEIGHT 6-3 • WEIGHT 305 • COLLEGE Ohio State • BIRTHDATE October 7, 1979
BIRTHPLACE Cleveland, OH • HOW ACQUIRED FA-'06 (3/16/06) • NFL EXPERIENCE 6th Year

[56-1/5-0]: Signed by the Steelers on March 16, 2006, to add veteran depth to the defensive line...was originally selected by Pittsburgh in the sixth round [181st overall] of the 2001 draft...played first three seasons in Pittsburgh before being signed by New England as a restricted free agent in 2004...missed the entire 2004 season after being placed on the reserve/injured list on August 12, 2004...released by New England following the 2005 preseason and signed with NFC Champion Seattle Seahawks.

[8-0/1-0]: Cut by New England following the preseason...signed by Seattle Seahawks on Sept. 14 and recorded 13 tackles (8 solo) and two forced fumbles while playing in eight games.

[IR]: Signed as restricted free agent by New England...placed on reserve/injured list on August 12th after suffering a season ending Achilles tendon injury.

2003 (16-0): Played in all 16 games for the third consecutive season...played a reserve role along the defensive line...made nine tackles (six solo) and a pair of sacks...9/7 vs. Baltimore: Registered an assisted tackle in season opener...9/14 at Kansas City: Played 12 defensive snaps, recorded an assist, 10/5 vs. Cleveland: Recorded a solo tackle...10/12 at Denver: Credited with a quarterback hurry/pressure... 10/26 vs. St. Louis: Recorded an assisted tackle and a quarterback hurru/pressure...11/2 at Seattle: Recorded his first sack of the season, dropping quarterback Matt Hasselbeck for a four-yard loss...also credited with one quarterback hurry/pressure...11/9 vs. Arizona: Finished with one solo tackle...11/23 at Cleveland: Registered his second sack of the season, taking down Kelly Holcomb for a 10-yard loss...sack gave him 9,5 for his career...12/21 vs. San Diego: Was credited with a solo tackle.

2002 (16-0/2-0): Played in all 16 games and two postseason contests...finished with 21 tackles (17 solo), a career-high 5.5 sacks and a fumble recovery...9/9 at New England: Finished with a solo tackle and was credited with three quarterback hurry/pressures...10/6 at New Orleans: Had one solo tackle for a four-yard loss...10/13 at Cincinnati: Recorded

a career-high 2.5 sacks and finished with four tackles [three solo]...sacked quarterback Jon Kitna for a sixuard loss in the second quarter...stopped Kitna for a seven-uard loss in the third guarter...teamed with Clark Haggans to take down Kitna for a nine-yard loss in the fourth quarter...10/21 vs. Indianapolis: Finished with three solo tackles...also recorded a special teams tackle...10/27 at Baltimore: Credited with two quarterback hurries/pressures...played 23 defensive snaps before leaving the game with a groin injury...11/3 at Cleveland: Recorded a sack and recovered the first fumble of his career on a botched guarterback-center exchange...dropped Tim Couch for a seven-yard loss... finished with four tackles and two guarterback hurries/ pressures...12/15 vs. Carolina: Sacked quarterback Chris Weinke for a loss of nine yards,...also recorded one pass defense...12/29 vs. Baltimore: Registered one of the Steelers' three sacks, giving him 5.5 on the season...dropped Jeff Blake for a loss of 10 yards...finished with three tackles (two solo).

[16-1/2-0]: Saw action in 15 games and two postseason contests...started first career regular season game...was one of five Steelers' draft picks to make the final roster...finished the regular season with 12 tackles [11 solo] and two sacks...9/9 at Jacksonville: Finished with one solo tackle...also credited with two quarterback hurries/pressures...9/30 at Buffalo: Made his first career start and recorded his first career sack...1/6 vs. Cleveland: Recorded three solo tackles and one sack.

COLLEGE Started 34 games for the Buckeyes...finished college career with 17.5 sacks. 2000: Was team co-captain and defensive player of the year...registered 31 tackles, 13 tackles for losses, eight sacks and batted down four passes...voted by his teammates as co-most inspirational player. 1999: Started six games and played in 12...recorded 23 tackles, five tackles for losses and one sack. 1998: Recorded 16 tackles, including 10 for losses...ranked third on the team with 5.5 sacks and three passes defensed. 1997: Played in every game as a true freshman, including four starts...finished with 19 tackles,



RODNEY BAILEY

four for losses and three sacks...graduated in $3\frac{1}{2}$ years with a degree in communications.

PERSONAL The son of Ransford and Dianne Bailey...All-American at St. Edwards High School...selected as a first team Division I Associated Press All-State pick...voted Cleveland area

Baileu's 2005 Game-bu-Game Statistics

10/5 CLEVELAND

Division I Defensive Player of the Year by the Cleveland Plain Dealer...selected as Cleveland Touchdown Club Player of the Year...had 111 tackles and 16 sacks as a senior and finished his career with 199 tackles and 26 sacks...named to five high school All-American teams... Full name: Rodney Dwayne Bailey.

Date	Opponent	T	AT	TOT	Sack/YDS	INT	PD	FF	FR
9/11	at Jacksonville				INACTIVE				
9/18	ATLANTA				INACTIVE				
9/25	ARIZONA				INACTIVE				
10/2	at Washington				INACTIVE				
10/9	at St. Louis				INACTIVE				
10/16					INACTIVE				
	DALLAS				INACTIVE				
11/6	at Arizona				INACTIVE	0.10		2	
	ST. LOUIS	2	0	2	0.0/0	0/0	0	0	0
	at San Francisco	1	-	1 4	0.0/0	0/0	0	0	0
	N.Y. GIANTS	2	2		0.0/0	0/0			
12/5	at Philadelphia	0	0	0	0.0/0	0/0	0	0	0
	SAN FRANCISCO	0		0	0.0/0		0	0	
	at Tennessee		0			0/0	0	0	0
	INDIANAPOLIS	0 2	2	2	0.0/0	0/0	0	1	0
1/1	at Green Bay		1				-	-	
	N TOTALS	8	5	13	0.0/0	0/0	0	2	0
_	SEASON								
1/14	WASHINGTON	0	0	0	0.0/0	0/0	0	0	- 0
1/22	CAROLINA				INACTIVE				
2/5	Pittsburgh	- 2		- 2	INACTIVE	-202		12	
POSTS	EASON	0	0	0	0.0/0	0/0	0	0	0
Bail	ey's 2004 Game-	by-Game S	tatistics						
Date	Opponent	T	AT	TOT	Sack/YDS	INT	PD	FF	FR
9/9	INDIANAPOLIS			RVE/INJU					
9/19	at Arizona		RESE	RVE/INJU	RED				
10/3	at Buffalo		RESE	RVE/INJU	RED				
	MIAMI			RVE/INJU					
	SEATTLE			RVE/INJU					
	N.Y. JETS		111222	RVE/INJU					
	at Pittsburgh			RVE/INJU					
11/7	at St. Louis			RVE/INJU					
	BUFFALO			RVE/INJU					
	at Kansas City			RVE/INJU					
	BALTIMORE		200	RVE/INJU					
12/5	at Cleveland			RVE/INJU					
	CINCINNATI			RVE/INJU					
	at Miami			RVE/INJU					
	at N.Y. Jets			RVE/INJU					
1/2	SAN FRANCISCO		RESE	RVE/INJU	RED				
	N TOTALS	1.0		0.0					
	SEASON		0505	BUE (IN IN	n F 0				
1/16	INDIANAPOLIS			RVE/INJU					
1/23	at Pittsburgh			RVE/INJU					
	Philadelphia EASON		KESE	UAELINIO	KEU				
No. of Contract of				-					
Ball	ey's 2003 Game-	_	-					4	113
_	0	T	AT	TOT	Sack/YDS	INT	PD	FF	FR
	Opponent								
9/7	BALTIMORE	0	1	1	0.0/0	0/0	0	0	
Date 9/7 9/14	BALTIMORE at Kansas City	0	1	1	0.0/0	0/0	0	0	0
9/7 9/14 9/21	BALTIMORE at Kansas City at Cincinnati	0	1 0	1 0	0.0/0 0.0/0	0/0 0/0	0	0	0
9/7 9/14	BALTIMORE at Kansas City	0	1	1	0.0/0	0/0	0	0	(

0 1 0.0/0

RODNEY BAILEY

PITTSBURGH Steelers

	<mark>ey's</mark> 2003 Game-	by-Game S	itatistics (C	ontinued)					
Date	Opponent	1	AT	TOT	Sack/YDS	INT	PD	FF	F
10/12	at Denver	0	0	0	0.0/0	0/0	0	0	1
10/26	ST. LOUIS	0	1	1	0.0/0	0/0	0	0	1
11/2	at Seattle	1	0	1	1.0/4	0/0	0	0	1
11/9	ARIZONA	1	0	1	0.0/0	0/0	0	0	1
	at San Francisco	1	0	1	0.0/0	0/0	0	0	(
	at Cleveland	1	0	1	1,0/10	0/0	0	0	1
	CINCINNATI	0	0	0	0.0/0	0/0	0	0	1
12/7	DAKLAND	0	0	0	0.0/0	0/0	0	0	
12/14	at N.Y. Jets	0	.0	0	0.0/0	0/0	0	0	.1
	SAN DIEGO	1	0	1	0.0/0	0/0	0	0	Į
	at Baltimore	0	0	0	0.0/0	0/0	0	0	(
SEASO	N TOTALS	6	3	9	2.0/14	0/0	0	0	(
Bail	<mark>ey's</mark> 2002 Game-	by-Game S	tatistics						
Date	Opponent	T	AT	TOT	Sack/YDS	INT	PD	FF	FF
9/9	at New England	1	0	1	0.0/0	0/0	0	0	0
9/15	OAKLAND	0	0	0	0.0/0	0/0	0	0	0
9/29	CLEVELAND	0	0	0	0.0/0	0/0	0	0	
10/6	at New Orleans	1	0	1	0.0/0	0/0	0	0	(
10/13	at Cincinnati	3	1	4	2.5/17.5	0/0	0	0	1
10/21		3	0	3	0.0/0	0/0	0	0	
	at Baltimore	0	0	0	0.0/0	0/0	0	0	. (
11/3	at Cleveland	4	0	4	1.0/7	0/0	0	0	1
	ATLANTA	1	0	1	0.0/0	0/0	0	0	(
	at Tennessee	0	1	1	0.0/0	0/0	0	0	0
	CINCINNATI	1	0	1	0.0/0	0/0	0	0	0
12/1	at Jacksonville	0	1	1	0.0/0	0/0	0	0	0
12/8	HOUSTON	0	0	0	0.0/0	0/0	0	0	
	CAROLINA	1	0	1	1.0/9	0/0	1	0	C
12/23	at Tampa Bay	0	0	0	0.0/0	0/0	1	0	0
	BALTIMORE	2	1	3	1.0/10	0/0	0	0	
	N TOTALS	17	4	21	5.5/43.5	0/0	2	0	1
	SEASON								
1/5	CLEVELAND	0	1	1	0.0/0	0/0	0	0	
1/11	at Tennessee	0	0	0	0.0/0	0/0	0	0	0
POSTS	EASON	0	1	1	0.0/0	0/0	0	0	0
Bail	ey's 2001 Game-	by-Game S	itatistics						
Date	Opponent	T	AT	TOT	Sack/YDS	INT	PD	FF	FF
9/9	at Jacksonville	1	0	1	0.0/0	0/0	0	0	0
9/30	at Buffalo	3	0	3	1,0/7	0/0	0	0	(
10/7	CINCINNATI	0	0	0	0.0/0	0/0	0	0	(
	at Kansas City	0	0	0	0.0/0	0/0	0	0	(
	at Tampa Bay	1	0	1	0.0/0	0/0	0	0	(
	TENNESSEE	1	0	1	0.0/0	0/0	0	0	(
	BALTIMORE	0	0	0	0.0/0	0/0	0	0	(
	at Cleveland			0	0.0/0				
	JACKSONVILLE at Tannassas	0	0	1	0.0/0	0/0	0	0	(
12/25	at Tennessee MINNESOTA	0	0	0	0.0/0	0/0	0	0	(
	MINNESUIA N.Y. JETS	0	0	0	0.0/0	0/0	0	0	(
	at Baltimore	0	0	0	0.0/0	0/0	0	0	(
		0	0	0	0.0/0	0/0	0	0	(
12/16		1	0	1	0.0/0	0/0	0	0	(
12/16 12/23	at Cincinnati		0	3	1.0/12	0/0	0	0	(
12/16 12/23 12/30	at Cincinnati		U			0/0			
12/16 12/23 12/30 1/6	CLEVELAND	3 11	1	12	2.1719		n	n	ſ
12/16 12/23 12/30 1/6 SEASO		11	1	12	2,0/19	0/0	0	0	C
12/23 12/30 1/6 SEASO	CLEVELAND IN TOTALS		0	0	0.0/0	0/0	0	0	0
12/16 12/23 12/30 1/6 SEASO POST	CLEVELAND IN TOTALS SEASON	11							

FR

0

0

0

0

0

0

0

0





RODNEY BALLEY

Baile	's Ca	reer S	tatis	stics

REGL	LAR SEAS	ON											
TACK	LES												
Year	Team		GP	G	S	Solo		Ast	Tot	SpT	Sacks	FF	FR
2001	Pittsburgh		16		1	11		1	12	0	2.0	0	0
2002	Pittsburgh		16		0	17		4	21	1	5.5	0	1
2003	Pittsburgh		16		0	6		3	9	0	2.0	0	0
2004	New Englan	d					RESER	VE/INJUI	RED				
2005	Seattle		8		0	8		5	12	0	0.0	2	0
NFL To	tals		56		1	42		13	55	1	9.5	2	1
	rs Totals		48		1	34		8	39	1	9.5	0	1
	CEPTIONS	Al-	V-1-	Acces	10	70	DD.						
Year	Team	No	Yds	Avg	LG	TD	PD						
2001	Pittsburgh		0	0.0		0	0						
2002	Pittsburgh	0	0	0.0	-	0	2						
2003	Pittsburgh	0	0	0.0	-	0	0						
2004	New Englan	d		SERVE/I	NJURE								
2005	Seattle	0	0	0.0	-	0	0						
NFL To	itals	0	0	0.0	-	0	2						
Steele	rs Totals	0	0	0.0	-	0	2						
Additio	onal statistic	s: Retu	urned one	kickoff fo	r 12 ya	ds in 20	02.						
PRET	CEACON												

Steelers Totals

POST	SEASON										
TACK	LES										
Year	Team		GP	G	S	Solo	1	Ast	Tot	SpT	Sacks
2001	Pittsburgh		2	1	0	0	1	0	0	0	0.0
2002	Pittsburgh		2	j	0	1		0	1	0	0.0
2004	New Englan	nd					RESER	VE/INJU	ED		
2005	Seattle		1	1	0	0	1	0	0	0	0.0
NFL To	tals		5	1	0	1		0	1	0	0.0
Steele	rs Totals		4		0	1		0	1	0	0.0
INTER	CEPTIONS										
Year	Team	No	Yds	Avg	LG	TD	PD				
2001	Pittsburgh	0	0	0.0	-	0	0				
2002	Pittsburgh	0	0	0.0	-	0	0				
2004	New Englar	nd	RE	SERVE/I	NJURE	D					
2005	Seattle	0	D	0.0	-	0	0				
NFL To	tals	0	0	0.0	-	0	0				





Eugene Baker

WIDE RECEIVER

HEIGHT 6-1 • WEIGHT 167 • COLLEGE Kent State • BIRTHDATE March 18, 1976 BIRTHPLACE Monroeville, PA • HOW ACQUIRED FA-'06 (4/6/06) • NFL EXPERIENCE 4th Year

[8-1/0-0]: Signed with Pittsburgh on April 6, 2006.

0

0.0

2005 [0-0]: Was in New England Patriots' training camp but was released prior to the regular season.

2004 (3-0): Appeared in three contests with Carolina before being waived on Oct. 14...utilized as the team's primary kick returner after Steve Smith and Rod Smart were injured...for the season, he registered eight punt re-

turns for 49 yards and two kickoff returns for 39 yards.

2003 (1-0): Signed by Carolina on Jan. 8 and was allocated to NFL Europe...was drafted by the Berlin Thunder...played seven games for Berlin and the Amsterdam Admirals...contributed 15 catches for 182 yards and one touchdown...inactive for 15 games and all four postseason contests for Carolina...ranked second on the Panthers with nine receptions and third with

PITTSBURGH Steelers

EUGENE BAKER

121 receiving yards during the preseason...posted five punt returns in the preseason for a team-leading 86 yards with a long of 31...10/26 at New Orleans: Contributed on offense and special teams.

[0-0]: Signed as a free agent with St. Louis on Feb. 19...attended training camp with the Rams before being waived on Aug. 23.

2001 [0-0]: Waived by Atlanta on Sept. 2 and signed to the team's practice squad two days later... released from the practice squad on Oct. 2 and signed to the Buffalo Bills practice squad on Oct. 3 where he spent the remainder of the season.

[1-0]: Spent the year on the Atlanta Falcons active roster...was inactive for 14 games...9/17 at Carolina: Dressed but did not play...9/24 vs. St. Louis: Saw action on special teams.

(3-1): Originally drafted in the fifth round (164th overall) by Atlanta...played in three games with one start and posted seven receptions for 118 yards after spending the first 13 weeks of the season on the Falcons practice squad...12/19 at Tennessee: Started in his first NFL contest and tied for team honors with five catches for 66 yards...12/26 vs. Arizona: Made two receptions for 52 yards, including a career-long 36-yarder.

Three-time All-Mid-American Conference selection...finished career at Kent State ranked as the school's all-time leader with 229 receptions, 3,513 receiving yards and 35 touchdowns. 1998: Recorded 49 catches for 685 yards and four touchdowns. 1997: Named the MAC's Most Valuable Player after establishing school single-season marks with 103 receptions, 1,549 receiving yards and 18 touchdowns...led NCAA Division I-A players with 9.36 catches per game and ranked second in the nation with 140.8 receiving yards per contest.,included was a school-record 15 passes for 238 yards, with a conference-record 98-yarder versus Central Florida. 1996: Hauled in 69 catches for 1,215 yards and 13 touchdowns as a sophomore. 1995: Caught eight passes for 64 yards as a redshirt freshman. 1994: Redshirted...majored in accounting.

PERSONAL Earned four letters in football at Shady Side Academy in Monroeville, PA...named the team's most valuable player en route to garnering All-State, All-Area and All-Conference honors as a senior...lettered three times in both baseball and basketball...lives in Monroeville, PA... single...Full Name: Eugene Keith Baker.

Bak		- 27	Sant Children					www.			
			CEIVING					RUSHING			
Date	Opponent	No	Yds	Avg	Lg	TD	Att	Yds	Avg	Lg	T
9/13	GREEN BAY				IN	ACTIVE					
9/19	at Kansas City	0	.0	0.0	-	0	ō	0	0.0	-	
10/3	ATLANTA	0	0	0.0	-	0	0	0	0.0	-	
10/10	at Denver	0	0	0.0	-	0	0	0	0.0	-	
					W	AIVEO OCT. 14					
SEASO	N TOTALS	0	0	0.0	-	0	0	0	0.0	-	
Bak	er's 2003 Gam	e-by-C	Same Sta	tistics	-				- 1		
		REC	CEIVING					RUSHING			
Date	Opponent	No	Yds	Avg	Lg	TD	Att	Yds	Avg	Lg	T
3/7	JACKSONVILLE				11	IACTIVE					
9/14	at Tampa Bay				IN	ACTIVE					
9/28	ATLANTA				IN	ACTIVE					
10/5	NEW ORLEANS				IN	ACTIVE					
10/12	at Indianapolis				IN	ACTIVE					
10/19	TENNESSEE				IN	ACTIVE					
10/26	at New Orleans	0	0	0.0	-	0	0	0	0.0	-	
11/2	at Houston				111	ACTIVE					
11/9	TAMPA BAY				LN	ACTIVE					
11/16	WASHINGTON				IN	ACTIVE					
11/23	at Dallas				IN	ACTIVE					
11/30	PHILADELPHIA				IN	ACTIVE					
12/7	at Atlanta				IN	ACTIVE					
12/14	at Arizona				18	ACTIVE					
12/21	DETROIT				18	ACTIVE					
12/28	at N.Y. Giants				38	ACTIVE					
SEASO	N TOTALS	0	0	0.0	-	0	0	0	0.0	-	
POST	SEASON										
1/3	DALLAS				IN	ACTIVE					
1/10	at St. Louis				18	ACTIVE					





EUGENE BAKER

Bak	er's 2003 Gam	e-by-	Game S	tatis	tics (C	ontinu	ied)					
		RE	CEIVING	3					RUSHING			
Date	Opponent	No	Yds	1	Avg	Lg	TD	Att	Yds	Avg	Lg	TD
1/18	at Philadelphia						CTIVE					
2/1	at New England					IN	CTIVE					
POSTS	EASON TOTALS	*				10.1	*		•			1.5
Bak	er's 2000 Gam	e-by-	Game S	itatis	tics							
		RE	CEIVING	3					RUSHING			
Date	Opponent	No	Yds		Avg	Lg	TD	Att	Yds	Avg	Lg	TD
9/3	SAN FRANCISCO						CTIVE					
9/10	at Denver						ACTIVE					
9/17	at Carolina	n.	ò		0.0	DII	NOTP		0	0.0		0
9/24	ST. LOUIS	0	0		0.0		O	0	0	0.0	_	0
10/1	at Philadelphia N.Y. GIANTS						CTIVE					
	at St. Louis						CTIVE					
	NEW ORLEANS						CTIVE					
	CAROLINA						CTIVE					
11/5	TAMPA BAY						CTIVE					
	at Detroit					IN	CTIVE					
02.22	at San Francisco						ACTIVE					
	at Oakland						CTIVE					
12/3	SEATTLE					IN	CTIVE					
12/17	at New Orleans					IN	CTIVE					
12/27	KANSAS CITY					IN	CTIVE					
SEASO	N TOTALS	0	0	1	0.0	-	0	0	0	0.0	10	0
Bak	er's 1999 Gam	e-by-	Game S	itatis	tics							
		RE	CEIVING	3					RUSHING			
Date	Opponent	No	Yds	-	Avg	Lg	TD	Att	Yds	Avg	Lg	TD
9/12	MINNESOTA				-	-	-			-	-	-
9/20	at Dallas		*						2.0			
9/26	at St. Louis	*					-			-	-	-
10/3	BALTIMORE	Ψ.			4	-						
	at New Orleans	-			(7	-		,				
10/17		.*				10						
10/25						-		1				
11/7	JACKSONVILLE							į.				
11/21								•				
	at Carolina											
12/5	NEW ORLEANS											
	at San Francisco											
1100	at Tennessee	5	66	1	3.2	26	0	0	0	0.0	-	0
	ARIZONA	2	52		6.0	36	0	0	0	0.0	-	0
1/3	SAN FRANCISCO	0	0		0.0	-	0	0	0	0.0	-	0
SEASO	N TOTALS	7	118	1	6.9	36	0	0	0	0.0	-	0
Bak	er's Career Sta	tistic	s									
REGU	LAR SEASON											
	Enti Sensoti	RE	CEIVING	3					RUSHING			
Year	Team GP	GS	No	Yds	Avg	Lg	TD	Att	Yds	Avg	Lg	TD
1999	Atlanta 3	1	7	118	16.9	36	0	0	0	0.0	-	0
2000	Atlanta 1	0	0	0	0.0	-	0	0	0	0.0	-	0
2003	Carolina 1	0	0	0	0.0	_	0	0	0	0.0	-	0
2004	Carolina 3	0	0	0	0.0	-	0	0	0	0.0	-	0
NFL To		1	7	118	16.9	36	0	0	0	0.0	-	0
POST	SEASON	ne	repair.						DHEIMA			_
		RE	CEIVING					. 20	RUSHING			
	Team CD	CC	Mo	Vde	Aires	10			Vdc	Asset	10	
Year	Team GP Carolina 0	GS O	No O	Yds 0	Avg 0.0	Lg	TD	Att	Yds 0	Avg 0.0	Lg	TD







Charlie **Batch**

QUARTERBACK

HEIGHT 6-2 • WEIGHT 216 • COLLEGE Eastern Michigan • BIRTHDATE December 5, 1974

BIRTHPLACE Homestead, PA • HOW ACQUIRED FA-'02 (6/17/02 from Detroit) • NFL EXPERIENCE 9th Year

[55-48/0-0] Signed with the Steelers June 17, 2002...returned to his hometown, Pittsburgh, after spending the first four years of his career with the Detroit Lions... served as the team's backup quarterback for the entire 2003 season...has started two games for the Steelers in his four years with the team...started 46 of the 48 games he played in with the Lions.

2005 (4-2/0-0): Made his first two career starts with the Steelers while playing in four games total... served as the backup to Ben Roethlisberger for the second half of the season after beginning the year as the No. 3 quarterback...finished the year 23-of-36 for 246 yards with one touchdown and one interception for a passer-rating of 81.5...was released the day before the team's season opener versus Tennessee [9/11]...resigned with the team on Monday, 9/12...9/18 at Houston: Served as the team's third quarterback and did not play...9/25 vs. New England: Was the team's third quarterback and did not play... 10/10 at San Diego: Played in the final series after Ben Roethlisberger injured his knee...did not throw a pass...10/16 vs. Jacksonville: Dressed as Tommy Maddox's backup but did not play...10/23 at Cincinnati: Dressed as Ben Roethlisberger's backup but did not play... 10/31 vs. Baltimore: Dressed as Ben Roethlisberger's backup but did not play...11/6 at Green Bay: Started at guarterback for the first time since 2001,...completed 9-of-16 passes for 65 yards and a quarterback rating of 39.8...also had one interception...had eight carries for 14 yards, including a 10-yard scramble for a first down...11/13 vs. Cleveland: Started for the second straight game and for the first time as a Steeler in Pittsburgh...completed 13-of-19 passes for 150 yards for a quarterback rating of 92.0...also ran three times for 16 yards [5.3 avg.), including a one-yard touchdown plunge with time running out in the first half...hit Hines Ward late in the second guarter with a 15-yard reception that made Ward the Steelers' all-time reception leader, passing John Stallworth...also hit Ward in the end zone for an apparent touchdown that was reversed following a review...left the game after the first half with an injury on his throwing hand...11/20 at Baltimore: Did not play due to an injury to his throwing hand...11/28 at Indianapolis: Was inactive...12/4 vs. Cincinnati: Was the team's designated third quarterback...12/11 vs. Chicago: Dressed as Ben Roethlisberger's backup but did not play...12/18 at Minnesota: Dressed as backup but did not play...12/24 at Cleveland: Saw action in the second half...only pass was a 31-yard touchdown to Quincy Morgan, his 50th career TD pass and first of the season...finished with a perfect passer rating of 158.3...1/1 vs. Detroit: Dressed as a backup but did not play...AFC Wild Card Game 1/8 at Cincinnati: Dressed as backup but did not play...AFC Divisional Game 1/15 at Indianapolis: Dressed as Ben Roethlisberger's backup but did not play...AFC Championship Game 1/22 at Denver: Dressed as a backup but did not play...Super Bowl XL 2/5 vs. Seattle: Dressed as Ben Roethlisberger's backup but did not play.

(IR): Participated briefly at training camp before he was placed on reserve/injured list due to a leg injury and was out for the entire season.

(3-0): Served as the Steelers' backup quarterback...9/7 vs. Baltimore: Replaced Tommy Maddox in the fourth quarter but did not attempt a pass... Cleveland 10/5: Saw his first action in four weeks... replaced Tommy Maddox in the fourth quarter...completed 3-of-6 passes for 25 yards...also had one run of 11 yards...11/30 vs. Cincinnati: Made his first appearance since Nov. 5 near end of first half for injured Tommy Maddox...completed first pass for 22 yards to Plaxico Burress.

2002 [0-0/0-0]: Entered the 2002 season as the Steelers' third quarterback...served as the third quarterback for all but one regular season and both post-season contests...11/24 vs. Cincinnati: Served as the team's backup quarterback but did not play.

2001 [10-9]: Fourth year as Lions' starting quarterback...missed the final five games while on the reserve/ injured list...finished the season with 2,392 yards passing and 12 TDs...set new career single-game highs with 436 yards passing and 36 completions...9/9 at Green Bay: Completed 20-of-39 passes for 276 yards...9/23 at Cleveland: Did not play...10/8 vs. St. Louis: Was

CHARLIE BATCH

back in action in the second half and completed 11-of-16 passes for 113 yards... 10/14 at Minnesota: Started and set then career highs in completions (31) and passing yards (345), and tied his career high for touchdowns passes with three...10/21 vs. Tennessee: Registered second consecutive 300-yard passing game (second of career) and second consecutive game throwing three touchdown passes (fifth of career)...10/28 vs. Cincinnati: Completed 20-of-35 passes for 239 yards and two touchdowns...11/11 vs. Tampa Bay: Completed 21of-39 passes for his second 239-yard passing game of the season and a touchdown...11/18 at Arizona: Shattered career highs and team records in several passing categories with his first career 400-yard game, including uards (436), attempts (62) and completions (36), and also tied a career high with three touchdown passes... surpassed Bill Munson (8,461) and Milt Plum (8,536) for sixth place on the Lions' all-time career passing yards list [8,684]...12/2 at Chicago: Passed the 9,000-yard career passing mark before leaving the game with a separated shoulder...completed 18-of-28 passes for 214 yards.

2000 [15-15]: Set career highs in almost every major statistical category, including completions (221), pass attempts (412), yards passing (2,489), games played and started (15) and tying his career high with 13 touchdown passes...his 221 completions ranked eighth on the Lions' all-time single-season list and the 412 attempts were sixth-most in Lions' history...got off to a slow start due to fractured tibial plateau (with displacement) in right knee suffered June 5 in non-contact drill during voluntary Silverdome workout...underwent surgery June 12 causing him to miss first three weeks of training camp...taken off Active Unable to Perform List August 14 to participate in 7-on-7 drills...began taking part in full workouts August 21...did not see preseason action and also sat out Lions' season opener at New Drleans (9/3) as inactive third-stringer...in addition to not re-gaining full strength in his right leg following surgery, he also struggled during latter part of the season with bruised ribs suffered at New York Giants (11/19)...9/10 vs. Washington: Returned to starting lineup and completed 16-of-31 passes for 194 yards while leading the Lions to a 15-10 victory...9/17 vs. Tampa Bay: Had one of the best statistical outings of his career in losing effort, completing 26-of-36 passes for 277 yards, including a 50-yard touchdown pass to Germane Crowell to end the first half...the 26 pass completions and 277 passing yards in that game set then single game career bests., 9/24 at Chicago: Led team on a clutch 17-play, 91-yard game-clinching fourth-quarter drive...completed 20-of-37 passes for 207 yards and two touchdowns...10/1 vs. Minnesota: Eclipsed the 5,000-yard mark in career passing yards in addition to attempting a then career-high 44 passes and scrambling for first rushing TD of the season, which tied the game at 17-17 early in the fourth quarter ... 10/8 vs. Green Bay: Tied career high with three touchdown passes in win... 10/19 at Tampa Bay: Led Lions to 28-14 victory in a nationally televised Thursday night ESPN game, improving his career record to 4-0 in ESPN games... 10/29 at Indianapolis: Had best rushing game of season with 62 yards in four carries, including a career-long 19-yard scamper...11/15 vs. Miami: Left game in third quarter due to mild concussion...11/12 vs. Atlanta: Returned the following week to lead Lions to a win in Gary Moeller's first game as head coach... 11/19 at N.Y. Giants: Completed passes to career-high nine receivers and tied career high with three touchdown passes in victory at Giants (20-of-32 passes for 225 yards and three TDs], in addition to going over the 6,000-yard mark in career passing yardage...11/23 vs. New England: Gave gutsy performance in Thanksgiving Day win, leading club to third-straight victory...left game eventually in fourth quarter after taking several shots to his bruised ribs, including a hit while he was diving for a 10-yard TD in the fourth quarter that forced him from the game...completed season-long 59-yard pass to David Sloan on Lions' first play from scrimmage...11/30 at Minnesota: Started but lasted only into the first quarter after having ribs re-bruised on early hit...did not practice leading up to games at Green Bay [12/10] and at New York Jets [12/17], but was able to complete both games...12/24 vs. Chicago: Started season finale but re-aggravated bruised ribs late in the second quarter, and did not return.

1999 (11-10/0-0): Continued to develop as Lions' starting quarterback during first portion of campaign, but was hindered in second half of season with a fracture at the knuckle of his right thumb...played at a very high level as Lions got off to a 6-2 start...led Lions to two consecutive wins to start a season for first time since 1993...completed 25-of-41 attempts for 435 yards and five touchdowns in first two games...began the season by throwing the ball downfield more than in rookie season, as evidenced by his eight TD passes in season's first four games, including scoring tosses of 41, 45, 74 and 41 yards in that span...finished season completing 151-of-270 passes (55.9 percent) for 1,957 yards and a career-high 13 touchdowns...started 10 games, including the first eight games and the last two regular season contests...9/12 at Seattle: Threw three TD passes in first half of season opener to set a career high...was the first Lions' QB to throw three TD

PITTSBURGH Steelers

CHARLIE BATCH

passes in the first half of a game since Scott Mitchell [10/6/96 vs. Atlanta] ... streak of 145 consecutive completions without an interception was snapped in game at Seattle as well, a streak that spanned more than six complete games...9/19 vs. Green Bay: Scrambled for a one-yard fourth quarter TD that gave the Lions the lead ... was second rushing TD of career ... 10/10 vs. San Diego: Set career high with 21 completions...10/17 vs. Minnesota: Left game at halftime with a bruised right triceps muscle, but returned the following two weeks to lead club to consecutive wins... 10/24 at Carolina: Had solid outing in return from triceps bruise, completing 16-of-27 passes for 210 yards... 11/7 vs. St. Louis: Was 10-of-20 for 148 yards and a TD in game before leaving the game with a thumb injury...injured his thumb when he hit his hand on Rams' DE Grant Wistrom's helmet while throwing a pass...11/14 at Arizona: Was inactive third-stringer and did not play as second-stringer in the following four games...12/19 at Chicago: Reappeared on the field during the third quarter and completed 6-of-10 passes for 95 yards, and also scrambled for head-first 12-yard TD run...12/25 vs. Denver: Started and recorded 21 completions and 41 attempts...1/2 at Minnesota: Started regular season finale...re-aggravated the thumb injury when he hit his hand against the helmet of Lions' C Eric Beverly while throwing a pass... completed 17-of-24 for 161 yards before leaving with the injury...thumb injury forced him to miss NFC Wild Card Playoff Game at Washington (1/8).

1998 (12-12): Made first career start Sept. 16, after serving as second-stringer for the season's first two games and started the next 12 outings...season ended prematurely after suffering a compression fracture in his lower back at San Francisco (12/14) that caused him to miss the final two games of the year...was placed on reserve/injured list on Dec. 24 prior to season finale at Baltimore [12/27]...completed 173-of-303 attempts (57.1) for 2,178 yards and 11 TD's in 12 starts as a rookie, also rushed for 229 yards and a TD on 41 carries...ended the season having thrown 136 straight pass attempts without throwing an interception (six games), which tied him with Cleveland's Bernie Kosar (1985) for the longest such streak in NFL history by a rookie...record-tuing streak added to another he had earlier in the year of 107 consecutive passes (Games 4-7) without an interception...QB passer rating of 83.5 stands as the fifth-best mark ever by a rookie (current teammate Ben Roethlisberger ranks first, 98.1]...was particularly effective in the red zone in 1998, completing 15-of-28 passes for 84 yards and five TDs (no INTs) for a 98.8 passer-rating...named NFL Offensive Rookie

of the Month for October - was 52-of-87 for 717 yards and five TDs and one Interception during the month for a rating of 102.6...completed 62-of-86 attempts [.721] for 822 yards and four TDs in four nationally-televised games...9/20 at Minnesota: Made first career start and performed admirably in hostile environment, completing 20-of-40 passes for 160 yards and two interceptions, both of which were desperation heaves at the end of each half ... 9/28 vs. Tampa Bau: Won his first game as an NFL starting QB...10/4 at Chicago: Completed first TD pass of his career, a 98-yarder to Johnnie Morton, the longest touchdown pass in the NFL in 1998...completed 16-of-31 passes for careerhigh 268 yards... 10/15 vs. Green Bay: Completed 16-of-19 passes [84.2 percent] for 218 yards and two TDs.,,also tied team record for most consecutive completions (11) - Dave Krieg in 1994 and Gary Danielson in 1980...his 84.2 percent completion rating was the highest single game mark for a rookie since 1960... became the youngest NFL quarterback to complete 11 straight passes in a game since Brett Favre in 1992 (also 23-years-old)...11/15 vs. Chicago: Completed 16-of-21 passes for 253 yards and TD - 76.2 percent completion rate was fifth-highest single game mark for a rookie since 1960...was named NFC Offensive Player of the Week...11/26 vs. Pittsburgh: Fought a neck strain in the second quarter to finish game ... returned to game in third quarter and completed 16-of-23 passes for 236 yards and a TD...was named as Lions' 1998 Mel Farr Rookie of the Year by teammates following the '98 season.

GE Was a six-year conege prog-Was a six-year college player who tually every school passing and total offense record... holds EMU's all-time records for total plays (1,179), total offensive yards [7,715], pass attempts [998], pass completions (579), yards passing (7,592) and touchdown passes [53]. 1997: Started every game as a senior and set school season records by completing 247-of-434 passes for 3,280 yards [.569] and 23 touchdowns. 1996: Appeared in the first two games but season was ended prematurely due to leg injury... completed 39-of-65 passes for 518 yards and two touchdowns in limited play that year. 1995: Received the 1995 James M. "Bingo" Brown Award as a junior, given to the team's Most Valuable Player...earned All-MAC first team honors...moved into the starting lineup early in '95 campaign, finishing the season with 244 completions in 421 attempts (.580) for 3,177 yards and 21 touchdowns. 1994: Appeared in first eight games of his collegiate career as a sophomore com-

Z

REVIEW



CHARLIE BATCH

pleting 49-of-78 passes [.628] for 617 yards and seven touchdowns. **1993**: Granted a medical hardship redshirt. **1992**: Did not play under NCAA Proposition 48 rules...earned bachelor's degree in criminal justice.

PERSONAL Was an All-State third-team and Pittsburgh Press "Fabulous 22" pick as a senior in 1991 at Steel Valley (Homestead, Pa.) High School...lettered three times in football and twice in basketball during high school...established his own foundation, Best of the Batch Foundation, in 2000...hosts Project C.H.U.C.K., an annual youth basketball league in Homestead...is the son of Lynn Settles...is single...born in Homestead, Pa....Full name: Charles D'Donte Batch.





Date	Opponent	Att	Comp	Pct	Yards	TD	INT	Long	Sack/Lost	Rating
9/11	TENNESSEE				-	-				
9/18	at Houston				NACTIVE					
9/25	NEW ENGLAND			- 11	NACTIVE					
10/10	at San Diego	0	0	0.0	0	0	0	_ =	0	0.0
10/16	JACKSONVILLE			DI	NOT PLAY					
10/23	at Cincinnati			DI	NOT PLAY					
10/31	BALTIMORE			DI	NOT PLAY					
11/6	at Green Bay	16	9	56.3	65	0	1	12	1/6	39.8
11/13	CLEVELAND	19	13	68.4	150	0	0	43	0/0	92.0
11/20	at Baltimore			11	NACTIVE					
11/28	at Indianapolis			111	NACTIVE					
12/4	CINCINNATI			1.0	NACTIVE					
12/11	CHICAGO			DII	NOT PLAY					
12/18	at Minnesota			DII	NOT PLAY					
12/24	at Cleveland	1	1	100.0	31	1	0	31t	0/0	158.3
1/1	DETROIT					DNP				
SEASON	TOTALS	36	23	63.9	246	1	1	43	1/6	81.5
POSTS	EASON									
1/8	at Cincinnati	0	0	0.0	0	0	0	_	0	0.0
1/15	at Indianapolis			DII	NOT PLAY					
1/22	at Denver			DII	NOT PLAY					
2/5	SEATTLE			DII	NOT PLAY					
POSTSEA	SON TOTALS	0	0	0.0	0	0	0	-	0	0.0

Date	Opponent	Att	Comp	Pct	Yards	TD	INT	Long	Sack/Lost	Rating
9/12	DAKLAND			RE	SERVE/INJ	JRED		100		
9/19	at Baltimore			RE	SERVE/INJ	JRED				
9/26	at Miami			RE	SERVE/INJ	JRED				
10/3	CINCINNATI			RE	SERVE/INJ	JRED				
10/10	CLEVELAND			RE	SERVE/INJ	JRED				
10/17	at Dallas			RE	SERVE/INJ	JRED				
10/31	NEW ENGLAND			RE	SERVE/INJ	JRED				
11/7	PHILADELPHIA			RE	SERVE/INJ	JRED				
11/14	at Cleveland			RE	SERVE/INJ	JRED				
11/21	at Cincinnati			RE	SERVE/INJ	JRED				
11/28	WASHINGTON			RE	SERVE/INJ	JRED				
12/5	at Jacksonville			RE	SERVE/INJ	JRED				
12/12	N.Y. JETS			RE	SERVE/INJ	JRED				
12/18	at N.Y. Giants			RE	SERVE/INJ	JRED				
12/26	BALTIMORE			RE	SERVE/INJ	JRED.				

PITTSBURGH Steelers

CHARLIE BATCH

	h's 2004 Game-b	-		and the same of	1017 1			-		1
Date 1/2	Opponent at Buffalo	Att	Comp	Pct	Yards SERVE/INJU	TD	INT	Long	Sack/Lost	Rating
SEASON									-	
	EASON									
1/15	N.Y. JETS			RE	SERVE/INJU	RED				
1/23	NEW ENGLAND				SERVE/INJU					
	ASON TOTALS	de				4	¥		-	
Pate	h's 2003 Game-b	ı. Cam	o Canalisation					-		-
Date	The second second	-	POST POS	Pct	Veede	TD	INT	1	Cook (Look	Deste
9/7	Opponent BALTIMORE	Att	Comp	0.0	Yards 0	TD O	INT	Long	Sack/Lost 0/0	Rating 0.0
9/14	at Kansas City	U	U		NOT PLAY	U	U	_	0/0	U.C
9/21	at Cincinnati				NOT PLAY					
9/28	TENNESSEE				NOT PLAY					
10/5	CLEVELAND	6	3	50.0	25	0	0	11	0/0	61.1
10/12	at Denver		-		NOT PLAY			11	0/0	04
10/26	ST. LOUIS				NOT PLAY					
11/2	at Seattle				NOT PLAY					
11/9	ARIZONA				NOT PLAY					
11/17	at San Francisco				NOT PLAY					
11/23	at Cleveland				NOT PLAY					
11/30	CINCINNATI	2	1	50.0	22	0	0	22	1/2	89.6
12/7	OAKLAND	-	-		NOT PLAY	-			47.54	05.0
12/14	at N.Y. Jets				NOT PLAY					
12/21	SAN DIEGO				NOT PLAY					
12/28	at Baltimore				NOT PLAY					
SEASON		8	4	50.0	47	0	0	22	1/2	68.2
	NAME OF TAXABLE PARTY.		- Canalasia	10000					77	-
_	h's 2002 Game-b	-	A STATE OF THE STA						A. 1.4	
Date 9/9	Opponent at New England	Att	Comp	Pct	Yards	TD	INT	Long	Sack/Lost	Rating
9/15	at New England OAKLAND				ACTIVE					
9/29	CLEVELAND				ACTIVE					
10/6	at New Orleans				ACTIVE					
10/13	at Cincinnati				ACTIVE					
10/21	INDIANAPOLIS				ACTIVE					
10/27	at Baltimore				RACTIVE					
11/3	at Cleveland				ACTIVE					
11/10	ATLANTA				ACTIVE					
11/17	at Tennessee				ACTIVE					
11/24	CINCINNATI	n	0	0.0	0	0	0		0/0	0.0
12/1	at Jacksonville		0		ACTIVE		0		0/0	0.0
12/8	HOUSTON				ACTIVE					
12/15	CAROLINA				ACTIVE					
12/23	at Tampa Bay				ACTIVE					
12/29	BALTIMORE				ACTIVE					
	TOTALS	n	0	0.0	0	n	0	-	0/0	0.0
	EASON			0.0		0	0		0/0	0.0
1/5	CLEVELAND			- 12	NACTIVE					
1/11	at Tennessee				ACTIVE					
	ASON TOTALS					- 2	-			
			APPLICATION OF	11	-	-		_	_	
_	h's 2001 Game-b	-	E-STREET, C. S.							_
Date	Opponent	Att	Comp	Pct	Yards	TD	INT	Long	Sack/Lost	Rating
9/9	at Green Bay	39	20	51.3	276	0	2	42	7/44	52.5
9/23	at Cleveland	.2			D NOT PLAY	-			2100	100
10/8	ST. LOUIS	16	11	68.8	113	0	1	25	3/16	62.
10/14	at Minnesota	41	31	75.6	345	3	0	26	4/17	124.
	TENNESSEE	42	25	59.5	338	3	1	46	4/16	99.
10/21	CINCINNATI	35	20	57.1	239	2	2	27	4/24	73.
10/28			8	40.0	74	0	0	55	2/8	50.1
10/28 11/4	at San Francisco	20							\$130	100
10/28 11/4 11/11	at San Francisco TAMPA BAY	39	21	53.8	239	1	2	36	5/21	59.7
10/28 11/4	at San Francisco						2 3 1	36 76 42	5/21 1/7 1/7	59. 75. 41.

PITTSBURGH Steelers 🐳

CHARLIE BATCH

Date	Opponent	Att	Comp	Pct	Yards	TD	INT	Long	Sack/Lost	Rating
12/2	at Chicago	28	18	64.3	214	0	0	56	2/16	87.
12/9	at Tampa Bay			RE	SERVE/INJ	URED				
12/16	MINNESOTA			RE	SERVE/INJ	URED				
12/23	at Pittsburgh			RE	SERVE/INJ	URED				
12/30	CHICAGO			RE	SERVE/INJ	URED				
1/6	DALLAS			RE	SERVE/INJ	URED				
SEASON	TOTALS	341	198	58.1	2,392	12	12	76	33/176	76.1
Batcl	's 2000 Game-	by-Gam	e Statistic	S						
Date	Opponent	Att	Comp	Pct	Yards	TD	INT	Long	Sack/Lost	Ratin
9/3	at New Orleans				187	CTIVE				
9/10	WASHINGTON	31	16	51.6	194	0	2	27	2/12	44.
9/17	TAMPA BAY	36	26	72.2	277	1	2	50t	7/51	80.4
9/24	at Chicago	37	20	54.1	207	2	1	36t	3/13	77.
10/1	MINNESOTA	44	25	56.8	239	1	1	24	2/13	70.3
10/8	GREEN BAY	26	13	50.0	199	3	1	42	3/20	98.
10/19	at Tampa Bay	31	13	41.9	144	0	0	33	7/37	56.4
10/29	at Indianapolis	39	18	46.2	190	1	2	30	3/16	48.0
11/5	MIAMI	16	8	50.0	95	0	0	24	3/8	68.5
11/12	ATLANTA	27	12	44.4	128	0	1	29	2/13	43.4
11/19	at N.Y. Giants	32	20	62.5	225	3	1	32	1/6	101.7
11/23	NEW ENGLAND	24	15	66.7	194	1	0	59	2/15	105.2
11/30	at Minnesota	3	2	66.7	16	0	0	12	0/0	79.9
12/10	at Green Bay	33	17	51.5	190	0	3	39	0/0	31.
12/17	at N.Y. Jets	18	8	44.4	110	0	1	32	5/32	41.4
12/24	CHICAGO	15	7	46.7	81	1	0	19	1/6	85.7
SEASON	TOTALS	412	221	53.6	2,489	13	15	59	41/242	67.3
Batc	n's 1999 Game-	by-Gam	e Statistic	S						
Date	Opponent	Att	Comp	Pct	Yards	TD	INT	Long	Sack/Lost	Rating
9/12	at Seattle	26	16	61.5	216	3	1	41t	5/14	110.4
9/19	GREEN BAY	16	9	56.3	219	2	2	74t	4/23	101.0
9/26	at Kansas City	34	16	47.1	213	2	2	31t	4/20	62.5
10/10	SAN DIEGO	38	21	55.3	230	1	1	41	6/38	71.7
10/17	MINNESOTA	16	9	56.3	70	0	0	12	1/1	67.7
10/24	at Carolina	27	16	59.3	210	2	1	27	0//0	93.
10/31	TAMPA BAY	19	10	52.6	128	0	0	30	3/19	74.0
11/7	ST. LOUIS	20	10	50.0	148	1	0	42	3/12	91.3
11/14	at Arizona					CTIVE				
11/21	at Green Bay					NOT PLAY				
11/25	CHICAGO					NOT PLAY				
12/5	WASHINGTON					NOT PLAY				
12/12	at Tampa Bay					NOT PLAY				
12/19	at Chicago	10	6	60.0	95	0	0	45	2/14	91.7
12/25	DENVER	40	21	52.5	267	1	0	27	5/25	82.0
1/2	at Minnesota	24	17	70.8	161	1	0	29	3/20	103.
SEASON		270	151	55.9	1,957	13	7	74t	36/186	84.
POSTS										
1/8	at Washington				111	CTIVE				
111111111111111111111111111111111111111	ISON TOTALS			-			-			
Batc	's 1998 Game-	by-Gam	e Statistic	S						
-										
Date 9/6	Opponent at Green Bau	Att	Comp	Pct	Yards	TD NOT PLAY	INT	Long	Sack/Lost	Rating
Date	Opponent at Green Bay CINCINNATI	Att	Comp	Pct	DID	TD NOT PLAY		Long	Sack/Lost	Ratin

Date	Opponent	Att	Comp	Pct	Yards	TD	INT	Long	Sack/Lost	Rating
9/6	at Green Bay				DID	NOT PLAY				
9/13	CINCINNATI				DID	NOT PLAY				
9/20	at Minnesota	40	20	50.0	160	0	2	17	5/18	39.6
9/28	TAMPA BAY	23	14	60.9	115	0	0	21	1/7	73.6
10/4	at Chicago	31	16	51.6	268	2	0	98t	4/22	102.6
10/15	GREEN BAY	19	16	84.2	218	2	0	68t	3/19	149.6
10/25	MINNESOTA	37	20	54.0	231	1	1	33	4/17	70.9
11/1	ARIZONA	17	10	58.8	71	0	3	15	4/24	28.9
11/8	at Philadelphia	27	14	51.9	146	0	0	30	5/35	67.6
11/15	CHICAGO	21	16	76.2	253	1	0	30	1/7	131.6



CHARLIE BATCH

Date	Opponent	Att	Comp	Pct	Yards	TD	INT	Long	Sack/Lost	Ratingto
11/22	at Tampa Bay	23	14	60.9	195	2	0	53t	1/7	117.1
11/26	PITTSBURGH	23	16	69.6	236	1	0	36	3/23	117.3
12/6	at Jacksonville	33	14	42.4	250	2	0	45	5/38	89.2
12/14	at San Francisco	9	3	33.3	35	0	0	16	1/5	46.1
12/20	ATLANTA			11	NACTIVE					
12/27	at Baltimore			RE	SERVE/INJ	URED				
SEASON	TOTALS	303	173	57.1	2,178	11	6	98t	37/222	83.5

yed	ch's Career	Stati	511(65											
PASSI	NG													
Year	Team	GP	GS	Att	Comp	Pct	Yds	Yds/Att	TD	Int	Lg	Sk	Lost	Rating
1998	Detroit	12	12	303	173	57.1	2,178	7.2	11	6	98t	37	222	83.5
1999	Detroit	11	10	270	151	55.9	1,957	7.2	13	7	74t	36	186	84.1
2000	Detroit	15	15	412	221	53.6	2,489	6.0	13	15	59	41	242	67.3
2001	Detroit	10	9	341	198	58.1	2,392	7.0	12	12	76	33	176	76.8
2002	Pittsburgh	0	0	0	0	0.0	0	0.0	0	0	-	0	0	0.0
2003	Pittsburgh	3	0	8	4	50.0	47	5.9	0	0	22	1	2	68.2
2004	Pittsburgh	0	0	0	0	0.0	0	0.0	0	0	-	0	0	0.0
2005	Pittsburgh	4	2	36	23	63.9	246	6.8	1	1	43	1	6	81.5
NFL To	tals	55	48	1,370	770	56.2	9,309	6.8	50	41	98t	149	834	76.9
Steele	rs Totals	7	2	44	27	61.4	293	6.7	1	1	43	2	8	79.1

Career record as starter: 21-27(.438); 5-7(.417) in 1998, 6-4 (.600) in 1999, 8-7 (.533) in 2000, 0-9 (.000) in 2001, 0-0 (.000) in 2002, 0-0 (.000) in 2003, 0-0 (.000) in 2004, 2-0 (1.000) in 2005.

Additional statistics: Fumbles-Lost [20-0] — 2-0 in 1998, 4-0 in 1999, 6-0 in 2000, 6-0 in 2001, 0-0 in 2002, 1-0 in 2003, 0-0 in 2004, 1-0 in 2005. RUSHING

Year	Team	Att	Yds	Avg	Lg	TD
1998	Detroit	41	229	5.6	17	1
1999	Detroit	28	87	3.1	12	2
2000	Detroit	44	199	4.5	19	2
2001	Detroit	12	45	3.8	12	0
2002	Pittsburgh	0	0	0.0	-	0
2003	Pittsburgh	1	11	11.0	11	0
2004	Pittsburgh	0	0	0.0	-	0
2005	Pittsburgh	11	30	2.7	15	1
NFL To	tals	137	601	4.4	19	6
Steele	rs Totals	12	41	3.4	15	1





Barrett **Brooks**

OFFENSIVE TACKLE

HEIGHT 6-5 • WEIGHT 325 • COLLEGE Kansas State • BIRTHDATE May 5, 1972
BIRTHPLACE St. Louis, M0 • HOW ACQUIRED FA-'03 (10/22/03) • NFL EXPERIENCE 12th Year

PRO [119-62/8-4]: Spent the last three seasons with the Steelers after originally signing on October 22, 2003, to help solidify an injury-riddled offensive line...has appeared in 120 games during his career, starting in 62 contests...was originally a second-round draft choice of the Philadelphia Eagles in 1995...played with the Eagles from 1995-98, playing in 64 games [46 starts]...also played for the Detroit Lions [1999-2000] and spent the 2001 training camp with the Cleveland Browns before being released.

2005 [16-0/4-0]: Saw action primarily on special teams throughout the year...9/11 vs. Tennessee: Saw action at both offensive tackle positions as a reserve...9/18 at Houston: Saw action as a reserve offensive tackle...9/25 vs. New England: Saw action in a reserve offensive tackle role...10/10 at San Diego: Saw action on special teams...10/16 vs. Jacksonville: Saw action on special teams...10/23 at Cincinnati: Saw action on special teams...11/31 vs. Baltimore: Saw action on special teams....11/6

BARRETT BROOKS

at Green Bay: Saw action on special teams...11/13 vs. Cleveland: Saw action at left tackle and on special teams...11/20 at Baltimore: Saw action on special teams...11/28 at Indianapolis: Saw action on special teams...12/4 vs. Cincinnati: Saw action on special teams...12/11 vs. Chicago: Saw action on special teams and goal line...helped clear the path for Jerome Bettis's 1-yard touchdown run...12/18 at Minnesota: Saw action on special teams...12/24 at Cleveland: Saw action at LG and on special teams...1/1 vs. Detroit: Saw action on special teams and goal line...AFC Wild Card Game 1/8 at Cincinnati: Saw action on special teams...AFC Divisional Game 1/15 at Indianapolis: Played on special teams and in the goal-line formation...AFC Championship Game 1/22 at Denver: Played as a reserve offensive lineman and on special teams...Super Bowl XL 2/5 vs. Seattle: Played on special teams.

vs. Oakland: Dressed but did not play...10/17 at Dallas: Had a big block on the Steelers' game-winning TD run by Jerome Bettis.

2003 (0-0): Participated in the New York Giants' 2003 training camp before being released during the final cuts.

2002 (2-0): Played two games with the Green Bay Packers after being released during training camp by the Denver Broncos.

[0-0]: Signed with Cleveland...waived in the final roster cutdown...spent the season out of football.

2000 [15-4]: Played in 15 games, making four starts.

[16-12/1-1]: Signed as a backup with Detroit but started at RT in the final 12 games and one postseason game...fifth straight season playing all 16 games... got practice reps at both tackle spots and played guard in training camp.

(16-1): Played in all 16 games for the fourth consecutive season...saw most of his action on special teams...11/2 vs. Dallas: Saw action at RT...11/29 at Green Bay: Made his only start of the season...12/3 vs. St. Louis: Saw action at right tackle.

1597 (16-14): Started in 14-of-16 games...became the starter at RT in second week of the season...did not start in the season finale due to an ankle injury.

[16-15/1-1]: Retained the starting LT position...started first 14 games of the season...12/22 vs. Arizona: Started at LT in season finale...contained NFC Defensive Rookie of the Year Simeon Rice to no sacks.

1995 (16-16/2-2): Started all 16 games and two playoff contests in his rookie season.

COLLEGE Was a three-year starter at left tackle at Kansas State [1992-1994]...earned first-team All-Big 8 honors as a senior... his club led the Big 8 in passing offense in 1994.

PERSONAL Married (Sonji)...has five children, Jasmine Johnson (14), Romel Brooks (14), Asia Johnson (13), Izreal Brooks (8) and Chyna Brooks (3)...a native of St. Louis, M0.... was an honorable mention all-state selection at McCluer High School in Flourissant, M0....also lettered in basketball...born May 5, 1972, in St. Louis.





Tyrone Carter

SAFETY

HEIGHT 5-8 • WEIGHT 195 • COLLEGE Minnesota • BIRTHDATE March 31, 1976
BIRTHPLACE Pompano Beach, Fla. • HOW ACQUIRED FA-'04 [10/20/04] • NFL EXPERIENCE 7th Year

[87-31/7-1]: Signed with the Steelers as a free agent on Oct. 20, 2004... signed with Minnesota prior to the 2004 season but was released Sept. 10...played with the New York Jets in 2003, posting career-high numbers in tackles [95], interceptions (2) and starts [10]... has played in 87 career games with 31 starts during his six-year career...signed with the Jets as a free agent

on April 14, 2003...was originally selected by the Vikings with their second selection in the fourth round of the 2000 NFL Draft [118th overall].

2005 (16-0/4-0): Played in all 16 regular season games as a reserve safety and on special teams...tallied 10 defensive tackles (nine solo) and 18 special teams tackles...played in every playoff game...9/11 vs. Tennessee: Saw action as a reserve and on

PITTSBURGH Steelers

TYRONE CARTER

special teams...recorded two special teams tackles [one solo]...9/18 at Houston: Saw action on special teams and made two special teams tackles (one solo]...played three snaps on defense...9/25 vs. New England: Contributed on special teams, recording an assisted tackle...10/10 at San Diego: Saw action. on special teams...forced and recovered Darren Sproles' fumble during a kickoff return to end the game... finished with two special teams tackles... 10/16 vs. Jacksonville: Saw action on special teams...10/23 at Cincinnati: Logged 11 defensive snaps and registered one solo tackle and a quarterback hurry/pressure...also added a solo special teams tackle...10/31 vs. Baltimore: Logged 16 plays as a free safety and on special teams...finished with one solo tackle on defense...11/6 at Green Bay: Logged 16 plays and recorded three solo tackles...intercepted a Brett Favre pass intended for Donald Driver, his first interception as a Steeler and the fourth of his career...also had a special teams tackle... 11/13 vs. Cleveland: Logged 28 plays and recorded two tackles (one solo) and a pass defense...11/20 at Baltimore; Played 17 snaps and made a crucial sack on third down of the Ravens final drive of regulation...also registered one solo special teams tackle... 11/28 at Indianapolis: Saw action as a reserve and on special teams...recorded one defensive tackle while logging 26 plays...12/4 vs. Cincinnati: Logged 10 plays...had two special teams tackles (one solo]...12/11 vs. Chicago: Played 22 snaps...recorded one solo special teams tackle...12/18 at Minnesota: Logged 20 snaps on defense but did not record a tackle...had one solo special teams tackle...12/24 at Cleveland: Logged 28 plays and recorded one solo tackle and a pass defense...also had two special teams tackles...1/1 vs. Detroit: Logged 16 snaps... saw action on special teams and recorded two special teams tackles (one solo)...AFC Wild Card Game 1/8 at Cincinnati: Played as a reserve defensive back and on special teams...led team with seven solo tackles on defense and had one tackle for a loss...AFC Divisional Game 1/15 at Indianapolis: Recorded four solo tackles and played on special teams...AFC Championship Game 1/22 at Denver: Made three solo tackles on defense and defended one pass...Super Bowl XL 2/5 vs. Seattle: Had three tackles (two solo) and one pass defense...played on special teams.

[9-0/1-0]: 12/5 at Jacksonville: Was credited with one special teams assist...12/12 vs. N.Y. Jets: Was credited with one special teams tackle...12/26 vs. Baltimore: Was credited with two solo special teams tackles...1/2 at Buffalo: Finished with three to-

tal tackles, all solo...played 27 defensive snaps...AFC Championship Game 1/23 vs. New England: Was active for his first postseason game with the Steelers, playing exclusively on special teams.

2003 (16-10): Played in all 16 games and stepped in for an injured Jon McGraw to start a career-high 10 games at FS...set career highs with 95 tackles and two interceptions...also tied a career high with 13 special teams tackles and added five passes defensed...9/4 at Washington: Saw extensive time in season opener following an injury to McGraw and recorded eight tackles on defense and two more on special teams...11/2 vs. New York Giants: Posted a career-high 11 tackles along with a pass defensed...11/9 at Oakland: Tied his career high with 11 tackles the following week...11/23 vs. Jacksonville: Registered nine tackles...12/1 vs. Tennessee: Posted eight tackles and picked off Steve McNair in the Jets' win on Monday Night Football...12/7 at Buffalo: Tied his career high again with 11 tackles...12/20 vs. New England: Picked off a pass thrown by WR David Givens and added four tackles, a pass defense and two special teams tackles...12/28 at Miami: Recorded eight tackles and a pass defense in season finale

2002 [16-7]: Played in all 16 contests with seven starts...posted career-highs in tackles [50], passes defensed [8] and special teams tackles [13]...9/15 vs. Buffalo: Made first career start at CB and posted seven tackles and a pass defensed...9/22 vs. Carolina: Started at RCB and recorded the first interception of his career when he picked off Panthers' QB Rodney Peete in the second quarter...9/29 at Seattle: Started at SS and recorded five tackles and a quarterback hurry...11/17 vs. Green Bay: Registered a career-high three passes defensed and six tackles...12/1 vs. Atlanta: Took over kick returning duties and returned five kicks for 111 yards [22.2 avg.] with a long of 34,...12/8 at Green Bay: Posted a career-high three tackles on special teams.

[15-7]: Started seven games and saw action in 15 on the season...had six starts at F5 and the other as an extra DB when the team opened in the dime package...10/7 at New Orleans: Started as an extra DB...had a pair of passes defensed...11/19 vs. N.Y. Giants: Started at F5...had first career sack when he caught Kerry Collins on Monday Night Football...11/25 vs. Chicago: Notched seven tackles...12/2 at Pittsburgh: Had season-high eight tackles...12/16 at Detroit: Recovered second career fumble and returned it 47 yards for a touchdown.

2006 PLAYERS

TYRONE CARTER

2000 [15-7/2-1]: Played in 15 games with seven starts during his rookie campaign...earned first NFL start on the national stage when he stepped in for an injured Orlando Thomas at FS in Monday Night Football game at Green Bay (11/6) ... went on to start the next six straight games...played in both postseason games and started NFC Championship game at NY Giants [1/14/01]...started the season as the team's primary kickoff return man, setting a season-high with six returns for 134 yards (22.3 avg.) with a long of 29 vs. Tampa Bay (10/9) on Monday Night Football and also forced first career fumble on special teams coverage in the game...9/3 vs. Chicago: Officially began the 2000 season by returning the opening kickoff of the season-opener for 21 yards...finished the game with five returns for 124 yards [24.8 avg.] and had a career-high 38-yard long, which tied for the Vikings' season long kickoff return (Troy Walters)...10/29 at Tampa Bay: Saw first significant time on defense when Orlando Thomas left the game with a scapula injury and went on to post three tackles...11/6 at Green Bay: Had season-high eight tackles (six solo) on Monday Night Football... 11/12 vs. Arizona: Forced a fumble on the Cardinals' Michael Pittman to stop Arizona's drive and had five tackles... 11/30 vs. Detroit: Recovered first career fumble and had three tackles...12/17 vs. Green Bay: Posted seven tackles...1/14 at N.Y. Giants: Tied regular season-high with eight tackles (seven solo) and had a pass defensed in NFC Championship game.

COLLEGE Was the first Gopher to earn consecutive All-American honors since Bobby Bell in 1961-62...was twice named the winner of the Carl Eller Award as the Gophers Defensive Player of the Year...holds the school career records with 528 total tackles (414 solo)...his 528 career tackles are the most ever by a DB in NCAA Division 1-A, topping 481 by Mike Staid of Tulane (1991-94)...his 414 solo tackles set a Division 1-A career record for all positions, surpassing the previous of 401 mark set by Greg Garnica of Ball St. (1986-89). 1999: Was a consensus All-American as a senior...received of the Jim Thorpe Award, given to the nation's top DB...finalist for the Bronko Nagurski Award, given to the nation's premier defensive player, 1998: Named to Football News and The Sports Network First-team All-America teams, adding second-team honors from Associated Press and Third-team from The Sporting News...First-team All-Big Ten selection by both coaches and media...semi-finalist for both the Jim Thorpe Award and the Football News National Defensive Player of the Year Award...named team's most valuable player...Majored in sociology.

PERSONAL Graduate of Ely High in Pompano Beach, Florida...Miami Sun-Sentinel All-County defensive first-team choice as a senior...also received Miami Herald All-County offensive first team honors as a RB, gaining 1,349 yards... scored 23 TDs his senior year, including kickoff returns of 90, 95 and 97 yards...team MVP in both football and basketball...attended same high school as NFL LB Henri Crockett...served as the Vikings' spokesman for the Boy Scouts in 2001...has four children, three sons, Tyrone, Jr. [12], Tyron (8), Tristan (7) and one daughter, Tyra (1)...Full name: Tyrone Carter.

Date	Opponent	T	AT	TOT	Sack/YDS	INT	PD	FF	F
9/11	TENNESSEE	0	D	0	0.0/0	0/0	0	.0	1
9/18	at Houston	0	0	0	0.0/0	0/0	0	0	
3/25	NEW ENGLAND	0	0	0	0.0/0	0/0	0	0	1
10/10	at San Diego	0	0	0	0.0/0	0/0	0	D	(
10/16	JACKSONVILLE	0	0	0	0.0/0	0/0	0	0	1
10/23	at Cincinnati	1	0	1	0.0/0	0/0	а	0	(
10/31	BALTIMORE	1	0	1	0.0/0	0/0	O	0	(
11/6	at Green Bay	3	0	3	0.0/0	1/3	1	0	(
1/13	CLEVELAND	1	1	2	0.0/0	0/0	1	0	(
1/20	at Baltimore	1	0	1	1.0/9	0/0	0	0	(
1/28	at Indianapolis	1	0	1	0.0/0	0/0	0	0	- (
12/4	CINCINNATI	0	0	0	0.0/0	0/0	0	0	(
12/11	CHICAGO	0	0	0	0.0/0	0/0	0	0	(
12/18	at Minnesota	0	0	0	0.0/0	0/0	0	0	(
12/24	at Cleveland	1	0	1	0.0/0	0/0	1	0	(
1/1	DETROIT	0	0	0	0.0/0	0/0	0	0	(
SEASO	IN TOTALS	9	1	10	1.0/9	1/3	3	0	(
OST	SEASON								
1/8	at Cincinnati	7	0	7	0.0/0	0/0	0	0	(
1/15	at Indianapolis	4	0	4	0.0/0	0/0	0	0	. (
1/22	at Denver	3	0	3	0.0/0	0/0	0	0	. (
2/5	SEATTLE	2	1	3	0.0/0	0/0	1	0	(
POSTS	EASON TOTALS	16	1	17	0.0/0	0/0	1	0	

2006 PLAYERS

TYRONE CARTER

PITTSBURGH Steelers

			Market Street						
Date	Opponent	T	AT	TOT	Sack/YDS	INT	PD	FF	F
9/12	DAKLAND	*				*			
9/19	at Baltimore	*		-		-		-	
9/26	at Miami		3			-	-		
10/3	CINCINNATI					-	-		
	CLEVELAND					*			
	at Dallas	-	21	-	222	-		5	
	NEW ENGLAND	0	0	0	0.0/0	0/0	0	0	
11/7	PHILADELPHIA	0	0	0	0,0/0	0/0	0	0	
	at Cleveland	0	0	0	0.0/0	0/0	1	0	
11/21		0	0	0	0.0/0	0/0	0	0	
	WASHINGTON	0	0	0	0.0/0	0/0	0	0	
12/5	at Jacksonville	0	0	0	0.0/0	0/0	0	0	
	N.Y. JETS	0	0	0	0.0/0	0/0	0	0	
12/18		0	0	0	0.0/0	0/0	0	0	
12/26	BALTIMORE	0	0	0	0.0/0	0/0	0	0	
1/2	at Buffalo	3	0	3	0.0/0	0/0	0	0	
SEASO	N TOTALS	3	0	3	0.0/0	0/0	1	0	
	SEASON								
1/15	N.Y. JETS	0	0	0	0.0/0	0/0	0	0	
1/23	NEW ENGLAND	0	0	0	0.0/0	0/0	0	0	
POSTS	EASON TOTALS	0	0	0	0.0/0	0/0	0	0	
Cart	er's 2003 Game-	hu-Game S	tatistics		-				
		_	_	TOT	Sack/YDS	INT	PD	FF	F
Date 9/4	Opponent	T 4	AT 4	8	0.0/0	0/0	0	0	
9/4	at Washington	0	0	0	0.0/0	0/0	0	0	
	MIAMI					7.5			
9/21	at New England	1	0	1	0.0/0	0/0	0	0	
9/28	DALLAS	1	1	2	0.0/0	0/0	0	0	
	BUFFALO	1	0	1	0.0/0	0/0	1	0	
	at Houston	5	2	7	0.0/0	0/0	0	0	
	at Philadelphia	3	1	4	0.0/0	0/0	0	0	
11/2	N.Y. GIANTS	В	3	11	0.0/0	0/0	1	D	
11/9	at Dakland	3	8	11	0.0/0	0/0	0	0	
11/16	at Indianapolis	1	1	2	0.0/0	0/0	0	0	
	JACKSONVILLE	2	7	9	0.0/0	0/0	0	0	
12/1	TENNESSEE	4	4	8	0.0/0	1/14	1	0	
12/7	at Buffalo	7	4	11	0.0/0	0/0	0	0	
12/14	PITTSBURGH	5	3	8	0.0/0	0/0	0	0	
12/20	NEW ENGLAND	2	2	4	0,0/0	1/23	1	0	
12/28	at Miami	6	2	8	0.0/0	0/0	1	.0	
SEASO	N TOTALS	53	42	95	0.0/0	2/37	5	0	
Cart	er's 2002 Game-	by-Game S	tatistics						
Date	Opponent	T	AT	TOT	Sack/YDS	INT	PD	FF	F
9/8	at Chicago	0	1	1	0.0/0	0/0	0	0	0
9/15	BUFFALO	7	ō	7	0.0/0	0/0	1	0	
9/22	CAROLINA	0	1	1	0.0/0	1/0	1	0	
9/29	at Seattle	4	î	5	0.0/0	0/0	ō	0	
10/13		4	1	5	0.0/0	0/0	1	0	
	at N.Y. Jets	5	0	5	0.0/0	0/0	0	0	
	CHICAGO	0	1	1	0.0/0	0/0	0	0	
			0	2	0.0/0	0/0	0	0	
11/3	at Tampa Bay	2							
	N.Y. GIANTS	2	0	2	0.0/0	0/0	0	0	
10/17		4	2	6	0.0/0	0/0	3	0	
	at New England	1	0	1	0.0/0	0/0	0	0	
12/1	ATLANTA	2	1	3	0.0/0	0/0	0	0	
12/8		2	2	4	0.0/0	0/0	0	0	
	New Orleans	4	0	4	0.0/0	0/0	1	0	
777	MIAMI	1	0	1	0.0/0	0/0	0	0	
12/29	at Detroit	3	0	3	0.0/0	0/0	0	0	
	N TOTALS	42	В	50	0.0/0	1/0	7	0	



TYRONE CARTER

	er's 2002 Gam	e-ng-	Danne St	atistics	Contin	iucuj						
		KICKO	FF RETUR	NS				PUN	T RETURN	IS		
Date	Opponent	No	Yds	Avg	Lg	TD		No	Yds	Avg	Lg	T
9/8	at Chicago	0	0	0.0	-	0		0	0	0.0	-	
/15	BUFFALO	0	0	0.0	-	0		0	0	0.0	-	
/22	CAROLINA	0	0	0.0	-	0		0	0	0.0	-	
/29	at Seattle	0	0	0.0	-	0		0	0	0.0	-	
0/13	DETROIT	0	0	0.0	-	0		0	0	0.0	-	
10/20	at N.Y. Jets	0	0	0.0	-	0		0	0	0.0	_	
10/27		0	0	0.0	-	0		0	0	0.0	-	
1/3	at Tampa Bay	0	0	0.0	-	0		0	0	0.0	_	
	N.Y. GIANTS	0	0	0.0	-	0		0	0	0.0	-	
	GREEN BAY	0	0	0.0		0		0	0	0.0	_	
0/24	at New England	0	0	0.0		0		0	0	0.0		
2/1	Control of the contro	5	111	22.2	34	0		0	0	0.0		
	ATLANTA					0		0	0	0.0		
2/8	at Green Bay	4	62	15.5	55							
12/15	New Orleans	6	134	22.3	26	0		0	0	0.0	-	
	MIAMI	2	43	21.5	22	0		0	0	0.0	-	
	at Detroit	0	0	0.0	_	0		0	0	0.0	-	
EASO	N TOTALS	17	350	20.6	34	0		0	0	0.0	-	
Cart	er's 2001 Gam	e-by-	Game St	atistics				-	-			
Date	Opponent		T	AT		TOT	Sack/YDS	INT	PD		FF	F
9/9	CAROLINA		0	0		0	0.0/0	0/0	0		0	- 6
9/23	at Chicago						INACTIVE	O. G				
9/30	TAMPA BAY		0	0		0	0.0/0	0/0	0		0	
10/7	at New Orleans		1	0		1	0.0/0	0/0	2		0	
	DETROIT						0.0/0	0/0	0		0	
			2	0		2					0	
	GREEN BAY		1	1		2	0.0/0	0/0	1			
10/28	at Tampa Bay		3	0		3	0.0/0	0/0	0		0	
11/11	at Philadelphia		5	1		6	0.0/0	0/0	0		0	
	N.Y. GIANTS		5	0		5	1.0/1	0/0	1		0	
11/25	CHICAGO		6	1		7	0.0/0	0/0	0		0	
12/2	at Pittsburgh		8	0		8	0.0/0	0/0	1		0	
12/9	TENNESSEE		3	1		4	0.0/0	0/0	0		0	
2/16	at Detroit		2	0		2	0.0/0	0/0	0		0	
12/23	JACKSONVILLE		2	1		3	0.0/0	0/0	0		0	
12/30	at Green Bay		1	1		2	0.0/0	0/0	0		0	
1/6	at Baltimore		0	0		0	0.0/0	0/0	0		0	
EASO	N TOTALS		39	6		45	1.0/1	0/0	5		0	1
		KICKO	FF RETUR	NS				PUN	T RETURN	IS		
Date	Opponent	No	Yds	Avg	Lg	TD		No	Yds	Avg	Lg	1
3/9	CAROLINA	0	0	0.0	-	0		0	0	0.0	-	
3/17	at Baltimore						INACTIVE					
3/23	at Chicago	0	0	0.0	-	0		0	0	0.0	-	
3/30	TAMPA BAY	0	0	0.0	-	0		0	0	0.0	-	
10/7	at New Orleans	0	0	0.0	-	0		0	0	0.0	-	
0/14	DETROIT	0	0	0.0	-	0		0	0	0.0	-	
	GREEN BAY	0	0	0.0	-	0		0	0	0.0	-	
	at Tampa Bay	0	0	0.0	0	0		0	0	0.0	-	
	at Philadelphia	0	0	0.0	-	0		0	0	0.0	-	
	N.Y. GIANTS	0	0	0.0	-	0		0	0	0.0	-	
	CHICAGO	0	0	0.0		0		0	0	0.0	-	
2/2	at Pittsburgh	0	0	0.0		0		0	0	0.0		
2/9	TENNESSEE	0	0	0.0	=	0		0	0	0.0		
	at Detroit	0	0	0.0		0		0	0	0.0		
		0	0		=	0		0	0			
	JACKSONVILLE			0.0						0.0		
	at Green Bay N TOTALS	0	0	0.0		0		0	0	0.0	100	
EASU	N IUIALS	U	U	0.0	-	U		U	U	0,0		
Cart	er's 2000 Gan	re-by-	Game St	atistics								
ate	Opponent		T	AT	3	TOT	Sack/YDS	INT	PD		FF	F
9/3	CHICAGO		0	0		0	0,0/0	0/0	0		0	
9/10	MIAMI		0	0		0	0.0/0	0/0	0		0	

PITTSBURGH Steelers

TYRONE CARTER

	er's 2000 Gan	no my		And the second second	STUDIE	-	16 19 27						
Date	Opponent		T	AT	T	OT	Sack/YD		INT	PD		FF	FF
10/1	at Detroit		0	0		0	0,0/		0/0	0		0	(
10/9	TAMPA BAY		0	0		0	0,0/		0/0	0		0	(
	at Chicago		0	0		0	0.0/		0/0	0		0	(
10/22	BUFFALO						INACTIV						
10/29	at Tampa Bay		3	0		3	0.0/		0/0	0		0	(
11/6	at Green Bay		6	2		8	0.0/		0/0	0		0	(
	ARIZONA		3	2		5	0.0/		0/0	0		1	(
11/19	CAROLINA		3	2		5	0.0/		0/0	0		0	(
11/23	at Dallas		5	1		3	0.0/	0	0/0	0		0	
11/30	DETROIT		2	1		3	0.0/	0	0/0	0		0	1
12/10	at St. Louis		6	0		6	0.0/	0	0/0	0		0	Į,
12/17	GREEN BAY		5	5		7	0.0/	0	0/0	0		0	0
12/24	at Indianapolis		0	0		0	0.0/	0	0/0	0		0	(
SEASO	N TOTALS	3	30	10		40	0.0/	0	0/0	0		1	1
POSTS	EASON												
1/6	NEW ORLEANS		2	0		2	0.0/	0	0/0	0	-	0	(
1/14	at N.Y. Giants		7	1		8	0.0/	0	0/0	1		0	(
POSTSE	EASON TOTALS		9	1	1	10	0.0/	0	0/0	1		0	
		KICKOF	FRETUR	RNS					PUNT	RETUR	NS		
Date	Opponent	No	Yds	Avg	Lg	TD			No	Yds	Avg	Lg	TD
9/3	CHICAGO	5	124	24.8	38	0			0	0	0.0	_	C
9/10	MIAMI	1	25	25.0	25	0			0	0	0.0	_	
9/17	at New England	1	24	24.0	24	0			0	0	0.0	-	ī
10/1	at Detroit	4	82	20.5	23	0			0	0	0.0	_	
10/9	TAMPA BAY	6	134	22.3	29	0			0	0	0.0	-	ī
10/15	at Chicago	0	0	0.0	23	0			0	0	0.0	7	
		u	U	U.U		U.	INACTIV		u	U	U.U	-	
10/22		0		0.0		n	INACTIV	E.		0	0.0		-
	at Tampa Bay	0	0	0.0	_	0			0	0	0.0	-	0
11/6	at Green Bay	0	0	0.0		0			0	0	0.0	-	0
	ARIZONA	0	0	0.0	-	0			0	0	0.0	-	0
	CAROLINA	0	0	0.0	-	0			0	0	0.0	-	0
	at Dallas	0	0	0.0	-	0			0	0	0.0	-	0
==,==	DETROIT	0	0	0.0	-	0			0	0	0.0	-	0
12/10	at St. Louis	0	0	0.0	-	0			0	0	0.0	_	0
12/17	GREEN BAY	0	0	0.0	-	0			0	0	0.0	-	0
12/24	at Indianapolis	0	0	0.0	-	0			0	0	0.0	-	0
SEASO	N TOTALS	17	389	22.9	38	0			0	0	0.0	-	0
POSTS	SEASON												
1/6	NEW ORLEANS	0	0	0.0	_	0			0	0	0.0	-	0
1/14	at N.Y. Giants	0	0	0.0	_	0			0	0	0.0	-	0
POSTSI		0	0	0.0	-	0			0	0	0.0	-	0
				_	_				_	_			
Cart	er's Career St	atistics											
_	LARSEASON												
TACKL													
Year	Team	GP		GS	Solo		Ast	Tot	Sp T	Sac		FF	FF
2000	Minnesota	15		7	30		10	40	8	(0.0	1	1
2001	Minnesota	15		7	39		6	45	10	1	0.1	0	1
2002	Minnesota	16		7	42		8	50	13	(0.0	0	(
2003	N.Y. Jets	16		10	53		42	95	13	(0.0	0	(
2004	Pittsburgh	9		0	3		0	3	7	(0.0	0	(
2005	Pittsburgh	16		0	9		1	10	18	- 1	0.1	0	(
NFL To	tals	87		31	176		67	243	69	2	2.0	1	7
Steele	rs Totals	25		0	12		1	13	25	1	1.0	0	(
	nal statistics: Ha	d two forc	ed fumble	s and one fu	mble reco	very on :	special team	s in 2005. F				. 10 at San E	liego.
			FRETU			-	9			RETUR			
	Opponent	No	Yds	Avg	Lg	TD			No	Yds	Avg	Lg	TE
Date		17	389	22.9	38	0			0	0	0.0	-6	(
	Minnesota			0.0	_	0			0	0	0,0	_	(
2000		0	- 11										
2000 2001	Minnesota	17	350		34							_	1
Date 2000 2001 2002 2003	Minnesota Minnesota	17	350	20.6	34	0			0	0	0.0	-	
2000 2001 2002 2003	Minnesota Minnesota N.Y. Jets	17	350 0	20.6	-	0			0	0	0.0	-	0
2000 2001 2002 2003 2004	Minnesota Minnesota	17	350	20.6	34	0			0	0	0.0	1 1 1	0 0

TYRONE CARTER

FR

n 0

0

0

0

TD

n 0

0

O

0

0

0

0

0

Lg



Carter's Career Statistics (Continued)

INTER	CEPTIONS						
Year	Team	No	Yds	Avg	LG	TD	PD
2000	Minnesota	0	0	0.0	-	0	0
2001	Minnesota	0	0	0.0	-	0	5
2002	Minnesota	1	13	13.0	13	0	7
2003	N.Y. Jets	2	37	16.7	23	0	5
2004	Pittsburgh	0	0	0.0	-	0	1
2005	Pittsburgh	1	3	3.0	3	0	3
NFL To	tals	3	50	16.7	23	0	21
Steele	rs Totals	1	3	3.0	3	0	4

POSTSEASON TACKLES

Year	Team		GP		GS	Solo	
2000	Minnesota		2		1	9	
2004	Pittsburgh		1		n	0	
2005	Pittsburgh		4		0	16	
NFL To	0		7		1	25	
	rs Totals		5		n	16	
Steele	is lutais	1	KICKOFI	RETURN		10	
Date	Opponent		No	Yds	Avg	Lg	TD
						r.g	0
2000	Minnesota		0	0	0.0		
2004	Pittsburgh		0	0	0.0	-	0
2005	Pittsburgh		0	0	0.0	-	0
NFL To	tals		0	0	0.0	-	0
Steele	rs Totals		0	0	0.0	-	0
INTER	CEPTIONS						
Year	Team	No	Yds	Avg	LG	TD	PD
2000	Minnesota	0	0	0.0	-	0	1
2004	Pittsburgh	0	0	0.0	-	0	0
2005	Pittsburgh	0	0	0.0	-	0	1
NFL To	tals	0	0	0.0	-	0	2
Steele	rs Totals	0	0	0.0	-	0	1





Ryan Clark

Tot

10

n

17

27

17

Ast 1

0

1

2

1

SpT

0

0

3

0

No

O

0

0

PUNT RETURNS

Yds

0

0

0

0

0

Sacks

0,0

0.0

0.0

0.0

0.0

Avg

nn

0.0

0.0

0.0

SAFETY

HEIGHT 5-11 • WEIGHT 205 • COLLEGE Louisiana State • BIRTHDATE October 12, 1979 BIRTHPLACE Merraro, LA • HOW ACQUIRED UFA-'06 (3/14/06 from Washington) • NFL EXPERIENCE 5th Year

[50-28/2-2]: Signed by Pittsburgh on March 14, 2006, to help solidify the secondary...started the past two seasons in Washington along side Pro Bowl safety Sean Taylor.

2005 (13-13/2-2): Finished the season with 72 tackles (48 solo), three interceptions, two forced fumbles and a half sack...9/11 vs. Chicago: Inactive because of an injury. 9/19 at Dallas: Inactive because of an injuru...10/2 vs. Seattle: Started at safety...recorded three tackles (all solo)...10/9 at Denver: Started at safety ... recorded eight tackles (four solo)...10/16 at Kansas City: Inactive because of an injury...10/24 vs. San Francisco: Started at safety...recorded two tackles [one solo]...10/30 at N.Y. Giants: Recorded career highs

with 14 tackles and 11 solo tackles, and also tallied his first career interception (Eli Manning) and one pass deflection...11/6 vs. Philadelphia: Recorded five tackles (three solo) and one interception for six yards...made a game saving play intercepting Eagles quarterback Donovan McNabb on fourth down on the Redskins 7-yard line with 1:32 remaining in the fourth quarter...11/13 at Tampa Bay: Started at strong safety...recorded six tackles (four solo) and two special teams tackles...11/20 vs. Oakland: Started at strong safety...recorded four tackles (three solo)...11/27 vs. San Diego: Started at strong safety...recorded six tackles (four solo), 0.5 sack for 4.5 yards. 12/4 at St. Louis: Started a strong safety ... recorded three tackles (two solo) and one special teams tackle...12/11 at Arizona: Started at safety...recorded

Date

9/12

9/19

9/27 DALLAS

Opponent

TAMPA BAY

at N.Y. Giants

PITTSBURGH Steelers

RYAN CLARK

four tackles (three solo)...12/18 vs. Dallas: Started at safety...recorded six tackles (three solo) and one forced fumble...recorded one special teams tackle...12/24 vs. N.Y. Giants: Started at safety...recorded six tackles (four solo)...1/1 at Philadelphia: Started at safety...recorded five tackles (three solo), one interception for four yards and one forced fumble.

2004 [15-11]: Signed as an unrestricted free agent with Washington on July 31, 2004...stepped in for the secondary when Matt Bowen and Andre Lott went down due to injuries...played in 15 games and made 11 starts...led all Washington defensive backs with 91 tackles [65 solo] and finished fourth on the team...added 10 special teams tackles...9/19 at N.Y. Giants: Recorded four tackles (three solo)...9/27 vs. Dallas: Registered one solo tackle...10/3 at Cleveland: Finished with an assisted tackle... 10/10 vs. Baltimore: Set a then career high with 12 tackles (10 solo)...10/17 at Chicago: Recorded nine tackles (six solo)...10/31 vs. Green Bay: Recorded nine tackles (six solo)...11/7 at Detroit: Recorded 11 tackles (eight solo)...11/14 vs. Cincinnati: Matched a career high with 12 tackles and 10 solo...11/21 at Philadelphia: Recorded six tackles (five solo)...11/28 at Pittsburgh: Recorded five tackles [two solo]...12/5 vs. N.Y. Giants: Notched four stops (three solo)...12/12 vs. Philadelphia: Registered three tackles (two solo)...12/18 at San Francisco: Finished with two solo tackles...12/26 at Dallas: Registered

T

AT

1

TOT

Sack/YDS

D.O/O

0.0/0

seven tackles (five solo)...1/2 vs. Minnesota: Notched five stops (two solo).

[16-4]: Had a breakout season with the Giants, playing every game while starting four times...recorded 23 tackles [17 solo] one sack, two pass defenses and five special teams stops...10/19 vs. Philadelphia: Notched four tackles with one solo and a pass defense...11/9 vs. Atlanta: Recorded six tackles (three solo) and a pass defense...11/16 at Philadelphia: Recorded three solo tackles...11/24 at Tampa Bay: Notched five solo stops...12/21 at Dallas: Recorded two solo tackles...12/28 vs. Carolina: Recorded three solo tackles and his first career sack for a loss of seven yards.

the N.Y. Giants...played in the first six games on special teams...was signed to the Giants practice squad where he was for the remainder of the season...9/15 at St. Louis: Recorded his only tackle of the season.

COLLEGE Started 36 consecutive games at FS for LSU. 2001: Ranked third on the Tigers with 88 tackles (63 solo) and recorded three interceptions. 2000: Was selected to the All-SEC second team by the league's coaches. 1998: Named LSU's Special Teams Player of the Year.

PERSONAL Is married to Yonka and has three children, Jordan, Jaden and Loghan.

INT

0/0

PD

0

FF

0

FR

0

Date	Opponent	T	AT	TOT	Sack/YDS	INT	PD	FF	FF
9/11	CHICAGO				INACTIVE				
9/19	at Dallas				INACTIVE				
10/2	SEATTLE	3	0	3	0.0/0	0/0	0	D	(
10/9	at Denver	4	4	8	0.0/0	0/0	0	a	Į.
10/16	at Kansas City				INACTIVE				
10/23	SAN FRANCISCO	1	1	2	0.0/0	0/0	σ	D	1
10/30	at N.Y. Giants	11	3	14	0.0/0	1/0	1	D	
11/6	PHILADELPHIA	3	2	5	0.0/0	1/6	1	0	
11/13	at Tampa Bay	4	2	6	0.0/0	0/0	0	0	
11/20	DAKLAND	3	1	4	0.0/0	0/0	O	0	
11/27	SAN DIEGO	4	5	6	0.5/4.5	0/0	0	0	1
12/4	at St. Louis	2	1	3	0.0/0	0/0	0	0	
12/11	at Arizona	3	1	4	0.0/0	0/0	0	0	
12/18	DALLAS	3	3	6	0.0/0	0/0	0	1	
12/24	N.Y. GIANTS	4	2	6	0.0/0	0/0	0	0	1
1/1	at Philadelphia	3	2	5	0.0/0	1/4	1	1	
SEASO	N TOTALS	48	24	72	0.5/4.5	3/10	3	2	- 1
POST	SEASON								
1/7	at Tampa Bay	6	2	8	0.0/0	0/0	0	0	
1/14	at Seattle	5	1	6	0.0/0	0/0	1	0	1
POSTS	EASON TOTALS	11	3	14	0.0/0	0/0	1	0	- 7



RYAN CLARK

Date	Opponent	T	AT	TOT	Sack/YDS		INT	PD	FF	F		
10/3	at Cleveland	0	1	1	0.0/0		0/0	0	0			
0/10		10	2	12	0.0/0		0/0	0	0			
	at Chicago	6	3	9	0.0/0		0/0	0	0			
	GREEN BAY	6	3	9	0.0/0		0/0	0	0			
11/7	at Detroit	8	3	11	0.0/0		0/0	0	0			
		10	5	12	0.0/0		0/0	0	0			
	at Philadelphia	5	1	6	0.0/0		0/0	0	0			
	at Pittsburgh	2	3	5	0.0/0		0/0	0	0			
12/5	N.Y. GIANTS	3	1	4	0.0/0		0/0	0	0	13		
	PHILADELPHIA	2	1	3	0.0/0		0/0	0	0			
	at San Francisco	2	0	2	0.0/0		0/0	1	0			
12/26		5	2	7	0.0/0		0/0	D	0			
1/2	MINNESOTA	2	3	5	0.0/0		0/0	0	D			
	N TOTALS	65	26	91	0.0/0		0/0	1	0			
Clar	k's 2003 Game-	by-Game	Statistics							-		
Date	Opponent	T	AT	TOT	Sack/YDS	5	INT	PD	FF	F		
9/7	ST. LOUIS	0	0	0	0.0/0		0/0	0	0	16		
9/15	DALLAS	0	0	0	0.0/0		0/0	0	0			
9/21	at Washington	0	0	0	0.0/0		0/0	0	0			
10/5	MIAMI	0	0	0	0.0/0		0/0	0	0			
10/12		0	0	0	0.0/0		0/0	0	0			
10/19	PHILADELPHIA	1	3	4	0.0/0		0/0	1	0	1,0		
10/26		0	0	0	0.0/0)	0/0	0	0	- 0		
11/2	N.Y. JETS	0	0	0	0.0/0		0/0	D	0			
11/9	ATLANTA	3	3	6	0.0/0		0/0	1	0			
	at Philadelphia	3	0	3	0.0/0		0/0	0	0			
11/24	and the same of th	5	0	5	0.0/0		0/0	0	0	- 6		
11/30		0	0	0	0.0/0		0/0	0	0			
12/7	WASHINGTON	0	0	0	0.0/0		0/0	0	0			
	111111111111111111111111111111111111111	0	0	0	0.0/0		0/0	0	0			
	at Dallas	2	0	2	0.0/0		0/0	0	0			
	CAROLINA	3	0	3	1.0/7		0/0	0	0	- 6		
	N TOTALS	17	6	23	1.0/7		0/0	2	0	- 13		
Clar	k's 2002 Game-	by-Game	Statistics					797				
Date	Opponent	Ť	AT	TOT	Sack/YDS		INT	PD	FF	F		
9/5	SAN FRANCISCO	0	0	0	0.0/0		0/0	0	0	Tú		
9/15	at St. Louis	0	1	1	0.0/0		0/0	0	0	16		
9/22	SEATTLE	0	0	0	0.0/0		0/0	0	0	10		
3/29	at Arizona	0	0	0	0.0/0		0/0	0	0			
10/6	at Dallas	0	0	0	0.0/0		0/0	0	0			
	ATLANTA	0	0	0	0.0/0		0/0	0	0	10		
10/28				PR	ACTICE SOU			3	-			
11/3	JACKSONVILLE		PRACTICE SQUAD									
	at Minnesota			PR	ACTICE SOU	A D						
	WASHINGTON				ACTICE SOU							
11/24			PRACTICE SOUAD									
12/1	TENNESSEE			PR	ACTICE SOU	A D						
12/8	at Washington			PR	ACTICE SOU	A D						
12/15				PR	ACTICE SOU	A D						
				PR	ACTICE SOU	A D						
	PHILADELPHIA			PR	ACTICE SOU	A D						
	N TOTALS	0	1	1	0.0/0	1	0/0	0	0	1		
Clar	k's Career Statis	stics										
TACKL	ES											
Year	Team	GP	GS	Solo	Ast	Tot	SpT	Sacks	FF	F		
2002		6	0	0	1	1	0	0.0	0			
2003	N.Y. Giants	16	4	17	6	23	5	1.0	0			
									0			
	Washington	15	11	65	26	91	10	0.0	U			
2004	Washington Washington	15	11	48	24	72	7	0.0	2	1		

PITTSBURGH Steelers

RYAN CLARK

INTER	CEPTIONS												
Year	Team	No	Yds	Avg	LG	TD	PD						
2002	N.Y. Giants	0	0	0.0	-	0	0						
2003	N.Y. Giants	D	0	0.0	_	0	2						
2004	Washington	0	0	0.0	-	0	1						
2005	Washington	3	10	3.3	6	0	3						
NFL Totals		3	10	3.3	6	0	6						
POST	SEASON												
TACKE	.ES												
Year	Team		GP	GS		Solo		Ast	Tot	SpT	Sacks	FF	FR
2005	Washington		2	2		11		3	14	0	0.0	0	0
NFL Totals INTERCEPTIONS			2		2	11		3	14	0	0.0	0	0
Year	Team	No	Yds	Avg	LG	TD	PD						
2005	Washington	D	0	0.0	-	0	0						
NFL To	tals	0	0	0.0	-	0	0						





Ricardo **Colclough**

(pronounced COKE-lee)

CORNERBACK

HEIGHT 5-11 • WEIGHT 195 • COLLEGE Tusculum • BIRTHDATE April 18, 1982
BIRTHPLACE Sumter, SC • HOW ACQUIRED D2-'04 (#38) • NFL EXPERIENCE 3rd Year

[30-0/6-0]: An outstanding athlete who contributed on special teams and in pass defense during his first two seasons... has proven to be a solid kick returner and specialist in the defensive secondary...was drafted in the second round [38th overall] in the 2004 NFL Draft by the Steelers.

2005 [14-0/4-0]: Played in 14 regular season games and all four postseason contests...finished the season with 16 defensive tackles and 14 special teams tackles...had one sack and one interception...totaled 22 kick returns for 473 yards [21.5 avg.], including a 63-yarder...9/11 vs. Tennessee: Played 21 snaps on defense...recorded first career interception in the 4th quarter and returned it 14 yards...recorded three solo special teams tackles...9/18 at Houston: Played 33 snaps on defense...recorded four tackles (3 solo) and one sack...9/25 vs. New England: Logged 26 snaps and recorded three solo tackles...returned three kickoffs for 81 yards (27.0 yard average), including a 44-yard return that set up a game-tying touchdown... 10/10 at San Diego: Saw action as a reserve and played 10 snaps... returned three kickoffs for 56 yards [18.7 avg.], including a 32-yard return...recorded one special teams tackle...left the game early with a shoulder injury...10/16 vs. Jacksonville: Missed the game with a shoulder injury...10/23 at Cincinnati: Missed the game with a

shoulder injuru... 10/31 vs. Baltimore: Registered 11 snaps at cornerback after missing two games...registered one solo tackle on defense...returned four kickoffs for 68 uards (17.0 avg.), including a long of 19...11/6 at Green Bay: Played 11 snaps on defense and played on special teams...11/13 vs. Cleveland: Recorded two tackles (one solo) while playing 18 snaps...returned one kickoff for a team-long 29 yards...11/20 at Baltimore: Logged seven snaps and recorded two solo special teams tackles...returned four kickoffs for 55 yards [13.8 avg.] with a long of 16...11/28 at Indianapolis: Saw action as a reserve defensive back and on special teams...recorded two solo tackles on defense while logging 16 plays ... returned three kickoffs for 59 yards [19.7 avg.], including a 21-yard return... 12/4 vs. Cincinnati: Logged nine snaps...had one solo special teams tackle...returned two kickoffs for 41 yards and a long of 25...12/11 vs. Chicago: Logged 13 plays and had one pass defense... had one kick return for 21 yards...12/18 at Minnesota: Played on special teams and recorded two solo special teams tackles...12/24 at Cleveland: Played 25 snaps and recorded two solo tackles...added one solo special teams tackle... 1/1 vs. Detroit: Logged 10 plays as a reserve defensive back and played on special teams... recorded two tackles (one solo) ... recorded two special teams tackles returned one kickoff for a career long



RICARDO COLCLOUGH

63 yards...AFC Wild Card Game 1/8 at Cincinnati: Saw action as a reserve defensive back and on special teams...recorded one special teams tackle and returned one kickoff for 18 yards...AFC Divisional Game 1/15 at Indianapolis: Played on special teams...returned one kickoff for 22 yards...AFC Championship Game 1/22 at Denver: Saw action on special teams and as a reserve on defense...Super Bowl XL 2/5 vs. Seattle: Played on special teams and recorded one solo special teams tackles...returned two kickoffs for 43 yards with a long of 22.

2004 [16-0/2-0]: 9/12 vs. Oakland: Returned one kickoff for 23 yards...also was credited with two solo tackles and one solo special teams tackle...logged 20 defensive plays... 9/19 at Baltimore: Accumulated extensive playing time due to an injury to Chad Scott... also played a key role in the kicking game, averaging 19.4 yards (97 total) on five kickoffs, including a long of 30 yards...finished with two tackles (both solo)...logged 25 defensive plays...9/26 at Miami: Logged 19 defensive plays...finished with one solo tackle...also was credited with one solo special teams tackle... 10/3 vs. Cincinnati: Averaged 27 yards (54 total) on two kickoff returns...finished with two total tackles-both solo...also was credited with one solo special teams tackle...logged 20 defensive snaps... 10/10 vs. Cleveland: Began the game with a 48-yard kickoff return on the opening kickoff to set up the Steelers' first score of the game...averaged 24.8 yards on four kickoff returns [99 total yards]...was credited with one pass defensed...played 29 defensive snaps...10/17 at Dallas: Missed most of the third quarter because of dehydration...returned one kickoff for 17 uards...finished with one solo tackle and one pass defense...played all 27 defensive snaps...10/31 vs. New England: Returned one kickoff for 23 yards...finished with one solo tackle...also was credited with a solo special teams tackle...played 15 defensive snaps...11/7 vs. Philadelphia: Returned one kickoff for 22 yards... recorded one solo tackle and one solo special teams tackle...played 11 defensive snaps...11/14 at Cleveland: Was credited with one solo special teams tackle... logged 11 defensive plays...11/21 at Cincinnati: Returned one kickoff for 21 yards...was credited with two solo special teams tackles and forced a fumble on a kick return...played six defensive snaps...11/28 vs. Washington: Returned one kickoff for 22 yards...played 11 defensive snaps...finished with one solo tackle and a pass defense...12/5 at Jacksonville: Played eight defensive snaps...returned three kickoffs for 69 yards [23.0 avg.] and a long of 27...12/12 vs. N.Y. Jets: Returned two kickoffs for 27 yards...finished with one solo tackle...12/18 at N.Y. Giants: Returned three kickoffs for 67 yards (22.3 avg.), including a long of 30 yards...

was credited with one solo special teams tackle...played two defensive snaps...12/26 vs. Baltimore: Returned one kickoff for 25 yards...finished with three total tackles [two solo]...played eight defensive snaps...1/2 at Buffalo: Registered his first career sacks—one in which he was credited for a half a sack and a solo sack on which he caused a fumble that linebacker James Harrison caught in mid-air and ran untouched for an 18-yard TD...also returned one punt for 13 yards...finished with four tackles [three solo]...AFC Championship Game 1/23 vs. New England: Registered two solo special teams tackles.

Small college standout with outstanding natural talent...was heavily recruited coming out of high school, but enrolled at Kilgore (Tex.) Junior College before transferring to Tusculum in 2002...in just two seasons at Tusculum, he set school career records with 15 interceptions (138 yards in returns) and 38 passes defended ... recorded 106 tackles (60 solo) with seven stops behind the line of scrimmage...added 345 yards and two touchdowns on 24 punt returns [14.4 avg.] and 659 yards with a pair of scores on 23 kickoff returns (28.7 avg.)...his punt return average of 14.4 yards set a school all-time record. 2003: Consensus All-America first-team selection...earned Small College Defensive Player of the Year honors from The NFL Draft Report...All-South Atlantic Conference first-team pick...started every game at left cornerback...recorded 59 tackles (37 solo) with four stops for losses of eight yards...shattered the school season record with eleven interceptions for 111 yards (10.0 avg.) in returns, including a touchdown...returned 19 punts for 270 yards [14.2 avg.) and a touchdown...added 552 yards and a pair of scores on 19 kickoff returns [29.1 avg.), 2002: All-South Atlantic Conference second-team choice...started the first nine games at left cornerback...recorded 47 tackles (23 solo) with three stops behind the line of scrimmage and 12 pass deflections...intercepted four passes for 27 yards in returns...gained 107 yards on four kickoff returns (26.8 avg.) and 75 yards and a touchdownon on five punt returns [15.0 avg.]. (JUNIOR COLLEGE) 2001: Earned All-America and All-Conference honors at Kilgore (Tex.) Junior College...started 12 games...averaged 40 yards per kickoff return including five touchdowns and had four interceptions in his final season at Kilgore. 2000: Played in 10 games, earning five starts, as a freshman...majored in sports management,

PERSONAL Attended Sumter (S.C.) High... was an All-Conference and All-Area standout...played in the North/South All-Star game... led Sumter to the region title as a senior...is the son of Carol Colclough...Full name: Ricardo Sanchez Colclough.

RICARDO COLCLOUGH

	W. C. 7. C.		_				Washington and	- Chian			300	
	Opponent		T	AT	10	TOT	Sack/YDS	INT	PD		FF	FF
	TENNESSEE		0	0		0	0.0/0	1/14	1		0	
	at Houston		3	1		4	1.0/2	0/0	0		0	- 1
	NEW ENGLAND		3	0		3	0.0/0	0/0	0		0	21
	at San Diego		0	0		0	0.0/0	0/0	.0		0	- (
	JACKSONVILLE						INACTIVE					
	at Cincinnati						INACTIVE	20			-	
	BALTIMORE		1	0		1	0.0/0	0/0	0		0	1
11/6	at Green Bay		0	0		0	0.0/0	0/0	0		0	
	CLEVELAND		1	1		2	0.0/0	0/0	0		0	- 0
	at Baltimore		0	0		0	0.0/0	0/0	0		0	
	at Indianapolis		2	0		5	0.0/0	0/0	0		0	
12/4	CINCINNATI		0	0		0	0.0/0	0/0	0		0	
	CHICAGO		0	0		0	0.0/0	0/0	1		D	
12/18	at Minnesota		0	0		0	0.0/0	0/0	0		0	
12/24	at Cleveland		2	0		2	0.0/0	0/0	0		0	
1/1	DETROIT		1	1		2	0.0/0	0/0	0		0	
SEASON	TOTALS		13	3		16	1.0/2	1/14	2		0	
POSTS	EASON											
1/8	at Cincinnati		0	0		0	0.0/0	0/0	0		0	
	at Indianapolis		0	0		0	0.0/0	0/0	0		0	
1/22	at Denver		0	0		0	0.0/0	0/0	0		0	
2/5	SEATTLE		0	0		0	0.0/0	0/0	0		0	
OSTSE	ASON TOTALS		0	0		0	0.0/0	0/0	0		0	
		KICKO	FF RETUR	NS				PUI	NT RETURN	IS		
ate	Opponent	No	Yds	Avg	Lg	TD		No	Yds	Avg	Lg	- 0
/11	TENNESSEE	0	0	0.0	-	0		0	0	0.0	-	
9/18	at Houston	0	0	0.0	100	0		0	0	0.0	-	
/25	NEW ENGLAND	3	81	27.0	44	0		0	0	0.0	_	
	at San Diego	3	56	18.7	32	0		0	0	0.0	_	
	JACKSONVILLE						INACTIVE					
	at Cincinnati						INACTIVE					
	BALTIMORE	4	68	17.0	19	0	South City	0	0	0.0		
1/6	at Green Bay	0	0	0.0		0		0	0	0.0		
	CLEVELAND	1	29	29.0	29	0		0	0	0.0		
	at Baltimore	4	55	13.8	16	0		0	0	0.0		
	at Indianapolis	3	59	19.7	21	0		0	0	0.0		
12/4	CINCINNATI	2	41	20.5	24	0		0	0	0.0		
	CHICAGO	1	21	21.0	21	0		0	0	0.0	-	
	at Minnesota	0	0	0.0	ET	0		0	0	0.0		
	at Cleveland	0	0	0.0		0		0	0	0.0		
	DETROIT	1	63	63.0	63	0		0		0.0	-	
/1		-				0			0		-	
	TOTALS	22	473	21.5	63	U		0	0	0.0	-	
	EASON			100		- 0						
/8	at Cincinnati	1	18	18.0	18	0		0	0	0.0	-	
/15	at Indianapolis	1	22	22.0	22	0		0	0	0.0	-	
1/22	at Denver	0	0	0.0	-	0		0	0	0.0	-	
2/5	SEATTLE	2	43	21.5	22	0		0	0	0.0	-	
POSTSE	ASON	4	83	20.8	22	0		0	0	0.0	_	
Colc	lough's 2004	Game-	by-Gam	e Statist	ics							
Date	Opponent		T	AT	17	TOT	Sack/YDS	INT	PD		FF	1
1/12	OAKLAND		2	0		2	0.0/0	0/0	0		0	
1/19	at Baltimore		2	0		2	0.0/0	0/0	0		0	
	at Miami CINCINNATI		2	0		2	0.0/0	0/0	0		0	
	CLEVELAND		0	0		0	0.0/0	0/0	1		0	
				0		1	0.0/0	0/0				
	at Dallas		1						1		0	
	NEW ENGLAND			0		1	0.0/0	0/0	0		0	
11/7	PHILADELPHIA		1	0		1	0.0/0	0/0	0		0	
	at Cleveland		0	0		0	0.0/0	0/0	0		0	
	at Cincinnati		0	0		0	0.0/0	0/0	0		0	
	WASHINGTON		1	0		1	0.0/0	0/0	1		0	
12/5	at Jacksonville		0	0		0	0.0/0	0/0	0		0	



RICARDO COLCLOUGH

		T	AT	1	TOT	Sack/YDS		INT	PD		FF	FF
Opponent N.Y. JETS		1	0		1	0.0/0		0/0	0		0	
at N.Y. Giants		0	0		0	0.0/0		0/0	0		0	(
BALTIMORE		2	1		3	0.0/0		0/0	0		0	(
at Buffalo		3	1		4	1.5/8.5		0/0	0	H)	1	(
TOTALS	1	7	2		19	1.5/8.5		0/0	3		1	(
EASON												
N.Y. JETS			0		0	0.0/0		0/0			0	C
NEW ENGLAND												0
ASON TOTALS					0	0.0/0					0	(
				4.5							1.0	
											rg	TE
												(
				50								(
				27							_	Ċ
				100							-	(
											-	(
NEW ENGLAND	1	23	23.0	23	0			0	0	0.0	-	(
PHILADELPHIA	1	22	22.0	22	0			0	0	0.0	-	(
at Cleveland	0	0	0.0	-	0			0	0	0.0	-	(
at Cincinnati	1	21	21.0	21	0			0	0	0.0	-	1
WASHINGTON	1	22	22.0	55	0			0	0	0.0	-	(
at Jacksonville		69	23.0								9	(
N.Y. JETS											-	(
											-	(
				25								(
				40								
	26	500	21.8	48	U			1	13	13.0	13	,
	0	0	0.0		0			0	0	0.0		(
											=	(
C. C. M. L. Wall.	_		9,0		- 2-							
ough's Caree	er Statist	tics										
AR SEASON												
ES												
Team	GP		GS	Solo		Ast	Tot	Sp T	Sac	ks	FF	FF
Pittsburgh	16		0	14		1	15	9		1.5	1	(
Pittsburgh	14		0	13		3	16	14		1.0	0	(
als	30		0	27		4	31	23	- 1	2.5	1	ı
CEPTIONS												
Team No	Yds	Avg	LG	TD	PD							
Pittsburgh C		0.0	=	0	3							
Pittsburgh 0 Pittsburgh 1	14	14.0	14	0	2							
Pittsburgh C	14 14	14.0 14.0	14 14					Pille	T DETUD	Me		
Pittsburgh 1 Pittsburgh 1 als 1	14 14 KICKOF	14.0 14.0 F RETURN	14 14 S	0	2 5				T RETUR		1.0	77
Pittsburgh C Pittsburgh 1 als 1	14 14 KICKOF No	14.0 14.0 F RETURN Yds	14 14 S Avg	0 0 Lg	2 5 TD			No	Yds	Avg	Lg	
Pittsburgh 1 Pittsburgh 1 als 1 Team Pittsburgh	14 L 14 KICKOF No 26	14.0 14.0 F RETURN Yds 566	14 14 S Avg 21.8	0 0 Lg 48	2 5 TD 0			No 1	Yds 13	Avg 13.0	Lg 13	(
Pittsburgh 1 Pittsburgh 1 Team Pittsburgh Pittsburgh	14 KICKOF No 26 22	14.0 14.0 F RETURN Yds 566 473	14 14 5 Avg 21.8 21.5	0 0 Lg 48 63	2 5 TD 0 0			No 1 0	Yds 13 0	Avg 13.0 0.0	13	(
Pittsburgh Dittsburgh	14 KICKOF No 26 22 48	14.0 14.0 F RETURN Yds 566 473 1,039	14 14 5 Avg 21.8 21.5 21.6	0 0 Lg 48 63 63	2 5 TD 0 0			No 1	Yds 13	Avg 13.0		(
Pittsburgh Dittsburgh	14 KICKOF No 26 22 48	14.0 14.0 F RETURN Yds 566 473 1,039	14 14 5 Avg 21.8 21.5 21.6	0 0 Lg 48 63 63	2 5 TD 0 0			No 1 0	Yds 13 0	Avg 13.0 0.0	13	(
Pittsburgh 1	14 KICKOF No 26 22 48	14.0 14.0 F RETURN Yds 566 473 1,039	14 14 5 Avg 21.8 21.5 21.6	0 0 Lg 48 63 63	2 5 TD 0 0			No 1 0	Yds 13 0	Avg 13.0 0.0	13	(
Pittsburgh Dittsburgh	14 KICKOF No 26 22 48	14.0 14.0 F RETURN Yds 566 473 1,039 nble on sp	14 14 5 Avg 21.8 21.5 21.6	0 0 Lg 48 63 63	2 5 TD 0 0	Ast	Tot	No 1 0	Yds 13 0	Avg 13.0 0.0 13.0	13	0
Pittsburgh 1	14 KICKOF No 26 22 48	14.0 14.0 F RETURN Yds 566 473 1,039 nble on sp	14 14 S Avg 21.8 21.5 21.6 ecial tea	0 0 Lg 48 63 63 ms in 20	2 5 TD 0 0	Ast 0	Tot 0	No 1 0 1	Yds 13 0 13	Avg 13.0 0.0 13.0	13 - 13 FF 0	()
Pittsburgh 1 Pitts	14 KICKOF No 26 22 48 orced a fur	14.0 14.0 F RETURN Yds 566 473 1,039 nble on sp	14 14 S Avg 21.8 21.5 21.6 ecial tea	0 0 1 48 63 63 63 ms in 200	2 5 TD 0 0	0	0	No	Yds 13 0 13	Avg 13.0 0.0 13.0	13 - 13 FF 0 0	FI
Pittsburgh 1 Team Pittsburgh Pit	14 KICKOF No 26 22 48 proced a fur	14.0 14.0 F RETURN Yds 566 473 1,039 nble on sp	14 14 S Avg 21.8 21.5 21.6 ecial tea	0 0 1 48 63 63 63 ms in 200	2 5 TD 0 0	0	0	No 1 0 1 1 SpT 2	Yds 13 0 13	Avg 13.0 0.0 13.0	13 - 13 FF 0	FI
Pittsburgh 1 als 1 Team Pittsburgh 1 als als als als als als als als atatistics: Fitsburgh 2 ES Team Pittsburgh 2 Pittsburgh 2 Pittsburgh 2 Pittsburgh 2 Pittsburgh 2 Pittsburgh 3	14 14 KICKOFI No 26 22 48 30 crced a fur	14.0 14.0 F RETURN Yds 566 473 1,039 nble on sp	14 14 5 Avg 21.8 21.5 21.6 ecial tea	0 0 1 48 63 63 63 ms in 200	2 5 TD 0 0 0	0	0	No 1 0 1 1 SpT 2 2	Yds 13 0 13	Avg 13.0 0.0 13.0	13 - 13 FF 0 0	FF
Pittsburgh 1	14 14 KICKOF No 26 22 48 porced a fur	14.0 14.0 F RETURN Yds 566 473 1,039 nble on sp	14 14 S Avg 21.8 21.5 21.6 ecial tea	0 0 48 63 63 63 ms in 200	2 5 TD 0 0 0 0	0	0	No 1 0 1 1 SpT 2 2	Yds 13 0 13	Avg 13.0 0.0 13.0	13 - 13 FF 0 0	TU (((((((((((((((((((
Pittsburgh 1 Team Pittsburgh 2 Pittsburgh 2 Pittsburgh 3 Pittsburgh 3 Pittsburgh 3 Pittsburgh 3 Pittsburgh 3 Pittsburgh 3 Pittsburgh 4	14 14 KICKOFI No 26 22 48 corced a fur GP 2 4 6 CO Yds 0 0 0	14.0 14.0 F RETURN Yds 566 473 1,039 nble on sp	14 14 5 Avg 21.8 21.5 21.6 ecial tea	0 0 48 63 63 ms in 200	2 5 TD 0 0 0	0	0	No 1 0 1 1 SpT 2 2	Yds 13 0 13	Avg 13.0 0.0 13.0	13 - 13 FF 0 0	FF
	EASON NY. JETS NEW ENGLAND ASON TOTALS Opponent OAKLAND at Baltimore at Miami CINCINNATI CLEVELAND at Dallas NEW ENGLAND AT CLEVELAND at Cleveland at Cincinnati WASHINGTON at Jacksonville NY. JETS BALTIMORE at Buffalo TOTALS EASON NY. JETS NEW ENGLAND ASON TOTALS OUBLY'S CATGE AR SEASON ES Team Pittsburgh pittsburgh als	EASON N.Y. JETS NEW ENGLAND ASON TOTALS KICKOFI Opponent No OAKLAND 1 at Baltimore 5 at Miami D CINCINNATI 2 CLEVELAND 4 at Dallas 1 NEW ENGLAND 1 PHILADELPHIA 1 at Cleveland 0 at Cincinnati 1 WASHINGTON 1 at Jacksonville 3 N.Y. JETS 2 at N.Y. Giants 3 BALTIMORE 1 at Buffalo D TOTALS 26 EASON N.Y. JETS 0 NEW ENGLAND 0 ASON TOTALS 0 OUDIN'S Carger Statistical AR SEASON ES Team GP Pittsburgh 16 Pittsburgh 16 Pittsburgh 16 Pittsburgh 14 als 30 OASON TOTALS 30 OPTITISSURED 14 als 30 OASON TOTALS 16 OPTITISSURED 14 als 30 OASON TOTALS 30 OPTITISSURED 14 als 30 OASON TOTALS 30 OPTITISSURED 14 als 30 OASON TOTALS 30 OASON TOT	Color	Color	N.Y. JETS	N.Y. JETS	Color	N.Y. JETS	N.Y.JETS	N.Y. JETS	N.Y.JETS	EASON N.Y.JEIS



RICARDO COLCLOUGH

Colclough's Career Statistics (Continued)

POSTSEASON

		KICKOI	FF RETUR	NS			PU	NT RETUR	NS		
Year	Team	No	Yds	Avg	Lg	TD	No	Yds	Avg	Lg	TD
2004	Pittsburgh	0	0	0.0	-	0	0	0	0.0	_	0
2005	Pittsburgh	4	83	20.8	22	0	0	0	0.0	-	0
NFL To	tals	4	83	20.8	22	0	0	0	0.0	-	0





Doug **Easlick**

FULLBACK

HEIGHT 5-11 • WEIGHT 243 • COLLEGE Virginia Tech • BIRTHDATE December 4, 1980
BIRTHPLACE Mariton, NJ • HOW ACQUIRED FA-'06 (3/15/06) • NFL EXPERIENCE 2nd Year

PRO (3-1): Signed with Steelers on March 15, 2006.

2005 (0-0): Signed with Cincinnati as a free agent on Jan, 3, 2005...released during preseason.

(3-1): Signed with Miami as an undrafted free agent...made Dolphins opening day roster and played in the first three games, including his first career start on Sept. 19 vs. Cincinnati...caught one pass for four yards... waived and signed to Miami's practice squad on Oct. 2... released from practice squad on Oct. 12...signed on Oct. 22 to Cincinnati practice squad.

COLLEGE Played in 42 games for the Hokies from 2000-03, redshirted in 1999... started in all 13 games in 2003...blocked for two 1,000-yard rushers in Lee Suggs [2002] and Kevin Jones [2003]...rushed 36 times for 152 yards [4.2 avg.] in his career...caught 36 passes for 304 yards [8.4 avg.]... played in Gridiron Classic all-star game following his senior season...lettered in wrestling...earned degree in residential property management.

PERSONAL Attended Cherokee (Marlton, School, lettering in football, baseball and wrestling,...Full name: Arthur Douglas Easlick.





Trai Essex

(pronounced TRAY)

OFFENSIVE TACKLE

HEIGHT 6-4 • WEIGHT 324 • COLLEGE Northwestern • BIRTHDATE December 5, 1982
BIRTHPLACE Fort Wayne, IN • HOW ACQUIRED D3-'05 (#93) • NFL EXPERIENCE 2nd Year

PRO [6-4/0-0]: Drafted in the third round [93rd overall] by the Steelers in the 2005 NFL Draft...provided depth at left tackle during his rookie campaign but also started four games.

(6-4/0-0): Saw action in six games at left tackle while starting four in place of the injured Marvel Smith...9/11 vs. Tennessee: Was inactive...9/18 at Houston: Was inactive....9/25 vs. New England: Was inactive....10/10 at San Diego: Was inactive....10/16 vs.

Jacksonville: Was inactive...10/23 at Cincinnati: Was inactive...10/31 vs. Baltimore: Was inactive...11/6 at Green Bay: Was inactive...11/13 vs. Cleveland: Was inactive...11/20 at Baltimore: Started his first career game at left tackle in place of the injured Marvel Smith...11/28 at Indianapolis: Played at left tackle after starter Marvel Smith sprained his left ankle in the second quarter...played the remainder of the game at left tackle...12/4 vs. Cincinnati: Started at left tackle in place of

TRAI ESSEX

the injured Marvel Smith, his second career start...12/11
vs. Chicago: Started for the second straight game...
helped the team amass 190 rushing yards on 46 carries
[4.1 avg.]...12/18 at Minnesota: Started at left tackle for
the third straight game...helped team possess the ball for
36:48 and gain 142 yards rushing...12/24 at Cleveland:
Saw action at left tackle in the second half...helped team
compile 209 rushing yards on 35 rushes [6.0 avg.]...1/1
vs. Detroit: Was active but did not play...AFC Wild Card
Game 1/8 at Cincinnati: Was inactive...AFC Divisional
Game 1/15 at Indianapolis: Was inactive...AFC Championship Game 1/22 at Denver: Was inactive...Super
Bowl XL 2/5 vs. Seattle: Was inactive.

GOLLEGE Manned the left tackle position for his final 37 games. 2004: A three-year starter (left tackle) on the offensive line...played a key role in allowing just 12 sacks...helped NU rank 29th nationally in total offense (409.5 ypg). 2003: Team's starting left tackle...made his 25th straight start in the Motor City Bowl game at tackle...was named to ESPN.com's 2003 All-Bowl team for his performance vs. Bowling Green, when NU rushed for a bowl-record 357 yards. 2002: Moved from tight end to offensive tackle during the preseason...was making excellent progress at the position until an ankle injury slowed

him down during preseason camp...came back to start at left tackle versus Air Force...started all 12 games. 2001: Started every game as a tight end in 2001 for Northwestern, catching three passes for 24 yards and a touchdown...true freshman tight end who was named to *The Sporting News* Big Ten All-Freshman team... scored his first collegiate touchdown against lowa, a 3-yard reception...first reception was a 13-yarder at Duke...majored in African-American studies.

Attended Paul Harding (Fort NOUNAL Wayne, Ind.) High School... ranked the fifth-best tight end in the country by Tom Lemming's Prep Football Report and earned All-America honors as a senior...Prep Star Super 30 All-Midwest Region, Prep Star Top 125 Dream Team, SuperPrep all-region, Bloomington Herald Top 33 all-state, Associated Press all-state and Indiana Football Coaches Association (IFCA) Top 50 all-state team choice in his final year...IFCA Region III MVP, National High School Football All-Star and selected to play in the Indiana North-South All-Star Game...caught 83 balls for 1,416 yards and 14 touchdowns in his high school career...lettered four times each in football and basketball... named all-conference in basketball as junior and was a member of the school's honor roll 10 times...son of Kimberly and Donald Essex...Full Name: Trai Jamar Essex.





Alan **Faneca**

(pronounced FAN-eh-ka)

GUARD

HEIGHT 6-5 • WEIGHT 307 • COLLEGE Louisiana State • BIRTHDATE December 7, 1976
BIRTHPLACE New Orleans, LA • HOW ACQUIRED D1-'98 (#26) • NFL EXPERIENCE 9th Year

[126-121/10-10]: The former first round draft pick has developed into an All-Pro performer for the Steelers since being inserted into the starting lineup midway through his rookie season (1998)...was selected as one of two offensive captains the past two years...earned his fifth consecutive trip to the 2006 Pro Bowl...named a starter to the squad for the fourth straight year...named to Associated Press and Pro Football Writers of America All-Pro teams...also named All-Pro in 2001, 2002 and 2004... three-time honoree on The Sporting News' All-Pro team [2002, 2004, 2005]...selected as the Steelers' 2005 winner of "The Chief Award" for his cooperation with the media, which is voted on annually by the Pittsburgh

chapter of the Pro Football Writers of America...drafted in the first round of the 1998 NFL Draft [26th overall] and is tied with Hines Ward and Deshea Townsend as the longest-tenured Steelers on the roster...earned the Joe Greene Award as the team's top rookie in 1998 and also earned NFL All-Rookie honors.

2005 [16-16/4-4]: Helped the Steelers rank third in the AFC and fifth in the NFL in rushing yards per game [138.9 avg.]...guided the way for first-year starter Willie Parker to eclipse the 1,000-yard rushing mark for the first time in his career...named to his fifth straight Pro Bowl, including his fourth consecutive start...9/11 vs. Tennessee: Started at left guard...helped Parker set a team record with 161 rushing yards in a season

STAFF

PITTSBURGH Steelers

ALAN FANECA

opener...9/18 at Houston: Started at left guard ... helped team rush for 135 yards, including 111 bu Parker. 9/25 vs. New England: Started at left guard ... has started 51 straight games and started 93 out of the last 94 games...10/10 at San Diego: Started his 52nd consecutive game at left guard...helped team control possession for 33:23...10/16 vs. Jacksonville: Started his 53rd consecutive game at left guard...10/23 at Cincinnati: Started his 54th consecutive game at left guard and helped pave the way for 221 rushing yards...also helped team possess the ball for 35:29...10/31 vs. Baltimore: Started at left guard, his 55th consecutive start...11/6 at Green Bay: Started at left guard...helped team rush for 154 yards on 33 carries [4.7 avg.]...11/13 vs. Cleveland: Started at left guard...helped team rush for 159 on 41 carries (3.9 avg.) and possess the ball for 36:23...11/20 at Baltimore: Started at left guard for the 58th consecutive game...11/28 at Indianapolis: Started at left guard for the 59th consecutive game... 12/4 vs. Cincinnati: Started for the 60th consecutive game at left guard...12/11 vs. Chicago: Started at left guard and helped the team gain 190 rushing yards on 46 carries (4.1 avg.) and two touchdowns...12/18 at Minnesota: Started at left guard...helped team possess the ball for 36:48 and gain 142 yards rushing...12/24 at Cleveland: Started at left guard and helped team compile 209 rushing yards on 35 rushes [6.0 avg.]...1/1 vs. Detroit: Started at left guard and helped the team rush for 199 yards on 45 carries [4.5 avg.]...AFC Wild Card Game 1/8 at Cincinnati: Started at left guard and helped team gain 346 total yards on offense...AFC Divisional Game 1/15 at Indianapolis: Helped offense rush for 112 yards and compile 295 yards total... AFC Championship Game 1/22 at Denver: Started at left guard and helped team gain 358 yards of total offense...Super Bowl XL 2/5 vs. Seattle: Started at left guard...helped team rush for 181 yards on 33 carries (5.5 avg.) and two TDs, including the longest run from scrimmage in Super Bowl history (75-yard TD run).

2004 [16-16/2-2]: Named to his fourth straight Pro Bowl and earned his third consecutive start...9/12 vs. Dakland: Started his 95th game as a Steeler...9/19 at Baltimore: Made his 96th start as a Steeler...9/26 at Miami: Started the 97th game as a Steeler...helped pave the way for Duce Staley's 100-yard rushing performance [101]...10/3 vs. Cincinnati: Helped the Steelers offense produce its first back-to-back 100-yard rusher in more than a year...10/10 vs. Cleveland: Helped the Steelers produce their third straight 100-yard rushing performance for the first time in two

years...10/31 vs. New England: Helped pave the way for Duce Staley's fourth 100-yard performance of the season and the team's season-high 221-yard rushing performance...11/7 vs. Philadelphia: Had another strong performance...helped the Steelers gain more than 200 yards rushing for the second consecutive game and produce a 100-yard rusher for the fifth time in six games...11/14 at Cleveland: Helped produce another strong offensive performance, including a third straight 100-yard rusher... 11/21 at Cincinnati: Produced the fourth consecutive 100-yard rushing effort for a Steelers running back...12/26 vs. Baltimore: Helped pave the way for another 100-yard rushing performance by Jerome Bettis and the fifth game with 400-plus yards of total offense for the team... AFC Divisional Playoff 1/15 vs. N.Y. Jets: Started his fifth postseason game for the Steelers and helped pave the way for the Steelers' first 100-yard postseason individual rusher since 1997.

2003 [16-16]: Proved his versatility by starting in nine games at left tackle due to injuries...named to third straight Pro Bowl ... 9/7 vs. Baltimore: Helped the offense compile more than 300 total yards in season opener...landed a crushing block on Baltimore's All-Pro linebacker Ray Lewis...9/21 at Cincinnati: Was punishing in helping the Steelers produce their best running attack of the season,...had at least two bruising blocks against Cincinnati defenders...10/12 at Denver: Started the first game of his pro career at left tackle instead of left guard because of the injury to Marvel Smith...11/23 at Cleveland: Returned to left guard for the first time in six games...11/30 vs. Cincinnati: Started at left guard but moved to left tackle early in the second quarter when Marvel Smith aggravated his neck injury...12/7 vs. Oakland: Started at left tackle for the fifth time and helped pave the way for the Steelers' first 100-yard rusher and no-sack performance...12/21 vs. San Diego: Started his eighth game at left tackle...helped pave the way for Jerome Bettis' season-high 115 yards rushing and the team's 181 rushing yards.

[16-16/2-2]: Was named to Pro Football Weekly's All-NFL and All-AFC team...also selected to the USA Today Sports Weekly's All-Pro team...was voted to his second consecutive Pro Bowl...9/9 at New England: Started his 64th regular season game as a Steeler in season opener...9/15 vs. Oakland: Started his 65th game...9/29 vs. Cleveland: Made his 66th start... recovered a fumble at the Steelers goal line that preserved a field-goal scoring opportunity...10/6 at New Orleans: Started his 67th game...left the game tempo-

ALAN FANECA

rarily to have stitches placed on his forehead...10/13 at Cincinnati: Helped pave the way for the offense's season-high 211-yard rushing performance and Jerome Bettis' first 100-yard effort of the season...11/3 at Cleveland: Helped pave the way for Amos Zereoue's first career 100-uard game, the second for a Steeler in the season...11/10 vs. Atlanta: Performed superbly in helping the offense gain 645 total yards...helped pave the way for a second-consecutive 100-yard performer...12/1 at Jacksonville: Helped pave the way for the Steelers' second 200-plus yard rushing performance...12/29 vs. Baltimore: Made his 79th start as a Steeler in regular season finale...helped pave the way for Amos Zereoue's third 100-yard performance and the team's fourth of the season...started both postseason games.

2001 [15-15/2-2]: Had his best season to date...was named a starter to the 2002 Pro Bowl, his first selection to the squad, and also was named All-Pro by the Associated Press...earned several other postseason honors, including All-Pro by The Sporting News, Sports Illustrated and Football Digest, and was named to Pro Football Weekly's All-NFL team...had offseason surgery on his [right] wrist [1/29/01] and missed some playing time during the preseason... 9/9 at Jacksonville: Started his 30th consecutive game...helped pave the way for Jerome Bettis' 47th career 100-yard game... 10/7 vs. Cincinnati: Made his 31st consecutive start...helped pave the way for Jerome Bettis' 48th career 100-yard game (his 37th as a Steeler)...10/14 at Kansas City: Made his 32nd consecutive start...played a key role in Steelers second straight 200-yard rushing effort that produced Jerome Bettis' third-straight 100-yard game...10/21 at Tampa Bay: Was instrumental in the Steelers' third straight 200-yard rushing performance that produced a fourth straight 100-yard effort by Jerome Bettis...11/11 at Cleveland: Made his 35th straight start and was instrumental in the Steelers' fourth 200-yard rushing performance of the season and Jerome Bettis' fifth 100-yard game ... 1/6 vs. Cleveland: Had his string of 42 consecutive starts end when he was deactivated to rest a sore shoulder...AFC Divisional Playoff Game 1/20 vs. Baltimore: Started his first postseason game...AFC Championship Game 1/27 vs. New England: Started at left guard.

(16-16): Continued to improve upon his first two seasons...helped the offense finish as the fourth-best rushing team in the NFL, one of only 10 teams to compile more than 2,000 yards rushing...9/3 vs. Baltimore: Made his 13th consecutive start, dating back to Oct. 10, 1999 at Buffalo...9/17 at Cleveland: Helped

pave the way for Jerome Bettis' first 100-yard game of the season and the team's 58th under Bill Cowher... helped the team compile its most rushing yards (209) since the 1999 season opener at Cleveland...[9/12] New York Jets: Earned his 17th consecutive start at left guard...was instrumental in Steelers' potent rushing attack that produced a 100-yard performance by Jerome Bettis... 10/22 vs. Cleveland: Helped pave the way for Bettis' third consecutive 100-yard game (fourth of the season)...11/12 vs. Philadelphia: Earned his 22nd consecutive start...helped pave the way for Jerome Bettis' fifth 100-yard rushing performance...12/3 vs. Oakland: Earned his 25th consecutive start...helped pave the way for Jerome Bettis' sixth 100-yard rushing performance of the season...started the final three games of the season, giving him 28 consecutive starts.

1999 [15-14]: 9/12 at Cleveland: Was having a terrific season debut before leaving the game at halftime, after suffering a left ankle injury late in the second quarter...played the rest of the first half after sustaining the injury but did not play during the second half...9/19 at Baltimore: Returned from his ankle injury but was replaced in the second half by Roger Duffu...9/26 vs. Seattle: Started his third game of the season...sat out most of the second half because of a lingering ankle injury...10/3 vs. Jacksonville: Was deactivated because of his ankle injury...10/10 at Buffalo: Returned to active duty but did not start ... injured his other (right) ankle in the third quarter, forcing him from the game...10/17 at Cincinnati: Recovered from his ankle injuries and had one of his best games ... helped pave the way for Jerome Bettis' first 100-yard game of the season... 10/25 vs. Atlanta: Returned to the starting lineup at left guard in the Monday Night game...12/26 vs. Carolina: Helped pave the way for Jerome Bettis' season-high 137 yards rushing and the Steelers second highest rushing performance of the season [211 yards]...1/2 vs. Tennessee: Made his 14th start of the season and 12th consecutive.

1998 [16-12]: Earned All-Rookie honors from College & Pro Football Weekly and Football News...9/6 at Baltimore: Saw limited action at offensive guard in the season-opener...9/13 vs. Chicago: Dressed but saw limited action...9/20 at Miami: Made his most significant appearance to that part of the early season... entered the game on the second offensive series at left guard...9/27 vs. Seattle: Logged increased playing time, especially after the injuries to Will Wolford and Jim Sweeney...10/11 at Cincinnati: Made his first career start in the NFL...helped offense compile 386 to-

ALAN FANECA

tal yards, its most yardage of the season [257 rushing, 129 passing]...10/26 at Kansas City: Helped pave the way for another 100-yard rushing performance by Jerome Bettis, the Steelers' fourth 100-yard rushing effort of the season...11/9 vs. Green Bay: Helped pave the way for the Steelers' fifth 100-yard individual rushing performance in the Monday Night game...11/22 vs. Jacksonville: Helped the offense produce one of its most efficient games, compiling 329 total yards without a sack...12/28 at Jacksonville: Helped lead Jerome Bettis to his highest rushing total of the season [139 yards] and his sixth 100-yard game of the year in the season finale...was instrumental in helping the team produce its second highest rushing total of the year [205 yards].

COLLEGE Started last 36 games of college career. 1997: Chosen as All-American first-team selection by the Associated Press, Football Writers Association, Football News, The Sporting News and Walter Camp...was an All-Southeastern Conference

first-team choice...was one of three finalists for the Outland Trophy...started every game at right guard...helped the team average 410.6 yards-per-game...allowed only one sack during final college season...compiled 210 career pancake blocks. 1996: Was an All-American second-team choice by Football News...was an All-SEC first-team selection...allowed only one sack as a sophomore. 1995: Was selected as the SEC Freshman of the Year by the Knoxville News-Sentinel. 1994: Redshirted...returned to school and graduated May 1999 with a degree in management entreprenuership.

PERSONAL Married to Julie Kuchta Faneca...has one daughter Anabelle
Kathryn...was an All-Greater Houston, Orlando Sentinel
All-South & Houston Touchdown Club Player of the Year
as an offensive lineman at Lamar Consolidated (Tex.)
High in his senior year...lettered in track, competing in
the discus...attended John Curtis (New Orleans, La.)
before playing at Lamar...is one of two children of Liane
and Alan Faneca...Full name: Alan Joseph Faneca Jr.





James Farrior

LINEBACKER

HEIGHT 6-2 • WEIGHT 243 • COLLEGE Virginia • BIRTHDATE January 6, 1975
BIRTHPLACE Ettrick, VA • HOW ACQUIRED UFA-'02 (4/8/02 from N.Y. Jets) • NFL EXPERIENCE 10th Year

[136-102/10-7]: Was a key acquisition for the Steelers prior to start of the 2002 season from the New York Jets... has blossomed into an All-Pro player for the Steelers... selected the 2004 team MVP...was one of six Steelers selected to the 2005 Pro Bowl, his first selection to Hawaii....also earned first-team All-Pro honors in 2004 for the first time in his career...was named to the Pro Football Weekly All-NFL team and All-Pro by The Sporting News...originally drafted by the New York Jets in the first round (8th overall) in the 1997 NFL Draft...signed with Pittsburgh as an unrestricted free agent in 2002.

2005 [14-14/4-4]: Started all 14 regular season games and four postseason games that he played in... missed two games during the regular season with a knee injury (Weeks 10 and 11)...finished second on the team in tackles [113)...forced three fumbles and had two sacks...had 2.5 sacks in the postseason to go along with one interception and 22 total tackles...named cocaptain of the Steelers defense...9/11 vs. Tennessee:

Played 49 snaps at inside linebacker...recorded six tackles (five solo) and forced one fumble. 9/18 at Houston: Played 58 defensive snaps and led team with 11 tackles (seven solo)...9/25 vs. New England: Was all over the field, recording a team-best 13 tackles [eight solo), a sack and a quarterback hurry/pressure while logging 74 defensive snaps...10/10 at San Diego: Started and registered nine tackles (seven solo) which ranked second on the team...played 63 snaps...10/16 vs. Jacksonville: Finished the game with nine tackles (five solo), two quarterback hurries/pressures and a pass defense played 74 snaps...10/23 at Cincinnati: Started at LILB ... registered seven solo tackles and two quarterback hurries/pressures while logging 57 snaps...also registered one tackle for a loss...10/31 vs. Baltimore: Logged 75 snaps and registered eight solo tackles (nine total)...11/6 at Green Bay: Logged 41 snaps and recorded four solo tackles before leaving the game early in the third quarter with a sprained knee...also registered a forced fumble...11/13 vs.

STEELERS HISTORY

PITTSBURGH Steelers 🐳

JAMES FARRIOR

Cleveland: Did not play due to knee injury...11/20 at Baltimore: Did not play due to knee injury...11/28 at Indianapolis: Returned to the starting lineup after missing the previous two games with a knee injury... recorded seven tackles (six solo) and one quarterback hurry/pressure on 62 snaps...12/4 vs. Cincinnati: Started at LILB and logged 65 snaps...tied for a game high with seven solo tackles...12/11 vs. Chicago: Recorded a team-high 11 tackles (seven solo) and one pass defense on 57 plays...12/18 at Minnesota: Started at LILB (his 100th career start) and had seven tackles (five solo)...also had two tackles for a loss while logging 53 plays...12/24 at Cleveland: Recorded five tackles (four solo) and one fumble recovery on 51 plays...1/1 vs. Detroit: Recorded eight tackles (four solo) and one sack, sack was his second of the season...defended one pass and forced one fumble while logging 60 plays, AFC Wild Card Game 1/8 at Cincinnati: Started at LILB and recorded four tackles (three solo) and his first career postseason interception, which he returned 22 yards to set up K Jeff Reed's 21-yard FG in the fourth quarter...also had one pass defense...AFC Divisional Game 1/15 at Indianapolis: Had team highs in tackles [10], solo tackles [8] and sacks (2.5)...teamed with Joey Porter to sack Peyton Manning on 4th-and-16 to end the Colts' second-to-last drive...AFC Championship Game 1/22 at Denver: Recorded two solo tackles and defensed one pass... Super Bowl XL 2/5 vs. Seattle: Had six tackles (four solo) and one pass defense.

2004 [16-16/2-2]: Earned first-team All-Pro honors...was voted to his first Pro Bowl...finished second in voting for NFL Defensive Player of the Year behind Baltimore safety Ed Reed,..led the team with 119 total tackles [82 solo]...topped the 100-tackle mark for the second consecutive season and the third time for his career...was selected as one of the defensive cocaptains along with Joey Porter...signed a four-year contract extension through the 2008 season with the team July 22, 2004...9/12 vs. Dakland: Had a big day, including his fourth career interception-second as a Steeler returned the interception 36 yards, the third-longest interception return of his career...finished with seven total tackles (five solo)...played all 65 defensive snaps...9/19 at Baltimore: Finished with eight total tackles (six solo)...also was credited with a quarterback hurry/pressure...played all 64 defensive snaps...9/26 at Miami: Delivered some big hits and recovered two fumbles...finished with seven total tackles (four solo)...also had two quarterback hurries/pressures and three tackles for losses...played all 61 defensive snaps... 10/3 vs. Cincinnati: Recovered his third fumble of the season on a hit by Larry Foote...logged 66 plays...finished with eight total tackles (five solo)...10/10 vs. Cleveland: Led the team with eight total tackles (five solo)...also was credited two quarterback hurries/pressures...played 59 defensive snaps... 10/17 at Dallas: Had another big game ... was named the AFC Defensive Player of the Week for his performance...joined Ben Roethlisberger (Offensive Player) as Steelers become first team since 1994 to have both an AFC offensive and defensive player of the week at the same time...forced the fumble that was recovered by Kimo von Delhoffen and returned 21 yards to set up the Steelers' game-winning TD,..registered two sacks for 16 yards and forced three fumbles...led the team with nine total tackles (five solo)...logged all 63 defensive plays...10/31 vs. New England: Finished with six total tackles (five solo)...played all 55 defensive snaps...11/17 vs. Philadelphia: Collected his second interception of the season and returned it 41 yards, his longest interception return as a Steeler and the second longest of his career...finished with six total tackles (four solo)...logged all 38 defensive plays...11/14 at Cleveland: Had another strong performance, forcing his fourth fumble of the season on a crunching tackle of Browns' running back Lee Suggs... led the team with eight total tackles (three solo)...also was credited with one pass defense...played all 51 defensive snaps...11/21 at Cincinnati: Scored the first touchdown of his career on a 14-yard interception return, his third interception of the season...registered four solo tackles...also was credited with a quarterback hurry/pressure and two passes defensed...played all 46 defensive snaps...11/28 vs. Washington: Finished with eight tackles (five solo)...also had one quarterback hurry/pressure...played all 56 defensive snaps...12/5 at Jacksonville: Led the team with 14 total tackles (12 solo), his first double-digit total of the season...also was credited with one pass defense... played all 66 defensive snaps...12/12 vs. N.Y. Jets: Led the team for the second consecutive week in tackles with 11 total (six solo), his second straight doubledigit tackling performance...also collected his fourth interception of the season and returned it 22 yards...also had one pass defense...12/18 at N.Y. Giants: Finished with four total tackles (three solo)...played all 48 defensive snaps...12/26 vs. Baltimore: Registered 10 total tackles (nine solo)...also was credited with one pass defense...played all 54 defensive snaps...1/2 at Buffalo: Recorded one solo tackle in his limited action...played just 12 defensive snaps...AFC Divisional

ріттявикон Steelers

JAMES FARRIDR

Playoff Game 1/15 vs. N.Y. Jets: Finished with nine total tackles (four solo)...AFC Championship Game 1/23 vs. New England: Led the team with 10 total tackles (five solo).

2003 [16-16]: Led the team in tackles with 127 total stops, including a team-high 106 solo tackles...also was credited with one interception, seven passes defensed, a forced and recovered fumble, and five special teams stops...9/7 vs. Baltimore: Had a huge game, registering 11 total tackles (nine solo)...also had one pass defense...9/14 at Kansas City: Recorded his first interception as a Steeler that led to a Steelers' TD in the first quarter, returned it nine yards, finished with four solo tackles...also was credited with one solo special teams tackle...9/21 at Cincinnati: Led the team with six total tackles (five solo) ... also had one special teams solo tackle...logged 44 defensive snaps...9/28 vs. Tennessee: Played 32 defensive snaps...recorded six solo tackles... 10/5 vs. Cleveland: Played 52 defensive snaps...recorded eight tackles (seven solo)...10/12 at Denver: Led the team with nine total tackles [eight solo]...was credited with a caused fumble (recovered by Mike Logan) and a quarterback hurru/pressure...logged 47 defensive snaps...10/26 vs. St. Louis: Led the team for the second consecutive week with 12 total tackles (10 solo)...also had one pass defense...played 79 defensive snaps...11/9 vs. Arizona: Finished with six total tackles (five solo)... also was credited with a quarterback hurry/pressure and two passes defensed...11/17 at San Francisco: Led the team with 11 total tackles (nine solo)...11/23 at Cleveland: Led the team in tackles and also recovering a fumble...finished with 14 total tackles [10 solo)...also had two tackles for loss of one yard and one quarterback hurry/pressure...logged all 77 defensive snaps...12/28 at Baltimore: Led the team with nine total tackles (six solo)...also was credited with one special teams assist, logged all 63 defensive plays.

[14-14/2-1]: Finished fifth on the team with 81 total tackles, including 63 solo tackles, which ranked third on the team...also had three passes defensed and one fumble recovery...registered four solo stops on special teams...9/9 at New England: Made his Steelers' debut as a starting inside linebacker in season-opener...logged 48 defensive plays...finished with eight total tackles [seven solo]...also had one quarterback hit/pressure and a pass defense...9/29 vs. Cleveland: Finished the game with eight total tackles [seven solo]...10/6 at New Orleans: Played 43 defensive snaps...finished with seven total tackles [four solo]... also had one pass defense and two solo special teams

tackles...10/13 at Cincinnati: Logged 28 defensive plays...finished with four total tackles (three solo), two for losses totaling five yards... 10/21 vs. Indianapolis: Tied Aaron Smith for team lead with nine total tackles [eight solo]...logged 39 defensive plays...10/27 at Baltimore: Finished with nine total tackles (six solo)... also was credited with one pass defense...11/10 vs. Atlanta: Blocked the potential game-winning 56yard field goal attempt by Jay Feely...finished with five total tackles (four solo) ... also recovered a fumble forced by Dewayne Washington...logged 50 defensive plays...11/17 at Tennessee: Played 37 defensive snaps before suffering a knee injuru...was credited with eight total tackles (six solo)...12/1 at Jacksonville: Returned to the starting lineup after missing one game with his knee injury...finished with six total tackles (five solo)...played 28 defensive snaps...12/8 vs. Houston: Had one of his most productive days as a Steeler, registering five solo tackles was credited with 4.5 tackles for losses totaling six yards...played 36 defensive snaps...12/15 vs. Carolina: Finished with three tackles...played 34 defensive snaps...12/23 at Tampa Bay: Recorded one assist before leaving the game with a shoulder injury... 12/29 at Baltimore: Was deactivated in the regular season-finale to rest his ailing sternum...AFC Wild Card Game 1/5 vs. Cleveland: Finished with three solo tackles...also was credited with a sack for five yards...AFC Divisional Playoff 1/11 at Tennessee: Finished with 10 total tackles [seven solo]...also was credited with two passes defensed.

2001 [16-16]: Finished the season with 175 total tackles (116 solo) started all 16 games for the first time in his career...also was credited with one sack for eight yards, nine pass defenses and three forced fumbles...also had two interceptions which he returned for 84 yards...9/9 vs. Indianapolis: Had 10 tackles [eight solo] in the season-opener...9/23 at New England: Produced perhaps his finest day as a Jet when he tied Victor Green for the team lead in tackles [13]... added a tackle for a loss and recorded his second career interception...picked off a Drew Bledsoe pass intended for WR Charles Johnson in the Jets' end zone on a third-and-seven from the Jets' eight-yard line in the fourth guarter and with the Jets leading, 10-3 ... returned the ball from three yards deep in the end zone out to the NYJ 44-yard line... 10/1 vs. San Francisco: Had a team-high 13 tackles and forced a fumble at the beginning of the third quarter when he stripped TE Eric Johnson of the ball at the 49ers' 41 that was recovered by Jets DT Tom Barndt...10/7 at Buffalo: Registered a team-high 16 tackles and two forced fumbles...the

JAMES FARRIOR

first forced fumble occurred in the third quarter when he tackled FB Larry Centers after a one-uard gain and the ball was picked up by Mo Lewis and returned 15 yards for a TD...also stripped RB Travis Henry of the ball at the Jets' 41 in the third quarter that was recovered by Buffalo... 10/14 vs. Miami: Had 12 tackles and was instrumental in keeping RB Lamar Smith in check, holding him to 54 yards on 22 carries [2,3 avg.]...10/21 vs. St. Louis: Collected 10 tackles...11/4 at New Orleans: Was strong in all facets of the game, registering six tackles and a key third-down sack in the fourth quarter on a blitz...added another hit on the quarterback...was instrumental in the defense surrendering only 58 yards rushing on 19 carries to RB Ricky Williams...11/11 vs. Kansas City: Had a team-high 12 tackles (10 solo)...also was credited with one OB pressure...11/18 at Miami: Had 12 tackles and was a key member of a defense that created five takeaways and shut out the Dolphins in Miami for the first time since 1970...also credited with one pass defense...12/2 vs. New England: Registered 10 tackles and helped the Jets limit the Patriots to 264 yards of offense...12/9 at Pittsburgh: Had 10 tackles and two pass defenses, the second highest on the team... 12/16 vs. Cincinnati: Led the team in tackles with 13 stops (eight solo) and made a huge play late in the fourth quarter with the Jets holding onto a 15-14 lead when he intercepted a Jon Kitna pass intended for WR Peter Warrick at the Jets 48 and returned it 37 yards...12/23 at Indianapolis: Was active in all phases of the game...tied for second on the team in tackles with fellow LB Mo Lewis (nine) and also registered one pass defense...12/30 vs. Buffalo: Had 11 tackles (eight solo)...1/6 at Oakland: Had a team-high 10 solo tackles (11 total).

2000 [16-5]: Played in all 16 games, making five starts at ROLB, platooning with Roman Phifer...credited with 56 tackles (fifth on the team), five passes defensed, one forced fumble, one interception and one sack...9/11 vs. New England: Started and played one of his best games in a Jets uniform, registering five tackles and sacking Drew Bledsoe for a six-yard loss... 11/5 vs. Denver: Started at ROLB and his nine tackles were second most on the team...recorded his first-career interception on a pass intended for TE Dwayne Carswell that he dove to catch...11/12 at Indianapolis: Was second on the team in tackles with seven solo stops and forced a Jim Finn fumble at the Jets' goal-line in the first half...11/19 at Miami: Helped the Jets limit the Dolphins to 200 yards of total offense [117 passing and 83 rushing)...made a big play when he tackled RB Lamar Smith for a six-yard loss on a third-and-one in the first quarter...11/26 vs. Chicago: Had four tackles on the afternoon as a starter...helped the defense limit the Bears to 233 yards of total offense.

(16-4): Played in all 16 games, making four starts while splitting time at the ROLB spot...registered 38 tackles, two sacks, two passes defensed and one forced fumble...also had seven special teams tackles and played on numerous special teams units...started the first three games of the season at ROLB. 9/26 vs. Washington: Had three tackles, one pass defense and one special teams...10/3 at Denver: Split time at ROLB and chipped in with two special teams stops...11/7 vs. Arizona: Recorded his first sack of the season, dropping Dave Brown for an eight-yard loss which came on the Cardinals' last possession of game and deep in their own territory...added two solo tackles and a forced fumble... 12/12 vs. Miami: Had a seasonhigh five tackles and sacked Dan Marino for a nine-yard loss...12/19 at Dallas: Started at ROLB in the team's 22-21 win over the Cowboys and had four solo tackles...1/2 vs. Seattle: Had two tackles and generated pressure on Jon Kitna throughout the day in the team's 19-9 win over the Seahawks in the season finale.

[12-2/2-0]: Played in 12 games with two starts and registered 27 tackles and a fumble recoveru...9/6 at San Francisco: Had six solo tackles and one pass defense in the opener...midway through the third quarter suffered a sprained right knee and did not return to action...was inactive for next four games...10/19 at New England: Returned to the starting lineup...11/8 vs. Buffalo: Had two solo tackles and even saw some time at SS in the dime package...11/15 at Indianapolis: Saw the most extensive action since his injury when he had four tackles...12/6 vs. Seattle: Had one fumble recovery and played on special teams...AFC Divisional Game 1/10 vs. Jacksonville: Had one special teams tackles...AFC Championship Game 1/17 at Denver: Posted two tackles, one sack and two special teams tackles.

(16-15): Was the eighth player selected overall in the 1997 draft (first LB)...Jets traded their first-round pick (first overall) to St. Louis for its first (sixth overall), third, fourth and seventh-round picks... Jets then traded the No. 6 overall pick to Tampa Bay and obtained its first-round pick [No. 8 overall) and its fourth-round pick...enjoyed a steady, productive rookie campaign in the team's 3-4 defense...racked up 71 tackles, 1.5 sacks, one forced fumble and one pass defense...9/7 vs. Buffalo: Made his starting debut at ROLB (weak-side) in the Jets' 3-4 defense and had three tackles [two solo]...also tackled Buf-

JAMES FARRIOR

falo P Chris Mohr for a nine-yard loss when he muffed the snap...9/14 at New England: Led the team with 10 tackles....11/2 vs. Baltimore: Had a big day...had eight tackles (five solo) and helped to keep RB Bam Morris in check...sliced through blocks and hauled down Morris on a crucial third-and-one situation for a two-yard loss....11/23 vs. Minnesota: Teamed with DB Corwin Brown to force his first career fumble and registered six solo tackles...12/14 vs. Tampa Bay: Was a big factor in all aspects of the defense...had four tackles (one solo) and teamed up with fellow LB Mo Lewis to sack Trent Dilfer.

COLLEGE Was a three-year starter and fouryear letterman for the Cavaliers...
ranked third on Virginia's all-time tackle chart with
381 stops at the time of his departure. 1996: Earned
All-Atlantic Coast Conference first-team honors as a
senior while registering 107 tackles, 13 tackles for a
loss, seven passes defensed, 6.5 sacks. 1995: As a
junior he earned all-ACC second-team honors after he
started every game at LOLB and led the team in tackles
[122 stops]...also had half sack, nine passes defensed
and an interception. 1994: Earned all-ACC honorable
mention as a sophomore when he started every game
at LOLB and finished second on the team in tackles

[100], one sack, a blocked punt, four interceptions and six passes defensed. 1993: Appreared in 10 games as a freshman and had 52 tackles, placing him seventh on the team, despite not starting any games...earned ACC Newcomer of the Week honors when he came off the bench to register 18 tackles vs. Ohio...had seven tackles and a fumble recovery vs. Boston College in the Carquest Bowl...majored in psychology.

Was a Parade All-America selection and named Virginia's Group AA Co-Offensive Player of the Year as senior at Matoaca H.S. in his hometown and birthplace of Ettrick, Va....also selected first-team All-Conference at both FB and LB...also earned All-Metro and All-State honors...was The Richmond Times-Dispatch's co-Player of the Year after posting 78 tackles, 11 sacks, five blocked kicks, four forced fumbles and two interceptions...rushed the ball 105 times for 1,006 [9.6 avg.] and 22 TD...had 19 receptions for 340 yards (17.9 avg.) and four TDs receiving as a senior fullback...earned All-Metro, district and region honors as a junior...lettered three times in football, track and basketball...nicknamed "Potsie" by his parents, Rebecca and James Farrior, because he had a pot-belly as a child and because of the popularity of the sit-com "Happy Days"...Full name: James Farrior.

Date	Opponent	T	AT	TOT	Sack/YDS	INT	PD	FF	FR
9/11	TENNESSEE	5	1	6	0.0/0	0/0	0	1	0
9/18	at Houston	7	A	11	0.0/0	0/0	0	0	0
3/25	NEW ENGLAND	8	5	13	1.0/11	0/0	0	D	0
10/10	at San Diego	7	2	9	0.0/0	0/0	0	0	0
10/16	JACKSONVILLE	5	4	9	0.0/0	0/0	1	D	0
10/23	at Cincinnati	7	0	7	0.0/0	0/0	0	D	0
10/31	BALTIMORE	B	1	9	0.0/0	0/0	0	0	0
1/6	at Green Bay	4	0	4	0,0/0	0/0	0	1	0
11/13	CLEVELAND				INACTIVE				
11/20	at Baltimore				INACTIVE				
11/28	at Indianapolis	6	1	7	0.0/0	0/0	0	0	0
12/4	CINCINNATI	7	0	7	0,0/0	0/0	0	0	0
12/11	CHICAGO	7	4	11	0,0/0	0/0	1	0	0
12/18	at Minnesota	5	2	7	0,0/0	0/0	0	0	0
12/24	at Cleveland	4	1	5	0,0/0	0/0	0	0	1
1/1	DETROIT	4	4	В	1,0/9	0/0	1	1	0
SEASO	IN TOTALS	84	29	113	2.0/20	0/0	3	3	1
POST	SEASON								
1/8	at Cincinnati	3	1	4	0.0/0	1/22	1	.0	0
1/15	at Indianapolis	8	2	10	2.5/22	0/0	0.	.0	0
1/22	at Denver	5	0	2	0.0/0	0/0	1	.0	0
2/5	SEATTLE	4	2	6	0.0/0	0/0	1	D	0
POSTS	EASON TOTALS	17	5	22	2.5/22	1/22	3	0	0
Farr	ior's 2004 Game	-by-Game	Statistics						
Date	Opponent	T	AT	TOT	Sack/YDS	INT	PD	FF	FR
9/12	OAKLAND	5	2	7	0.0/0	1/36	1	0	0
9/19	at Baltimore	6	5	8	0.0/0	0/0	0	0	0
9/26	at Miami	4	3	7	0.0/0	0/0	1	0	2
10/3	CINCINNATI	5	3	8	0.0/0	0/0	0	0	1



JAMES FARRIOR

	r's 2004 Game								
	Opponent	Ţ	AT	TOT	Sack/YDS	INT	PD	FF	F
	CLEVELAND	5	3	8	0.0/0	0/0	0	0	
	nt Dallas NEW ENGLAND	5	4	9	2.0/16	0/0	0	3	
	PHILADELPHIA	4	1 2	6	1.0/6	0/0 1/41	0	0	
	at Cleveland	3	5	8	0.0/0	0/0	1	1	
	at Cincinnati	4	0	4	0.0/0	1/24t	2	0	
	WASHINGTON	5	3	8	0.0/0	0/0	0	0	
	at Jacksonville	12	2	14	0.0/0	0/0	1	0	
2/12 N	N.Y. JETS	6	5	11	0.0/0	1/22	1	0	
2/18 a	at N.Y. Jets	3	1	4	0.0/0	0/0	0	0	
2/26 E	BALTIMORE	9	1	10	0.0/0	0/0	1	0	
/2 a	at Buffalo	1	0	1	0.0/0	0/0	0	0	
EASON	TOTALS	82	37	119	3.0/22	4/123	8	4	
OSTSE									
	V. Y. JETS	4	5	9	0.0/0	0/0	0	0	
	NEW ENGLAND	5	5	10	0.0/0	0/0	0	0	
	SON TOTALS	9	10	19	0.0/0	0/0	0	0	
Farrio	r's 2003 Game	-by-Game S	Statistics						
ate C	Opponent	T	AT	TOT	Sack/YDS	INT	PD	FF	F
/7 E	BALTIMORE	9	2	11	0.0/0	0/0	1	0	
	at Kansas City	4	0	4	0.0/0	1/9	0	0	
	at Cincinnati	5	1	6	0.0/0	0/0	0	0	
	ENNESSEE	6	0	6	0.0/0	0/0	0	0	
	CLEVELAND	7	1	8	0.0/0	0/0	0	0	
	at Denver	8	1	9	0.0/0	0/0	0	1	
	ST. LOUIS	10	2	12	0.0/0	0/0	1	0	
	at Seattle	3	1	4	0.0/0	0/0	0	0	
	ARIZONA	5	1	6	0.0/0	0/0	2	0	
	at San Francisco	9	2	11 14	0.0/0	0/0	0	0	
	at Cleveland CINCINNATI	10	4 2	6	0.0/0	0/0	1	0	
	DAKLAND	6	0	6	0.0/0	0/0	2	0	
	at N.Y. Jets	6	1	7	0.0/0	0/0	0	0	
	SAN DIEGO	8	0	8	0.0/0	0/0	0	0	
	at Baltimore	6	3	9	0.0/0	0/0	0	0	
EASON		106	21	127	0.0/0	1/9	7	1	
Farrio	r's 2002 Game	-hu-Game	Statistics						
_		-		TOT	Saak/VDS	INT	DD.	FF	F
	Opponent of New England	7	AT 2	TOT 9	Sack/YDS 0.0/0	INT O/O	PD 1	FF 0	,
7	at New England Dakland	5	0	5	0.0/0	0/0	0	0	
52.00	Seveland	7	1	8	0.0/0	0/0	0	0	
	at New Orleans	4	3	7	0.0/0	0/0	1	0	
	at Cincinnati	3	1	4	0.0/0	0/0	0	0	
	NDIANAPOLIS	8	1	9	0.0/0	0/0	0	0	
	at Baltimore	6	3	9	0.0/0	0/0	1	0	
1/3 a	at Cleveland	2	0	2	0.0/0	0/0	0	0	
1/10 A	TLANTA	4	1	5	0.0/0	0/0	0	0	
	at Tennessee	6	2	8	0.0/0	0/0	0	.0	
	CINCINNATI				INACTIVE	-			
	at Jacksonville	5	1	6	0.0/0	0/0	0	0	
	HOUSTON	5	0	5	0.0/0	0/0	0	0	
	CAROLINA	1	2	3	0.0/0	0/0	0	.0	
	at Tampa Bay	0	1	1	0.0/0	0/0	0	0	
	BALTIMORE	CO	40	04	INACTIVE	0/0	2	0	
EASON		63	18	81	0.0/0	0/0	3	0	
-	CASUN								_
OSTS	TEVEL AND	2	0	2	1 0/5				
/5 0	CLEVELAND at Tennessee	3 7	0	3 10	1.0/5	0/0	0	0	

JAMES FARRIOR

	ior's 2001 Game	The second second							
Date	Opponent	T	AT	TOT	Sack/YDS	INT	PD	FF	F
9/9	INDIANAPOLIS	8	2	10	0.0/0	0/0	0	0	10
9/23	at New England	11	2	13	0.0/0	1/47	0	0	
0/1	SAN FRANCISCO	8	5	13	0,0/0	0/0	0	1	
0/7	at Buffalo	12	4	16	0.0/0	0/0	1	2	
	MIAMI	5	7	12	0.0/0	0/0	3	0	
	ST. LOUIS	6	4	10	0.0/0	0/0	0	0	
	at Carolina	7	0	7	0.0/0	0/0	0	0	
1/4	at New Orleans	4	S	12	1.0/8	0/0	0	0	
	KANSAS CITY	10	2		0.0/0	0/0	0	0	
2/2	at Miami NEW ENGLAND	6	6	12	0.0/0	0/0	0	0	
2/9	at Pittsburgh	6	4	10	0.0/0	0/0	2	0	
	CINCINNATI	8	5	13	0.0/0	1/37	1	0	
12/23		3	6	9	0.0/0	0/0	1	0	
	BUFFALO	8	3	11	0.0/0	0/0	0	0	
1/6	at Oakland	10	1	11	0.0/0	0/0	0	0	
	N TOTALS	116	59	175	1.0/8	2/84	9	3	
-	1,000,000	502							
_	ior's 2000 Game								
Date	Opponent	T	AT	TOT	Sack/YDS	INT	PD	FF	F
3/3	at Green Bay	3	0	3	0.0/0	0/0	0	0	
9/11	NEW ENGLAND	4	1	5	1.0/6	0/0	0	0	
9/17	BUFFALO	4	0	4	0.0/0	0/0	1	0	
3/24	at Tampa Bay	4	3	7	0.0/0	0/0	0	0	
10/8	PITTSBURGH	1	1	2	0.0/0	0/0	0	0	
	at New England	2	0	2	0.0/0	0/0	0	0	
77	MIAMI	2	0	2	0.0/0	0/0	1	0	
10/29		7	2	6	0.0/0	0/0	0	0	
11/5	DENVER			7	0.0/0	0/0	1		
	at Indianapolis	7 2	0	2	0.0/0	0/0	0	0	
	at Miami CHICAGO	3	1	4	0.0/0	0/0	0	0	
12/3	INDIANAPOLIS	0	0	0	0.0/0	0/0	1	0	
	at Oakland	2	0	2	0.0/0	0/0	0	0	
	DETROIT	0	0	0	0.0/0	0/0	0	0	
	at Baltimore	1	0	1	0.0/0	0/0	0	0	
	N TOTALS	46	10	56	1.0/6	1/0	5	1	
Farr	ior's 1999 Game	hu-Game	Statistics						
_	- Contraction		A FIRST TOTAL	***					
Date	Opponent	Ţ	AT	TOT	Sack/YDS	INT	PD	FF	F
9/12	NEW ENGLAND	2	1	3	0.0/0	0/0	0	0	
9/19	at Buffalo	0	1	1 3	0.0/0	0/0	0	0	
9/26	WASHINGTON at Denver	1	0	1	0.0/0	0/0	0	0	
10/11		3	0	3	0.0/0	0/0	0	0	
	INDIANAPOLIS	0	0	0	0.0/0	0/0	1	0	
	at Oakland	2	1	3	0.0/0	0/0	0	0	
11/7	ARIZONA	2	0	2	1.0/8	0/0	0	1	
	at New England	4	0	4	0.0/0	0/0	0	0	
	BUFFALO	0	0	0	0.0/0	0/0	0	0	
11/28		0	1	1	0.0/0	0/0	0	0	
12/5	at N. Y. Giants	3	1	4	0.0/0	0/0	0	0	
	MIAMI	4	1	5	1.0/9	0/0	0	0	
	at Dallas	4	0	4	0.0/0	0/0	0	0	
12/27	at Miami	2	0	2	0.0/0	0/0	0	0	
1/2	SEATTLE	0	2	2	0.0/0	0/0	0	0	
SEASO	IN TOTALS	30	8	38	2.0/17	0/0	2	1	
Farr	ior's 1998 Game	-by-Game	Statistics						
Date	Opponent	T	AT	TOT	Sack/YDS	INT	PD	FF	F
9/6	at San Francisco	6	0	6	0.0/0	0/0	1	0	
9/13	BALTIMORE	-	9		INACTIVE	aro		0	
3/20	INDIANAPOLIS				INACTIVE				



JAMES FARRIOR

		e e i i		ime Sta	-	-	_		-	700			
Date	Opponent		Т		AT		TOT	Sack/Y		INT	PD	FF	F
	at St. Louis							INACTI					
	at New Engl	and	0		2		2		0/0	0/0	0	0	
	ATLANTA		1		1		2		0/0	0/0	0	0	1
11/1	at Kansas C	ity	0		1		1		0/0	0/0	0	0	
11/8	BUFFALO		2		0		2		0/0	0/0	0	0	
11/15	at Indianapi	olis	3		1		4		0/0	0/0	0	0	
	at Tennesse	е	1		0		1		0/0	0/0	0	0	
	CAROLINA		1		1		2		0/0	0/0	0	0	
12/6	SEATTLE		0		0		0	0.0	0/0	0/0	0	0	
12/13	at Miami		1		1		2	0.0	0/0	0/0	0	0	
12/19	at Buffalo		.0		2		2	0.0	0/0	0/0	0	0	
12/27	NEW ENGLA	ND	2		1		3	0.0	0/0	0/0	0	0	
SEASO	N TOTALS		17		10		27	0.0	0/0	0/0	0	0	
POST	SEASON												
1/10	JACKSONVII	LE	0		0		0	0.0	0/0	0/0	0	0	
1/17	at Denver		2		0		2	1.0	0/8	0/0	0	0	
POSTS	EASON TOTAL	S	2		0		2	1.0		0/0	0	0	
Farr	ior's 1997	Cam	o-bu-Ge	mo Sta	ictics								
_	_	er-III					229	The state of	100	-			
Date	Opponent		T		AT		TOT	Sack/Y		INT	PD	FF	F
8/31	at Seattle		3		0		3		0/0	0/0	0	0	
9/7	BUFFALO		2		1		3	0.0		0/0	0	0	
9/14	at New Engl	and	7		3		10	0.0	0/0	0/0	0	0	
9/21	DAKLAND		2		1		3	1.0	0/6	0/0	1	0	
9/28	at Cincinnat		2		0		5	0.0	0/0	0/0	0	0	
10/5	at Indianapi	olis	2		1		3	0.0	0/0	0/0	0	0	
10/12	MIAMI		3		2		5	0.0	0/0	0/0	0	0	
10/19	NEW ENGLA	ND.	1		2		3	0.0	0/0	0/0	0	0	
11/2	BALTIMORE		5		3		8	0.0	0/0	0/0	0	0	1
11/9	at Miami		3		0		3	0.0	0/0	0/0	0	0	1
11/16	at Chicago		6		1		7	0.0	0/0	0/0	0	0	1
11/23	MINNESOTA		6		0		6	0.0	0/0	0/0	0	1	()
11/30	at Buffalo		4		0		4	0.0	0/0	0/0	0	0	0
12/7	INDIANAPOL	IS	2		1		3	0.0	0/0	0/0	0	0	- 1
12/14	TAMPA BAY		1		3		4	0.5	5/4	0/0	0	0	1
	at Detroit		4		0		4	0.0		0/0	0	0	
SEASO	N TOTALS		53		18		71	1.5/	10	0/0	1	1	1
Fare	ior's Caree	r Ctn	tictics								-		
	A STATE OF THE PARTY OF THE PAR	Jua	Market Contract					-		10.10		144	
Year	Team		GP	G		Solo		Ast	Tot	Sp T	Sacks	FF	F
1997	N.Y. Jets		16	1		53		18	71	6	1.5	1)
1998	N.Y. Jets		12		2	17		10	27	1	0.0	0	
1999	N.Y. Jets		16		4	30		8	38	7	2.0	1	
2000	N.Y. Jets		16		5	46		10	56	2	1.0	1	
2001	N.Y. Jets		16	1		116		59	175	5	1.0	3	
2002	Pittsburgh		14	1		63		18	81	4	0.0	0	
2003	Pittsburgh		16	1		106		21	127	5	0.0	1	
2004	Pittsburgh		16	1		82		37	119	0	4.0	5	
2005	Pittsburgh		14	1		84		29	113	0	2.0	3	
NFL To			136	10		597		210	807	30	10.5	15	
	rs Totals		60	6		335		105	440	9	5.0	9	
	nal statistic	s: Ford	ed a fuml	ole on spe	cial tea	ms in 19	197.						
	CEPTIONS				2.4								
Year	Team	No	Yds	Avg	LG	TD	PD						
1997	N.Y. Jets	0	0	0.0	-	0	1						
1998	N.Y. Jets	0	0	0.0	-	0	0						
1999	N.Y. Jets	0	0	0.0	-	0	2						
2000	N.Y. Jets	1	0	0.0	0	0	5						
	N.Y. Jets	5	84	42.0	47	0	9						
2001				0.0		0	3						
2001	Pittsburgh	0	0	0.0	_								
2001		0	9	9.0	9	0	7 8						

JAMES FARRIOR

Year	Team	No	Yds	Avg	LG	TD	PD						
2005	Pittsburgh	0	0	0.0	-	0	3						
NFL To	tals	8	206	25.8	47	1	38						
Steele	rs Totals	5	122	24.4	41	1	21						
POST	SEASON												
TACK	LES									75			
Year	Team		GP	G	S	Solo		Ast	Tot	SpT	Sacks	FF	FR
1998	N.Y. Jets		2		0	2		0	2	3	1.0	0	0
2002	Pittsburgh		2		1	10		3	13	0	1.0	0	0
2004	Pittsburgh		2		2	9		10	19	0	0.0	D	0
2005	Pittsburgh		4	1.0	4	17		5	22	0	2.5	0	0
NFL To	tals		10		7	38		18	56	3	4.5	0	0
707217	rs Totals		В		7	36		18	54	0	3.5	0	0
Year	Team	No	Yds	Avg	LG	TD	PD						
1998	N.Y. Jets	0	0	0.0	-	0	0						
2002	Pittsburgh	0	0	0.0	-	0	2						
2004	Pittsburgh	0	0	0.0	-	0	0						
2005	Pittsburgh	1	22	22.0	22	0	3						
NFL To	tals	1	22	22.0	22	0	5						
Steele	rs Totals	1	22	22.0	22	0	5						
				-	-	-	-						





Larry **Foote**

LINEBACKER

HEIGHT 6-1 • WEIGHT 239 • COLLEGE Michigan • BIRTHDATE June 12, 1980
BIRTHPLACE Detroit, MI • HOW ACQUIRED D4-'02 (#128) • NFL EXPERIENCE 5th Year

PRO [62-35/8-6]: Has started the past two seasons at inside linebacker...led the team in tackles in both the 2005 regular season [123] and postseason [24].

2005 [16-16/4-4]: Posted a team-best 123 tackles (96 solo) in the regular season, which were a career high...added three sacks, 12 tackles-for-loss and one fumble recovery...had two special teams tackles...tied for the team lead with 24 postseason tackles...9/11 vs. Tennessee: Played 48 snaps at inside linebacker...recorded three solo tackles...9/18 at Houston: Started and played 30 defensive snaps... recorded five tackles [four solo] ... 9/25 vs. New England: Logged 60 snaps and recorded 10 total tackles [eight solo]...also recorded a quarterback hurry/pressure and recovered a fumble...10/10 at San Diego: Started and recorded six tackles (five solo)...played 50 snaps... 10/16 vs. Jacksonville: Was all over the field, setting new career highs in tackles [13] and solo tackles (10)...logged 57 plays...10/23 at Cincinnati: Made his 22nd consecutive start at RILB...logged 46 snaps and recorded seven tackles (six solo) and one

tackle for a loss...10/31 vs. Baltimore: Started at RILB...played 61 snaps finished with nine tackles (seven solo) and a tackle for a loss...11/6 at Green Bay: Recorded a team-high 10 solo tackles (12 total) while logging 53 defensive plays...11/13 vs. Cleveland: Led the team with 10 tackles (seven solo) while logging 55 plays...11/20 at Baltimore: Recorded nine tackles (seven solo) and one tackle for a loss while logging 81 snaps...also had one sack for a loss of eight yards and one quarterback hurry/pressure...11/28 at Indianapolis: Started at inside linebacker and recorded two solo tackles...12/4 vs. Cincinnati: Logged 55 plays at RILB ... recorded seven tackles (four solo) and a quarterback hurry/pressure...12/11 vs. Chicago: Recorded 10 tackles (seven solo) on 36 snaps...also had two special teams tackles...12/18 at Minnesota: Recorded a team-high eight tackles (six solo) on 32 snaps...had one sack for a loss of eight yards, five tackles for a loss and two quarterback hurries/pressures... teamed with Joey Porter to tackle Michael Bennett in the end zone for a safety...12/24 at Cleveland: Had team highs in solo tackles (7) and total tackles (8) ... had one sack for four yards and one pass defense in

REVIEW



LARRY FOOTE

51 plays...1/1 vs. Detroit: Recorded three solo tackles and defended one pass...also had a quarterback
hurry/pressure while logging 44 snaps...AFC Wild
Card Game 1/8 at Cincinnati: Started at RILB and
tied for the team lead with seven tackles (four solo)...
recorded one-half sack...AFC Divisional Game 1/15
at Indianapolis: Recorded five tackles (three solo)...
AFC Championship Game 1/22 at Denver: Led
team with seven tackles (five solo) while adding one
interception and one defensed pass...interception was
the first of his career during the postseason...Super
Bowl XL 2/5 vs. Seattle: Started at RILB and recorded
five tackles (four solo).

2004 [16-16/2-2]: Played well for the Steelers in 2004 in his first season as a starter...9/12 vs. Oakland: Made his fifth career start in week one and his first start since his rookie season for the injured Kendrell Bell...performed superbly...led the team with nine total tackles (eight solo), including three tackles for losses, totaling nine yards...logged 49 defensive plays...9/19 at Baltimore: Started his second straight game... registered seven total tackles (five solo)...played all 64 plays...9/26 at Miami: Started his third straight game...finished with six total tackles (four solo)... played 54 defensive snaps... 10/3 vs. Cincinnati: Had another strong performance in his fourth start... led the team with nine tackles...tied Chris Hope for team honors with nine total tackles (seven solo)...also recorded his first sack of the season for eight yards... played 55 defensive snaps...10/10 vs. Cleveland: Finished with three total tackles (two solo)...logged 42 defensive plays... 10/17 at Dallas: Finished with five total tackles (one solo)...was credited with one special teams assist...played 46 defensive snaps...10/31 vs. New England: Registered two total tackles (one solo]...logged 35 defensive plays...11/7 vs. Philadelphia: Had a big sack against Donovan McNabb early in the game in the first quarter...finished with one solo tackle...played 10 defensive snaps...11/14 at Cleveland: Registered three total tackles...also was credited with two quarterback hurries/pressures... played 19 defensive snaps...11/21 at Cincinnati: Finished with two tackles (one solo)...was credited with three guarterback hurries/pressures...played 31 defensive snaps...11/28 vs. Washington: Recorded four total tackles [three solo]...also was credited one quarterback hurry/pressure...logged 43 defensive plays...12/5 at Jacksonville: Finished with seven total tackles (three solo)..also was credited with two quarterback hurries/pressures...played 62 defensive snaps...12/12 vs. N.Y. Jets: Registered three solo tackles...also was credited with two solo special teams tackles...12/18 at N.Y. Giants: Had a very productive day...finished with nine total tackles (seven solo), including one tackle for a loss of four yards...logged 43 defensive plays...12/26 vs. Baltimore: Registered four solo tackles...also was credited with one quarterback hurry/pressure...played 48 defensive snaps...1/2 at Buffalo: Recorded his first-career interception to set up one of the Steelers' five field goals...finished with four solo tackles...played 21 defensive snaps... AFC Divisional Playoff 1/15 vs. N.Y. Jets: Started the first postseason game of his career...finished with four total tackles, including three solo...AFC Championship Game 1/23 vs. New England: Finished with five total tackles (four solo) before leaving the game late in the fourth quarter with an ankle injury.

[16-0]: Finished with 12 special teams tackles (six solo)...9/7 vs. Baltimore: Played 15 defensive snaps...11/9 vs. Arizona: Made a key block on Antwaan Randle El's punt return for a TD...finished with two special teams tackles [one assist].

2002 [14-3/2-0]: Finished with 19 total tackles [16 solo)...also was credited with three special teams tackles and a special teams fumble recovery...9/9 at New England: Accumulated considerable playing time in season-opener in place of Kendrell Bell, who was lost early in the game after aggravating his ankle injury...logged 38 defensive plays...finished with three solo tackles...9/15 vs. Oakland: Made his first pro start at inside linebacker for the injured Bell...played 45 defensive snaps... finished with three total tackles (two solo)...9/29 vs. Cleveland: Earned a second start for the injured Bell... logged 37 defensive plays...finished with five total tackles (four solo)...10/6 at New Orleans: Started his third straight game for Bell...played 30 defensive snaps...was credited with four solo tackles...10/13 at Cincinnati: Made his third start at inside linebacker...logged 26 defensive plays...finished with two total tackles...10/27 at Baltimore: Saw all his playing time on special teams...11/10 vs. Atlanta: Registered one special teams tackle...12/15 vs. Carolina: Was credited with one special teams assist... 12/29 vs. Baltimore: Recovered a fumble on Chester Taylor's muffed kickoff that led to the Steelers eventual game-winning field goal... was credited with one solo special teams tackle...AFC Wild Card Game 1/5 vs. Cleveland: Saw limited action when Kendrell Bell aggravated his ankle injury near the end of the game...AFC Divisional Playoff 1/11 at Tennessee: Filled in admirably for injured Kendrell Bell... tied Lee Flowers for team honors with 11 total tackles [seven solo].

FOOTBALL STAFF

PITTSBURGH Steelers

LARRY FOOTE

COLLEGE Started 28-of-48 games he appeared in for the Wolverines...finished career with 212 tackles (145 solo), 11 sacks for minus-81 yards and 44 stops for losses of 155 yards... ranked fourth in school history in stops behind the line of scrimmage...intercepted three passes and deflected 18 others. 2001: Was a first-team All-American selection by Football News and a second-team selection by Football News as a senior...was a consensus All-Big Ten Conference first-team honoree and Defensive Player of the Year...received the Roger Zatkoff Award, given to the team's top linebacker. 2000: Was an All-Big Ten Conference first-team choice by the league's coaches as a junior...earned second-team honors from

the media...played in every game during his freshman and sophomore seasons...majored in physical education in the division of kinesiology.

PERSONAL Attended Pershing High School in Detroit, Mich...was a Prep-Star Magazine High School All-America selection... added All-State honors as a senior...rated as the No. 2 player on the Detroit Free Press "Fab 50" list...recorded 377 tackles with 39 sacks, 52 stops behind the line of scrimmage and scored 18 defensive touchdowns during his career...also caught 72 passes for 998 yards and 22 scores...competed as a strong safety, tight end and linebacker...is the son of Leslie Matthews and Larry Foote Sr...Full name: Lawrence Edward Foote Jr.

	Opponent	T	AT	TOT	Sack/YDS	INT	PD	FF	FR
Date 9/11	TENNESSEE	3		4	0.0/0	0/0	0	0	0
9/11		4	1	5		0/0		0	
9/18	at Houston	8	1	10	0.0/0	9.0	0	-	0
	NEW ENGLAND		5		0.0/0	0/0	0	0	1
10/10		5	1	6	0.0/0	0/0	0	0	0
	JACKSONVILLE	10	3	13	0.0/0	0/0	0	0	0
	at Cincinnati	6	1	7	0.0/0	0/0	0	0	0
	BALTIMORE	7	2	9	0.0/0	0/0	0	0	0
11/6	at Green Bay	10	S	12	0.0/0	0/0	0	0	0
7 13 17	CLEVELAND	7	3	10	0.0/0	0/0	0	0	0
	at Baltimore	7	2	9	1.0/8	0/0	0	0	0
11/28	at Indianapolis	2	0	2	0.0/0	0/0	0	0	0
12/4	CINCINNATI	4	3	7	0.0/0	0/0	0	0	0
12/11	CHICAGO	7	3	10	0.0/0	0/0	0	0	0
12/18	at Minnesota	6	2	8	1.0/8	0/0	0	0	0
12/24	at Cleveland	7	1	8	1.0/4	0/0	1	0	0
1/1	DETROIT	3	0	3	0.0/0	0/0	1	0	0
SEA50	N TOTALS	96	27	123	3.0/20	0/0	2	0	1
POST	SEASON								
1/8	at Cincinnati	4	3	7	0.5/4.5	0/0	0	0	0
1/15	at Indianapolis	3	2	5	0.0/0	0/0	0	0	.0
1/22	at Denver	5	2	7	0.0/0	1/15	1	0	0
22/5	SEATTLE	4	1	5	0.0/0	0/0	0	0	0
	EASON TOTALS	16	8	24	0.5/4.5	1/15	1	0	0
	10.7		-		7107.110		-		_
Foot	te's 2004 Game-	by-Game S	tatistics						
Date	Opponent	T	AT	TOT	Sack/YDS	INT	PD	re	FR
								FF	
9/12	DAKLAND	8	1	9	0.0/0	0/0	0	0	
	DAKLAND at Baltimore	8	1 2	9 7	0.0/0		7		0
9/19						0/0	0	0	0
9/19 9/26	at Baltimore	5	2	7	0.0/0	0/0	0	0	0
9/19 9/26 10/3	at Baltimore at Miami CINCINNATI	5 4	2	7	0.0/0 0.0/0	0/0 0/0 0/0	0 0	0 0 0	0 0 0
9/19 9/26 10/3 10/10	at Baltimore at Miami CINCINNATI CLEVELAND	5 4 7	5 5	7 6 9	0.0/0 0.0/0 1.0/8	0/0 0/0 0/0 0/0	0 0 0	0 0 0	0 0 0 0
9/19 9/26 10/3 10/10 10/17	at Baltimore at Miami CINCINNATI CLEVELAND	5 4 7 2	5 5	7 6 9 3 5	0.0/0 0.0/0 1.0/8 0.0/0 1.0/6	0/0 0/0 0/0 0/0 0/0	0 0 0 0 0 0	0 0 0 0	0 0 0 0
9/12 9/19 9/26 10/3 10/10 10/17 10/31 11/7	at Baltimore at Miami CINCINNATI CLEVELAND at Dallas	5 4 7 2	2 2 2 1 4	7 6 9 3	0.0/0 0.0/0 1.0/8 0.0/0 1.0/6 0.0/0	0/0 0/0 0/0 0/0 0/0 0/0	0 0 0 0 0	0 0 0 0 0 0 0 0	0 0 0 0 0 0
9/19 9/26 10/3 10/10 10/17 10/31 11/7	at Baltimore at Miami CINCINNATI CLEVELAND at Dallas NEW ENGLAND PHILADELPHIA	5 4 7 2 1 1	2 2 2 1 4 1	7 6 9 3 5 2	0.0/0 0.0/0 1.0/8 0.0/0 1.0/6 0.0/0 1.0/6	0/0 0/0 0/0 0/0 0/0 0/0 0/0 0/0	0 0 0 0 0 0 0 0 0 0 0 0 0 0 0 0 0 0 0 0	0 0 0 0 0 0 0 0 0 0 0	000000000000000000000000000000000000000
9/19 9/26 10/3 10/10 10/17 10/31 11/7 11/14	at Baitimore at Miami CINCINNATI CLEVELAND at Dallas NEW ENGLAND PHILADELPHIA at Cleveland	5 4 7 2 1 1 2	2 2 2 1 4 1 0	7 6 9 3 5 2 1	0.0/0 0.0/0 1.0/8 0.0/0 1.0/6 0.0/0 1.0/6 0.0/0	0/0 0/0 0/0 0/0 0/0 0/0 0/0 0/0 0/0	0 0 0 0 0 0 0 0 0 0 0 0 0 0 0 0 0 0 0 0	0 0 0 0 0 0 0 0 0 0 0 0 0 0 0 0 0 0 0 0	000000000000000000000000000000000000000
9/19 9/26 10/3 10/10 10/17 10/31 11/7 11/14 11/21	at Baltimore at Miami CINCINNATI CLEVELAND at Dallay NEW ENGLAND PHILADELPHIA at Cleveland at Cincinnati	5 4 7 2 1 1 2	2 2 2 1 4 1 0 1 1	7 6 9 3 5 2 1 3	0.0/0 0.0/0 1.0/8 0.0/0 1.0/6 0.0/0 1.0/6 0.0/0 0.0/0	0/0 0/0 0/0 0/0 0/0 0/0 0/0 0/0 0/0 0/0	0 0 0 0 0 0 0 0 0 0 0 0 0 0 0 0 0 0 0 0	0 0 0 0 0 0 0 0 0 0 0 0 0 0 0 0 0 0 0 0	000000000000000000000000000000000000000
9/19 9/26 10/3 10/10 10/17 10/31 11/7 11/14 11/21 11/28	at Baltimore at Miami CINCINNATI CLEVELAND at Dallas NEW ENGLAND PHILADELPHIA at Cleveland at Cincinnati WASHINGTON	5 4 7 2 1 1 1 2	2 2 2 1 4 1 0 1 1	7 6 9 3 5 2 1 3 2 4	0.0/0 0.0/0 1.0/8 0.0/0 1.0/6 0.0/0 1.0/6 0.0/0 0.0/0 0.0/0	0/0 0/0 0/0 0/0 0/0 0/0 0/0 0/0 0/0 0/0	0 0 0 0 0 0 0 0 0 0 0 0 0 0 0 0 0 0 0 0	0 0 0 0 0 0 0 0 0 0 0 0 0 0 0 0 0 0 0 0	0 0 0 0 0 0 0
9/19 9/26 10/3 10/10 10/17 10/31 11/7 11/14 11/21 11/28 12/5	at Baltimore at Miami CINCINNATI CLEVELAND at Dallas NEW ENGLAND PHILADELPHIA at Cleveland at Cincinnati WASHINGTON at Jacksonville	5 4 7 2 1 1 2 1 3 3	2 2 2 1 4 1 0 1 1 1 1 4	7 6 9 3 5 2 1 3 2 4	0.0/0 0.0/0 1.0/8 0.0/0 1.0/6 0.0/0 1.0/6 0.0/0 0.0/0 0.0/0	0/0 0/0 0/0 0/0 0/0 0/0 0/0 0/0 0/0 0/0	0 0 0 0 0 0 0 0 0 0 0 0 0 0 0 0 0 0 0 0	0 0 0 0 0 0 0 0 0 0 0 0 0 0 0 0 0 0 0 0	0 0 0 0 0 0 0 0
9/19 9/26 10/3 10/10 10/17 10/31 11/7 11/14 11/21 11/28 12/5 12/12	at Baltimore at Miami CINCINNATI CLEVELAND at Dallas NEW ENGLAND PHILADELPHIA at Cleveland at Cicveland at Cincinnati WASHINGTON at Jacksonville N.Y. JETS	5 4 7 2 1 1 2 1 3 3	2 2 2 1 4 1 0 1 1 1 1 4 0 0	7 6 9 3 5 2 1 3 2 4 7	0.0/0 0.0/0 1.0/8 0.0/0 1.0/6 0.0/0 1.0/6 0.0/0 0.0/0 0.0/0 0.0/0	0/0 0/0 0/0 0/0 0/0 0/0 0/0 0/0 0/0 0/0	0 0 0 0 0 0 0 0 0 0 0 0 0 0 0 0 0 0 0 0	0 0 0 0 0 0 0 0 0 0 0 0 0 0 0 0 0 0 0 0	000000000000000000000000000000000000000
9/19 9/26 10/3 10/10 10/17 10/31 11/7 11/14 11/21 11/28 12/5 12/12	at Baltimore at Miami CINCINNATI CLEVELAND at Dallas NEW ENGLAND PHILADELPHIA at Cleveland at Cincinnati WASHINGTON at Jacksonville NY. JETS at N.Y. Giants	5 4 7 2 1 1 1 2 1 3 3 3	2 2 2 1 4 1 0 1 1 1 1 2	7 6 9 3 5 2 1 3 2 4 7	0.0/0 0.0/0 1.0/8 0.0/0 1.0/6 0.0/0 1.0/6 0.0/0 0.0/0 0.0/0 0.0/0 0.0/0	0/0 0/0 0/0 0/0 0/0 0/0 0/0 0/0 0/0 0/0	0 0 0 0 0 0 0 0 0 0 0 0 0 0 0 0 0 0 0 0	0 0 0 0 0 0 0 0 0 0 0 0 0 0 0 0 0 0 0 0	000000000000000000000000000000000000000
9/19 9/26 10/3 10/10 10/17 10/31 11/7 11/14 11/21 11/28 12/5 12/12	at Baltimore at Miami CINCINNATI CLEVELAND at Dallas NEW ENGLAND PHILADELPHIA at Cleveland at Cicveland at Cincinnati WASHINGTON at Jacksonville N.Y. JETS	5 4 7 2 1 1 2 1 3 3	2 2 2 1 4 1 0 1 1 1 1 4 0 0	7 6 9 3 5 2 1 3 2 4 7	0.0/0 0.0/0 1.0/8 0.0/0 1.0/6 0.0/0 1.0/6 0.0/0 0.0/0 0.0/0 0.0/0	0/0 0/0 0/0 0/0 0/0 0/0 0/0 0/0 0/0 0/0	0 0 0 0 0 0 0 0 0 0 0 0 0 0 0 0 0 0 0 0	0 0 0 0 0 0 0 0 0 0 0 0 0 0 0 0 0 0 0 0	0 0 0 0 0 0 0 0 0



LARRY FOOTE

SEASON												
Opponent		T		AT		тот	Sack/YI	os	INT	PD	FF	FR
N.Y. JETS				1		4			0/0	0		0
								7.7				0
The state of the s			and the same		_	9	0.0	70	0/0	U	U	0
e's 2003 G	ame		ne Stati	THE R. P.								
Opponent		Ţ		AT					INT			FR
	442.											0
						-						0
												0
		0		0		0			0/0	0	0	0
		0		0		0	0.0	/0	0/0	0	0	0
ST. LOUIS		0		0		0	0.0	/0	0/0	0	0	0
at Seattle		0		0		0			0/0	0	0	0
ARIZONA									0/0			0
												0
												0
												0
												0
						-			4 - 3			0
												0
		0		0		0			0/0	0	0	0
e's 2002 G	ame	-bu-Gan	ne Stati	stics					-			- 0
_		_		_		TOT	Sack/YI	ns	INT	PD	FF	FR
	nd											0
0						3			0/0	0	0	0
CLEVELAND		4		1		5			0/0	0	0	0
at New Orlea	ns	4		0		4	0.0	/0	0/0	0	0	0
at Cincinnat		2		0		2	0.0	/0	0/0	0	0	0
A STATE OF THE PARTY OF THE PAR	IS-	0		0		0			0/0	0		0
at Baltimore												0
												0
	4	U		0		U			U/U	U	U	0
	e											
	ille	n		n		n			0/0	0	0	0
												0
		0		0		0			0/0	0	0	0
BALTIMORE		1		1		2	0.0	/0	0/0	0	1	0
N TOTALS		16		3		19	0.0	/0	0/0	0	1	0
												0
												0
200				-		11	0.0	70	0.0	0	U	_
e's Career	Stati	stics	_			1						
	IN											_
-		CD		c	Cala		Ant	Tet	C- T	Canka	cc	FR
					-							1
												0
												0
Pittsburgh		16					27	123	2	3.0	0	1
		62					53	220	20	6.0	1	1
Team	No	Yds	Avg	LG	TD	PD						
Pittsburgh	0	0	0.0	-	0	0						
-					0	0						
Pittsburgh	0	0	0.0	-								
Pittsburgh Pittsburgh Pittsburgh	1 0	1 0	1.0	1	0	1 2						
	N.Y. JETS NEW ENGLAH EASON TOTALS O'S 2003 C Opponent BALTIMORE AT CINCINNATI OAKLAND AT NOTALS O'S 2002 C Opponent AT NEW Englad OAKLAND CLEVELAND AT NEW Orlea AT CINCINNATI AT JACKSONW HOUSTON CAROLINA BALTIMORE N TOTALS SEASON CLEVELAND AT TENNESSE ASON CLEVELAND AT TENNESSE ASON CLEVELAND AT TENNESSE ASON CLEVELAND AT TENNESSE ASON CLEVELAND AT TENNESSE CINCINNATI AT JACKSONW HOUSTON CLEVELAND AT TENNESSE ASON CLEVELAND AT TENNESSE CINCINNATI AT TOTALS SEASON CLEVELAND AT TENNESSE CINCINNATI AT TOTALS SEASON CLEVELAND AT TENNESSE CATCET LES TEAM PITTSburgh PITTS	Opponent NY. JETS NEW ENGLAND REW ENGLAND REW ENGLAND Opponent BALTIMORE at Kansas City at Cincinnati TENNESSE CLEVELAND at Denver ST. LOUIS at Seattle ARIZONA at San Francisco at Cleveland CINCINNATI OAKLAND at N. Jets SAN DIEGO at Baltimore N TOTALS COPPONENT at New England OAKLAND CLEVELAND at Cincinnati INDIANAPOLIS at Cincinnati INDIANAPOLIS at Cleveland ATLANTA at Tennessee at Cleveland ATLANTA at Tennessee CINCINNATI at Jacksonville HOUSTON CAROLINA BALTIMORE N TOTALS SEASON CLEVELAND at Tennessee EASON TOTALS CISC CARGET STATI LLAR SEASON LES Team Pittsburgh	Opponent	Opponent	Opponent	Opponent	Opponent	Opponent	Opponent	Opponent	Deponent	Opponent

NFL Totals

PITTSBURGH Steelers

LARRY FOOTE

Foot	te's Career	Stati	stics (C	ontinue	d J								
POST	SEASON												
TACK	LES		-										
Year	Team		GP	G	S	Solo		Ast	Tot	Sp T	Sacks	FF	FR
2002	Pittsburgh		2		0	7		4	11	0	0.0	0	0
2004	Pittsburgh		2		2	7		2	9	0	0.0	0	0
2005	Pittsburgh		4		4	16		8	24	0	0.5	0	0
NFL TO	tals CEPTIONS		8		6	30		14	44	0	0.5	0	0
Year	Team	No	Yds	Avg	LG	TD	PD						
2002	Pittsburgh	0	0	0.0	-	0	0						
2004	Pittsburgh	0	0	0.0	-	0	O						
2005	Pittsburgh	1	14	14.0	14	0	1						





Andre **Frazier**

LINEBACKER

HEIGHT 6-5 • WEIGHT 234 • COLLEGE Cincinnati, OH • BIRTHDATE June 29, 1982
BIRTHPLACE Cincinnati, OH • HOW ACQUIRED FA-'05 • NFL EXPERIENCE 2nd Year

[11-0/3-0]: Signed as an undrafted free agent and made the active 53-man roster coming out of camp...was released on Sept. 3 and signed to the practice squad on Sept. 5... was then signed off of the Steelers' practice squad on Sept. 10...placed on reserved/injured list on 1/24 with an injured right leg.

2005 (11-0/3-0): Played in 10 games during his rookie season...finished with two defensive tackles and eight special teams tackles...had his first career sack in the season opener...saw action primarily on kickoff and punt coverage...9/11 vs. Tennessee: Played 11 snaps on defense...recorded first career sack and forced fumble, two tackles and one solo special teams tackle...9/18 at Houston: Played three defensive snaps...made two assisted tackles on special teams...9/25 vs. New England: Played on special teams...10/10 at San Diego: Saw action as a reserve and on special teams...did not record a tackle...played three snaps on defense...10/16 vs. Jacksonville: Logged three snaps...played mostly on special teams, making one tackle... 10/23 at Cincinnati: Saw action on special teams...10/31 vs. Baltimore: Saw action on special teams...made two special teams solo tackles, including one crushing hit...11/6 at Green Bay: Saw action on special teams and finished with two tackles (one solo)...11/13 vs. Cleveland: Saw action on special teams...11/20 at Baltimore: Saw action on special teams...left game with a hamstring injury...11/28 at Indianapolis: Was inactive due to a hamstring injury...12/4 vs. Cincinnati: Was inactive...12/11 vs. Chicago: Played on special teams but left after tweaking a prior hamstring injury...12/18 at Minnesota: Was inactive due to a hamstring injury...12/24 at Cleveland: Was inactive...1/1 vs. Detroit: Was inactive...AFC Wild Card Game 1/8 at Cincinnati: Played in first career postseason game and recorded one assisted tackle on defense...recorded two solo special teams tackles...AFC Divisional Game 1/15 at Indianapolis: Played on special teams and recorded a team-high two solo special teams tackles...AFC Championship Game 1/22 at Denver: Played on special teams...injured his right leg at the end of the first half and did not return.

COLLEGE 2004: Provided steady leadership during second season as a starter and third as a regular at defensive end...was a first team All-Conference USA selection...recipient of the C Club Strothman Award for Academic Excellence...C-USA Defensive Player of the Week for his eight tackle, two tackles for a loss, and one sack performance in the Oct. 30 win over TCU...finished second on the UC career list for sacks [22.5] and fifth in TFLs [44.5]...earned his fourth letter. 2003: Second team All-Conference USA selection...garnered the John Pease Award as the Bearcats' most outstanding defensive lineman...recorded a team-leading seven sacks and was second in tackles for loss

ANDRE FRAZIER

with 10.5...made 56 total stops...led team in QB hurries with 12...blocked a pair of field goals, with his rejection vs. Memphis returned by Tyjuan Hagler 76 yards for a TD. 2002: Played in every game and made eight starts... recorded 31 solo and 62 total tackles...shared the team lead with six sacks and was fourth with 12 TFLs...named C-USA Defensive Player of the Week after making 12 tackles with three TFL and 1.5 sacks in win at Louisville. 2001: Earned Conference USA All-Freshman team honors after finishing eighth on the team with 41 tackles... was fifth with 11 tackles for loss and tied for third with 4.5 sacks...had 14 QB hurries and six QB hits...played in


Frazier's 2005 Game-by-Game Statistics

every game, making two starts. 2000: Recipient of the team's Kodak Defensive Player of the Year award as the top player on the scout team...majored in finance...inducted into the UC Academic Legion of Honor in 2004.

Is married, wife Kea, with twoyear-old son Andre II and a newborn girl Kayla...first team all-city choice as a junior and senior at Hughes High...helped team to a pair of league titles...lettered three times in football and twice in basketball...is the son of Guy and Judy Frazier...has one older sister, Adrienne, and one younger brother, Aaron...Full name: Andre Frazier.

	Opponent		T		AT		TOT	Sack/YI	DS	INT	PD	FF	FF
9/11	TENNESSEE		2		0		2	1.0	/5	0/0	0	1	(
9/18	at Houston		0		D		0	0.0	/0	0/0	0	0	(
9/25	NEW ENGLA	IND	0		0		0	0.0	/0	0/0	0	0	(
10/10	at San Dieg	0	0		0		0	0.0	/0	0/0	0	0	(
10/16	JACKSONVI	LLE	0		0		0	0.0	/0	0/0	0	0	(
10/23	at Cincinna	ti	0		0		0	0.0	/0	0/0	0	0	(
10/31	BALTIMORE		0		0		0	0.0	/0	0/0	0	0	(
11/6	at Green Ba	y	0		0		0	0.0		0/0	D	0	(
11/13	CLEVELAND	1	0		0		0	0.0	/0	0/0	0	0	(
11/20	at Baltimon	е	0		0		D	0.0	/0	0/0	0	0	(
11/28	at Indianap	olis						INACTI	VE				
12/4	CINCINNATI							INACTI	V E				
12/11	CHICAGO		0		0		0	0.0	/0	0/0	0	0	(
12/18	at Minneso	ta						INACTI	V E.				
12/24	at Clevelan	d						INACTI	VE				
1/1	DETROIT							INACTI	VE.				
SEA50	N TOTALS		2		0		2	1.0	/5	0/0	0	1	(
POST	SEASON												
1/8	at Cincinna	ti	0		1		1	0.0	/0	0/0	0	0	1
1/15	at Indianap	olis	0		0		0	0.0	/0	0/0	0	0	
To the Carlo	at Denver		D		0		0	0.0	/0	0/0	0	0	1
1/22	ar pelitel												
22/5	SEATTLE						RES	ERVE/INJ	URED				
22/5		.s	D		1		RES	ERVE/INJ		0/0	0	0	C
22/5 POSTS	SEATTLE				i					0/0	0	0	(
POSTS	SEATTLE EASON TOTAL Cier's Cere	er Sta			1					0/0	0	0	(
POSTS Fraz	SEATTLE EASON TOTAL LIGIT'S Care	er Sta			1					0/0	0	0	(
POSTS Fraz	SEATTLE EASON TOTAL LICE'S CORE LLAR SEAS LES	er Sta	tistics	6		Solo	1	0.0	/0				
POSTS Fraz REGU TACK	SEATTLE EASON TOTAL LIER'S Care LLAR SEAS LES Team	er Sta	tistics		s	Solo	1	0.0	/0 Tot	SpT	Sacks	FF	FI
POSTS Fraz REGU TACK Year 2005	SEATTLE EASON TOTAL LICE'S CATE LLAR SEAS LES Team Pittsburgh	er Sta	GP 11		s 0	2	1	Ast 0	Tot. 2	Sp T	Sacks	FF 1	FF
POSTS Frey REGU TACKI Year 2005 NFL To	SEATILE EASON TOTAL LICEY'S Care DLAR SEAS LES Team Pittsburgh	er Sta	tistics		s		1	0.0	/0 Tot	SpT	Sacks	FF	FI
POSTS Fraz REGU TACK Year 2005 NFL To	SEATTLE EASON TOTAL CONTROL OF THE SEAS LES Team Pittsburgh otals RCEPTIONS	er Sta	GP 11 11		s 0 0	2 2	1	Ast 0	Tot. 2	Sp T	Sacks	FF 1	FI
POSTS POSTS POSTS REGU TACKI Year 2005 NFL To INTER Year	SEATTLE EASON TOTAL FIELD SEAS LES Team Pittsburgh stals RCEPTIONS Team	er Sta	GP 11 11 Yds	Avg	s 0	2 2 TD	1 PD	Ast 0	Tot. 2	Sp T	Sacks	FF 1	FI
POSTS Fraz REGU TACK Year 2005 NFL To	SEATTLE EASON TOTAL LIET'S CARE PLAR SEAS LES Team Pittsburgh vials RCEPTIONS Team Pittsburgh	er Sta	GP 11 11		s 0 0	2 2	1	Ast 0	Tot. 2	Sp T	Sacks	FF 1	FI
POSTS POSTS POSTS REGU TACK Year 2005 NFL To INTER Year 2005 NFL To	SEATTLE EASON TOTAL LIGH'S Care PLAR SEAS LES Team Pittsburgh vitals RCEPTIONS Team Pittsburgh vitals	er Sta	GP 11 11 Yds	Avg 0,0	s 0 0	2 2 TD 0	PD 0	Ast 0	Tot. 2	Sp T	Sacks	FF 1	FI
POSTS POSTS POSTS POSTS REGU TACK Year 2005 NFL To INTER 2005 NFL To POST	SEATTLE EASON TOTAL LIGHT'S CATE DLAR SEAS LES Team Pittsburgh stals RCEPTIONS Team Pittsburgh stals SEASON	er Sta	GP 11 11 Yds	Avg 0,0	s 0 0	2 2 TD 0	PD 0	Ast 0	Tot. 2	Sp T	Sacks	FF 1	FI
POSTS POSTS POSTS POSTS REGU TACK Year 2005 NFL To INTER Year 2005 NFL To POST TACK	SEATILE EASON TOTAL COLOR SEAS LES Team Pittsburgh tals RCEPTIONS Team Pittsburgh tals RCEPTIONS Team LES SEASON LES	er Sta	GP 11 11 Yds 0 0	Avg 0,0 0.0	s 0 0 LG —	7D 0 0	PD 0 0	0.0 Ast 0	Tot 2 2	Sp T 8 8	Sacks 1.0 1.0	FF 1 1	F
POST TACK Year 2005 NFL To INTER Year 2005 NFL To POST TACK Year	SEATTLE EASON TOTAL ICE'S CATE ILLAR SEAS LES Team Pittsburgh ttals CCEPTIONS Team Pittsburgh ttals SEASON LES Team	er Sta	GP 11 11 Yds 0 0	Avg 0,0 0.0	s 0 LG —	Z Z TD O O	PD 0 0	Ast 0 0	Tot 2 2	SpT 8 8 8	Sacks 1.0 1.0	FF 1 1	FI
POST TACK Year 2005 NFL To INTER Year 2005 NFL To POST TACK Year 2005	SEATILE EASON TOTAL LICE'S CARE PLAR SEAS LES Team Pittsburgh tals SEASON LES Team Pittsburgh	er Sta	GP 11 11 Yds 0 0	Avg 0,0 0.0	s 0 0 LG —	7D 0 0	PD 0 0	0.0 Ast 0	Tot 2 2	Sp T 8 8	Sacks 1.0 1.0	FF 1 1	FI
POST TACK Year 2005 NFL To INTER Year 2005 NFL To POST TACK Year 2005 NFL To POST TACK Year 2005 NFL To	SEATILE EASON TOTAL CICE'S CATE LES Team Pittsburgh tals RCEPTIONS Team Pittsburgh tals SEASON LES Team Pittsburgh tals	er Sta	GP 11 11 Yds 0 GP 3	Avg 0,0 0.0	s 0 0 LG -	Z Z TD O O	PD 0 0	0.0 Ast 0 0 Ast 1	Tot 2 2 2	SpT 8 8	Sacks 1.0 1.0	FF 0	FI
22/5 POSTS POSTS POSTS POSTS TACK! Year 2005 NFL To INTER 2005 NFL To POST TACK! Year 2005 NFL To INTER	SEATTLE EASON TOTAL COLOR SEAS LES Team Pittsburgh tals RCEPTIONS Team Pittsburgh tals SEASON LES Team Pittsburgh tals SEASON LES Team Pittsburgh tals RCEPTIONS RCEPTIONS RCEPTIONS RCEPTIONS	No 0 0	GP 11 11 Yds 0 0 GP 3 3 3	Avg 0,0 0.0	s 0 0 0 LG — — s 0 0 0 0	2 2 7D 0 0 Solo 0 0	PD 0 0	0.0 Ast 0 0 Ast 1	Tot 2 2 2	SpT 8 8	Sacks 1.0 1.0	FF 0	FI
22/5 POSTS FTD7 REGU TACKI Year 2005 NFL To INTER 2005 NFL To NFL To O INTER 2005 NFL To INTER 2005 NFL To INTER 2005 INTER 2005 INTER 2005 INTER 2005 INTER Year	SEATILE EASON TOTAL CONTROL OF SEASON LES Team Pittsburgh stals CCEPTIONS Team Pittsburgh stals TEAM TEAM TEAM TEAM TEAM TEAM TEAM TEAM	No 0 0	GP 11 11 Yds 0 0 GP 3 3 Yds	Avg 0,0 0.0	s 0 0 LG -	2 2 7 TD 0 0 Solo 0 0 TD	PD 0 0	0.0 Ast 0 0 Ast 1	Tot 2 2 2	SpT 8 8	Sacks 1.0 1.0	FF 0	FFF
22/5 POSTS FTD7 REGU TACKI Year 2005 NFL To INTER 2005 NFL To NFL To O INTER 2005 NFL To INTER 2005 NFL To INTER 2005 INTER 2005 INTER 2005 INTER 2005 INTER Year	SEATILE EASON TOTAL LICE'S CARE PLAR SEAS LES Team Pittsburgh tals SEASON LES Team Pittsburgh tals CCEPTIONS Team Pittsburgh	No 0 0	GP 11 11 Yds 0 0 GP 3 3 3	Avg 0,0 0.0	s 0 0 0 LG — — s 0 0 0 0	2 2 7D 0 0 Solo 0 0	PD 0 0	0.0 Ast 0 0 Ast 1	Tot 2 2 2	SpT 8 8	Sacks 1.0 1.0	FF 0	FF







Chris **Gardocki**

PUNTER

HEIGHT 6-1 • WEIGHT 192 • COLLEGE Clemson • BIRTHDATE February 4, 1970

BIRTHPLACE Stone Mountain, 6A • HOW ACQUIRED UFA-04 (2/4/04 from Cleveland) • NFL EXPERIENCE 16th Year

[228-0/14-0]: Was a key acquisition prior to the 2004 season and performed at a high level...originally selected by the Chicago Bears in the third round [78th overall] of the 1991 NFL Draft...signed by the Indianapolis Colts as a free agent on Feb. 25, 1995...signed by the Cleveland Browns as a free agent on Feb. 16, 1999...has not had a punt blocked during his 15 years in the NFL...holds the NFL record for 1,112 career punts without a block... was one of 20 punters to be drafted in the 1990s, but was only one to earn Pro Bowl honors...can also handle kickoff duties.

2005 (16-0/4-0): Punted 67 times for 2,803 yards, an average of 41.8 yards per punt...downed 22 punts inside the 20-yard line and had a season-long 65-yard punt at San Diego (Week 5)...9/11 vs. Tennessee: Punted three times for a 45.7 avg...had a 49-yard punt and placed one punt inside the 20...9/18 at Houston: Punted one time for 39 yards...9/25 vs. New England: Punted five times for a 226 yards and booted a season long of 56 yards...recorded one special teams tackle... 10/10 at San Diego: Punted six times for 256 yards (42.7 avg.)...recorded a season-long 65-yard punt...placed two punts inside the San Diego 20-yard line...10/16 vs. Jacksonville: Punted six times for 190 yards [31.7 avg.]...hit a long of 43 while placing one punt inside the 20-yard line...extended his NFL-record consecutive punts without a block streak to 1,068...also punted one touchback...10/23 at Cincinnati: Punted twice for 77 yards (38.5 avg.) and a long of 44...had one punt downed inside the 20 and finished with a 41.5-yard net average...has 1,070 straight punts without a block... 10/31 vs. Baltimore: Punted twice for 89 yards (44.5 avg.)...hit a long of 49 and had a 39.5 net-yard average...showed good awareness on a muffed snap by throwing the ball away, giving him one incomplete pass attempt...11/6 at Green Bay: Punted four times for 183 yards (45.8 avg.] with a long of 49...11/13 vs. Cleveland: Punted twice for 87 yards (43.5 avg.) and a net-yard average of 43.5...planted both punts inside the 20-yard line and had a long of 54...extended his NFL-record streak

of consecutive punts without a block to 1,076...11/20 at Baltimore: Punted eight times for a season-high 335 yards (41.9 avg.) and a net of 32.6...one inside the 20 and a long of 57...should have had another punt inside the 20 but it was ruled a touchback after a Steelers' player stepped on the goal line...11/28 at Indianapolis: Averaged 46.0 yards on six punts (276 total yards)...had a 33.3 net average...had a long punt of 55 yards...placed one punt inside the Indianapolis 20-yard line...kicked two touchbacks... 12/4 vs. Cincinnati: Punted three times for only 96 yards (32.0) avg.) but two of his punts were placed inside the 20yard line...had a long of 37...12/11 vs. Chicago: Had six punts for 240 yards (40.0 avg.) and dropped four punts inside the 20-yard line...had a long punt of 56 yards and had a 32.3 net average ... extended his NFLrecord streak of consecutive punts without a block to 1,099...12/18 at Minnesota: Punted six times and set a season-high in average [47.0]...had a 40.2 net average and dropped three punts inside the 20, including one at the Minnesota two-yard line that led to a safety...12/24 at Cleveland: Punted three times for 126 yards (42.0 avg.) with a long of 48...had a net yard average of 39.3 and dropped two punts inside the 20yard line...has punted 1,108 consecutive times without having one blocked...1/1 vs. Detroit: Averaged 41.0 yards on four punts [164 total yards]...recorded a 40.8 net avg....placed two punts inside the Detroit 20-yard line...extended his NFL record streak to 1,112 consecutive punts without having one blocked...AFC Wild Card Game 1/8 at Cincinnati: Averaged 47.0 yards on three punts (141 total yards)...had a 49yard punt and placed one punt inside the Cincinnati 20-yard line...had a 35.3 net average...AFC Divisional Game 1/15 at Indianapolis: Punted five times for 208 yards (41.6 avg.) and a long of 50...dropped three punts inside the 20-yard line, including a punt downed at the two-yard line...AFC Championship Game 1/22 at Denver: Averaged 37.0 yards on four punts (148 total yards)...placed two punts inside Denver 20-yard line...had a 32.0 net average...had a long punt of 41 yards...Super Bowl XL 2/5 vs. Seattle:

2005

Z

REVI



CHRIS GARDOCKI

Punted six times for 292 yards (48.7 avg.) with a netaverage of 40.8...placed one punt inside the 20-yard line and hit a career postseason long of 60.

2004 [16-0/2-0]: Averaged 43 yards [2,879 total yards) on 67 punts with a net of 37.4, which ranked third in the AFC (tied for sixth in the NFL) ... 9/12 vs. Oakland: Was solid in his Steelers' debut...averaged 43.5 yards on six punts [261 yards], including a long of 51 yards...nailed two punts inside the 20-yard line... compiled a net average of 34.7 yards...9/19 at Baltimore: Averaged 40.9 yards (286 total) on seven punts...had a net average of 29.1...nailed one punt inside the 20, giving him three for the season, with a long of 54 yards....9/26 at Miami: Delivered some key punts to help Steelers maintain good field position throughout the game...averaged 44.8 yards (269 total) on six punts for a solid 41.5 yards a punt...nailed three of his six punts inside the 20-yard line, giving him six for the season,..did not have a touchback,..had two of his six punts travel 65 or more yards...10/3 vs. Cincinnati: Punted for the 1,000th time in his career on his third attempt of the game...averaged 45.4 yards on five punts for a net of 35.8 and a long of 56 yards... nailed one punt inside the 20-yard line, giving him seven for the season...10/10 vs. Cleveland: Averaged 44.8 yards on four punts [179 yards], including a long of 51 yards...had a 36.8 net average...10/17 at Dallas: Averaged 43 yards (215 total) on five punts with a net average of 40...nailed two punts inside the 20yard line giving him nine for the season...had a long of 51...10/31 vs. New England: Punted just four times for a 44.3-yard average [177 total yards] and a 40.5 net average...nailed two punts inside the 20-yards line, giving him 11 for the season...11/7 vs. Philadelphia: Did not punt, the first time in Steelers' history they did not punt in a game. 11/14 at Cleveland: Averaged 42.8 yards (171 total) on four punts and a net of 39.3 yards...nailed two punts inside the 20-yard line, giving him 13 for the season... 11/21 at Cincinnati: Was a pivotal factor in the Steelers' victory, nailing five of his seven punts inside the 20-yard line to increase his season total to 18...was named the AFC Special Teams Player of the Week for his effort, earning the award for the first time in his 14-year career...averaged 40.1 yards (281 total) on seven punts for a net of 38.6, including a long of 52 yards...11/28 vs. Washington: Averaged 38.5 yards [231 total yards] on six punts with a 34.8-yard net average...nailed two punts inside the 20, giving him 20 for the season...had a long of 51 yards...12/5 at Jacksonville: Averaged 46.4 yards [232 total] on five punts, including a long of 61...had

a net average of 37.8 yards and nailed one punt inside the 20, giving him 21 for the season... 12/12 vs. N.Y. Jets: Produced another highly effective day...averaged 42.4 yards on five punts, nailing two inside the 20-yard line to give him 23 for the season...had a net average of 39.6...12/18 at N.Y. Giants: Did not punt for the second time during the season... 12/26 vs. Baltimore: Did not punt for the second consecutive game and for the third time during the season, a Steelers' record...1/2 at Buffalo: Punted just three times for 138 yards (46.0 average) and a net of 45 yards with one punt inside the 20-yard line, giving him 24 for the season... AFC Divisional Playoff 1/15 vs. N.Y. Jets: Averaged 39.6 yards [198 total] of five punts for a net average of 39.6...nailed one punt inside the 20yard line...AFC Championship Game 1/23 vs. New England: Averaged 43 yards with a net of 41 yards on three punts, including one inside the 20-yard line.

(16-0): Averaged 41.9 yards on 72 punts for a 34.8-yard net-punting average...placed 18 punts inside the 20-yard line...10/12 vs. Oakland: Punted four times for 186 yards (46.5 avg.), a net punting average of 41.5...placed a season-high three punts inside the 20-yard line and had a long of 54 yards...surpassed 40,000 career punting yards (40,094...10/26 at New England: Had a season-long of 60 yards.

2002 (16-0/1-0): Recorded 81 punts for 3,388 yards (41.8 avg.) and ranked sixth in the AFC and 15th in the NFL...compiled a net-punting average of 35.3, which ranked fourth in the AFC and tied for 12th in the NFL...extended his NFL record of punts without a block to 905 punts...had 27 punts inside the 20, which marked the second highest of his career [28, 1993]... had nine games with two or more punts inside the 20...10/13 at Tampa Bay: Recorded a season-high nine punts for 422 yards (46.9 avg.), including a season-long punt of 59 yards.

[46-0]: Recorded 99 punts for 4,249 yards [42.9 avg.], ranking sixth in the AFC and 10th in the NFL...had a net punting average of 34.6...recorded 25 punts inside the 20, which tied for the second highest total of his career...had seven games with two or more punts inside the 20...9/23 vs. Detroit: Had four punts inside the 20...10/21 vs. Baltimore: Had a seasonlong 69-yard punt, which was the second longest of his career...finished with eight punts for 375 yards [46.9 avg.]...11/11 vs. Pittsburgh: Booted a season-high nine punts for 376 yards (41.8 avg.), with a net punting average of 38.2...established a career-high five punts inside the 20.

CHRIS GARDOCKI

2000 (16-0): Appeared in 16 regular season games and established a franchise record for most punts (108) and yards (4,919) in a season...had five touchbacks, 25 inside the 20 and a long of 67 yards... ranked third in the NFL with a 45.5 average, which was the second-highest mark in club history (46.69, Gary Collins, 1965]...tied for fourth in the NFL with a 37.3 net average and tied for ninth with a plus-20 inside-20/TB ratio [25/5]...9/3 vs. Jacksonville: Tied the mark for the longest streak in NFL history with 623 career punts without a block [Dave Jennings, 623, N.Y. Giants, 1976-1983) in the season opener...9/10 at Cincinnati: Established an NFL record of 624 career punts without having a block on his first punt in the first quarter...12/23 at Jacksonville: Tied a Browns record and matched a career high with 12 punts for 517 yards (43.1 avg.), a net punting average of 35.6, with one touchback and one inside the 20-yard line ... had a season-high 67-yarder...placed a season-high three punts inside the 20-yard line both at Denver [10/15] and vs. N.Y. Giants [11/5]...nailed two or more inside the 20 seven times...had a season-high average of 50,8 twice [vs. Jacksonville [9/3] and vs. Baltimore [10/1].

(16-0): Appeared in all 16 regular season games and recorded 106 punts for 4,645 yards [43.8 avg.], including 11 touchbacks, 20 inside the 20 and a long of 61 yards...ranked fourth in the AFC and fifth in the NFL in gross punting average 43.8...9/26 at Baltimore: Punted a season-high 10 times for 447 yards [44.7 avg.]...10/10 vs. Cincinnati: Was credited with a season-high four punts inside the 20...11/14 at Pittsburgh: Booted a season-long 61-yard punt...also added a 60-yard punt on three occasions: vs. Pittsburgh [9/12], vs. Cincinnati [10/10] and at New Orleans [10/31].

[16-0]: Attempted 79 punts for 3,583 yards and a 45.4 avg. [37.1 net)...had 10 touchbacks and 23 inside the 20...11/1 vs. New England: Surpassed 20,000 career yards on final punt...finished the game with seven punts for 304 yards (43.4 avg.)...11/22 at Buffalo: Recorded his season long of 62 yards...12/13 vs. Cincinnati: Produced a season-high average of 53.3 on four punts (213 yards), including three inside the 20 and a long of 58...12/6 at Atlanta: Compiled a 51.5 average on four punts for 206 yards with one TB and a long of 55.

(16-0): Recorded 67 punts for 3,034 yards [45.3 avg.] to rank second in AFC and third in NFL... trailed only the Saints' Mark Royals [45.9] and the Patriots' Tom Tupa [45.8]...ranked fourth in Colts history...

had a plus-12 in inside-20/TB ratio (18/6)...posted eight 45-plus punting averages and 14 averages of 40 or more...9/7 vs. New England: Recorded a 50.3 average on six punts (302 yards), only the second 50-plus single-game average in Indianapolis history...10/26 at San Diego: Punted six times for 294 yards (49.0 avg.) with career-long 72-yarder, tying for the second longest in Colts history...

1996 (16-0/1-0): Earned first career Pro Bowl selection and joined K Cary Blanchard as only third kicking tandem from same team to make game (Jan Stenerud/Jerrel Wilson, Chiefs, 1970-71; Jeff Gossett/ Jeff Jaeger, Raiders, 1993)...ranked second in NFL in gross avg. (45.7), net avg. (39.0) and inside the 20yard line/TB ratio (+21)...had fewest touchbacks in NFL (two)...ranked second in club history (45.9, Rohn Stark, 1985) with 45.7 average...10/6 at Buffalo: Set Colts' records for punts [12] and yard [551]...551 yards is a career high and 12 punts was a career high at the time [12, at Jacksonville 12/3/00] ... 11/17 vs. N.Y. Jets: Had season-long 61-yard punt and four inside 20...AFC Wild Card Game 12/29 at Pittsburgh: Punted eight times for 339 yards (42.4 avg.) with two inside 20... Pro Bowl 2/2 vs. NFC: Recorded six punts for 254 yards (42,3 avg.), one touchback and a long of 47 in Pro Bowl.

[16-0/3-0]: Punted 63 times for 2,681 yards [42.6 avg.], seven touchbacks and 16 inside the 20-yard line...had 12 games with 40.0+ gross average... recorded five games with 40 net average or better... ranked seventh in AFC and 11th in NFL in gross average...had 13 punts of 50-plus yards...recorded 15 punts for 606 yards (40.4 avg.) with two touchbacks and three inside the 20 during playoffs.

[16-0/2-0]: Punted 76 times for 2,871 yards [37.8 avg.] with nine touchbacks and 23 inside the 20.

(16-0): Recorded 80 punts for 3,080 yards (38.5 avg.) with two touchbacks and 28 inside the 20...had best marks in NFL for 38 fair catches and two touchbacks...yielded an NFL-low 115 return yards on 22 punts.

[16-0]: Recorded 79 punts for 3,393 yards [42.9 avg.] with nine touchbacks and 19 inside the 20, the best average by a Bears punter since 1967 [Bobby Joe Green, 42.9]...had only one touchback in 43 punts on road...9/27 vs. Atlanta: Had season-long 61-yarder...10/18 vs. Tampa Bay: Earned game ball in which he punted four times for 182 yards [45.5 avg.]...10/25 at Green Bay: Connected on 43-yard pass off fake punt to Mark Green.

CHRIS GARDOCKI

(4-0/1-0): Did not have any punts but handled kickoffs for final four games and playoff contest vs. Dallas (12/29).

COLLEGE Was a three-year letterman as punter and place kicker...converted 63-of-89 FGs and 72-of-72 PATs...finished career ranked third in school history in career scoring with 261 points. 1989: Named first-team All-Atlantic Coast Conference as a junior with a 43.4 punting average... converted 22-of-28 FGs and 30-of-30 PATs. 1988: Was a first-team All-ACC selection as sophomore after making 22-of-29 FGs, 41-of-41 PATs with 43.0 punting average. 1987: Was second-team All-ACC as a freshman... converted 19-of-32 FGs and 1-of-1 PATs...majored in hotel, restaurant and tourism management.

PERSONAL Born in Stone Mountain, Ga., and attended Redan High School in Stone Mountain...married to his wife, Sally, and has a son, Cole [10]...In 1997, his wife Sally, an attorney and author, wrote a book titled *The Wives Room*, which provided a behind the scenes look at the life of an NFL wife...both donate time to several non-profit organizations including the Boys and Girls Club and the Taste of the NFL, and have regularly served turkey dinners to area residents during the holidays...Full name: Christopher Allen Gardocki.

Gardocki's Single Game Highs

REGULAR SEASON

Punts - 12 at Buffalo (10/6/96); at Jacksonville (12/3/00)

Punting Yards - 551 at Buffalo [10/6/96]

Long Punts - 72 at San Diego (10/26/97)

Inside 20 – 5 at Cincinnati [11/21/04]; vs. Pittsburgh [11/11/01]

POSTSEASON

Punts - 8 at Pittsburgh (12/29/96)

Punting Yards - 339 at Pittsburgh [12/29/96]

Long Punts - 60 vs. Seattle [2/5/06]*

Inside 20 – 3 at Indianapolis (1/15/06)

*- Game played in Detroit at Super Bowl XL

Date	Opponent	No	Yds	Avg	Lg	Net Avg	Blk	TB	120
9/11	TENNESSEE	3	137	45.7	49	35.7	0	1	1
9/18	at Houston	1	39	39.0	39	33.0	0	0	0
9/25	NEW ENGLAND	5	226	45.2	56	34.2	0	0	0
10/10	at San Diego	6	256	42.7	65	37.5	0	1	2
10/16	JACKSONVILLE	6	190	31.7	43	25.8	0	1	3
10/23	at Cincinnati	2	77	38.5	44	41.5	0	0	1
10/31	BALTIMORE	2	89	44.5	49	39.5	0	0	0
11/6	at Green Bay	4	183	45.8	49	29.3	0	0	C
11/13	CLEVELAND	2	87	43.5	54	43.5	0	0	2
11/20	at Baltimore	8	335	41.9	57	32.6	0	1	1
11/28	at Indianapolis	6	276	46.0	55	33.3	0	2	1
12/4	CINCINNATI	3	96	32.0	37	31.0	0	0	2
12/11	CHICAGO	6	240	40.0	56	32.3	0	1	4
12/18	at Minnesota	6	282	47.0	58	40.2	0	0	3
12/24	at Cleveland	3	126	42.0	48	39.3	0	0	2
1/1	DETROIT	4	164	41.0	48	40.8	0	0	2
SEASO	N TOTALS	67	2,803	41.8	65	34.7	0	7	22
POST	SEASON								
1/8	at Cincinnati	3	141	47.0	49	35.3	0	1	1
1/15	at Indianapolis	5	208	41.6	50	38.0	0	1	3
1/22	at Denver	4	148	37.0	41	32.0	0	1	2
2/5	SEATTLE	6	292	48.7	60	40.8	0	1	1
POSTS	EASON TOTALS	18	789	43.8	60	37.2	0	4	7

Date	Opponent	No	Yds	Avg	Lg	Net Avg	Blk	TB	120
3/12	DAKLAND	6	261	43.5	51	34.7	0	2	- 7
9/19	at Baltimore	7	286	40.9	54	29.1	0	0	1
9/26	at Miami	6	269	44.8	58	41.5	0	0	3
10/3	CINCINNATI	5	227	45.4	56	35.8	0	1	3
10/10	CLEVELAND	4	179	44.8	51	36.8	0	1	
10/17	at Dallas	5	215	43.0	51	40.0	O	0	- 2
10/31	NEW ENGLAND	4	177	44.3	48	40.5	0	0	- 7
1/7	PHILADELPHIA	0	0	0.0	_	0.0	α	0	
1/14	at Cleveland	4	171	42.8	50	39.3	0	0	- 2
11/21	at Cincinnati	7	281	40.1	52	38.6	0	0	
1/28	WASHINGTON	6	231	38.5	51	34.8	0	0	2
12/5	at Jacksonville	5	232	46.4	61	37.8	0	2	3
2/12	N.Y. JETS	5	212	42.4	51	39.6	0	0	i

CHRIS GARDOCKI

PITTSBURGH Steelers

	docki's 2004 Gam	STATE OF THE PERSON.	44	7.6	1921	12 P. 6 P	1.000		
Date	Opponent	No	Yds	Avg	Lg	Net Avg	Blk	TB	120
12/26	at N.Y. Giants BALTIMORE	0	0	0.0		0.0	0	0	0
1/2	at Buffalo	3	138	46.0	51	45.0	0	0	1
	N TOTALS	67	2,879	43.0	61	37.4	0	6	24
POST	SEASON		76720						
1/15	N.Y. JETS	5	198	39.6	48	23.0	0	D	1
1/23	NEW ENGLAND	3	129	43.0	44	41.0	0	0	1
POSTSI	EASON TOTALS	В	327	40.9	48	29.8	0	0	5
Gard	docki's 2003 Gam	ne-by-Gar	ne Statistics						
Date	Opponent	No	Yds	Avg	Lg	Net Avg	Blk	TB	120
9/7	INDIANAPOLIS	3	127	42.3	49	35.0	0	1	2
9/14	at Baltimore	8	326	40.8	50	34.0	0	0	1
9/21	at San Francisco	4	175	43.8	47	35.8	0	1	2
9/28	CINCINNATI	4	163	40.8	51	35.8	0	1	2
10/5	at Pittsburgh	4	169	42.3	54	32.5	0	0	0
	DAKLAND	4	186	46.5	54	41.5	0	1	3
	SAN DIEGO	4	175	43.8	50	28.5	0	0	1
	NEW ENGLAND	8	351	43.9	60	38.4	0	0	1
11/9	at Kansas City	5	209	41.8	56	37.8	0	1	2
	ARIZONA	2	90 149	45.0 37.3	47 46	45.5 35.7	0	0	0
	PITTSBURGH at Seattle	4	149	35.5	41	33.3	0	0	2
12/8	ST. LOUIS	4	172	43.0	52	32.3	0	1	0
	at Denver	4	208	52.0	56	34.0	0	2	0
	BALTIMORE	7	271	38.7	48	30.1	0	2	1
75.1	at Cincinnati	3	106	35.3	44	35.7	0	0	1
	N TOTALS	72	3,019	41.9	60	34.8	0	10	17
Gard	docki's 2002 Gam	ne-bu-Gar	ne Statistics				100		
Date	Opponent	No	Yds	Avg	Lg	Net Avg	Blk	TB	120
9/8	KANSAS CITY	2	74	37.0	47	27.0	0	1	0
9/15	CINCINNATI	5	235	47.0	49	46.6	0	0	2
9/22	at Tennessee	5	208	41.6	49	31.6	0	1	2
9/29	at Pittsburgh	5	233	46.6	53	43.8	0	0	3
10/6	BALTIMORE	4	185	46.3	52	34.3	0	0	_ 1
10/13		9	422	46.9	59	29.1	0	2	0
	HOUSTON	7	278	39.7	48	37.7	0	0	4
10/27		6	252	42.0	49	21.5	0	1	1
11/3	PITTSBURGH	5	200	40.0	44	37.8	0	0	1
11/17		4	158	39.5	48	38.0	0	0	2
11/24	at New Orleans CAROLINA	4	152 130	38.0 32.5	49 37	36.3 31.0	0	0	1
15/1	at Jacksonville	5	199	39.8	52	35.6	0	1	1
	INDIANAPOLIS	8		33.0					3
12/8		0	347	42.8		38.4	11		
12/8 12/15		5	342	42.8 41.4	47	38.4	0	0	2
12/8 12/15 12/22	at Baltimore	5	207	42.8 41.4 37.7		38.4 39.2 37.7	0	0	2
12/8 12/15 12/22 12/29		5 3 81		41.4	47 51	39.2	0		2
12/8 12/15 12/22 12/29 SEASO	at Baltimore ATLANTA	3	207 113	41.4 37.7	47 51 49	39.2 37.7	0	0	2
12/8 12/15 12/22 12/29 SEASO POST 1/5	at Baltimore ATLANTA IN TOTALS SEASON at Pittsburgh	3 81 ?	207 113 3,388	41.4 37.7 41.8	47 51 49 59	39.2 37.7 35.3	0 0 0	0 0 6	27
12/8 12/15 12/22 12/29 SEASO POST 1/5 POSTS	at Baltimore ATLANTA IN TOTALS SEASON at Pittsburgh EASON TOTALS	3 81 7 7	207 113 3,388 270 270	41.4 37.7 41.8 38.6 38.6	47 51 49 59	39.2 37.7 35.3	0	0 0 6	27
12/8 12/15 12/22 12/29 SEASO POST 1/5 POSTS	at Baltimore ATLANTA IN TOTALS SEASON at Pittsburgh	3 81 7 7	207 113 3,388 270 270	41.4 37.7 41.8 38.6 38.6	47 51 49 59	39.2 37.7 35.3	0 0 0	0 0 6	27
12/8 12/15 12/22 12/29 SEASO POST 1/5 POSTS	at Baltimore ATLANTA IN TOTALS SEASON at Pittsburgh EASON TOTALS COCKIS ZUUL Gan Opponent	3 81 7 7 ne-by-Gal	207 113 3,388 270 270 270 me Statistic	41.4 37.7 41.8 38.6 38.6 38.6	47 51 49 59 42 42 42 Lg	39.2 37.7 35.3 24.7 24.7 Net Avg	0 0 0	0 0 6	27 27 1 1
12/8 12/15 12/22 12/29 SEASO POST 1/5 POSTS Carr Date 9/9	at Baltimore ATLANTA IN TOTALS SEASON at Pittsburgh EASON TOTALS LOCKI'S 2001 Gan Opponent SEATILE	3 81 7 7 ne-by-Cal No 6	207 113 3,388 270 270 270 me Statistic Yds 282	41.4 37.7 41.8 38.6 38.6 4vg 47.0	47 51 49 59 42 42 42 Lg 58	39.2 37.7 35.3 24.7 24.7 Net Avg 39.3	0 0 0 0	0 0 6	1 1 1 120
12/8 12/15 12/22 12/29 SEASO POST 1/5 POSTS Gard Date 9/9 9/23	at Baltimore ATLANTA IN TOTALS SEASON at Pittsburgh EASON TOTALS COCKIS 2001 Gan Opponent SEATILE DETROIT	3 81 7 7 ne-by-Cal No 6	207 113 3,388 270 270 270 me Statistic Yds 282 260	41.4 37.7 41.8 38.6 38.6 38.6 47.0 43.3	47 51 49 59 42 42 42 Lg 58 50	39.2 37.7 35.3 24.7 24.7 Net Avg 39.3 42.0	0 0 0 0 0	0 0 6	11 120
12/8 12/15 12/22 12/29 SEASO POST 1/5 POSTS Garr Date 9/9 9/23 9/30	at Baltimore ATLANTA IN TOTALS SEASON at Pittsburgh EASON TOTALS docki's 2001 Gan Opponent SEATTLE DETROIT at Jacksonville	3 81 7 7 ne-by-Ga No 6 6 5	207 113 3,388 270 270 me Statistics Yds 282 260 192	41.4 37.7 41.8 38.6 38.6 38.6 47.0 43.3 38.4	47 51 49 59 42 42 42 Lg 58 50 49	39.2 37.7 35.3 24.7 24.7 Net Avg 39.3 42.0 36.0	0 0 0 0 0 81k 0 0	0 0 6	120
12/8 12/15 12/22 12/29 SEASO POST 1/5 POSTS Carr Date 9/9 9/23 9/30 10/7	at Baltimore ATLANTA IN TOTALS SEASON at Pittsburgh EASON TOTALS Opponent SEATLE DETROIT at Jacksonville SAN DIEGO	3 81 7 7 ne-by-Ga No 6 6 5	207 113 3,388 270 270 me Statistics Yds 282 260 192 266	41.4 37.7 41.8 38.6 38.6 38.6 47.0 43.3 38.4 44.3	47 51 49 59 42 42 42 Lg 58 50 49	39.2 37.7 35.3 24.7 24.7 Net Avg 39.3 42.0 36.0 41.2	0 0 0 0 0 8lk 0 0	0 0 6 1 1 1 0 0	120
12/8 12/15 12/22 12/29 SEASO POST 1/5 POSTS Carr Date 9/9 9/23 9/30 10/7 10/14	at Baltimore ATLANTA IN TOTALS SEASON at Pittsburgh EASON TOTALS LOCKI'S 2001 Gan Opponent SEATILE DETROIT at Jacksonville SAN DIEGO at Cincinnati	3 81 7 7 ne-by-Cal No 6 6 5 6	207 113 3,388 270 270 me Statistic Yds 282 260 192 266 367	41.4 37.7 41.8 38.6 38.6 47.0 43.3 38.4 44.3 45.9	47 51 49 59 42 42 42 Lg 58 50 49 49	39.2 37.7 35.3 24.7 24.7 Net Avg 39.3 42.0 36.0 41.2 36.4	0 0 0 0 0 8lk 0 0	1 1 1 TB 0 0 0	1200
12/8 12/15 12/22 12/29 SEASO POST 1/5 POSTS Garr Date 9/9 9/23 9/30 10/7 10/14	at Baltimore ATLANTA IN TOTALS SEASON at Pittsburgh EASON TOTALS COCKI'S 2001 Gan Opponent SEATILE DETROIT at Jacksonville SAN DIEGO at Cincinnati BALTIMORE	3 81 7 7 ne-by-6a1 No 6 6 5 6	207 113 3,388 270 270 me Statistic Yds 282 260 192 266 367 375	41.4 37.7 41.8 38.6 38.6 38.6 47.0 43.3 38.4 44.3 45.9 46.9	47 51 49 59 42 42 42 Lg 58 50 49 49 55 69	39.2 37.7 35.3 24.7 24.7 Net Avg 39.3 42.0 36.0 41.2 36.4 37.0	0 0 0 0 0 0 0 0 0 0	0 0 6 1 1 1 0 0 0 0	1 1 1 1 1 2 2 2 2 2 2 2 2 2 2 2 2 2 2 2
12/8 12/15/12/21 12/22 12/29 SEASO POST 1/5 POSTS Gall 9/9 9/23 9/30 10/7 10/14 10/21	at Baltimore ATLANTA IN TOTALS SEASON at Pittsburgh EASON TOTALS docki's 2001 Gan Opponent SEATTLE DETROIT at Jacksonville SAN DIEGO at Cincinnati BALTIMORE at Chicago	3 81 ? ? ne-by-Gal No 6 6 5 6	207 113 3,388 270 270 me Statistic Yds 282 260 192 266 367 375 316	41.4 37.7 41.8 38.6 38.6 38.6 47.0 43.3 38.4 44.3 45.9 46.9 39.5	47 51 49 59 42 42 42 Lg 58 50 49 49 59 50	39.2 37.7 35.3 24.7 24.7 24.7 Net Avg 39.3 42.0 36.0 41.2 36.4 37.0 28.0	0 0 0 0 0 0 0 0 0 0 0	0 0 6 1 1 1 0 0 0 0 2 1 2	1 1 1 1 1 1 1 1 1 1 1 1 1 1 1 1 1 1 1
12/8 12/15 12/22 12/29 SEASO POST 1/5 POSTS Gar 10/7 10/14 10/21 11/4	at Baltimore ATLANTA IN TOTALS SEASON at Pittsburgh EASON TOTALS COCKI'S 2001 Gan Opponent SEATILE DETROIT at Jacksonville SAN DIEGO at Cincinnati BALTIMORE	3 81 7 7 ne-by-6a1 No 6 6 5 6	207 113 3,388 270 270 me Statistic Yds 282 260 192 266 367 375	41.4 37.7 41.8 38.6 38.6 38.6 47.0 43.3 38.4 44.3 45.9 46.9	47 51 49 59 42 42 42 Lg 58 50 49 49 55 69	39.2 37.7 35.3 24.7 24.7 Net Avg 39.3 42.0 36.0 41.2 36.4 37.0	0 0 0 0 0 0 0 0 0 0	0 0 6 1 1 1 0 0 0 0	1 1 1 1 1 1 1 1 1 1 1 1 1 1 1 1 1 1 1

CHRIS GARDOCKI

_	ocki's 2001 Gan					20 10 10	- 27	64	- 2.3
Date	Opponent	No	Yds	Avg	Lg	Net Avg	Blk	TB	12
	CINCINNATI	7	325	46.4	54	22,7	0	2	
2/2	TENNESSEE	7	300	42.9	48	38.1	0	0	
2/9	at New England	5	227	45.4	52	18.8	0	0	
	JACKSONVILLE	3	82	27.3	33	27.3	0	0	
	at Green Bay	7	303	43.3	57	37.0	0	1	
100,000	at Tennessee	3	119	39.7	50	37.0	0	0	
1/6	at Pittsburgh	7	263	37.6	45	34.5	0	0	
EASON	TOTALS	99	4,249	42.9	69	34.6	0	9	2
Gard	ocki's 2000 Gan	ne-by-Gar	ne Statistic	S	-6.0		3	25.00	
late	Opponent	No	Yds	Avg	Lg	Net Avg	Blk	TB	12
1/3	JACKSONVILLE	5	254	50.8	66	47.4	0	0	
/10	at Cincinnati	7	338	48.3	56	43.3	0	0	
1/17	PITTSBURGH	4	194	48.5	52	33.5	0	0	
1/24	at Oakland	5	224	44.8	57	38.2	0	1	
0/1	BALTIMORE	4	203	50.8	60	32.3	0	0	
0/8	at Arizona	7	295	42.1	61	35.6	0	1	
	at Denver	8	370	46.3	56	42.4	0	0	
	at Pittsburgh	8	382	47.8	54	37.4	0	0	
	CINCINNATI	8	339	42.4	57	37.3	0	1	
1/5	N.Y. GIANTS	6	295	49.2	63	44.2	0	0	
	NEW ENGLAND	6	252	42.0	50	33.5	0	0	
1/19	at Tennessee	8	367	45.9	50	31.3	0	0	
	at Baltimore	10	491	49.1	55	36.5	0	0	
2/3	at Jacksonville	12	517	43.1	67	35.6	0	1	
	PHILADELPHIA	3	116	38.7	46	27.0	0	1	
-	TENNESSEE	7	282	40.3	53	36.9	0	0	
EASON	TOTALS	108	4,919	45.5	67	37.3	0	5	2
Gard	ocki's 1999 Gan	ne-by-Gar	ne Statistic	31-					
ate	Opponent	No	Yds	Avg	Lg	Net Avg	Blk	TB	12
1/12	PITTSBURGH	6	285	47.5	60	38.0	0	2	
1/19	at Tennessee	5	239	47.8	55	42.0	0	0	
/26	at Baltimore	10	447	44.7	58	34.4	0	2	
0/3	NEW ENGLAND	9	393	43.6	53	35.3	0	2	
0/10	CINCINNATI	8	341	42.6	60	36,3	0	1	
0/17	at Jacksonville	7	248	35.4	54	26.7	0	2	
	at St. Louis	5	244	48.8	58	45.8	0	0	
0/31	at New Orleans	7	305	43.6	60	36.1	0	0	
1/7	BALTIMORE	8	366	45.8	55	37.1	0	1	
	The state of the s	8	347	43.4	61	32.5	0	0	
	CAROLINA	3	153	51.0	53	42.3	0	0	
	TENNESSEE	6	232	38.7	49	22.3	0	0	
2/5	at San Diego	5	223	44.6	54	32.6	0	0	
	at Cincinnati	5	223	44.6	51	26.4	0	0	
	JACKSONVILLE	8	340	42.5	52	34.6	0	1	
	INDIANAPOLIS	6	259	43.2	50	33.8	0	0	
EASON	TOTALS	106	4,645	43.8	61	34.6	0	11	2
Gard	ocki's 1998 Gan	ne-by-Gar	ne Statistic	S					-94
late	Opponent	No	Yds	Avg	Lg	Net Avg	Blk	ТВ	12
/6	MIAMI	3	136	45.3	54	42.0	0	0	
/13	at New England	6	252	42.0	52	29.0	0	2	
/20	at N.Y. Jets	6	270	45.0	56	37.7	0	1	
	NEW ORLEANS	6	276	46.0	58	39.2	0	0	
	SAN DIEGO	6	272	45.3	54	27.7	0	1	
	BUFFALO	3	115	38.3	42	37.7	0	0	
0/18	at San Francisco	5	229	45.8	53	39.2	0	0	
	NEW ENGLAND	7	304	43.4	51	40.4	0	0	
1/8	at Miami	6	271	45.0	55	35.5	0	2	
	N.Y. JETS	4	164	41.0	47	33.8	0	1	
1/15				40.0	0.0	42.2	n.	0	
1/22	at Buffalo	5	240	48.0	62	42.2	0		
1/22	at Buffalo at Baltimore	5 3 4	240 141 206	47.0 51.5	61 55	31.7 39.3	0	1 1	

FOOTBALL STAFF

PITTSBURGH Steelers

CHRIS GARDOCKI

Gard	locki's 1998 Gan	ne-by-Gar	ne Statistic	(Continued)					
Date	Opponent	No	Yds	Avg	Lg	Net Avg	Blk	TB	12
	CINCINNATI	4	213	53.3	58	47.5	0	0	
	at Seattle	4	183	45.8	57	43.3	0	0	
12/27	CAROLINA	7	311	44.4	53	36.1	0	1	13
SEASO	N TOTALS	79	3,583	45.4	62	37.1	0	10	23
Gard	locki's 1997 Gan	ne-by-Gar	ne Statistic	;					
Date	Opponent	No	Yds	Avg	Lg	Net Avg	Blk	TB	120
3/31	at Miami	5	217	43.4	49	40.2	0	0	i
9/7	NEW ENGLAND	6	302	50.3	59	42.7	0	1	ě
1/14	SEATTLE	7	303	43.3	51	35.4	0	1	
/21	at Buffalo	6	254	42.3	47	34.1	0	0	3
0/5	N.Y. JETS	6	279	46.5	60	38.5	0	0	- 3
	at Pittsburgh	3	143	47.7	58	28.0	0	0	(
	BUFFALO	4	170	42.5	51	34.8	0	1	(1
	at San Diego	6	294	49.0	72	37.3	0	2	(
1/2	TAMPA BAY	3	143	47.7	53	14.7	0	0	0
	GREEN BAY	2	89 52	44.5 52.0	46 52	44.5 52.0	0	0	2
1/23	at Detroit	6	287	47.8	50	43.7	0	0	
1/30	at New England	3	134	44.7	53	19.0	0	1	(
2/7	at N.Y. Jets	5	196	39.2	45	29.0	0	0	
	MIAMI	1	35	35.0	35	32.0	0	0	C
	at Minnesota	3	136	45.3	57	40.0	0	0	1
	N TOTALS	67	3,034	45.3	72	36.2	0	6	18
Gard	locki's 1996 Gan	ne-bu-Gar	ne Statistic						
ate	Opponent	No	Yds	Avg	Lg	Net Avg	Blk	TB	120
/1	ARIZONA	3	116	38.7	45	35.7	0	0	0
/8	at N.Y. Jets	5	249	49.8	55	48.2	0	0	3
/15	at Dallas	2	101	50.5	51	44.5	0	0	1
/23	MIAMI	4	186	46.5	52	45.3	0	0	2
0/6	at Buffalo	12	551	45.9	55	39.6	0	1	4
0/13	BALTIMORE	5	219	43.8	56	38.8	0	0	2
0/20	NEW ENGLAND	2	99	49.5	57	26.5	0	0	(
0/27	at Washington	3	153	51.0	55	24.7	0	0	1
1/3	SAN DIEGO	1	60	60.0	60	47.0	0	0	(
	at Miami	4	184	46.0	56	40.5	0	0	1
	N.Y. JETS	4	189	47.3	61	47.3	0	0	4
1/24	Carried Control	5	225	45.0	54	33.2	0	0	1
2/1	BUFFALO	8	370	46.3	53	41.3	0	1	4
2/5	PHILADELPHIA	4	171	42.8	53	32.8	0	0	0
	at Kansas City	3	135	45.0 32.3	48	40.3	0	0	0
	at Cincinnati N TOTALS	3 68	97 3,105	45.7	61	30.7 39.0	0	0	23
	SEASON	00	5,105	45.0	01	33.0	Ů.		6.5
	at Pittsburgh	8	339	42.4	49	32.8	0	0	ž
OSTS	EASON TOTALS	8	339	42.4	49	32.8	0	0	2
Gard	locki's 1995 Gan	ne-by-Ga	ne Statistic	,					
Date	Opponent	No	Yds	Avg	Lg	Net Avg	Blk	TB	120
1/3	CINCINNATI	1	55	55.0	55	55.0	0	0	1
1/10	at N.Y. Jets	1	48	48.0	48	47.0	0	0	(
	at Buffalo	7	307	43.9	69	36.1	0	2	3
0/1	ST. LOUIS	5	186	37.2	45	23.2	0	0	ž
0/8	at Miami SAN FRANCISCO	2	102 146	51.0 48.7	51 50	42.5 38.3	0		(
	at L.A. Raiders	6	226	37.7	48	31.7	0	0	
	N.Y. JETS	5	239	47.8	55	41.8	0	0	
	BUFFALO	5	240	48.0	53	33.4	0	0	1
	at New Orleans	3	128	42.7	48	35.0	0	1	
	at New England	4	164	41.0	47	34.5	0	0	10
	MIAMI	2	66	33.0	36	33.0	0	1	1
	Comment of the								
12/3	at Carolina	8	337	42.1	53	28.8	0	0	

CHRIS GARDOCKI

Date	Opponent	No	Yds	Avg	Lg	Net Avg	Blk	TB	120
	SAN DIEGO	3	135	45.0	51	35.3	0	0	(
	NEW ENGLAND	6	216	36.0	45	25.8	0	2	
	TOTALS	63	2,681	42.6	69	33.4	0	7	16
	EASON								
	at San Diego	5	187	37.4	39	33.4	0	1	ć
	Kansas City	6	219	36.5	47	30.8	0	0	1
	Pittsburgh	-4	200	50.0	53	31.8	0	1	0
	ASON TOTALS	15	606	40.4	53	31.9	0	2	3
Cord	ocki's 1994 Gam	o-bu-Ga	ma Statistic		-				
		_	THE REAL PROPERTY.	10/					_
	Opponent	No	Yds	Avg	Lg	Net Avg	Blk	TB	120
	TAMPA BAY	6	245	40.8	45	35.0	0	1	0
	at Philadelphia	6	221	36.8	48	28.3	0	0	1
	MINNESOTA	4	129	32.3	40	27.3	0	1	1
	at N.Y. Jets	5	203	40.6	53	38.2	0	0	3
	BUFFALO	5	186	37.2	49	21.8	0	1	2
	NEW DRLEANS	3	111	37.0	44	30.0	0	1	1
	at Detroit	5	253 175	42.2	51 57	38.3	0	1	3
	GREEN BAY	5	165	35.0 33.0	47	31.0 30.2	0	1	1
	at Tampa Bay at Miami	4	155	38.8	46	34.3	0	0	2
	DETROIT	2	78	39.0	51	34.3	0	0	1
	at Arizona	3	121	40.3	46	35.7	0	0	1
	at Minnesota	5	174	34.8	44	34.8	0	0	2
	at Green Bay	6	228	38.0	43	33.5	0	0	2
	L.A. RAMS	5	224	44.8	53	34.2	0	1	1
	NEW ENGLAND	6	203	33.8	42	30.5	0	1	1
	TOTALS	76	2,871	37.8	57	32.4	0	9	23
	EASON	, 0	2,011	51.0	31	52.4		3	LJ
1/1	at Minnesota	3	116	38.7	45	38.7	0	0	1
1/7	at San Francisco	4	147	36.8	50	35.3	0	0	0
	ASON TOTALS	7	263	37.6	50	36.7	0	0	1
				- 0.00	-				
Gard	ocki's 1993 Gam	ie-by-6ai	me Statustic	5					
	Opponent	No	Yds	Avg	Lg	Net Avg	Blk	TB	120
	N.Y. GIANTS	5	199	39.8	51	39.8	0	0	1
	at Minnesota	8	306	38.3	49	38.3	0	0	3
	TAMPA BAY	4	176	44.0	55	44.0	0	0	3
	ATLANTA	6	239	39.8	55	36.5	0	1	3
	at Philadelphia	7	225	32.1	50	32.1	0	0	4
	MINNESOTA	6	231	38.5	47	38.5	0	0	0
	at Green Bay	4	187	46.8	56	46.8	0	0	2
	L.A. RAIDERS	6	218	36.3	43 39	36.3	0	0	1
	at San Diego	4	113 149	37.7 37.3	41	37.7 37.3	0	0	1
	at Kansas City at Detroit	5	163	32.6	47	32.6	0	0	0
	GREEN BAY	4	155	38.8	49	38.8	0	0	2
	at Tampa Bau	5	179	35.8	45	35.8	0	0	1
	DENVER	5	206	41.2	58	41.2	0	0	2
	DETROIT	3	135	45.0	53	38.3	0	1	2
	at L.A. Rams	5	199	39.8	51	39.8	0	0	0
	TOTALS	80	3.080	38.5	58	36.6	0	2	28
Cana	ocki's 1992 Gam	-	- Constanta	P-17.4-4		7.800	- 107		
	Market Street Street Street Street		SALES CONTRACTOR						
	Opponent	No	Yds	Avg	Lg	Net Avg	Blk	TB	120
	DETROIT	4	173	43.3	50	33.3	0	2	2
	at New Orleans	6	255	42.5	47	40.3	0	0	3
	N.Y. GIANTS	4	169	42.3	44	42.3	0	0	0
	ATLANTA	Б	253	42.2	61	38.8	0	1	2
	at Minnesota	4	179	44.8	46	44.8	0	0	0
10/10	TAMPA BAY	4	182	45.5	50	40.5	0	1	0
						20.2			
10/25	at Green Bay MINNESOTA	5	191 252	38.2 42.0	48 52	38.2 38.7	0	0	1 0

CHRIS GARDOCKI

D	0	Mari	V.) -	4	1.0	Mar Non	DIL	70	120
Date	Opponent	No	Yds	Avg	Lg	Net Avg 40.3	Blk	TB	
11/8	CINCINNATI	3	121	40.3 42.6	45	40.3	0	0	15
11/15		5	213 181	45.3	49 56	35.3	0	-	
	GREEN BAY	4		1000			0	2	-
1/29	at Cleveland	6	261	43.5	52	43.5	0	0	
12/7	at Houston	4	161	40.3	50	40.3	0	0	i
		5	213	42.6	48	38.6	0	1	10
	at Detroit	6	283	47.2	53	43.8	0	1	1
	at Dallas	7	306	43.7	56	43.7	0	0	2
SEASO	N TOTALS	79	3,393	42.9	61	36.2	0	9	19
Gard	locki's 1991 Gam	ne-by-Ga	me Statistic						
Date	Opponent	No	Yds	Avg	Lg	Net Avg	Blk	TB	120
9/1	MINNESOTA				INACTIVE				
9/8	at Tampa Bay				INACTIVE				
9/15	N.Y. GIANTS				INACTIVE				
3/23	N.Y. JETS				INACTIVE				
9/29	at Buffalo				INACTIVE				
10/6	WASHINGTON				INACTIVE				
10/17	at Green Bay				INACTIVE				
10/27	at New Orleans				INACTIVE				
11/4	DETROIT				INACTIVE				
11/11	at Minnesota				INACTIVE				
11/17	at Indianapolis				INACTIVE				
1/24	MIAMI				INACTIVE				
11/28	at Detroit	0	0	0.0	_	0.0	0	0	(
12/8	GREEN BAY	0	0	0.0	-	0.0	0	0	
12/15	TAMPA BAY	0	0	0.0	-	0.0	0	0	. (
12/23	at San Francisco	0	0	0.0	-	0.0	0	0	
EASO	N TOTALS	0	0	0.0		0.0	0	0	
POST	SEASON								
Date	Opponent	No	Yds	Avg	Lg	Net Avg	Blk	TB	120
12/29	DALLAS	0	0	0.0	_	0.0	0	0	

Gardocki's Career Statistics

POSTSEASON TOTALS

REGI	JLAR SEASON	4										
Year	Team	G	No	Yds	Avg	Opp Ret	Ret Yds	Net Avg	TB	In 20	Lg	Blk
1991	Chicago	4	0	0	-	0	0	0.0	0	0	0	0
1992	Chicago	16	79	3,393	42.9	38	351	36.2	9	19	61	0
1993	Chicago	16	80	3,080	38.5	22	115	36,6	2	28	58	0
1994	Chicago	16	76	2,871	37.8	26	225	32.4	9	23	57	0
1995	Indianapolis	16	63	2,681	42.6	37	436	33.4	7	16	69	0
1995	Indianapolis	16	68	3,105	45.7	38	413	39.0	2	23	61	0
1997	Indianapolis	16	67	3,034	45.3	43	491	36.2	6	18	72	0
1998	Indianapolis	16	79	3,583	45.4	42	451	37.1	10	23	62	0
1999	Cleveland	15	106	4,645	43.8	68	762	34.6	11	20	61	0
2000	Cleveland	16	108	4,919	45.5	69	793	37.3	5	25	67	0
2001	Cleveland	16	99	4,249	42.9	52	647	34.6	9	25	69	0
2002	Cleveland	16	81	3,388	41.8	42	408	35.3	6	27	59	0
2003	Cleveland	16	72	3,019	41.9	33	316	34.8	10	18	60	0
2004	Pittsburgh	16	67	2,879	43.0	34	252	37.4	6	24	61	0
2005	Pittsburgh	16	67	2,803	41.8	37	336	34.7	7	22	65	0
Totals		228	1,112	47,649	42.8	581	5,996	35.7	99	311	72	0
Steels	ers Totals	32	134	5.682	42.4	71	588	36.1	13	46	65	0

0.0

0

0.0

0

0

0

Additional statistics: Completed one of seven passes for 43 yards. Has converted 3-of-16 onside kick attempts: 0-3 in 1992, 1-1 in 1994, 1-4 in 1995, 0-1 in 1996, 1-4 in 1997, 1-3 in 1998. Has made 24 tackles in career: 2 in 1992, 1 in 1993, 2 in 1994, 3 in 1995, 2 in 1996, 3 in 1997, 1 in 1998, 1 in 1999, 3 in 2000, 2 in 2001, 2 in 2002, 1 in 2003, 0 in 2004, 1 in 2005. Fumbles-Lost: 1-0: 1-0 in 1993.



CHRIS GARDOCKI

Gardocki's Career Statistics (Continue	ed)
--	-----

POST	SEASON											
Year	Team	G	No	Yds	Avg	Opp Ret	Ret Yds	Net Avg	TB	In 20	Lg	BIR
1991	Chicago	1	0	0	0.0	0	0	0,0	0	0	0	0
1994	Chicago	2	7	263	37.6	2	6	36.7	0	1	.50	0
1995	Indianapolis	3	15	606	40.4	7	87	31.9	2	3	53	0
1996	Indianapolis	1	8	339	42.4	5	77	32.8	0	2	49	0
2002	Cleveland	1	7	270	38.6	4	77	24.7	1	1	42	0
2004	Pittsburgh	2	8	327	40,9	7	89	29.8	0	2	48	0
2005	Pittsburgh	4	18	789	43.8	8	40	37.2	4	7	60	0
Totals		14	63	2,594	41.2	33	376	33.3	7	16	60	0
Steele	rs Totals	6	26	1,116	42.9	15	129	34.9	4	9	60	0





Clark **Haggans**

(pronounced HAY-gins)

LINEBACKER

HEIGHT 6-4 • WEIGHT 243 • COLLEGE Colorado State • BIRTHDATE January 10, 1977
BIRTHPLACE Torrance, CA • HOW ACQUIRED D5a-'00 [#137] • NFL EXPERIENCE 7th Year

PRO [76-30/10-6]: Drafted by the Steelers in the fifth round (137th overall) in 2000...had been a major contributor on special teams and as a backup linebacker during his first four seasons...has started 26 games the past two years...joins Joey Porter as one of two Colorado State teammates in the Steelers' linebacker corps.

2005 [13-13/4-4]: Started all 13 regular season games that he played in and all four postseason games...missed three games after having groin surgery prior to Week 5...finished with career highs in both tackles (60) and sacks (9.0)...his nine sacks were second on the team behind Joey Porter (10.5) and they tied for third among all NFL linebackers...had one sack in nine of the 13 games in which he played...forced four fumbles, which was also second on the team behind Porter...9/11 vs. Tennessee: Played in 35 defensive snaps...recorded one tackle and a quarterback sack...9/18 at Houston: Played 58 defensive snaps... registered five solo tackles, one sack and one forced fumble...9/25 vs. New England: Had one of the best games of his career...logged 73 snaps and set new career highs in total tackles [10] and solo tackles [8] ... also registered a sack for the third straight game and two forced fumbles... 10/10 at San Diego: Had groin surgery prior to the game and did not play... 10/16 vs. Jacksonville: Did not play...10/23 at Cincinnati: Did not play due to groin injury...10/31 vs. Baltimore: Saw his first action since a groin injury sidelined him for three games...started LOLB and finished with five

tackles [three solo]...logged 50 plays and also registered a sack for the fourth straight game which resulted in a three-yard loss...11/6 at Green Bay: Had three tackles while logging 50 defensive plays...11/13 vs. Cleveland: Recorded two tackles while logging 38 plays...had a sack for a loss of four yards and a quarterback hurry/pressure...11/20 at Baltimore: Recorded nine tackles (four solo) and a team-best sixth sack of the year for a loss of six yards...logged 67 snaps...11/28 at Indianapolis: Started at LOLB... logged 62 snaps and recorded six solo tackles and one quarterback hurry/pressure...12/4 vs. Cincinnati: Played 65 snaps and recorded five tackles (three solo) and a sack on a crucial third-down situation...added two quarterback hurries/pressures...12/11 vs. Chicago: Recorded four solo tackles and had a team-best eighth sack for a loss of eight yards while logging 57 plays...12/18 at Minnesota: Started at LOLB and recorded three tackles (one solo) and three quarterback hurries/pressures on 53 snaps... 12/24 at Cleveland: Logged 64 snaps and recorded five solo tackles...had a quarterback hurry/pressure and a sack for a loss of four yards...added a forced fumble...1/1 vs. Detroit: Started at LOLB ... recorded two tackles (one solo) and a defended one pass while logging 60 plays...AFC Wild Card Game 1/8 at Cincinnati: Started at LOLB and recorded four tackles (two solo), one tackle for a loss and one-half sack...AFC Divisional Game 1/15 at Indianapolis: Recorded three tackles (two solo)...teamed with Troy Polamalu to tackle Edgerrin James at the twoFOOTBALL STAFF

PITTSBURGH Steelers

CLARK HAGGANS

yard line to prevent a Colts' touchdown...AFC Championship Game 1/22 at Denver: Registered six tackles [five solo] while starting at ROLB...Super Bowl XL 2/5 vs. Seattle: Recorded five solo tackles and one pass defense...added a sack for a loss of four yards.

[13-13/2-2]: Fractured his hand while lifting weights prior to training camp...had surgery to repair a fracture in two fingers...began the season as a starter for the first time during his career...started 13 straight games before missing the final three games of the season with a hamstring injury...returned from injury to make his first postseason start. 9/12 vs. Oakland: Was very impressive in his first game as a full-time starter...led the team with two sacks and two caused fumbles...finished with six total tackles [three solo]...logged all 65 defensive plays...9/19 at Baltimore: Registered four tackles (three solo)...played all 64 defensive snaps...9/26 at Miami: Finished with four total tackles (three solo) ... also was credited with two quarterback hurries/pressures...logged all 61 defensive plays... 10/3 vs. Cincinnati: Finished with one solo tackle...also was credited with a quarterback hurry/pressure...played 66 defensive snaps...10/10 vs. Cleveland: Was credited with a recovered a fumble by Jeff Garcia late in the game to help secure the Steelers' win...finished with two tackles (one solo)... was credited with one guarterback hurry/pressure... played all 59 defensive snaps... 10/17 at Dallas: Registered four total tackles (two solo)...also was credited with two quarterback hurries/pressures...played all 63 defensive snaps...10/31 vs. New England: Was credited with two solo tackles and two guarterback hurries/pressures...11/7 vs. Philadelphia: Registered his fourth sack of the season and finished with four solo stops...11/14 at Cleveland: Finished with four total tackles (two solo)...also was credited with a quarterback hurry/pressure...played all 51 defensive snaps...11/21 at Cincinnati: Registered one assist...played all 46 defensive snaps...11/28 vs. Washington: Recorded two sacks in a game for the first time since the season opener, raising his season total to six...finished with five total tackles (four solo)... also was credited with two quarterback hurries/pressures...12/5 at Jacksonville: Registered his seventh sack of the season...finished with six total tackles [three solo] ... 12/12 vs. N.Y. Jets: Was having another solid game until aggravating a hamstring injury in the first quarter...did not return to action...finished with two solo tackles...AFC Divisional Playoff Game 1/15 vs. N.Y. Jets: Returned to active duty after missing three games with his hamstring injury to start his first postseason game...recorded the first postseason sack of his career and finished with seven total tackles (three solo)...also was credited with one pass defense...AFC Championship Game 1/23 vs. New England: Registered his second sack of the postseason for a seven-yard loss...finished with six total tackles (two solo).

[16-2]: Was named special teams captain for the first time in his career...finished with 12 total tackles (10 solo)...also was credited with one sack and 18 special teams tackles (eight solo)...9/7 vs.

Baltimore: Filled in masterfully for the injured Joey Porter in season-opener...finished with nine total tackles (seven solo), including a sack for three yards...also forced a fumble...10/26 vs. St. Louis: Made a key block on Antwaan Randle El's 84-yard punt return for a touchdown...was credited with one special teams assist...played five defensive snaps...11/2 at Seattle: Tied for team honors with three special teams tackles (one solo).

[16-1/2-0]: Had his role greatly expanded in 2002, serving as the team's pass-rushing specialist...finished with a season high 6.5 sacks during the regular season...was second on the team in special teams tackles [17] after leading the team in 2001 [23]...finished the season with 28 total tackles [23] solo) on defense...also was credited with one forced fumble...9/9 at New England: Logged 20 defensive plays in season opener...was credited with one tackle and a half sack, the first of his career ... 9/15 vs. Oakland: Played his most significant action to that point of his Steelers career, filling in for injured Kendrell Bell...played 46 defensive snaps...finished with a career high two sacks...also was credited with three total tackles...9/29 vs. Cleveland: Registered another half sack in his added role in place of Bell...played 23 defensive snaps...finished with one tackle...was credited with two quarterback hurries/pressures...10/6 at New Orleans: Played 12 defensive snaps...was credited with one quarterback hurry/pressure...also had one special teams assist... 10/13 at Cincinnati: Registered a half sack...logged 39 defensive plays...finished with six total tackles (five solo) ... also was credited with two quarterback hurries/pressures... 10/21 vs. Indianapolis: Was credited with two tackles (one solo) and a special teams assist...also had a pass defense and two quarterback hurries/pressures...played 32 defensive snaps... 10/27 at Baltimore: Registered another sack, giving him 4.5 for the season...also forced a fumble that was recovered by Dewayne Washington...finished with four total tackles (three solo)...also was credited with three quarterback hurries/pressures and two special

CLARK HAGGANS


teams tackles...11/3 at Cleveland: Finished with one tackle...also was credited with 1.5 sacks, three quarterback hurries/pressures and two solo special teams tackles...12/15 vs. Carolina: Recorded one tackle and a half sack...AFC Wild Card Game 1/5 vs. Cleveland: Was credited with two special teams tackles...AFC Divisional Playoff Game 1/11 at Tennessee: Finished with two tackles (one solo).

2001 [16-1/2-0]: Led the team with 23 special teams tackles...9/9 at Jacksonville: Played seven plays...was credited with one special teams tackle...1/6 vs. Cleveland: Made his first career start for the deactivated Joey Porter, who was resting his sore shoulder...finished with five tackles (three solo)...AFC Divisional Playoff Game 1/20 vs. Baltimore: Was credited with one special teams tackle...AFC Championship Game 1/27 vs. New England: Registered one special teams tackle.

(2-0): Dressed for just three games...finished the preseason as the Steelers' second-leading tackler, registering 17 total stops and 13 solo tackles...also had a sack and forced two fumbles...9/3 vs. Baltimore: Played exclusively on special teams...did not register a tackle... was deactivated for 12 consecutive weeks...12/10 at N.Y. Giants: Dressed for the first time in 13 weeks when Mike Vrabel was unable to play because of a knee injury... saw action only on special teams.

COLLEGE Played defensive end in college after walking on as a freshman and became Colorado State's all-time sacks leader (33). 1999: Finished with 87 tackles, 14 tackles for losses and eight sacks. 1998: Registered 66 tackles, including 14 tackles for losses and 11 sacks as a junior. 1997: Started every game and recorded 66 tackles (16 for losses) and 11 sacks. 1996: Registered 43 tackles, 10 stops for losses and three sacks. 1995: Redshirted as a walk-on...majored in art.

Played football, basketball and track at Peninsula High School in Torrance, Calif...earned three varsity letters in each sport...was named all-league as a tight end and a defensive tackle in 1993 and '94, respectively...also earned All-Division honors...helped Peninsula to league title in 1994...is the son of Ollie and Doris Haggans...has one sister...Full name: Clark Cromwell Haggans.



saw a	ction only on spe	cial teams.			1	1			
Hag	gans' 2005 Gam	e-by-Game	Statistics						
Date	Opponent	Ť	AT	TOT	Sack/YDS	INT	PD	FF	FF
9/11	TENNESSEE	1	0	1	1.0/0	0/0	0	0	(
9/18	at Houston	5	0	5	1.0/5	0/0	0	1	Ţ
9/25	NEW ENGLAND	8	2	10	1.0/7	0/0	0	2	(
10/10	at San Diego				INACTIVE				
10/16	JACKSONVILLE				INACTIVE				
10/23	at Cincinnati				INACTIVE				
10/31	BALTIMORE	3	2	5	1.0/3	0/0	0	0	0
11/6	at Green Bay	0	3	3	0.0/0	0/0	0	0	0
11/13	CLEVELAND	0	2	2	1,0/4	0/0	0	0	:0
11/20	at Baltimore	4	5	9	1.0/6	0/0	0	0	0
11/28	at Indianapolis	6	0	6	0.0/0	0/0	0	0	
12/4	CINCINNATI	3	2	5	1.0/5	0/0	0	0	0
12/11	CHICAGO	4	0	4	1.0/8	0/0	0	0	0
12/18	at Minnesota	1	2	3	0.0/0	0/0	0	0	0
12/24	at Cleveland	5	0	5	1.0/4	0/0	0	1	0
1/1	DETROIT	1	1	2	0.0/0	0/0	1	0	0
SEASO	IN TOTALS	41	19	60	9.0/42	0/0	1	4	0
POST	SEASON								
1/8	at Cincinnati	2	2	4	0.5/4.5	0/0	0	0	
1/15	at Indianapolis	2	1	3	0.0/0	0/0	0	0	
1/22	at Denver	5	1	6	0.0/0	0/0	0	0	C
22/5	SEATTLE	5	0	5	1.0/4	0/0	1	0	0
POSTS	EASON TOTALS	14	4	18	1.5/8.5	0/0	1	0	0
Hag	gans' 2004 Gam	e-by-Game	Statistics						
Date	Opponent	T	AT	TOT	Sack/YDS	INT	PD	FF	FF
9/12	DAKLAND	3	3	6	2.0/0	0/0	0	2	0
9/19	at Baltimore	3	1	4	0.0/0	0/0	0	0	0
9/26	at Miami	3	1	4	0.0/0	0/0	0	0	0

FOOTBALL STAFF

PITTSBURGH Steelers

CLARK HAGGANS

Hag	<mark>gans'</mark> 2004 Game	-by-Game	Statistics	Continued					
Date	Opponent	T	AT	TOT	Sack/YDS	INT	PD	FF	F
0/3	CINCINNATI	1	0	1	0.0/0	0/0	0	0	
0/10	CLEVELAND	1	1	2	0.0/0	0/0	0	0	
0/17	at Dallas	2	2	4	0.0/0	0/0	0	0	
10/31	NEW ENGLAND	2	0	2	0.0/0	0/0	0	0	
11/7	PHILADELPHIA	4	0	4	1.0/1	0/0	0	0	
11/14	at Cleveland	2	2	4	0.0/0	0/0	0	0	Ţ,
11/21	at Cincinnati	0	1	1	0.0/0	0/0	0	0	- 1
11/28	WASHINGTON	4	1	5	2.0/9	0/0	0	0	
12/5	at Jacksonville	3	3	6	1.0/5	0/0	0	0	
12/12	N.Y. JETS	2	0	2	0.0/0	0/0	0	0	
12/18	at N.Y. Giants				INACTIVE				
12/26	BALTIMORE				INACTIVE				
1/2	at Buffalo				INACTIVE				
SEASO	N TOTALS	30	15	45	6.0/15	0/0	0	2	
POST	SEASON								
1/15	N.Y. JETS	3	4	7	1.0/11	0/0	1	0	
1/23	NEW ENGLAND	2	4	6	1.0/7	0/0	0	0	- 1
POSTS	EASON TOTALS	5	8	13	2.0/18	0/0	1	0	
Han	gans' 2003 Game	bu Como	Canalisation		-	9 10		1000	7
Hag	gans 2003 Game	e-by-Game	Statistics						-
Date	Opponent	T	AT	TOT	Sack/YDS	INT	PD	FF	F
3/7	BALTIMORE	7	2	9	1.0/3	0/0	0	1	
9/14	at Kansas City	2	0	2	0.0/0	0/0	0	0	
9/21	at Cincinnati	1	0	1	0.0/0	0/0	0	0	
9/28	TENNESSEE	0	0	0	0.0/0	0/0	0	0	
10/5	CLEVELAND	0	0	0	0.0/0	0/0	0	0	
10/12	at Denver	0	0	0	0.0/0	0/0	0	0	
10/26	ST. LOUIS	0	0	0	0.0/0	0/0	0	0	
11/2	at Seattle	0	0	0	0.0/0	0/0	0	0	
11/9	ARIZONA	0	0	0	0.0/0	0/0	0	0	
11/17	at San Francisco	0	0	0	0.0/0	0/0	0	0	
11/23	at Cleveland	0	0	0	0.0/0	0/0	0	0	
11/30	CINCINNATI	0	0	0	0.0/0	0/0	0	0	
12/7	DAKLAND	0	0	0	0.0/0	0/0	0	0	
12/14	at N.Y. Jets	0	0	0	0.0/0	0/0	0	0	
12/21	SAN DIEGO	0	0	0	0.0/0	0/0	0	0	
12/28	at Baltimore	0	0	0	0.0/0	0/0	0	0	
SEASO	N TOTALS	10	2	12	1.0/3	0/0	0	1	
Una	gane! 2004 Com	bu Come	Centineline						
Hag	gans' 2001 Game	e-by-bame	Statistics			_			-
Date	Opponent	T	AT	TOT	Sack/YDS	INT	PD	FF	F
9/9	at New England	1	0	1	0.5/1.5	0/0	0	0	
9/15	OAKLAND	2	1	3	2.0/18	0/0	0	0	
9/29	CLEVELAND	1	0	1	0.5/3	0/0	1	0	
10/6	at New Orleans	0	0	0	0.0/0	0/0	0	0	
10/13	at Cincinnati	5	1	6	0.5/4.5	0/0	.0	0	
10/21	INDIANAPOLIS	1	1	2	0.0/0	0/0	1	0	
10/27	at Baltimore	3	1	4	1.0/5	0/0	.0	1	
11/3	at Cleveland	1	0	1	1.5/11	0/0	.0	0	
11/10	ATLANTA	1	0	1	0.0/0	0/0	0	0	
11/17	at Tennessee	2	0	2	0.0/0	0/0	0	0	
11/24	CINCINNATI	2	0	2.	0.0/0	0/0	0	0	
12/1	at Jacksonville	2	0	2	0.0/0	0/0	0	0	
12/8	HOUSTON	1	0	1.	0.0/0	0/0	0	0	
	CAROLINA	0	1	1	0.5/3	0/0	0	0	
	at Tampa Bay	0	0	0	0.0/0	0/0	0	0	
12/29	BALTIMORE	1	0	1	0.0/0	0/0	1	0	
	IN TOTALS	23	5	28	6.5/48	0/0	3	1	
SEASU	SEASON								
						70.0			
POST		0	0	0	0.0/0	0/0	0	0	
POST 1/5	CLEVELAND at Tennessee	0	0	0	0.0/0	0/0	0	0	



CLARK HAGGANS

Hag	gans' 200	1 Gam	ne-bu-G	ame St	atistic	s							
Date				ame ex	-		0.7	Sack/YDS			44	44	-
9/9	Opponent	ille	0		AT	,	OT	0.0/0		INT	PD	FF	F
9/30	at Jacksons at Buffalo	me	0		0		0	0.0/0		0/0	0	0	19
10/7	CINCINNATI		0		0		0	0.0/0		0/0	0	0	10
10/14		ī*	0		0		0	0.0/0		0/0	0	0	
		96	0		0		0	0.0/0		77.2	-	0	
	at Tampa Ba	iy.								0/0	0		
10/29 11/4			0		0		0	0.0/0		0/0	0	0	19
	BALTIMORE		0		0		0	0.0/0		0/0	0	0	13
	at Cleveland		0		0		0	0.0/0		0/0	0	0	1.0
	JACKSONVII		0		0		0	0.0/0		0/0	0	0	19
11/25		e	0		0		0	0.0/0		0/0	0	0	11
12/2	MINNESOTA		0		0		0	0.0/0		0/0	0	0	
12/9	N.Y. JETS		0		0		0	0.0/0		0/0	0	0	0)
	at Baltimore		0		0		0	0.0/0		0/0	0	0	1
	DETROIT		0		0		0	0.0/0		0/0	0	0	19
	at Cincinnat	i	0		0		0	0.0/0		0/0	0	0	
1/6	CLEVELAND		3		2		5	0.0/0		0/0	0	0	
	N TOTALS		3		2		5	0.0/0		0/0	0	0	
	SEASON												
1/20	BALTIMORE		0		0		0	0.0/0		0/0	0	0	
1/27	NEW ENGLA		0		0		0	0.0/0		0/0	0	0	- 1
POSTSI	EASON TOTAL	S	0		0		0	0.0/0		0/0	0	0	
Hag	gans' 200	0 Gam	ne-bu-G	ame St	atistic	S							
			_		-			c 1 a/pc	_	1110			_
Date	Opponent		T		AT	1	OT	Sack/YDS		INT	PD	FF	F
9/3	BALTIMORE		0		0		0	0.0/0		0/0	0	0	
3/17	at Cleveland	i						INACTIVE					
3/24	TENNESSEE							INACTIVE					
10/1	at Jacksony	ille						INACTIVE					
10/8	at N.Y. Jets							INACTIVE					
10/15	CINCINNATI							INACTIVE					
10/22	CLEVELAND							INACTIVE					
10/29	at Baltimore							INACTIVE					
11/5	at Tennesse	e						INACTIVE					
11/12	PHILADELPI	HA						INACTIVE					
11/19	JACKSONVII	LE						INACTIVE					
11/26	at Cincinnat	í						INACTIVE					
12/3	DAKLAND							INACTIVE					
	at N.Y. Giant	S	0		0		0	0.0/0		0/0	0	0	
	WASHINGTO						DI	D NOT PLAY					
	at San Diego							INACTIVE					
	N TOTALS		0		0		0	0.0/0		0/0	0	0	
Hag	gans' Care	or Str	stictice										
_		_	itiotics										
	LAR SEAS	ON											
TACKI			-		-	2.11		4.77	1200	22	4.0		
Year	Team		GP		S	Solo		Ast	Tot	Sp T	Sacks	FF	F
2000	Pittsburgh		2		0	0		0	0	0	0.0	0	
2001	Pittsburgh		16		1	3		2	5	23	0.0	0	
2002	Pittsburgh		16		1	23		5	28	12	6.5	1	
2003	Pittsburgh		16		2	10		2	12	18	1.0	1	
2004	Pittsburgh		13	1	3	30		15	45	0	6.0	2	
2005	Pittsburgh		13	1		41		19	60	0	9.0	4	
IFL To	tals		76	3	0	107		43	150	53	22.5	8	
NTER	CEPTIONS												
fear	Team	No	Yds	Avg	LG	TD	PD						
2000	Pittsburgh	0	0	0.0	9	0	0						
2001	Pittsburgh	0	0	0.0	_	0	0						
	Pittsburgh	0	0	0.0	-	0	0						
2002		0	0	0.0		0	3						
	Pittspuren	-				0	0						
2002	Pittsburgh	n	n	0.0	_								
	Pittsburgh Pittsburgh	0	0	0.0		0	1						

CLARK HAGGANS

POSTSEASON

2002

NFL Totals

Pittsburgh

2004 Pittsburgh

2005 Pittsburgh

Haggans' Career Statistics (Conti	nued
-----------------------------------	------

. 44.21	2CW2DH						
TACK	LES						
Year	Team		GP	G	S	Solo	1
2001	Pittsburgh		2	1	0	.0	
2002	Pittsburgh		2	17	0	1	
2004	Pittsburgh		2	13	2	5	
2005	Pittsburgh		4		4	14	
NFL To	itals		10	1	6	20	
INTER	RCEPTIONS						
Year	Team	No	Yds	Avg	LG	TD	PD
2001	Pittsburgh	0	0	0.0	-	0	0

0

0

0,0

0.0

0.0

0.0

- ·	
¥.	

0

0

0 0



0

0

O

0

2

Casey **Hampton**

FR

0

0

0

0

NOSE TACKLE

HEIGHT 6-1 • WEIGHT 325 • COLLEGE Texas • BIRTHDATE September 3, 1977
BIRTHPLACE Galveston, TX • HOW ACQUIRED 01-'01 [#19] • NFL EXPERIENCE 6th Year

Ast

0

13

Tot

0

2

13

18

33

SpT

2

2

Ó

Sacks

0/0

0.0

2.0

1.5

[70-64/8-8]: The Steelers first-round draft pick (19th overall) in 2001, Hampton quickly emerged as a force in the middle of the Steelers' defensive line...signed a five-year contract extension prior to the 2005 season...has earned two trips to the Pro Bowl [2004, 2006].

2005 [16-15/4-4]: Named team's co-MVP [along with Hines Ward)...finished the regular season with 43 tackles...helped Pittsburgh to rank first in the AFC in total defense and third in the NFL in rushing yards allowed per game...9/11 vs. Tennessee: Played 27 defensive snaps...registered two tackles...9/18 at Houston: Played 25 defensive snaps and recorded three solo tackles...9/25 vs. New England: Logged 44 snaps...recorded three tackles (two solo)...10/10 at San Diego: Started at nose tackle...played 40 defensive snaps...recorded one tackle and a quarterback hurry/pressure...10/16 vs. Jacksonville: Logged 48 snaps...recorded three tackles (two solo) and two quarterback hurries/pressures...10/23 at Cincinnati: Logged 31 snaps and recorded four tackles (one solo)...10/31 vs. Baltimore: Started at nose tackle...registered 44 snaps and recorded six tackles (two solo) and a tackle for a loss...11/6 at Green Bay: Logged 40 snaps and finished with five tackles (four solo)...also registered a quarterback hurry/pressure...11/13 vs. Cleveland: Started at NT...recorded two solo tackles while playing 30 snaps... 11/20 at Baltimore: Logged 57 snaps and recorded three tackles (two solo) and one tackle for a loss...11/28 at Indianapolis: Started at nose tackle...logged 27 plays and recorded five tackles (three solo)...12/4 vs. Cincinnati: Did not start for the first time this season because the team started the game in a nickel formation...logged 42 snaps and recorded one solo tackle...12/11 vs. Chicago: Had one solo tackle in 35 plays...12/18 at Minnesota: Started at NT and registered two assisted tackles in 30 plays... had one quarterback hurry/pressure and helped the defense record a safety...12/24 at Cleveland: Played 25 snaps and recorded one tackle...1/1 vs. Detroit: Started at nose tackle ... recorded one tackle while logging 34 plays...AFC Wild Card Game 1/8 at Cincinnati: Started at NT and recorded two solo tackles...helped limit Cincinnati to 84 total yards rushing...AFC Divisional Game 1/15 at Indianapolis: Started at NT but did not record a tackle...helped team hold the Colts to 58 yards rushing... AFC Championship Game 1/22 at Denver: Started at NT...recorded one solo tackle and recovered one fumble... Super Bowl XL 2/5 vs. Seattle: Started at NT and recorded four solo tackles...had his first career postseason sack for a loss of five yards.

(6-6): Was placed on reserved/injured list Oct. 20 after suffering knee injury in Oct. 17 game at Dall-las...9/12 vs. Dakland: Had a solid day...finished with two total tackles (one solo)...also was credited with two

quarterback hurries/pressures...played 45 defensive snaps...9/19 at Baltimore: Recorded six total tackles [three solo]...also was credited with one quarterback hurry/pressure...played 55 defensive snaps...9/26 at Miami: Finished with three total tackles (two solo)...also led the team with three quarterback hurries/pressures... played 48 defensive snaps...10/3 vs. Cincinnati: Finished with two solo tackles...played 53 defensive snaps...10/10 vs. Cleveland: Registered two total tackles (one solo)...also was credited with one quarterback hurry/pressure...played 38 defensive plays...10/17 at Dallas: Left the game late in the fourth quarter with a season-ending knee injury...finished with two tackles (one solo)...also was credited with a quarterback hurry/pressure...played 44 defensive snaps.

2005 [16-16]: Earned first trip to the Pro Bowl after recording a career-high 44 total tackles (32 solo stops)... also had one sack and two passes defensed...9/14 at Kansas City: Registered his only sack of the season for one yard...logged 50 defensive plays...9/28 vs. Tennessee: Finished with four tackles (three solo), including 2.5 tackles for no gain...logged 33 defensive snaps...10/12 at Denver: Was very disruptive and was perhaps the defensive player of the game...finished with three total tackles (two solo)...also was credited with one quarterback hurry/pressure and a pass defense...played 41 defensive snaps...11/2 at Seattle: Recorded four tackles (three solo)...12/21 vs. San Diego: Registered four tackles (three solo)...12/28 at Baltimore: Registered three solo tackles and a pass defense.

2002 [16-16/2-2]: Finished with 41 total tackles, including a career high two sacks...really came on strong during the latter part of the season... 10/6 at New Orleans: Had one of his best days of the early season... played 46 defensive snaps...finished with four tackles (two solo), including a tackle for a loss of one yard...also was credited with a quarterback hurry/pressure...10/13 at Cincinnati: Recovered the second fumble of his career-on a sack by Joey Porter-and ran 36 yards to set up a Steelers TD...played 33 defensive snaps...12/15 vs. Carolina: Was credited with one tackle...recorded his first career sack...finished with two total tackles... played 37 defensive snaps... 12/23 at Tampa Bay: Had a very active day...finished with three tackles (all solo)... also had his second sack in as many games and forced two fumbles...12/29 vs. Baltimore: Finished with one assist...AFC Wild Card Game 1/5 vs. Cleveland: Was instrumental in limiting the Browns to just 38 yards rushing...finished with three total tackles (one solo), one for a loss of a yard...AFC Division Playoff Game 1/11 at Tennessee: Forced a fumble on a hard tackle on Eddie

George that led to a Steelers' TD., finished with four total tackles (three solo)...also was credited with a pass defensed on a tipped pass.

2001 [16-11/2-2]: Started the final 11 games of the regular season plus the two postseason games...finished with 33 total tackles (26 solo stops) and one sack...also had a fumble recovery...9/9 at Jacksonville: Saw extensive playing time even though he did not start in the season-opener...played 27 defensive snaps...was credited with one quarterback hurry/pressure...9/30 at Buffalo: Split time with Kendrick Clancy...logged 23 defensive snaps and recorded two solo tackles... 10/29 vs. Tennessee: Made his first start as a pro...played 20 defensive snaps...finished with two solo tackles...11/4 vs. Baltimore: Started for the second straight game...logged 28 defensive plays...finished with four total tackles (three solo)...11/11 at Cleveland: Started his third straight game_recorded his first pro sack in the fourth quarter... played 36 defensive snaps...finished with three solo tackles...also had a guarterback hurry/pressure...11/18 vs. Jacksonville: Played well again in his fourth straight start...played 28 defensive snaps...recorded three solo tackles...also recovered the first fumble of his career on Jacksonville's last drive of the game to seal the Steelers' victory...AFC Divisional Playoff Game 1/20 vs. Baltimore: Had two assists...AFC Championship Game 1/27 vs. New England: Finished with two assists.

Started 37 consecutive games for the Longhorns...became the first defensive lineman to lead the team in tackles two consecutive seasons [1999-2000] ... recorded 329 tackles [177 solo] to rank 11th on the school's all-time list, the most by a down lineman since Steve McMichael totaled 369 [1976-79]...registered 9.5 sacks and 54 stops for losses...also registered 56 quarterback pressures and caused nine fumbles. 2000: Earned All-America firstteam honors as a senior from The Football Writers Association, The Sporting News, Walter Camp and The Sports Xchange...was a consensus All-Big 12 Conference firstteam selection and Defensive Player of the Year...posted 78 tackles (41 solo) with 3.5 sacks and 18 stops for losses...credited with 22 quarterback pressures. 1999: Was an All-America first-team selection by the Football Writers Association and Associated Press as a junior...received second-team honors from The Sporting News...was an All-Big 12 Conference second-team choice...named the team's Most Consistent Defensive Player for the second year in a row...received the Dr. Nasser Al-Rashid Strength and Conditioning Award...became the first Longhorn lineman since Brian Espinoza (118 in 1986) to lead the team in tackles, registering a career-high 101 tackles (50 solo)

CASEY HAMPTON

with three sacks and 21 stops for losses...was credited with 24 quarterback pressures...caused and recovered a pair of fumbles. 1998: Was an All-Big 12 Conference second-team choice...named the team's Most Consistent Defensive Player...started every game...recorded 60 tackles (29 solo) with two sacks and eight stops for losses...registered six quarterback pressures, five pass deflections and recovered one fumble. 1997: Appeared in three games before being granted a medical redshirt... finished with 13 tackles (6 solo), a forced fumble and a quarterback pressure. 1996: Played in every game as a true freshman, starting six at nose guard...recorded 77

tackles (51 solo), one sack and seven stops for losses... had three quarterback pressures and a forced fumble... majored in history.

PERSONAL Was an All-State Class 5A first-team selection and two-time District Defensive Player of the Year at Ball High [Galveston, Texas]...recorded 102 tackles with 12 sacks, two forced fumbles and a fumble recovery while also blocking three kicks as a senior...blocked three kicks and made 116 tackles as a junior...regularly volunteered at the Austin Children's Hospital...is the son of Ivory Anderson...Full name: Casey Hampton.

0.4.	0		17	TOT	Cook OVDC	INT	DD.	rr.	-
Date	Opponent	Ţ	AT	TOT	Sack/YDS	INT	PD	FF	FR
9/11	TENNESSEE	1	1	2	0.0/0	0/0	0	0	0
9/18	at Houston	3	0	3	0.0/0	0/0	0	0	0
9/25	NEW ENGLAND	2	1	3	0.0/0	0/0	0	0	0
	at San Diego	0	1	1	0.0/0	0/0	0	0	0
10/16		2	1	3	0.0/0	0/0	0	0	0
	at Cincinnati	1	3	4	0.0/0	0/0	0	0	0
	BALTIMORE	2	4	6	0.0/0	0/0	0	0	0
11/6	at Green Bay	4	1	5	0.0/0	0/0	0	0	(
	CLEVELAND	2	0	2	0,0/0	0/0	0	0	(
	at Baltimore	2	1	3	0.0/0	0/0	0	0	(
11/28	at Indianapolis	3	2	5	0.0/0	0/0	0	0	C
12/4	CINCINNATI	1	0	1	0.0/0	0/0	0	0	0
12/11	CHICAGO	1	0	1	0.0/0	0/0	0	0	0
12/18	at Minnesota	0	2	2	0.0/0	0/0	0	0	0
12/24	at Cleveland	0	1	1	0.0/0	0/0	0	0	(
1/1	DETROIT	0	1	1	0.0/0	0/0	0	0	(
SEASO	N TOTALS	24	19	43	0.0/0	0/0	0	0	0
POST	SEASON								
1/8	at Cincinnati	2	0	2	0.0/0	0/0	0	0	0
1/15	at Indianapolis	0	0	0	0.0/0	0/0	0	0	0
1/22	at Denver	1	0	1	0.0/0	0/0	0	0	3
2/5	SEATTLE	4	0	4	1.0/5	0/0	0	0	0
POSTS	EASON TOTALS	7	0	7	1.0/5	0/0	0	0	1
Ham	pton's 2004 Gar	ne-by-Gam	e Statistics						
Date	Opponent	T	AT	TOT	Sack/YDS	INT	PD	FF	FR
9/12	DAKLAND	1	1	2	0.0/0	0/0	0	0	0
9/19	at Baltimore	3	3	6	0.0/0	0/0	0	0	C
9/26	at Miami	2	1	3	0.0/0	0/0	0	0	0
10/3	CINCINNATI	2	0	2	0.0/0	0/0	D	0	0
	CLEVELAND	1	1	2	0,0/0	0/0	D	0	
10/17	at Dallas	1	1	2	0.0/0	0/0	0	0	
	NEW ENGLAND		RESE	RVED/INJ					
11/7	PHILADELPHIA		RESE	RVED/INJ	URED				
11/14			RESE	RVED/INJ	URED				
11/21				RVED/INJ					
	WASHINGTON			RVED/INJ					
12/5	at Jacksonville			RVED/INJ					
	N.Y. JETS			RVED/INJ					
	at N.Y. Giants			RVED/INJ					
	BALTIMORE			RVED/INJ					
1/2	at Buffalo		110000	RVED/INJ	College College				
	N TOTALS	10	7	17	0.0/0	0/0	0	0	
-	T. ST. SOFT	10		Ar	0.070	0/0	ņ	U	L
1/15	N.Y. JETS		per	RVED/INJ	ILPEO				
	DOLDERS		UE 21	DA FRALIES	W 15 % W				
1/23	NEW ENGLAND		RESI	RVED/INJ	URFO				




CASEY HAMPTON

Ham	pton's 2003 Gan	ne-by-Gam	e Statistics	5					
Date	Opponent	T	AT	TOT	Sack/YDS	INT	PD	FF	FI
9/7	BALTIMORE	2	0	2	0.0/0	0/0	0	0	(
3/14	at Kansas City	3	0	3	1.0/1	0/0	0	0	(
9/21	at Cincinnati	1	0	1	0.0/0	0/0	0	0	(
9/28	TENNESSEE	3	1	4	0.0/0	0/0	0	0	(
10/5	CLEVELAND	1	2	3	0.0/0	0/0	0	0	1
10/12		2	1	3	0.0/0	0/0	1	0	
10/26	711,770,71	1	0	1	0.0/0	0/0	0	0	(
1/2	at Seattle	3	1	4	0.0/0	0/0	0	0	(
1/9	ARIZONA	2	2	4	0.0/0	0/0	0	0	(
1/17		2	2	4	0.0/0	0/0	0	0	(
11/23		2	1	3	0.0/0	0/0	0	0	(
1/30		1	0	1	0.0/0	0/0	0	0	(
12/7	DAKLAND	0	1	1	0.0/0	0/0	0	0	(
12/15	at N.Y. Jets	3	0	3	0.0/0	0/0	0	0	(
12/21		3	1	4	0.0/0	0/0	0	0	(
	at Baltimore	3	0	3	0.0/0	0/0	1	0	(
EASU	N TOTALS	32	12	44	1.0/1	0/0	2	0	- (
Ham	ipton's 2002 Gan	ne-by-Gam	e Statistics						
Date	Opponent	T	AT	TOT	Sack/YDS	INT	PD	FF	FR
9/9	at New England	2	0	2	0.0/0	0/0	0	0	
9/15	DAKLAND	1	0	1	0.0/0	0/0	0	0	C
9/29	CLEVELAND	3	2	5	0.0/0	0/0	0	0	
10/6	at New Orleans	2	2	4	0.0/0	0/0	0	0	C
10/13	at Cincinnati	1	0	1	0.0/0	0/0	0	0	1
10/21	INDIANAPOLIS	2	0	2	0.0/0	0/0	0	0	C
10/27	at Baltimore	2	0	2	0.0/0	0/0	0	0	(
1/3	at Cleveland	1	2	3	0.0/0	0/0	0	0	0
1/10	ATLANTA	3	0	3	0.0/0	0/0	0	0	0
1/17	200 00000000000000000000000000000000000	2	1	3	0.0/0	0/0	0	0	0
1/24		2	1	3	0.0/0	0/0	0	0	0
12/1	at Jacksonville	5	0	2	0.0/0	0/0	0	0	0
12/8	HOUSTON	2	2	4	0.0/0	0/0	0	0	. 0
	CAROLINA	2	0	2	1.0/8	0/0	0	0	(
	at Tampa Bay	3	0	3	1.0/5	0/0	0	5	(
	BALTIMORE	0	1	1	0.0/0	0/0	0	0	0
	N TOTALS	30	11	41	2.0/13	0/0	0	2	1
	SEASON		-	-	0.0.0	0.10			
/5	CLEVELAND at Tennessee	3	2	3	0.0/0	0/0	0	0	0
	EASON TOTALS	4	3	7	0.0/0	0/0	1	1 1	0
-		-	-		0.070	0/0	*	•	_
_	pton's 2001 Gan	ne-by-Gam	e Statistics						
ate	Opponent	T	AT	TOT	Sack/YDS	INT	PD	FF	FR
9/9	at Jacksonville	0	0	0	0.0/0	0/0	0	0	0
3/30	at Buffalo	2	0	2	0.0/0	0/0	0	0	0
0/7	CINCINNATI	2	0	2	0.0/0	0/0	0	0	0
0/14	at Kansas City	0	1	1	0.0/0	0/0	0	0	0
0/21	at Tampa Bay	3	1	4	0.0/0	0/0	0	0	0
0/29	TENNESSEE	2	0	2	0.0/0	0/0	0	0	0
1/4	BALTIMORE	3	0	4	0.0/0	0/0	0	0	0
1/11	at Cleveland	3	0	3	1.0/6	0/0	0	0	0
1/18	JACKSONVILLE at Tennessee	0	1	1	0.0/0	0/0	0	0	1
	MINNESOTA			0		20.2	0	-	(
2/2	N.Y. JETS	0	0	1	0.0/0	0/0	0	0	(
	at Baltimore	1	1	2	0.0/0	0/0	0	0	(
2/16		3	0	3	0.0/0	0/0	0	0	
					0.0/0	U/U	U	U	- 0
2/23	DETROIT at Cincinnati				0.0/0	0/0	n	0	n
	at Cincinnati CLEVELAND	3	1 0	4	0.0/0	0/0	0	0	0



CASEY HAMPTON

poer	SEASON												
Date	Opponent		T		AT	1	OT	Sack/Y	ns	INT	PD	FF	FF
1/20	BALTIMORE		0		2		2	0.0		0/0	0	0	(
1/27	NEW ENGLA	ND	0		2		2	0.0		0/0	0	0	
	EASON TOTAL	7.5	0		4		4	0.0		0/0	0	0	C
Han	pton's Car	eer S	tatistics										
REGL	LAR SEASI	ON											
TACK	LES												
Year	Team		GP	G	S	Salo		Ast	Tot	Sp T	Sacks	FF	FF
2001	Pittsburgh		16	1	1	26		7	33	0	1.0	0	1
2002	Pittsburgh		16	1	6	30		11	41	0	2.0	2	1
2003	Pittsburgh		16	1		31		13	44	0	1.0	0	(
2004	Pittsburgh		6		6	10		7	17	0	0.0	0	(
2005	Pittsburgh		16	1		24		19	43	0	0.0	0	(
NFL TO	tals CEPTIONS		70	6	4	121		57	178	0	4.0	2	i
Year	Team	No	Yds	Avg	LG	TD	PD						
2001	Pittsburgh	0	0	0.0	-	0	0						
2002	Pittsburgh	0	0	0.0	-	0	0						
2003	Pittsburgh	0	0	0.0	-	0	5						
2004	Pittsburgh	0	0	0.0	-	0	0						
2005	Pittsburgh	0	0	0.0	-	0	0						
NFL To	itals	0	0	0.0	-	0	2						
POST	SEASON												
TACK	LES												
Year	Team		GP	G	S	Solo		Ast	Tot	SpT	Sacks	FF	FF
2001	Pittsburgh		2	7	2	0		4	4	0	0.0	0	-{
2002	Pittsburgh		2	Ä	2	4		3	7	0	0.0	0	(
2004	Pittsburgh					F	RESER	VE/INJU	RED				
2005	Pittsburgh		A		4	7		0	7	0	1.0	0	1.0
NFL To	itals		8	10	В	11		7	18	0	1.0	0	1
INTER	RCEPTIONS												
Year	Team	No	Yds	Avg	LG	TD	PD						
2001	Pittsburgh	0	0	0.0	-	0	0						
2002	Pittsburgh	0	0	0.0	-	0	1						
2004	Pittsburgh		RES	ERVE/I	NJURE	D							
2005	Pittsburgh	0	0	0.0	_	0	0						
NFL To	itals	0	0	0.0	-	0	1						





James Harrison

LINEBACKER

HEIGHT 5-11 • WEIGHT 243 • COLLEGE Kent State • BIRTHDATE May 4, 1978
BIRTHPLACE Akron, OH • HOW ACQUIRED FA-'04 (7/26/04) • NFL EXPERIENCE 3rd Year

PRO (33-7/4-0): A tough, hard-hitting line-backer who re-joined the team just prior to training camp in 2004 after a year's absence when Clark Haggans broke his hand... originally joined the team as a rookie free agent in 2002...spent time on the Steelers' practice squad.

[16-3/2-0]: Played in all 16 games and two of the four postseason games...made three starts dur-

ing the regular season when Clark Haggans was sidelined with an injury...missed the AFC Divisional Playoff Game and the AFC Championship Game with an ankle injury...finished the season with a career-high 21 solo defensive tackles...posted three sacks on the year and also had his first career interception (Week 5 at San Diego)...9/11 vs. Tennessee: Played 18 defensive snaps...recorded two solo tackles...9/18 at Houston:

STEELERS HISTORY

JAMES HARRISON

Plaued three defensive snaps and recorded his first sack of the season...led team with three solo special teams tackles ... 9/25 vs. New England: Logged only three defensive snaps but registered a sack for a loss of eight yards...also had a special teams tackle...10/10 at San Diego: Started at LOLB in place of injured starter Clark Haggans...intercepted first career pass off of Drew Brees and returned it 25 yards...took 61 snaps and registered six defensive tackles (four solo), including three stops for loss and defensed one pass...10/16 vs. Jacksonville: Started for the second consecutive game at LOLB...played 74 snaps and finished with seven tackles (six solo)...had a sack for seven yards and two quarterback hurries/pressures...10/23 at Cincinnati: Started third straight game at LOLB for the injured Clark Haggans...recorded five tackles (three solo) and one tackle for a loss, also added a quarterback hurry/pressure and a pass defense while logging 57 snaps...10/31 vs. Baltimore: Saw action as backup OLB with the return of Clark Haggans... logged 25 snaps and finished with two solo tackles and a tackle for a loss ... 11/6 at Green Bay: Recorded one solo tackle on 20 snaps and added a solo special teams tackle...11/13 vs. Cleveland: Recorded two tackles (one solo) in 17 plays at LB...played on special teams and recorded three tackles (one solo)...11/20 at Baltimore: Recorded two tackles on 14 plays... added three special teams tackles [two solo]...11/28 at Indianapolis: Saw action as a reserve linebacker and on special teams...logged two snaps...12/4 vs. Cincinnati: Played on special teams and recorded one special teams tackle...12/11 vs. Chicago: Played on special teams and recorded two special teams tackles (one solo)...12/18 at Minnesota: Recorded one assisted tackle for a loss of one yard on his only snap on defense...on that play he stopped Ciatrick Fason on a third-and-one to hold the Vikings to a field goal...played on special teams...12/24 at Cleveland: Logged 17 plays ... recorded four special teams tackles (two solo) ... deflected a Kyle Richardson punt that traveled eight yards...made highlights when he slammed a fan to the ground for trespassing onto the field... 1/1 vs. Detroit: Logged one defensive snap...played on special teams but did not record a tackle... AFC Wild Card Game 1/8 at Cincinnati: Played on special teams...made one assisted tackle on special teams...injured right ankle in the first quarter while making tackle and did not return...AFC Divisional Game 1/15 at Indianapolis: Did not play due to ankle injury...AFC Championship Game 1/22 at Denver: Did not play due to ankle injury... Super Bowl XL 2/5 vs. Seattle: Led the special teams with three tackles (two solo).

2004 [16-4/2-0]: Saw action in all 16 games, starting four...had his first career TD on a fumble return at Buffalo (Week 17) ... finished the season with a careerhigh 25 special teams tackles ... 9/12 vs. Oakland: Tied Sean Morey for team honors with three special teams tackles (two solo)...9/19 at Baltimore: Had three special teams tackles...9/26 at Miami: Was credited with two special teams assists... 10/3 vs. Cincinnati: Was credited with two special teams assists...10/10 vs. Cleveland: Registered one special teams assist...10/17 at Dallas: Finished with two special teams tackles (one solo)...10/31 vs. New England: Registered one solo special teams tackle... 11/7 vs. Philadelphia: Was credited with one special teams assist 11/14 at Cleveland: Performed superblu when he was thrust into his first career start when Joey Porter was ejected prior to the game because of a pre-game brawl...registered his first quarterback sack...finished with six total tackles (five solo)...also was credited with a quarterback hurry/pressure and a pass defense...played 50 defensive snaps...11/21 at Cincinnati: Registered two special teams tackles (one solo)...11/28 vs. Washington: Had a big day on special teams, registering a team-high six special teams tackles (five solo)...12/5 at Jacksonville: Had one special teams assist...played one defensive snap...12/12 vs. N.Y. Jets: Produced another solid performance filling in for injured Clark Haggans...finished with six total tackles (four solo)...also was credited with one solo special teams tackle... 12/18 at N.Y. Giants: Made his second career start for Haggans... finished with five total tackles (two solo)...also was credited with one pass defensed...played 41 defensive snaps...12/26 vs. Baltimore: Had another strong game in place of the injured Haggans, finished with five total tackles (four solo)...also was credited with four quarterback hurries/pressures and two passes defensed...logged 53 defensive plays...1/2 at Buffalo: Scored his first career TD on a sack and forced fumble by Ricardo Colclough that he retrieved in midair and raced 18 yards for a score...also recorded three total tackles-all solo...logged 48 defensive plays...AFC Divisional Playoff Game 1/15 vs. N.Y. Jets: Led the team with three special teams tackles...AFC Championship Game 1/23/05 vs. New England: Was credited with two special teams tackles (one solo).

(0-0): Made final roster but was released two days later [9/13]...was signed to practice squad [9/17] but was eventually released (10/7) and did not play for the remainder of the season.

JAMES HARRISON

[1-0/0-0]: Originally joined team as a rookie free agent...was released Sept. 1 and then re-signed to the practice squad Sept. 3...was activated to roster Dec. 17 when running back Verron Haynes was placed on the reserve/injured list...dressed in the final regular season game and played special teams...was inactive for both postseason games.

COLLEGE Was an All-MAC First Team selection at outside linebacker in 2001...finished third in the league's Defensive Player of the Year balloting...registered 98 tackles (72 solo), three interceptions, five passes defensed, forced three fumbles and recovered one fumble...led the MAC with 15 quarterback sacks and ranked second in the conference with 20 tackles for losses...was named the team's Outstanding Defensive Player in 2000 and 2001...led team with 106 tackles (65 solo) and 13 tackles for a loss...moved into the starting lineup for the final three games of the 1999 season...finished fifth on the team with 67 tackles (42 solo)...led team with eight tackles for a loss...majored in general studies.

PERSONAL Attended Coventry High School in Akron, Ohio...is the son of Mildred and James Sr....Full name: James Harrison, Jr.

Date	Opponent	T	AT	TOT	Sack/YDS	INT	PD	FF	FF
9/11	TENNESSEE	2	0	2	0.0/0	0/0	0	0	
9/18	at Houston	1	0	1	1.0/4	0/0	0	0	15
9/25	NEW ENGLAND	1	0	1	1,0/8	0/0	0	0	9
	at San Diego	4	2	6	0.0/0	1/25	1	0	
10/16	JACKSONVILLE	6	1	7	1.0/7	0/0	0	0	9
10/23	at Cincinnati	3	2	5	0.0/0	0/0	1	0	- 3
10/31	BALTIMORE	2	0	2	0.0/0	0/0	0	0	3
11/6	at Green Bay	1	0	1	0.0/0	0/0	0	0	- 51
11/13	CLEVELAND	1	1	2	0.0/0	0/0	0	0	9
11/20	at Baltimore	0	2	2	0.0/0	0/0	0	0	
11/28		0	0	0	0.0/0	0/0	0	0	
12/4	CINCINNATI	0	0	0	0.0/0	0/0	0	0	
12/11		0	D	0	0.0/0	0/0	0	0	
	at Minnesota	0	1	1	0.0/0	0/0	D	0	
	at Cleveland	0	0	0	0.0/0	0/0	0	0	
1/1	DETROIT	D	0	D	0.0/0	0/0	0	0	1
	N TOTALS	21	9	30	3.0/19	1/25	2	0	
	SEASON		5	6.7					
1/8	at Cincinnati	0	0	0	0.0/0	0/0	0	0	
1/15	at Indianapolis				INACTIVE			-	
1/22	at Denver				INACTIVE				
	SEATTLE	0	0	0	0.0/0	0/0	0	0	
1114									
POSTS	EASON TOTALS	0	0	0	0.0/0	0/0	0	0	
POSTS		0	0		7.7	7.7			
POSTS Harr Date	EASON TOTALS rison's 2004 Gan Opponent	0 ne-by-Game T	O Statistics AT	TOT	0.0/0 Sack/YDS	0/0 INT	O PD	0 FF	F
POSTS Harr Date 9/12	EASON TOTALS rison's 2004 Gan Opponent OAKLAND	0 ne-by-Game T	O Statistics AT O	TOT D	0.0/0 Sack/YDS 0.0/0	0/0 INT 0	O PD O	O FF O	F
POSTS Harr Date 9/12	EASON TOTALS rison's 2004 Gan Opponent	0 ne-by-Game T 0 0	O Statistics AT O 0	0 TOT 0 0	0.0/0 Sack/YDS 0.0/0 0.0/0	0/0 INT 0	0 PD 0 0	0 FF 0	F
POSTS Harr Date 9/12 9/19 9/26	EASON TOTALS rison's 2004 Gan Opponent OAKLAND at Baltimore at Miami	0 ne-by-Game T 0 0	O Statistics AT O O	0 TOT 0 0	0.0/0 Sack/YDS 0.0/0 0.0/0 0.0/0	0/0 INT 0 0	0 PD 0 0	0 FF 0 0	F
POSTS Date 9/12 9/19 9/26	EASON TOTALS rison's 2004 Gan Opponent OAKLAND at Baltimore at Miami CINCINNATI	0 ne-by-Game T 0 0 0	O Statistics AT O O O	0 TOT 0 0	0.0/0 Sack/YDS 0.0/0 0.0/0 0.0/0 0.0/0	0/0 INT 0 0 0	0 PD 0 0	0 FF 0 0	F
POSTS Herr Date 9/12 9/19 9/26 10/3	EASON TOTALS rison's 2004 Gan Opponent OAKLAND at Baltimore at Miami CINCINNATI	0 ne-by-Game T 0 0	O Statistics AT O O	0 TOT 0 0 0	0.0/0 Sack/YDS 0.0/0 0.0/0 0.0/0 0.0/0	0/0 INT 0 0 0	0 PD 0 0	0 FF 0 0 0	F
Date 9/12 9/19 9/26 10/3 10/10	EASON TOTALS rison's 2004 Gan Opponent OAKLAND at Baltimore at Miami CINCINNATI	O ne-by-Game T O O O	O Statistics AT O O O O O O O O O O O O O O O O O O	TOT 0 0 0 0 0 0 0 0 0 0 0 0 0 0 0 0 0 0	0.0/0 Sack/YDS 0.0/0 0.0/0 0.0/0 0.0/0 0.0/0 0.0/0 0.0/0	0/0 INT 0 0 0 0	0 PD 0 0 0 0	0 FF 0 0 0	F
POSTS Harr Date 9/12 9/19 9/26 10/3 10/10 10/17	EASON TOTALS TISON'S 2004 Gam Opponent OAKLAND at Baltimore at Miami CINCINNATI CLEVELAND	o ne-by-Game T O O O	O Statistics AT O O O O O O O O O O O O O O O O O O	0 TOT 0 0 0	0.0/0 Sack/YDS 0.0/0 0.0/0 0.0/0 0.0/0 0.0/0 0.0/0 0.0/0 0.0/0	0/0 INT 0 0 0 0 0 0 0 0	0 PD 0 0 0 0	0 FF 0 0 0 0	F
POSTS Par Date 9/12 9/19 9/26 10/3 10/10 10/17 10/31 11/7	EASON TOTALS TISON'S 2004 Gan Opponent OAKLAND at Baltimore at Miami CINCINNATI CLEVELAND at Dallas NEW ENGLAND PHILADELPHIA	T D D D D D D D D D D D D D D D D D D D	O Statistics AT O O O O O O O O O O O O O O O O O O	0 TOT 0 0 0	0.0/0 Sack/YDS 0.0/0 0.0/0 0.0/0 0.0/0 0.0/0 0.0/0 0.0/0 0.0/0 0.0/0	0/0 INT 0 0 0 0 0 0 0	PD 0 0 0 0 0 0 0 0 0 0 0 0 0 0 0 0 0 0 0	FF 0 0 0 0 0 0 0 0 0 0 0 0 0 0 0 0 0 0	F
POSTS Par Date 9/12 9/19 9/26 10/3 10/10 10/17 10/31 11/7	EASON TOTALS ISON'S 2004 Gan Opponent OAKLAND at Baltimore at Miami CINCINNATI CLEVELAND at Dallas NEW ENGLAND	0 ne-by-Game 7 0 0 0 0 0	O Statistics AT O O O O O O O O O O O O O O O O O O	0 0 0 0 0 0	0.0/0 Sack/YDS 0.0/0 0.0/0 0.0/0 0.0/0 0.0/0 0.0/0 0.0/0 0.0/0 1.0/3	0/0 INT 0 0 0 0 0 0 0 0 0	PD 0 0 0 0 0 0 0 0 0 0 0 0 0 0 0 0 0 0 0	FF 0 0 0 0 0 0 0 0 0 0 0 0 0 0 0 0 0 0	F
POSTS Par Date 9/12 9/19 9/26 10/3 10/10 10/17 10/31 11/7	EASON TOTALS TISON'S 2004 Gan Opponent OAKLAND at Baltimore at Miami CINCINNATI CLEVELAND at Dallas NEW ENGLAND PHILADELPHIA at Cleveland	0 ne-by-Sam T 0 0 0 0	O Statistics AT O O O O O O O O O O O O O O O O O O	0 0 0 0 0 0 0	0.0/0 Sack/YDS 0.0/0 0.0/0 0.0/0 0.0/0 0.0/0 0.0/0 0.0/0 1.0/3 0.0/0	0/0 INT 0 0 0 0 0 0 0 0 0 0	PD 0 0 0 0 0 0 0 0 0 0 0 0 0 0 0 0 0 0 0	0 0 0 0 0 0	F
POSTS Posts Posts 9/12 9/19 9/26 10/3 10/10 10/17 11/14 11/21 11/28	EASON TOTALS ISON'S 2004 GAIN Opponent OAKLAND at Baltimore at Miami CINCINNATI CLEVELAND at Dallas NEW ENGLAND PHILADELPHIA at Cincinnati WASHINGTON	0 ne-by-Game T 0 0 0 0 0	0 Statistics AT 0 0 0 0 0 0 1 0 0 0 0 0 0 0 0 0 0 0 0	TOT 0 0 0 0 0 0 0 0 0 0 0 0 0 0 0 0 0 0	0.0/0 Sack/YDS 0.0/0 0.0/0 0.0/0 0.0/0 0.0/0 0.0/0 0.0/0 0.0/0 0.0/0 0.0/0 0.0/0 0.0/0 0.0/0	0/0 INT 0 0 0 0 0 0 0 0 0 0 0 0	PD 0 0 0 0 0 0 0 0 0 0 0 0 0 0 0 0 0 0 0	0 0 0 0 0 0 0	F
POSTS Posts Posts 9/12 9/19 9/26 10/3 10/10 10/17 11/14 11/21 11/28	EASON TOTALS TISON'S 2004 GEN Opponent OAKLAND at Baltimore at Miami CINCINNATI CLEVELAND at Dallas NEW ENGLAND PHILADELPHIA at Cleveland at Cincinnati	0 ne-by-Sam T 0 0 0 0	O Statistics AT O O O O O O O O O O O O O	TOT 0 0 0 0 0 0 0 0 0 0 0 0 0 0 0 0 0 0	0.0/0 Sack/YDS 0.0/0 0.0/0 0.0/0 0.0/0 0.0/0 0.0/0 0.0/0 0.0/0 0.0/0 0.0/0 0.0/0 0.0/0 0.0/0 0.0/0	0/0 INT 0 0 0 0 0 0 0 0 0 0 0 0 0 0 0 0 0 0 0	PD 0 0 0 0 0 0 0 0 0 0 0 0 0 0 0 0 0 0 0	FF 0 0 0 0 0 0 0 0 0 0 0 0 0 0 0 0 0 0	(F)
POSTS: Harr Date 9/12 9/19 9/26 10/3 10/10 10/17 11/14 11/21 11/28 12/5 12/12	TISON'S 2004 Gan Opponent OAKLAND at Baltimore at Miami CINCINNATI CLEVELAND at Dallas NEW ENGLAND PHILADELPHIA at Cleveland at Cincinnati WASHINGTON at Jacksonville NY, JETS	0 ne-by-Same T 0 0 0 0 0 0 0 0 0 0 0 0 0 0 0 0 0 0 0	0 Statistics AT 0 0 0 0 0 0 0 0 0 0 0 0 0 0 0 0 0 0	0 101 0 0 0 0 0 0 0 0	0.0/0 Sack/YDS 0.0/0 0.0/0 0.0/0 0.0/0 0.0/0 0.0/0 0.0/0 0.0/0 0.0/0 0.0/0 0.0/0 0.0/0 0.0/0 0.0/0 0.0/0	0/0 INT 0 0 0 0 0 0 0 0 0 0 0 0 0 0 0 0 0 0 0	PD 0 0 0 0 0 0 0 0 0 0 0 0 0 0 0 0 0 0 0	FF 0 0 0 0 0 0 0 0 0 0 0 0 0 0 0 0 0 0	(F)
POSTS Date 9/12 9/19 9/26 10/3 10/10 10/17 10/31 11/7 11/14 11/21 11/28 12/5 12/12	EASON TOTALS TISON'S 2004 GEN Opponent OAKLAND at Baltimore at Miami CINCINNATI CLEVELAND at Dallas NEW ENGLAND PHILADELPHIA at Cincinnati WASHINGTON at Jacksonville NY. JETS at NY. Giants	0 ne-by-Sam T 0 0 0 0 0 0 0 0	0 Statistics AT 0 0 0 0 0 0 0 0 0 0 0 0 0 0 0 0 0 0 0	0 TOT 0 0 0 0 0 0 0 0 0 0 0 0 0 0 0 0 0	0.0/0 Sack/YDS 0.0/0 0.0/0 0.0/0 0.0/0 0.0/0 0.0/0 0.0/0 0.0/0 0.0/0 0.0/0 0.0/0 0.0/0 0.0/0 0.0/0 0.0/0	0/0 INT 0 0 0 0 0 0 0 0 0 0 0 0 0 0 0 0 0 0 0	PD 0 0 0 0 0 0 0 0 0 0 0 0 0 0 0 0 0 0 0	FF 0 0 0 0 0 0 0 0 0 0 0 0 0 0 0 0 0 0	(F)
POSTS Date 9/12 9/19 9/26 10/3 10/10 10/17 11/14 11/21 11/28 12/5 12/12 12/18	EASON TOTALS ISON'S 2004 Gan Opponent OAKLAND at Baltimore at Miami CINCINNATI CLEVELAND at Dallas NEW ENGLAND PHILADELPHIA at Cleveland at Cincinnati WASHINGTON at Jacksonville N.JETS at N.Y. Giants BALTIMORE	0 ne-by-Same T 0 0 0 0 0 0 0 0 0 0 4 2 4	0 Statistics AT 0 0 0 0 0 0 0 0 0 0 0 0 0 0 0 0 0 0 0	0 TOT 0 0 0 0 0 0 0 0 0 0	0.0/0 Sack/YDS 0.0/0 0.0/0 0.0/0 0.0/0 0.0/0 0.0/0 0.0/0 0.0/0 0.0/0 0.0/0 0.0/0 0.0/0 0.0/0 0.0/0 0.0/0 0.0/0 0.0/0 0.0/0	0/0 INT 0 0 0 0 0 0 0 0 0 0 0 0 0 0 0 0 0 0 0	PD 0 0 0 0 0 0 0 0 0 0 0 0 0 0 0 0 0 0 0	FF 0 0 0 0 0 0 0 0 0 0 0 0 0 0 0 0 0 0	F
POSTS Date 9/12 9/19 9/26 10/3 10/10 10/17 10/31 11/7 11/14 11/21 11/21 12/18 12/5 12/12 12/18	EASON TOTALS (SON'S 2004 Gan Opponent DAKLAND at Baltimore at Miami CINCINNATI CLEVELAND at Dallas NEW ENGLAND PHILADELPHIA at Cleveland at Cincinnati WASHINGTON at Jacksonville N.Y. JETS at N.Y. Giants BALTIMORE at Buffalo	0 ne-by-Same T	0 Statistics AT 0 0 0 0 0 0 0 0 0 0 0 0 0 0 0 0 0 0 0	0 101 0 0 0 0 0 0 0 0 0 0 0 0 0 0 0 0 0	0.0/0 Sack/YDS 0.0/0	0/0 INT 0 0 0 0 0 0 0 0 0 0 0 0 0 0 0 0 0 0 0	PD 0 0 0 0 0 0 0 0 0 0 0 0 0 0 0 0 0 0 0	FF 0 0 0 0 0 0 0 0 0 0 0 0 0 0 0 0 0 0	F
POSTS Date 9/12 9/19 9/26 10/3 10/10 10/17 10/31 11/7 11/14 11/21 11/21 12/18 12/5 12/12 12/18	EASON TOTALS ISON'S 2004 Gan Opponent OAKLAND at Baltimore at Miami CINCINNATI CLEVELAND at Dallas NEW ENGLAND PHILADELPHIA at Cleveland at Cincinnati WASHINGTON at Jacksonville N.JETS at N.Y. Giants BALTIMORE	0 ne-by-Same T 0 0 0 0 0 0 0 0 0 0 4 2 4	0 Statistics AT 0 0 0 0 0 0 0 0 0 0 0 0 0 0 0 0 0 0 0	0 TOT 0 0 0 0 0 0 0 0 0 0	0.0/0 Sack/YDS 0.0/0 0.0/0 0.0/0 0.0/0 0.0/0 0.0/0 0.0/0 0.0/0 0.0/0 0.0/0 0.0/0 0.0/0 0.0/0 0.0/0 0.0/0 0.0/0 0.0/0 0.0/0	0/0 INT 0 0 0 0 0 0 0 0 0 0 0 0 0 0 0 0 0 0 0	PD 0 0 0 0 0 0 0 0 0 0 0 0 0 0 0 0 0 0 0	FF 0 0 0 0 0 0 0 0 0 0 0 0 0 0 0 0 0 0	F
POSTS: Date 9/12 9/19 9/26 10/3 10/10 10/17 11/14 11/21 11/21 12/18 12/26 1/2 SEASO	EASON TOTALS (SON'S 2004 Gan Opponent DAKLAND at Baltimore at Miami CINCINNATI CLEVELAND at Dallas NEW ENGLAND PHILADELPHIA at Cleveland at Cincinnati WASHINGTON at Jacksonville N.Y. JETS at N.Y. Giants BALTIMORE at Buffalo	0 ne-by-Same T	0 Statistics AT 0 0 0 0 0 0 0 0 0 0 0 0 0 0 0 0 0 0 0	0 TOT 0 0 0 0 0 0 0 0 0 0 0 0 0 0 0 0 0	0.0/0 Sack/YDS 0.0/0	0/0 INT 0 0 0 0 0 0 0 0 0 0 0 0 0 0 0 0 0 0 0	PD 0 0 0 0 0 0 0 0 0 0 0 0 0 0 0 0 0 0 0	FF 0 0 0 0 0 0 0 0 0 0 0 0 0 0 0 0 0 0	F
POSTS: Date 9/12 9/19 9/26 10/3 10/10 10/17 10/31 11/7 11/14 11/21 11/21 12/18 12/26 1/2 SEASO	EASON TOTALS TISON'S 2004 Gan Opponent OAKLAND at Baltimore at Miami CLINCINNATI CLEVELAND at Dallas NEW ENGLAND PHILADELPHIA at Cleveland at Cincinnati WASHINGTON at Jacksonville NY, JETS at NY, Giants BALTIMORE at BUffalo IN TOTALS	0 ne-by-Same T 0 0 0 0 0 0 0 0 0 0 0 0 0 0 0 0 0 0	0 Statistics AT 0 0 0 0 0 0 0 0 0 0 0 2 3 1 0 7	0 TOT 0 0 0 0 0 0 0 0 0 0 0 0 0 0 0 0 0	0.0/0 Sack/YDS 0.0/0	0/0 INT 0 0 0 0 0 0 0 0 0 0 0 0 0 0 0 0 0 0 0	PD 0 0 0 0 0 0 0 0 0 0 0 0 0 0 0 0 0 0 0	FF 0 0 0 0 0 0 0 0 0 0 0 0 0 0 0 0 0 0	FI
POSTS: Par Date 9/12 9/19 9/26 10/3 10/10 10/17 11/14 11/21 11/28 12/5 12/12 12/18 12/26 1/2 SEASO POST	EASON TOTALS TISON'S 2004 Gan Opponent DAKLAND at Baltimore at Miami CINCINNATI CLEVELAND at Dallas NEW ENGLAND PHILADELPHIA at Cleveland at Cincinnati WASHINGTON at Jacksonville NY. JETS at NY. Giants BALTIMORE at BUffalo IN TOTALS	0 ne-by-Same T 0 0 0 0 0 0 0 0 0 0 0 0 4 2 4 3 18	0 Statistics AT 0 0 0 0 0 0 0 0 0 0 0 0 0 0 0 0 0 0 0	0 TOT 0 0 0 0 0 0 0 0 0 0 0 0 0 0 0 0 0	0.0/0 Sack/YDS 0.0/0	0/0 INT 0 0 0 0 0 0 0 0 0 0 0 0 0 0 0 0 0 0 0	PD 0 0 0 0 0 0 0 0 0 0 0 0 0 0 0 0 0 0 0	FF 0 0 0 0 0 0 0 0 0 0 0 0 0 0 0 0 0 0	FI

JAMES HARRISON

	LARSEAS	אנ											
TACK	LES												
Year	Team		GP	G	S	Solo		Ast	Tot	Sp T	Sacks	FF	F
2002	Pittsburgh		1	16	0	0		0	0	0	0.0	0	
2003	Pittsburgh		0		0	0		0	0	0	0.0	0	1
2004	Pittsburgh		16		4	18		7	25	25	1.0	0	
2005	Pittsburgh		16		3	21		9	30	18	3.0	0	1
NFL To	tals		33		7	39		16	55	43	4.0	0	1
INTER	CEPTIONS												
Year	Team	No	Yds	Avg	LG	TD	PD						
2004	Pittsburgh	0	0	0.0	-	0	2						
2005	Pittsburgh	1	25	25.0	25	0	4						
NFL To	tals	1	25	25.0	25	0	6						
POST	SEASON												
TACK	LES									-			
Year	Team		GP	G	5	Solo		Ast	Tot	SpT	Sacks	FF	FF
2004	Pittsburgh		2		0	0		0	0	5	0.0	0	(
2005	Pittsburgh		2		0	0		0	0	4	0.0	0	(
NFL To	tals		4	1	0	0		0	0	9	0.0	0	(
Steele	rs Totals		4		0	0		0	0	9	0.0	0	(
INTER	CEPTIONS												
Year	Team	No	Yds	Avg	LG	TD	PD						
2002	Pittsburgh		IN	ACTIVE									
2004	Pittsburgh	0	0	0.0	-	0	0						
2005	Pittsburgh	0	0	0.0	-	0	0						
	tals	0	0	0.0		D	0						





Jeff Hartings Center

HEIGHT 6-3 • WEIGHT 295 • COLLEGE Penn State • BIRTHDATE September 7, 1972
BIRTHPLACE St. Henry, OH • HOW ACQUIRED UFA-'01 (3/8/01 from Detroit) • NFL EXPERIENCE 11th Year

[148-146/12-12]: Was one of the top free-agent acquisitions prior to the 2001 season and has been a stand-out center ever since...played his entire pro career at guard but moved to center in 2001 to replace future Hall of Famer Dermontti Dawson...has been selected to the past two Pro Bowls while also being named a first alternate in 1999, 2000, 2002, 2003...restructured his contract during the 2006 offseason...named to the Associated Press All-Pro First Team in 2004...originally selected in the first round [23rd overall] of the 1996 NFL Draft by the Detroit Lions.

2005 [16-16/4-4]: Started all 16 games for the third straight year at center...helped the Steelers rank third in the AFC and fifth in the NFL in rushing yards per game [138.9 avg.]...guided the way for first-year starter Willie Parker to eclipse the 1,000-yard rushing

mark for the first time in his career... 9/11 vs. Tennessee: Started at center...helped Parker set a team record with 161 rushing yards in a season opener...9/18 at Houston: Started at center...helped team rush for 135 yards, including 111 by Parker...9/25 vs. New England: Started at center... 10/10 at San Diego: Started at center...helped team control possession for 33:23...10/16 vs. Jacksonville: Started for the 40th straight time for the Steelers at center... 10/23 at Cincinnati: Started at center and helped the team compile 221 rushing yards while holding the ball for 35:29...10/31 vs. Baltimore: Started at center for the 42nd straight game... 11/13 vs. Cleveland: Started at center...helped the team rush for 159 yards on 41 carries (3.9 avg.) and possess the ball for 36:23...11/20 at Baltimore: Started at center for the 44th consecutive game with the Steelers...11/28 at Indianapolis:

JEFF HARTINGS

Started his 45th consecutive game at center... 12/4 vs. Cincinnati: Started at center... 12/11 vs. Chicago: Started at center and helped the team compile 190 yards on 46 carries (4.1 avg.) and two touchdowns... took out two defenders with a block that sprang Willie Parker on a 45-yard screen pass...12/18 at Minnesota: Started at center and helped the team compile 142 rushing yards and possess the ball for 36:48...12/24 at Cleveland: Started at center and helped the team rush for 209 yards on 35 rushes (6.0 avg.) ... 1/1 vs. Detroit: Started at center and helped team rush for 199 yards...AFC Wild Card Game 1/8 at Cincinnati: Started at Center and helped team gain 346 total yards on offense...AFC Divisional Game 1/15 at Indianapolis: Started at Center and helped team gain 295 yards, including 112 rushing...AFC Championship Game 1/22 at Denver: Started at Center and helped team gain 358 total yards on offense...Super Bowl XL 2/5 vs. Seattle: Started at Center and helped team compile 181 rushing yards on 33 carries (5.5 avg.) and two TDs, including the longest run from scrimmage in Super Bowl history (75-yard TD run by Willie Parker).

2004 [16-16/2-2]: Earned his first selection to the 2005 Pro Bowl...also earned first-team All-Pro honors by the Associated Press for the first time in his career... 9/12 vs. Oakland: Made his 45th start at center for the Steelers, his 19th straight regular season contest...9/26 at Miami: Helped pave the way for Duce Staley's first 100-yard rushing performance as a Steeler... 10/10 vs. Cleveland: Anchored offensive line that produced a third straight 100-yard rusher for the first time in two years... 10/31 vs. New England: Helped pave the way for Duce Staley's fourth 100-yard rushing performance and the Steelers' season-high 221 yards rushing...11/7 vs. Philadelphia: Anchored line that produced team's second straight 200-yard rushing performance and fifth 100-yard individual effort in six games... 11/14 at Cleveland: Produced another outstanding performance, including an individual 100-yard rusher for the third straight week ... 11/21 at Cincinnati: Was instrumental in a Steelers running back's fourth consecutive 100-yard rushing performance...12/26 vs. Baltimore: Helped pave the way for Jerome Bettis' sixth 100-yard rushing performance and the offense's fifth game with 400-plus yards in total offense.

[16-16]: Started all 16 games for the Steelers...11/23 at Cleveland: Left the game in the second quarter after sustaining a knee injury...12/7 vs. Oakland: Helped anchor the line that paved the way for the Steelers' first 100-yard rusher of the season

and yielded no sacks...12/21 vs. San Diego: Helped pave the way for Jerome Bettis' second 100-yard performance—second in three games—and the Steelers' 181 yards rushing.

2002 [12-11/2-2]: Missed five starts because of a nagging knee injury...was selected as a first alternate to the 2003 Pro Bowl for the second straight year... 10/6 at New Orleans: Started his 20th straight regular season game at center... 10/13 at Cincinnati: Made his 21st consecutive start at center...helped pave the way for the offense's season-high 211 yards rushing and Jerome Bettis' first 100-yard rushing performance of the season...10/21 vs. Indianapolis: Suffered a knee injury in the third quarter in Monday Night game...10/27 at Baltimore: Missed his first game as a Steeler...was inactive because of his knee injury... 11/3 at Cleveland: Dressed but did not play ... 11/10 vs. Atlanta: Helped the offense amass 645 yards in total offense ... helped pave the way for a second-consecutive 100yard performer...11/17 at Tennessee: Missed most of the second half after he aggravated his knee injury... was inactive because of his knee injury for two consecutive weeks...12/8 vs. Houston: Returned to active duty for the first time in three weeks...replaced Chukky Okobi in the fourth quarter... 12/15 vs. Carolina: Returned to the starting lineup for the first time in four weeks...12/29 vs. Baltimore: Helped pave the way for Amos Zereque's third 100-yard rushing performance of the season and the fourth for the Steelers...started both postseason games.

2001 (16-16/2-2): Was selected as a first alternate to the 2002 Pro Bowl...9/9 at Jacksonville: Made his first pro start at center and first as a Steeler in season opener...9/30 at Buffalo: Helped pave the way for Jerome Bettis' 47th career 100-yard rushing performance and the team's 170 total rushing yards... 10/7 vs. Cincinnati: Made third straight start at center...helped pave the way for Jerome Bettis' 100yard rushing performance...10/14 at Kansas City: Played extremely well...had an integral role in helping the Steelers compile their second straight 200-yard rushing performance and Jerome Bettis' third straight 100-yard game... 10/21 at Tampa Bay: Was solid in helping the Steelers produce a third straight 200-yard rushing performance and Jerome Bettis' fourth straight 100-yard game. 12/23 vs. Detroit: Helped pave the way for the Steelers' sixth 100-yard rushing performance of the season and the second consecutive 400-yard offensive performance (sixth overall)...1/6 vs. Cleveland: Helped lead the offense to its sixth 200-yard rushing performance of the season...AFC Di-

JEFF HARTINGS

visional Playoff Game 1/20 vs. Baltimore: Started his third postseason game of his pro career and first for the Steelers at center...AFC Championship Game 1/27/05 vs. New England: Started at center.

2000 [16-16]: Earned Eric Andolsek Top Offensive Lineman Award, voted by Detroit Lions teammates, for the second time in career (also in 1998)...12/17 at N.Y. Jets: Made biggest play in five-year career when he scored Lions' only touchdown in 10-7 win when he pounced on a fumble in end zone (James Stewart fumbled at one-yard line) with 5:43 left in game...also helped offensive unit gain a season-high 210 rushing yards on 44 attempts (James Stewart had career highs with 37 attempts for 164 yards)...12/10 at Green Bay: Was member of offensive line that did not allow a sack...11/19 at N.Y. Giants: Contributed to offensive line that allowed just one sack.

as one of the most consistent performers among all Lions...named Pro Bowl alternate for second consecutive season...one of only three Lions to start all 16 regular season games, in addition to NFC Wild Card Playoff Game at Washington (1/8)...was the only offensive lineman to start and finish every game.

[13-13]: Started all 13 games in which he appeared, missing three outings in mid-season with a sprained knee...voted by teammates as the 1998 Eric Andolsek Most Valuable Offensive Lineman...played at near-Pro Bowl level down the stretch of the year once he fully re-gained strength and endurance following the injury...named second-team All-NFL at midway point of '98 by *The Sporting News* and as an alternate on the 1999 NFC Pro Bowl squad.

year in the NFL...started at right guard for the Lions in every game...was part of line that contributed to Barry Sanders becoming only the third player in NFL history to rush for more than 2,000 yards in a single season... named by *Pro Football Weekly* as someone who is likely to ascend to Pro Bowl level of play within the next couple of years.

1996 (11-10): Enjoyed impressive rookie campaign, becoming starting right guard less than two weeks after reporting to team....10/6 vs. Atlanta: Saw first pro action only nine days after signing his contract... made remarkable transition learning offensive system (despite missing all of training camp) and started the season's final 10 games...was named to NFL All-Rookie team by both USA Today and College and Pro Football Newsweekly...10/13 at Oakland: Played yery well in

first pro start, squaring off against one of the league's toughest interior tackle combinations in Russell Maryland, Chester McGlockton and Jerry Ball.

Became only the 10th player in L school history (1994-95) to earn first-team All-America honors in consecutive years (last was offensive guard Steve Wisniewski, 1987-88)...joined wide receiver Bobby Engram as the first two Nittany Lions to earn All-Big Ten honors three times. 1995: Was an All-America first-team choice of The Poor Man's Guide to the NFL Draft, Walter Camp Foundation, United Press International and the American Football Coaches Association...was a semi-finalist for the Lombardi Award in '95...earned GTE/CoSIDA Academic All-District, National Football Foundation and Hall of Fame Scholar-Athlete, Hitachi/College Football Association Scholar-Athlete Team and Academic All-Big Ten selection...did not allow a sack his senior year as he posted 102 knockdowns...paved the way as the offense averaged 420.3 yards per game. 1994: Was first-team All-America choice as a junior by the Associated Press and Walter Camp, adding second-team honors by Football News, United Press International, College Sports Magazine and The Sporting News...also earned All-Big Ten and academic All-Conference accolades...started junior year at guard, paving the way for an offense that led the nation with an average of 520.2 yards in total offense and 47.8 points per game. 1993: Earned All-Big Ten first-team honors as a sophomore... earned a degree in marketing.



PERSONAL Was a two-time All-Conference selection, adding All-Ohio honors as a senior at St. Henry (Ohio) High School... was two-way lineman, leading the team to the state title in his senior year...recorded 200 tackles with 23 sacks during his prep career and participated in the '91 Ohio North-South All-Star Game...also lettered in track, performing in the shot put and discus...was one of 10 children (four brothers, five sisters)...brother, Scott, played football at Ohio Northern, and another brother, Joe, attended Penn State on a football scholarship...is from the same hometown (St. Henry, Ohio) as former Pro Bowl tackle, Jim Lachey, and former NFL quarterback, Bobby Hoying...Full Name: Jeff Hartings.

O.

2005 IN





Verron Haynes

(pronounced vuh-RON)
RUNNING BACK

HEIGHT 5-10 • WEIGHT 222 • COLLEGE Georgia • BIRTHDATE February 17, 1979
BIRTHPLACE Bronx, NY • HOW ACQUIRED D5-'02 [#166] • NFL EXPERIENCE 5th Year

PRO [53-0/6-0]: Has excelled as team's third-down back and on special teams...re-signed with the Steelers during the 2006 offseason...originally drafted in the fifth round [166th overall] by Pittsburgh in the 2002 NFL Draft.

2005 (14-0/4-0): Was one of seven draft choices to make the final 53-man roster... Played in 14 regular season and all four playoff games in a reserve role and on special teams...was third on the team in rushing, finishing with 274 yards on 74 carries (3.7 avg.) with three touchdowns...caught 11 passes out of the backfield for 113 yards [10.3 avg.], including a long of 18 yards...had five special teams tackles...9/11 vs. Tennessee: Rushed for 33 yards on 11 carries... scored first career rushing TD on a five-yard run in the third quarter ... 9/18 at Houston: Rushed seven times for 24 yards (3.4 avg.) and caught one pass for eight yards...9/25 vs. New England: Had two rushes for seven yards and had an 18-yard catch ... recorded one special teams tackle... 10/10 at San Diego: Saw action as a reserve running back and on special teams... caught one pass for four yards...recorded one special teams tackle... 10/16 vs. Jacksonville: Caught one pass for 11 yards and rushed twice for a loss of one yard [-1]...10/23 at Cincinnati: Matched a seasonhigh with 11 carries for 35 yards [3.2 avg.], including a long run of nine yards...10/31 vs. Baltimore: Saw action as a third-down back, had one rush for seven yards...11/6 at Green Bay: Had three rushes for 10 yards (3.3 avg.) and a long of six... 11/13 vs. Cleveland: Rushed nine times for 41 yards (4.6 avg.) with a long of 20 ... scored on a 10-yard touchdown run on a fourth-and-goal play...also caught two passes for 10 yards and a long of seven... 11/20 at Baltimore: Saw action as a reserve running back and had one carry for zero yards and one reception for 17 yards...also recorded two special teams tackles (one solo]...11/28 at Indianapolis: Was inactive for the first game all season (coach's decision)...12/4 vs. Cincinnati: Was inactive...12/11 vs. Chicago: Rushed four times for eight yards (2.0 avg.) with a long of four...caught two passes for 29 yards [14.5 avg.)...kept a Steelers' touchdown drive alive by converting a third-and-13 with a 16-yard screen pass in which he broke a few tackles...12/18 at Minnesota: Ran for 36 yards on nine carries (4.0 avg.) with a long of 10., 12/24 at Cleveland: Rushed for 57 yards on 10 carries [5.7 avg.] with a long of 16...scored on a 15-yard touchdown run in the third quarter...caught one pass for 13 yards...1/1 vs. Detroit: Rushed four times for 17 yards (4.3 avg.)...caught one pass for three yards...AFC Wild Card Game 1/8 at Cincinnati: Rushed for 46 yards on three carries [15.3 avg.), including a 26-yard attempt that was the longest of the game by either team...caught one pass for 14 yards...AFC Divisional Game 1/15 at Indianapolis: Rushed twice for eight yards and caught one pass for no yards...AFC Championship Game 1/22 at Denver: Saw action as a reserve running back...caught one pass for eight yards...Super Bowl XL 2/5 vs. Seattle: Rushed once for two yards and played on special teams.

2004 (13-0/2-0): Finished the regular season with 272 yards on 55 carries (5.0 avg.)...also had 18 receptions for 142 yards and two TDs...9/12 vs. Oakland: Had one carry for two yards...also was credited with one solo special teams tackle...9/19 at Baltimore: Finished with 34 yards on seven carries (4.9 avg.)...had a long of 12 yards...also had two receptions for six yards...had three special teams tackles...9/26 at Miami: Was the most effective running back for the Steelers during a torrential downpour...gained 34 yards on seven carries, including a long of 10 yards...10/3 vs. Cincinnati: Scored his first-career TD as a pro on an 11-yard pass from Ben Roethlisberger...finished with two carries for 15 yards and four receptions for 25 yards and a TD...also had a team-high three solo special teams tackles...10/10 vs. Cleveland: Rushed for six yards on two carries... had one reception for minus-one yard...also registered a team-high four special teams tackles (three solo]...10/17 at Dallas: Finished with two solo special teams tackles... 10/31 vs. New England: Gained 17 yards on three carries, a 5.7-yard average...also had two receptions for 18 yards...11/7 vs. Philadel-

VERRON HAYNES

phia: Had his most productive game of the season as a result of Duce Staleu's absence...finished with a then career-high 51 yards on 12 carries, a 4.3-yard average, and a long of 12 yards...also had two receptions for 44 yards, including a nifty 26-yard screen pass on the Steelers' third TD drive...11/14 at Cleveland: Was inactive due to his toe injury...11/21 at Cincinnati: Returned to active duty...finished with six yards on two carries... 11/28 vs. Washington: Had one carry for three yards and two receptions for 24 yards...12/5 at Jacksonville: Was deactivated because of a knee injury...12/18 at N.Y. Giants: Returned to action after missing two weeks and made a huge contribution...had 21 yards on two carries three receptions for 28 yards, including a 10-yard TD from Antwaan Randle El., 12/26 vs. Baltimore: Gave the Steelers a potent one-two punch...finished with a career-high 61 yards on eight carries for a 7.6-yard average, including a long of 14 yards...also had one reception for no gain...1/2 at Buffalo: Finished with 22 yards on eight carries...AFC Divisional Playoff Game 1/15 vs. N.Y. Jets: Had one carry for eight yards and one reception for two yards...converted a key first down on the game-clinching scoring drive with his run...AFC Championship Game 1/23 vs. New England: Finished with 28 yards on five carries (5.6 avg.) and one reception for 14 yards.

2003 [12-0]: Had an excellent preseason and emerged as the team's third running back...had a solid season in his limited time in 2003 as the third running back and on special teams...was placed on reserved/injured list for the second consecutive year after having season-ending knee surgery Dec. 10, 2003...finished with 63 yards on 20 carries...also had seven receptions for 57 yards...9/7 vs. Baltimore: Gained 18 yards on 11 carries...also had one reception for nine yards ... 9/14 at Kansas City: Had three receptions for 21 yards, including a long of 13...was credited with one solo special teams tackle...9/21 at Cincinnati: Was inactive due to a knee injury...9/28 vs. Tennessee: Returned to action after missing one game with a knee injury...had one carry for minus-two yards...10/12 at Denver: Finished second on the team behind Jerome Bettis with 20 yards on two carries...also had one reception for three yards...11/9 vs. Arizona: Totaled 15 yards on two rushing attempts, including a long run of 15 yards...also had one reception for 12 yards.

2002 [14-0]: Was one of seven draft picks to make the final 53-man roster, led the team with 18 special teams tackles, was placed on reserve/injured list on Dec. 17, 2002 with a fractured fibula... had 10 carries for 51 yards, including a long run of 20 yards...also caught three passes for 10 yards...9/9 at New England: Accumulated most of his playing time on special teams in season opener, 10/6 at New Orleans: Had a big game on special teams, recording three special teams tackles (one solo) ... 10/21 vs. Indianapolis: Recorded two special teams solo tackles...10/27 at Baltimore: Contributed on offense and special teams...had a nifty 20-yard run among the 23 yards he gained on three carries...also had two receptions for seven yards...11/3 at Cleveland: Had four rushing attempts for five yards...12/1 at Jacksonville: Gained 16 yards on a fake punt... also had a big day covering kicks...finished with three solo special teams tackles... 12/8 vs. Houston: Was credited with one solo special teams tackle...12/15 vs. Carolina: Had one reception for three yards...also was credited with one special teams assist.

Was a former walk-on who began his career at Western Kentucky before transferring to Georgia...was given an opportunity to show his running skills late in his senior year when injuries depleted the Bulldogs' ground game. 2001: Led team in rushing as a senior with 126 carries for 691 yards (5.5 avg.) and seven touchdowns... gained more than 100 yards in each of his last four games...rushed for 737 yards on 136 carries (5.4 avg.) and eight touchdowns in 21 regular season games ... compiled a 5.15 yards-per-carry average, second only to Herschel Walker's school career record of 5.29 yards (1980-82)...was a Super Sleeper Team and All-Southeastern Conference second-team selection by The National Sports Bureau...was elected by his teammates as the team captain at the conclusion of the regular season...added 242 yards and a pair of scores on 19 receptions (12.7 avg.) ... averaged 93.3 all-purpose yards per game, 2000: Started two games at fullback...played on special teams in every game in 1999 and 2000...majored in finance.

PERSONAL Was an All-City, All-Fulton County and All-Area selection, and named to the Atlanta Journal-Constitution North Fulton "Formidable Four" team as a senior at North Springs High School in Sandy Springs, Ga.... played running back and linebacker...selected as a member of the All-Northside Neighbor Football Team as a running back in 1996...received the 1996 North Springs High School VIP Award...selected Niketown Athlete of the Month and Year from four-county metro Atlanta area...won team MVP and Outstanding Run-

VERRON HAYNES

ning Back awards...rushed for 1,142 yards with 11 touchdowns and recorded 95 tackles, four fumble recoveries, and two interceptions in nine games as a senior...did not begin playing football until his junior year in 1995 when he rushed for 646 yards and four touchdowns...is the son of Harriett and Steve Nesbitt...Full name: Verron Ulric Haynes.

Haynes' Single G	ame High	IS
REGULAR SEASON		
Yards Rushing	61	[12/26/04 vs. Baltimore]
Rushing Attempts	12	[11/7/04 vs. Philadelphia]
Longest Run	20	[10/27/02 at Baltimore]
Receptions	4	[10/3/04 vs. Cleveland]
Yards Receiving	44	[11/7/04 vs. Philadelphia]
Longest Reception	26	[11/7/04 vs. Philadelphia]

		RU	ISHING					R	ECEIVING	G		
Date	Opponent	No	Yds	Avg	Lg	TD		Att	Yds	Avg	Lg	T
9/11	TENNESSEE	11	33	3.0	9	1		0	0	0.0	0	-
9/18	at Houston	7	24	3.4	7	0		1	8	8.0	8	
9/25	NEW ENGLAND	5	7	3.5	6	0		1	18	18.0	18	1
10/10	at San Diego	0	0	0.0	0	0		1	- 4	4.0	4	1
10/16	JACKSONVILLE	5	-1	-0.5	2	0		1	11	11.0	11	1
10/23	at Cincinnati	11	35	3.2	9	0		0	0	0.0	0	1
10/31	BALTIMORE	1	7	7.0	7	0		0	0	0.0	0	1
11/6	at Green Bay	3	10	3.3	6	0		0	0	0.0	0	- (
11/13	CLEVELAND	9	41	4.6	20	1		2	10	5.0	7	1
11/20	at Baltimore	1	0	0.0	0	0		1	17	17.0	17	1
11/28	at Indianapolis				IN	ACTIV	E					
12/4	CINCINNATI				IN	ACTIV	E					
12/11	CHICAGO	4	8	2.0	4	0		5	29	14.5	16	
12/18	at Minnesota	9	36	4.0	10	0		0	0	0.0	0	(
12/24	at Cleveland	10	57	5.7	16	1		1	13	13.0	13	
1/1	DETROIT	4	17	4.3	12	0		1	3	3.0	3	3
SEASO	N TOTALS	74	274	3.7	20	3		11	113	10.3	18	3
POST	SEASON											
1/8	at Cincinnati	3	46	15.3	26	0		1	14	14.0	14	-
1/15	at Indianapolis	2	8	4,0	5	0		1	0	0.0	0	
1/23	at Denver	0	0	0,0	0	0		1	8	8.0	8	
2/5	SEATTLE	1	2	2,0	5	0		0	0	0.0	0	
POSTS	EASON TOTALS	6	56	9,3	26	0		3	22	7.3	14	- 9
Hay	nes' 2004 Gar	ne-by-	Game S	tatistics				-			7	
7		RI	JSHING					F	RECEIVIN	G		
Date	Opponent	No	Yds	Avg	Lg	TD		Att	Yds	Avg	Lg	T
9/12	DAKLAND	1	5	2.0	5	0		1	-5	-2.0	-5	11
9/19	at Baltimore	7	34	4.9	12	0		2	6	3.0	4	- 1
9/26	at Miami	7	34	4.9	10	0		0	0	0.0	-	17
10/3	CINCINNATI	2	15	7.5	14	0		4	25	6.3	11t	
	CLEVEL AND	2	100	20	.4	n		+	4	4.75	4	

		RL	ISHING				F	ECEIVIN	G		
Date	Opponent	No	Yds	Avg	Lg	TD	Att	Yds	Avg	Lg	T
9/12	DAKLAND	1	2	2.0	2	0	1	-2	-2.0	-2	
9/19	at Baltimore	7	34	4.9	12	0	5	6	3.0	4	- 0
9/26	at Miami	7	34	4.9	10	0	0	0	0.0	-	- 17
10/3	CINCINNATI	2	15	7.5	14	0	4	25	6.3	11t	
10/10	CLEVELAND	2	6	3.0	4	0	1	-1	-1.0	-1	
10/17	at Dallas	0	0	0.0	-	0	0	0	0.0	-	
10/31	NEW ENGLAND	3	17	5.7	8	0	2	18	9.0	14	
11/7	PHILADELPHIA	12	51	4.3	12	0	2	44	22.0	26	
11/14	at Cleveland				1.0	ACTIVE					
11/21	at Cincinnati	2	6	3.0	3	0	0	0	0.0	-	
11/24	WASHINGTON	1	3	3.0	3	D	2	24	12.0	21	
12/5	at Jacksonville				18	ACTIVE					
12/12	N.Y. JETS				IN	ACTIVE					
12/18	at N.Y. Giants	2	21	10.5	18	0	3	28	9.3	10t	
12/26	BALTIMORE	8	61	7.6	14	0	1	0	0.0	0	
1/2	at Buffalo	8	22	2.8	11	0	0	0	0.0	-	
SEASO	N TOTALS	55	272	5.0	18	0	18	142	7.9	26	
POST	SEASON										
1/15	N.Y. JETS	1	8	8.0	8	0	1	2	2.0	2	
1/23	NEW ENGLAND	5	28	5.6	8	0	1	14	14.0	14	
POSTS	EASON TOTALS	6	36	6.0	8	0	2	16	8.0	14	

VERRON HAYNES

//14 at Kai //21 at Cin //21 at Cin //28 at Cin //28 at Cin //28 at Cin //20 colors //20 colors //20 at De //20 at Se //21 at Se //21 at Cin //23 at Cin //23 at Cin //24 at Cin //25 colors //26 at Bai //26 at Ne //29 clevi //29 clevi //29 clevi //29 clevi //29 clevi //29 at Bai //29 clevi //29 clevi //29 clevi //29 clevi //29 clevi //29 clevi //21 in Dibla //27 at Bai	IMORE INSAS City Incinnati NESSEE FELAND PRIVER POUIS PAINTE PONA INFORMATI INNATI ILAND IF, Jets DIEGO Intimore ALS 2002 Gaint PONENT	No 111 0 2 2 0 0 0 2 2 1 1 0 2 2 2 1 1 1 0 2 2 2 1 1 1 0 0 2 2 2 1 1 1 0 0 2 2 2 1 1 1 0 0 2 2 2 1 1 1 0 0 2 2 2 1 1 1 0 0 2 2 2 1 1 1 0 0 2 2 2 1 1 1 1	Yds 18 0 -2 0 20 0 15 9 -2 0 5 63 Same S SHING Yds 0 0	3.2 tatistics Avg 0.0	-2 -2 10 15 9 -2 -2 4 SERVE/	TD 0 0 0 IACTIVE 0 0 0 0 0 0 0 0 0 0 0 0 0 0 0 0 0 0 0	Att 1 3 3 0 0 0 1 1 0 0 0 1 1 0 0 1 1 7 7	Yds 9 21 0 0 3 0 0 12 0 12 0 12 7 0 0 12 0 0 12 0 0 12 0 0 12 0 0 12 0 0 12	Avg 9.0 7.0 0.0 0.0 3.0 0.0 0.0 0.0 0.0 0.0 12.0 0.0	Lg 9 13 3 12 12 Lg	1
V/7	IMORE INSAS City Incinnati NESSEE FELAND PRIVER POUIS PAINTE PONA INFORMATI INNATI ILAND IF, Jets DIEGO Intimore ALS 2002 Gaint PONENT	11 0 2 0 0 2 0 0 0 2 1 1 0 2 2 2 0 8 8 8 8 8 8 8 8 8 8 8 8 8 8 8	18 0 -2 0 20 0 15 9 -2 0 5 5 SAING STAING	1.6 0.0 -2.0 0.0 10.0 0.0 7.5 9.0 -2.0 0.0 2.5 RE RE 3.2 tatistics	2	O O O O O O O O O O O O O O O O O O O	1 3 0 0 1 0 1 0 0 1	9 21 0 0 3 0 0 12 0 0 12	9.0 7.0 0.0 0.0 3.0 0.0 0.0 12.0 0.0 12.0 0.0 12.0	9 13 3 12 12 13	
114	insas City incinnati NESSEE (FELAND PRIVET OUIS PARTIE ONA In Francisco eveland INNATI LAND Y. Jets DIEGO Oltimore ALS 2002 Gam Onent EW England LAND AND	0 0 2 0 0 0 2 1 1 0 2 2 20 e-by-6 Rus	0 .2 .0 .0 .0 .15 .9 .2 .0 .5 .5 .5	0.0 -2.0 0.0 10.0 0.0 0.0 7.5 9.0 -2.0 0.0 2.5 RE RE RE 3.2 tatistics	10	O CONTRACTIVE O CO	3 0 0 1 0 0 1 0 1	21 0 0 3 0 0 12 0 0 0 12	7.0 0.0 0.0 3.0 0.0 0.0 0.0 0.0 0.0 12.0	13 - 3 - 12 - 12	
//21 at Cin//28 TENN //28 TENN //28 TENN //29 TENN //20 CIEV! //20 at Seich //20 at Seich //21 at Cin//20 at C	ncinnati NESSEE //ELAND	1 0 2 0 0 0 2 1 1 1 0 2 2 2 2 2 2 2 2 2	-2 0 20 0 0 15 9 -2 0 5 5 5 5 5 5 5 5 5 5 5 5 5 6 3 6 3 6 5 6 3 6 5 6 5	-2.0 0.0 10.0 0.0 0.0 7.5 9.0 0.0 2.5 RE RE RE RE RE Avg 0.0	-2 -10 15 9 -2 -4 SERVE/ SERVE/ 15	ACTIVE O O O O O O O O O O O O O	0 0 1 0 0 1 0 0 0 1	0 0 3 0 0 12 0 0 12	0.0 0.0 3.0 0.0 12.0 0.0 12.0	3 - 12 - 12 - 12	
/28 TENN //25 CLEVI //26 ST. CLEVI //20 4 CLEVI //20 4 ST. CLEVI //21 1/3 at Cle //11 1/10 4 ST. CLEVI //11 5 ST. CLEVI //11	NESSEE VELAND DUIS DUIS DUIS DUIS DUIS DUIS DUIS DUI	2 0 0 2 1 1 0 2 2 2 2 2 8-by-6	0 20 0 0 15 9 -2 0 5	0.0 10.0 0.0 0.0 7.5 9.0 -2.0 0.0 2.5 RE RE 3.2	-2 -10 15 9 -2 -4 SERVE/ SERVE/ 15	O O O O O O O O O O O O O O O O O O O	0 1 0 0 1 0 0 1	0 3 0 0 12 0 0 0 12	0.0 3.0 0.0 0.0 12.0 0.0 0.0 12.0	3 - - 12 - - - 12	
0/5 CLEVI 0/12 at De. 0/12 at De. 0/26 ST.LC. 1/2 at Se. 1/9 ARIZCI 1/17 at Sai. 1/23 at Cle. 1/30 CINCI 2/7 OAKL 2/14 at N.Y. 2/21 SAN U. 2/214 at N.Y. 2/21 SAN U. 2/28 at Bai. EASON TOTA. Haynes' 2 at Copposite of the Coppos	ELAND Enver DUIS Enver DUIS Eattle DNA En Francisco eveland INNATI LAND Y. Jets DIEGO eltimore ALS 2002 Gaint DOEN ENVER England LAND AND AND AND AND AND AND AND AND AND	2 0 0 2 1 1 0 2 2 2 2 2 8-by-6	0 20 0 0 15 9 -2 0 5	0.0 10.0 0.0 0.0 7.5 9.0 -2.0 0.0 2.5 RE RE 3.2	10 — 15 9 -2 4 SERVE/SERVE/15 Lg	O O O O O O O O O O O O O O O O O O O	0 1 0 0 1 0 0 1	0 3 0 0 12 0 0 0 12	0.0 3.0 0.0 0.0 12.0 0.0 0.0 12.0	3 - - 12 - - - 12	
0/12 at De 0/26 ST. UC 1/2 at Se: 1/9 ARIZC 1/17 at Sai 1/13 at Cle 1/30 CINCI 2/7 OAKL 2/14 at Ny 2/21 SAN U 2/24 AT SAI EASON TOTA Haynes' 1/15 OAKL 1/29 CLEVI 0/13 at Cle 1/3 at Cle 1/3 at Cle 1/3 at Cle 1/3 at Cle 1/13 at Cle 1/14 at Cle 1/10 AT LAH 1/17 at Ter	enver DUIS partitle ONA In Francisco eveland INNATI LAND Y. Jets DIEGO Iltimore ALS 2002 Gaint DONNET DONNE	2 0 0 2 1 1 0 2 2 20 e-bu-s	20 0 0 15 9 -2 0 5 63 Game S SHING Yds	10.0 0.0 0.0 0.0 7.5 9.0 0.0 2.5 RE RE RE AVE 0.0	10 — 15 9 -2 4 SERVE/SERVE/15 Lg	O O O O O O O O O O O O O O O O O O O	1 0 0 1 0 0 0 1	3 0 0 12 0 0 12	3.0 0.0 0.0 12.0 0.0 0.0 12.0	3 - - 12 - - - 12	
0/26 ST.L0 1/2 at Set 1/2 at Set 1/3 at Cle 1/3 at Cle 1/3 at Cle 1/3 clnCl 2/7 OAKL 2/7 OAKL 2/21 SAN 0 2/21 SAN 0 2/28 at Bal EASON TOTA Hall 193 2/29 at New 1/15 OAKL 1/29 cl LEV 1/29 cat Set 1/30 at Cle 1/10 ATLAH 1/17 at Ter	DUIS partile ONA in Francisco eveland INNATI LAND Y, Jets DIEGO altimore ALS 2002 Calm onent ew England LAND	0 0 2 1 1 0 2 20 e-by-6 No 0	0 0 15 9 -2 0 5	0.0 0.0 7.5 9.0 -2.0 0.0 2.5 RE RE 3.2 Let listics	15 9 -2 4 SERVE/ SERVE/ 15	O O O O O O O O O O O O O O O O O O O	0 0 1 0 0 1	0 0 12 0 0 0 12	0.0 0.0 12.0 0.0 0.0 0.0 12.0	12 - 12	
1/2 at Se: 1/9 ARIZCI 1/9 ARIZCI 1/17 at Sai 1/23 at Cle 1/30 CINCI 2/7 OAKL 2/21 SAN U 2/28 at Bai EASON TOTA Haynes* At the Oppo 1/9 at New 1/15 OAKL 1/29 CLEVI 0/6 at New 1/0/21 INDIA 1/12 at Cle 1/1/10 ATLAH 1/1/17 at Ter	eattle ONA in Francisco eveland INNATI LAND Y. Jets DIEGO ultimore ALS 2002 Gam onent ew England LAND	20 20 20 20 8-by-6	0 15 9 -2 0 5 63 Same S SHING Yds	0.0 7.5 9.0 -2.0 0.0 2.5 RE RE 3.2 Extistics	15 9 -2 4 SERVE/ SERVE/ 15	O O O O O O O O O O O O O O O O O O O	0 1 0 0 0 1	0 12 0 0 0 12 12 57	0.0 12.0 0.0 0.0 0.0 12.0	12	
1/9 ARIZO 1/17 at Sai. 1/23 at Cle 1/23 at Cle 1/26 AT Cle 1/27 OAKL 2/74 at N.Y. 2/21 SAN U 2/2/8 at Bai EASON TOTA Haynes* OAKE 0/9 at Ne 1/15 OAKL 1/29 CLEVI 0/0/13 at Cle 0/0/21 INDIA 0/27 at Bai 1/10 ATLAH 1/1/17 at Ter	ONA un Francisco eveland INNATI LAND Y. Jets DIEGO ultimore ALS 2002 Gam onent ew England LAND	2 1 1 0 2 20 e-bu-s No 0	15 9 -2 0 5 63 Game St SHING Yds	7.5 9.0 -2.0 0.0 2.5 RE RE 3.2 tatistics	15 9 -2 4 SERVE/ SERVE/ 15	O D O O O O O O O O O O O O O O O O O O	1 0 0 1 7	12 0 0 0 12 57	12.0 0.0 0.0 0.0 12.0	12	
1/17 at Sai 1/23 at Cle 1/30 CINCI 1/30 CINCI 1/30 CINCI 2/70 DAKL 2/71 As NY 2/21 SAN IC 2/28 at Bai EASON TOTA Haynes' 2 1/35 OAKL 1/39 CLEVI 0/6 at Ne 0/13 at Cle 1/3 at Cle 1/3 at Cle 1/3 at Cle 1/10 ATLAH 1/10 ATLAH	eveland INNATI LAND Y, Jets DIEGO Iltimore ALS 2002 Gam Onent we England LAND	20 e-bu-s No 0	9 -2 0 5 5 5 63 63 Same St	9.0 -2.0 0.0 2.5 RE RE 3.2 Avg 0.0	9 -Z -4 SERVE/ SERVE/ SERVE/ 15	O O O O O O O O O O O O O O O O O O O	0 0 1 7 Att	0 0 0 12 57	0.0 0.0 0.0 12.0	12	
1/23 at Cle 1/30 CINCI 2/7 OAKL 2/7 OAKL 2/7 OAKL 2/21 SAN C 2/28 at Bal EASON TOTA Hayloss the Oppo 1/9 at New 1/15 OAKL 1/29 CLEVI 0/13 at Cle 1/3 at Cle 1/3 at Cle 1/3 at Cle 1/1/3 at Cle 1/1/10 ATLAH 1/1/17 at Ter	eveland INNATI LAND Y. Jets DIEGO altimore ALS 2002 Gam onent ww England LAND	20 e-by-s RU: No 0	-2 0 5 63 Same St SHING Yds	-2.0 0.0 2.5 RE RE 3.2 Avg 0.0	4 SERVE/ SERVE/ SERVE/ 15	O O O O O O O O O O O O O O O O O O O	0 0 1	0 0 12 57	0.0 0.0 12.0	12	
1/30 CINCI 2/7 DAKL 2/7 DAKL 2/14 at N.Y. 2/21 AN 16 2/21 SAN 16 2/22 at Bal EASON TOTA Haynes At Coppo 1/9 at Ne 1/15 OAKL 1/10 1/10 1/11 1/12 1/10 1/11 1/17 1/17 1/17 1/17 1/17 1/17	INNATI LAND Y. Jets DIEGO altimore ALS 2002 Gam onent ew England LAND	20 e-by-e Rus No 0	63 Same St SHING Yds 0	0.0 2.5 RE RE 3.2 Extistics Avg 0.0	4 SERVE/ SERVE/ SERVE/ 15	O O O O O O O O O O O O O O O O O O O	7 Att	0 12 57	0.0 12.0 8.2	13	
2/7 OAKL 2/14 an M/ 2/21 SAN IC 2/21 SAN IC 2/28 at Bai EASON TOTA Haynes* OAK Oppo //9 at Ne //15 OAKL //29 CLEV //09 CLEV //09 at Circ //29 CLEV //29 CLEV //29 CLEV //29 at Bai //21 INDIA //21 INDIA //21 at Circ //21 INDIA //21 AT LAT	AND Y. Jets DIEGO altimore ALS 2002 Game onent ew England AND	20 e-by-6 Rus No	63 Same St SHING Yds 0	2.5 RE RE 3.2 Estistics Avg 0.0	SERVE/ SERVE/ SERVE/ 15	O DESTRUCTION OF THE O	7 7 Att	57 SECEIVING	12.0 8.2	13	
2/14 at N.Y. 2/21 SAN (2./28 at Bal EASON TOTA Haynes' 1 at e Oppo //9 at Ne //15 OAKL //29 CLEV/ 0.0/6 at Ne 0.0/13 at Cle 1./3 at Cle 1./3 at Cle 1./10 ATLAH 1./17 at Ter	Y. Jets DIEGO DISTORE ALS 2002 Gam Denent EW England LAND	20 8-by-6 RUS No 0	63 Same Si SHING Yds 0	RE RE 3.2 tatistics Avg 0.0	SERVE/ SERVE/ SERVE/ 15	O STULINIVALO O STATEMINIVALO O O O O O O O O O O O O O O O O O O	7 Att	57 ECEIVINI	8.2 G	13	
2/21 SAN C 2/28 at Bal 2/28 at Bal 2/28 at Bal 2/29 at New 2/15 OAKL 2/29 CLEV/ 2/9 CLEV/ 2/0 0/6 at Ne 0/13 at Cie 1/3 at Cie 1/10 ATLAH 1/11 ATLAH	DIEGO altimore ALS 2002 Game onent ew England LAND	RUS No 0	Same St SHING Yds 0	3.2 tatistics Avg 0.0	SERVE/ SERVE/ 15	D D D D D D D D D D D D D D D D D D D	Att	ECEIVING	G		
2/28 at Bal EASON TOTA Haynes' Jate Oppo J/9 at New J/15 OAKL J/29 CLEVI J/29 cat New J/20 at Clev J/20 at Sal J/11 ATLAH J/12 at Ter	altimore ALS 2002 Game onent ew England LAND	RUS No 0	Same St SHING Yds 0	3.2 tatistics Avg 0.0	SERVE/ 15 Lg	O D TD	Att	ECEIVING	G		
Haynes 2 Jate Oppo 479 at Ne 1/15 OAKL 1/29 CLEV/ 0.0/6 at Ne 0.0/13 at Cin 0.0/21 in DIA 1.1/10 ATLAT 1.1/17 at Ter	2002 Game onent ew England	RUS No 0	Same St SHING Yds 0	3.2 tatistics Avg 0.0	15 Lg	O TD	Att	ECEIVING	G		
Date Oppo at Ne 1/15 OAKL 1/29 CLEV! 0/6 at Ne 0/21 INDIA 0/27 at Bal 1/3 at Cle 1/10 ATLAY 1/17 at Ter	2002 Gam onent ew England LAND	RUS No 0	Same St SHING Yds 0	Avg 0,0	Lg	TD	Att	ECEIVING	G		
Date Oppo 1/9 at New 1/15 OAKL 1/29 CLEVI 1/0/6 at New 1/13 at Circle 1/13 at Circle 1/10 ATLAN 1/17 at Ter	onent ew England	RUS No 0	SHING Yds 0	Avg 0,0	Lg	TD	Att	ECEIVING	G		
/9 at Ne //15 DAKL //29 CLEV/ .0/6 at Ne .0/13 at Cin .0/21 INDIA .0/27 at Bal .1/3 at Cle .1/10 ATLAN .1/17 at Ter	ew England LAND	No O O	Yds 0	0.0			Att			Lg	
/9 at Ne //15 DAKL //29 CLEV/ .0/6 at Ne .0/13 at Cin .0/21 INDIA .0/27 at Bal .1/3 at Cle .1/10 ATLAN .1/17 at Ter	ew England LAND	0	0	0.0				Yds	Avg	Lg	
0/15 OAKL 1/29 CLEVI 0.0/6 at Ne 0.0/13 at Cin 0.0/21 INDIA 0.0/27 at Bal 1.1/3 at Cle 1.1/10 ATLAN 1.1/17 at Ter	AND	0			-	0					
0/29 CLEVI 0/6 at Ne 0/13 at Cin 0/21 INDIA 0/27 at Bal 1/3 at Cie 1/10 ATLAN 1/17 at Ter			0	0.0			0	0	0.0	-	
.0/6 at Ne .0/13 at Cin .0/21 INDIA .0/27 at Bal .1/3 at Cle .1/10 ATLAN .1/17 at Ter	FI AND	0		0.0	-	0	0	0	0.0	-	
.0/13 at Cin .0/21 INDIA .0/27 at Bal .1/3 at Cle .1/10 ATLAN .1/17 at Ter	FFUILD	0	0	0.0	-	0	0	0	0.0	-	
0/21 INDIA 0/27 at Bal 1/3 at Cle 1/10 ATLAN 1/17 at Ter	ew Orleans	0	0	0.0	-	0	0	0	0.0	-	
.0/27 at Bal .1/3 at Cle .1/10 ATLAN .1/17 at Ter	ncinnati	2	7	3.5	6	0	0	0	0.0	-	
.1/3 at Cle .1/10 ATLAN .1/17 at Ter	ANAPOLIS	0	0	0.0	_	0	0	0	0.0	_	
1/10 ATLAN 1/17 at Ter	Itimore	3	23	7.7	20	0	2	7	3.5	7	
1/10 ATLAN 1/17 at Ter	eveland	4	5	1.3	3	0	0	0	0.0	_	
		0	0	0.0	-	0	0	0	0.0	_	
	nnessee	0	0	0.0	_	0	0	0	0.0	_	
		0	0	0.0	_	0	0	0	0.0	-	
	cksonville	1	16	16.0	16	0	0	0	0.0	_	
2/B HOUS		0	0	0.0	10	0	0	0	0.0		
2/15 CARO		0	0	0.0		0	1	3	3.0	3	
2/23 at Tar		-			SERVE	INJURED			5.0		
2/29 BALTI						INJURED					
EASON TOTA		10	51	5.1	20	0	3	10	3.3	7	
OSTSEAS		20		0.1	20		,	10	5.5		
	ELAND			RE	SERVE	INJURED					
	nnessee					INJURED					
OSTSEASON			. 4		4	* 1			- 2		
Haynes'											

Team	GP	GS	Att	Yds	Avg	Lg	TD	No	Yds	Avg	Lg	TD
Pittsburgh	14	0	10	51	5.1	20	0	3	10	3.3	7	0
Pittsburgh	12	0	20	63	3.2	15	0	7	57	8.2	13	0
Pittsburgh	13	0	55	272	5.0	18	0	18	142	7.9	26	2
Pittsburgh	14	0	74	274	3.7	20	3	11	113	10.3	18	0
tals	53	0	159	660	4.2	20	3	39	322	8.3	26	2
	Pittsburgh Pittsburgh Pittsburgh Pittsburgh	Pittsburgh 12 Pittsburgh 13 Pittsburgh 14	Pittsburgh 14 0 Pittsburgh 12 0 Pittsburgh 13 0 Pittsburgh 14 0	Pittsburgh 14 0 10 Pittsburgh 12 0 20 Pittsburgh 13 0 55 Pittsburgh 14 0 74	Pittsburgh 14 0 10 51 Pittsburgh 12 0 20 63 Pittsburgh 13 0 55 272 Pittsburgh 14 0 74 274	Pittsburgh 14 0 10 51 5.1 Pittsburgh 12 0 20 63 3.2 Pittsburgh 13 0 55 272 5.0 Pittsburgh 14 0 74 274 3.7	Pittsburgh 14 0 10 51 5.1 20 Pittsburgh 12 0 20 63 3.2 15 Pittsburgh 13 0 55 272 5.0 18 Pittsburgh 14 0 74 274 3.7 20	Pittsburgh 14 0 10 51 5.1 20 0 Pittsburgh 12 0 20 63 3.2 15 0 Pittsburgh 13 0 55 272 5.0 18 0 Pittsburgh 14 0 74 274 3.7 20 3	Pittsburgh 14 0 10 51 5.1 20 0 3 Pittsburgh 12 0 20 63 3.2 15 0 7 Pittsburgh 13 0 55 272 5.0 18 0 18 Pittsburgh 14 0 74 274 3.7 20 3 11	Pittsburgh 14 0 10 51 5.1 20 0 3 10 Pittsburgh 12 0 20 63 3.2 15 0 7 57 Pittsburgh 13 0 55 272 5.0 18 0 18 142 Pittsburgh 14 0 74 274 3.7 20 3 11 113	Pittsburgh 14 0 10 51 5.1 20 0 3 10 3.3 Pittsburgh 12 0 20 63 3.2 15 0 7 57 8.2 Pittsburgh 13 0 55 272 5.0 18 0 18 142 7.9 Pittsburgh 14 0 74 274 3.7 20 3 11 113 10.3	Pittsburgh 14 0 10 51 5.1 20 0 3 10 3.3 7 Pittsburgh 12 0 20 63 3.2 15 0 7 57 8.2 13 Pittsburgh 13 0 55 272 5.0 18 0 18 142 7.9 26 Pittsburgh 14 0 74 274 3.7 20 3 11 113 10.3 18

Additional statistics: Fumbles-Lost (4-3) – 0-0 in 2002, 2-2 in 2003, 0-0 in 2004, 2-1 in 2005.

 $Had one punt return for five yards in 2004. Special Teams tackles \ [41]: 18 in 2002, 4 in 2003, 14 in 2004, 5 in 2005.$

	$A \subseteq \Gamma$	

			R	USHIN	IG			F	RECEIVING	3			
Year	Team	GP	GS	Att	Yds	Avg	Lg	TD	No	Yds	Avg	Lg	TD
2002	Pittsburgh					R	SERV	E/INJURED			-		
2004	Pittsburgh	2	0	6	36	6.0	8	0	2	16	8.0	14	0
2005	Pittsburgh	4	0	6	56	9.3	26	0	3	22	7.3	14	0
NFL To	tals	6	0	12	92	7.7	26	0	5	38	7.6	14	0

FOOTBALL STAFF







Chris Hoke

NOSE TACKLE

HEIGHT 6-2 • WEIGHT 305 • COLLEGE Brigham Young • BIRTHDATE April 6, 1976 BIRTHPLACE Long Beach, Calif. • HOW ACQUIRED FA-'01 • NFL EXPERIENCE 6th Year

[29-10/6-2]: Earned a spot on the 53-man roster with a strong preseason performance during his rookie campaign (2001)...saw significant playing time for the first time in his career during the 2004 season... followed up by playing in 15-of-16 games in 2005 ... spent time during the 2002 season on the team's practice squad.

2005 [15-0/4-0]: Saw action in 15 games (inactive Week 12 at Indianapolis)...finished the season with five tackles (three solo)...9/11 vs. Tennessee: Played 13 snaps on defense and recorded one solo tackle...9/18 at Houston: Played 10 defensive snaps as a reserve...9/25 vs. New England: Logged seven snaps...10/10 at San Diego: Saw action as a reserve...played eight snaps and had one assisted tackle...10/16 vs. Jacksonville: Logged seven plays...10/23 at Cincinnati: Saw limited action as a reserve and on special teams...logged four defensive snaps and finished with two solo special teams tackles...10/31 vs. Baltimore: Saw action on eight snaps and on special teams...11/6 at Green Bay: Logged 10 snaps and recorded one solo tackle...11/13 vs. Cleveland: Logged seven plays and registered a quarterback hurry/pressure...11/20 at Baltimore: Logged seven plays and recorded one solo tackle...11/28 at Indianapolis: Was inactive for the first game all season [coach's decision]...12/4 vs. Cincinnati: Saw action on special teams...12/11 vs. Chicago: Logged five defensive plays but did not record a tackle...12/18 at Minnesota: Played five snaps on defense...saw action on special teams but did not record a tackle...12/24 at Cleveland: Logged 23 plays and recorded one tackle... 1/1 vs. Detroit: Saw action as a reserve defensive lineman and played seven snaps... recorded one quarterback hurry/pressure...AFC Wild Card Game 1/8 at Cincinnati: Recorded two tackles (one solo) and one QB sack while playing as a reserve NT_AFC Divisional Game 1/15 at Indianapolis: Played as a reserve NT but did not record a tackle... AFC Championship Game 1/22 at Denver: Saw action as a reserve NT...recorded one solo tackle...Super Bowl XL 2/5 vs. Seattle: Saw action as a reserve NT... recorded one solo tackle.

2004 (14-10/2-2): Filled in for a Steelers' starter Casey Hampton and performed superbly...started the final 10 regular season games when Hampton was lost for the year due to a season ending knee injury suffered in the Oct. 17 Dallas game...followed the regular season with a strong postseason...9/26 at Miami: Was active for the first time and played two defensive snaps...10/3 vs. Cincinnati: Played five defensive snaps...10/10 vs. Cleveland: Was credited with one quarterback hurry/pressure...played six defensive snaps... 10/17 at Dallas: Was credited with one quarterback hurry/pressure...logged 10 defensive plays... 10/31 vs. New England: Made his first pro start and performed well...registered one tackle... also was credited with a quarterback hurry/pressure... played 24 defensive snaps...11/7 vs. Philadelphia: Was credited with one assist and a team-high three quarterback hurries/pressures...played 21 defensive snaps...11/14 at Cleveland: Registered his first career sack...finished with four total tackles [all solo)...logged 27 defensive plays...11/21 at Cincinnati: Made his fourth straight start...recorded one solo tackle...played 26 defensive snaps...11/28 vs. Washington: Finished with three total tackles [two solo)...was credited with two quarterback hurries/pressures...logged 31 defensive plays...12/5 at Jacksonville: Recorded his second sack of the season... finished with six total tackles (four solo)...played 41 defensive snaps...12/12 vs. N.Y. Jets: Finished with four total tackles (two solo)...12/18 at N.Y. Giants: Registered three total tackles (two solo)...logged 39 defensive plays...12/26 vs. Baltimore: Registered two solo tackles...also was credited with a quarterback hurry/pressure...played 30 defensive snaps...1/2 at Buffalo: Recorded two solo tackles...also was credited with two quarterback hurries/pressures...played 18 defensive snaps...AFC Divisional Playoff Game 1/15 vs. N.Y. Jets: Played in the first postseason action of his career and came up big with his first sack (three yards)...finished with five total tackles (two solo)...AFC Championship Game 1/23/05 vs. New England: Was credited with one assist.

CHRIS HOKE

2003 (0-0); Was inactive for all 16 games in 2003.

and 4) but did not play...was inactive for the 13 other games...spent one game on the practice squad when he was placed there Nov. 23, 2002, to make room for safety Erik Totten.

[0-0]: Was inactive for the first 14 weeks of the season...was released Dec. 22 to make room for the activation of running back R.J. Bowers...was placed on the team's practice squad Dec. 25 for the remainder of the season.

COLLEGE 2000: Finished fourth on team with 51 tackles [25 solo], which tied a career high...registered five sacks and 15 tackles for losses...recovered one fumble. 1999: Set a career high with 51 tackles [27 solo], including 13 tackles for a loss...recorded six sacks...recovered one fumble...registered two quarterback pressures... recorded five or more tackles in four games...named

Hoke's 2005 Game-by-Game Statistics

Academic All-Mountain West Conference. 1998: Registered 37 tackles (30 solo) and five tackles for a loss...registered three sacks and five quarterback pressures...helped Cougars defense lead the Western Athletic Conference in total and rushing defense. 1997: Played entire season as a backup after spending previous two years on an LDS mission to Brussels, Belgium...registered two tackles...1994: redshirted... majored in communications.

PERSONAL Lettered three times in football at Foothill (Santa Ana, Calif.) High...team went undefeated and was a CIF quarterfinalist during senior year...named league defensive player of the year...named first-team All-CIF twice, All-Orange County twice and all-league three times...lettered three times in track...was three-time league champion in the shot put...married (Jaimee)... has two sons, Cade [5] and Nathan (3), and one daughter, Chloee [1]...is the son of Ed and Kim Hoke and Frank and Cathy Winger...Full name: Chris Hoke.

Date	Opponent	T	AT	TOT	Sack/YDS	INT	PD	FF	FR
9/11	TENNESSEE	1	0	1	0.0/0	0/0	0	0	0
9/18	at Houston	0	0	0	0,0/0	0/0	0	0	0
9/25	NEW ENGLAND	0	0	0	0.0/0	0/0	0	0	0
10/10	at San Diego	0	1	1	0.0/0	0/0	0	0	0
10/16	JACKSONVILLE	0	0	0	0.0/0	0/0	0	0	0
10/23	at Cincinnati	0	0	0	0.0/0	0/0	0	0	0
10/31	BALTIMORE	0	0	0	0.0/0	0/0	0	0	0
11/6	at Green Bay	1	0	1	0.0/0	0/0	0	0	0
11/13	CLEVELAND	0	0	0	0.0/0	0/0	0	0	0
11/20	at Baltimore	1	0	1	0.0/0	0/0	0	0	0
11/28	at Indianapolis				INACTIVE				
12/4	CINCINNATI	0	0	0	0,0/0	0/0	D	0	0
12/11	CHICAGO	0	0	0	0.0/0	0/0	0	0	0
12/18	at Minnesota	0	0	0	0.0/0	0/0	0	0	0
12/24	at Cleveland	0	1	1	0.0/0	0/0	0	0	0
1/1	DETROIT	0	0	0	0.0/0	0/0	0	0	0
SEASO	N TOTALS	3	2	5	0.0/0	0/0	0	0	0
POST	SEASON								
1/8	at Cincinnati	1	1	2	1.0/2	0/0	0	0	0
1/15	at Indianapolis	0	0	0	0.0/0	0/0	0	0	0
1/22	at Denver	1	0	1	0.0/0	0/0	0	0	0
2/5	SEATTLE	1	0	1	0.0/0	0/0	0	0	0
POSTS	EASON TOTALS	3	1	4	1.0/2	0/0	0	0	0
Hok	e's 2004 Game-b	y-Game St	atistics		-	300			
Date	Opponent	T	AT	TOT	Sack/YDS	INT	PD	FF	FR
9/12	DAKLAND				INACTIVE				
9/19	at Baltimore				INACTIVE				
9/26	at Miami	0	0	0	0.0/0	0/0	0	0	0
10/3	CINCINNATI	0	0	0	0.0/0	0/0	0	0	0
10/10	CLEVELAND	0	0	0	0.0/0	0/0	0	0	0
10/17	at Dallas	0	0	0	0.0/0	0/0	0	0	0
10/31	NEW ENGLAND	1	0	1	0.0/0	0/0	0	0	0
11/7	PHILADELPHIA	.0	1	1	0.0/0	0/0	0	0	0
11/14	at Cleveland	4	0	4	1.0/6	0/0	0	0	0

CHRIS HOKE

Date	Opponent	T	AT	TOT	Sack/YDS	INT	PD	FF	FR
11/21	at Cincinnati	1	0	1	0.0/0	0/0	0	0	0
11/28	WASHINGTON	2	1	3	0,0/0	0/0	0	0	0
12/5	at Jacksonville	4	2	6	1.0/4	0/0	0	0	0
12/12	N.Y. JETS	2	2	4	0.0/0	0/0	0	0	0
12/18	N.Y. Giants	2	1	3	0.0/0	0/0	0	0	0
12/26	BALTIMORE	2	0	2	0.0/0	0/0	0	0	0
1/2	at Buffalo	2	0	2	0.0/0	0/0	0	0	0
SEASOI	NTOTALS	20	7	27	2.0/10	0/0	0	0	0
POST	SEASON								
1/15	N.Y. JETS	2	3	5	1.0/3	0/0	0	0	0
1/23	NEW ENGLAND	0	1	1	0.0/0	0/0	0	0	0
POSTSE	ASON TOTALS	2	4	6	1.0/3	0/0	0	D	0

Hoke's Ca	reer Statistics
-----------	-----------------

REGL	LAR SEAS	NO										
TACK	LES											
Year	Team		GP	G	S	Solo		Ast	Tot	SpT	Sacks	FF
2004	Pittsburgh		14	1	0	20		7	27	0	1.0	0
2005	Pittsburgh		15		0	3		5	5	2	0.0	D
NFL To	tals		29	1	0	23		9	32	2	1.0	0
INTER	RCEPTIONS											
Year	Team	No	Yds	Avg	LG	TD	PD					
2004	Pittsburgh	0	0	0.0	_	0	0					
2005	Pittsburgh	0	0	0.0	_	0	0					
NFL To	itals	0	0	0.0	-	0	0					
POST	SEASON											

TACK	LES												
Year	Team		GP	G	S	Solo	m i	Ast	Tot	SpT	Sacks	FF	FR
2004	Pittsburgh		2		2	2	91	4	6	0	1.0	0	0
2005	Pittsburgh		4		0	3		1	4	0	1.0	0	0
NFL To	tals		6		2	5		5	10	0	2.0	0	0
INTER	RCEPTIONS												
Year	Team	No	Yds	Avg	LG	TD	PD						
2004	Pittsburgh	0	0	0.0	_	0	0						
2005	Pittsburgh	0	0	0.0	_	0	0						





Chidi **Iwuoma**

FR 0

HEIGHT 5-9 • WEIGHT 184 • COLLEGE California • BIRTHDATE February 19, 1978
BIRTHPLACE Los Angeles, Calif. • HOW ACQUIRED FA-'02 (9/11/02) • NFL EXPERIENCE 5th Year

PRO [70-1/7-0]: Signed with the team Sept.
11, 2002, when former Steelers' CB
Hank Poteat suffered a toe injury...
played with the Detroit Lions in 2001 after signing with
the team as an undrafted free agent...serves as one of
the primary special teams players on the Steelers.

[15-0/4-0]: Was special teams captian...finished second on the team (Brett Keisel) with 19 special teams tackles...saw action in 15 games...had a fumble

recovery at Minnesota and forced a fumble against Detroit....9/11 vs. Tennessee: Was active but did not play versus Tennessee....9/18 at Houston: Played three snaps on defense...recorded one special teams tackle....9/25 vs. New England: Was active and recorded a special teams tackle....10/10 at San Diego: Saw action on special teams but did not record a tackle....10/16 vs. Jacksonville: Logged two snaps at corner...played mostly on special teams and contributed an assisted tackle....10/23 at Cincinnati: Saw action on special

CHIDI IWOMA

2005

Z

HISTOR

PITTSBURGH Steelers

teams and finished with one solo special teams tackle...10/31 vs. Baltimore: Finished with one special teams tackle...11/6 at Green Bay: Played on special teams and registered two tackles (one solo)...11/13 vs. Cleveland: Played on special teams and recorded three tackles (two solo)...11/20 at Baltimore: Recorded one solo special teams tackle...11/28 at Indianapolis: Saw action on special teams...recorded one solo tackle... 12/4 vs. Cincinnati: Saw action on special teams...12/11 vs. Chicago: Played on special teams and recorded two solo special teams tackles...12/18 at Minnesota: Saw action on special teams...recorded one solo special teams tackle and recovered a muffed kick return by Ciatrick Fason that set up a 26-yard field goal by Jeff Reed...12/24 at Cleveland: Recorded two special teams tackles (one solo) and returned a punt three uards...returned a deflected punt for three yards...1/1 vs. Detroit: Recorded two special teams tackles (one solo) and forced a fumble by Detroit's Eddie Drummond on a punt return...AFC Wild Card Game 1/8 at Cincinnati: Recorded two solo special teams tackles...AFC Divisional Game 1/15 at Indianapolis: Played on special teams and recorded two tackles (one solo)...AFC Championship Game 1/22 at Denver: Recorded one solo special teams tackle...downed one punt at the Denver three-yard line in the third quarter...Super Bowl XL 2/5 vs. Seattle: Saw action on special teams...recorded one solo special teams tackle.

2004 [14-0/1-0]: Was selected as a special teams captain by his teammates...finished with 15 special teams tackles [12 solo]...9/19 at Baltimore: Left in the first half with an abdominal injury and did not return... 10/3 vs. Cincinnati: Was inactive... 10/10 vs. Cleveland: Was credited with one special teams assist... 10/17 at Dallas: Registered one solo special teams tackle... 10/31 vs. New England: Led the team with three solo special teams tackles...11/21 at Cincinnati: Was unexpectedly deactivated after suffering a hamstring injury while warming up...11/28 vs. Washington: Was credited with two solo special teams tackles...12/5 at Jacksonville: Recorded one solo special teams tackle...12/18 at N.Y. Giants: Rregistered one solo special teams tackle...12/26 vs. Baltimore: Led the team with three special teams tackles (one solo)...1/2 at Buffalo: Led the team with three solo special teams tackles ... logged five defensive plays...AFC Divisional Playoff Game 1/15 vs. N.Y. Jets: Finished with two solo special teams tackles.

[15-0]: Finished with 19 special teams tackles [14 solo]...11/19 vs. Arizona: Had a big day on special teams...led the team with three special teams tackles (two solo).

[13-0/2-0]: Emerged as a top special teams player...finished with 16 special teams tackles (nine solo)...12/1 at Jacksonville: Had a big day on special teams...finished with three total special teams tackles (two solo)...12/15 vs. Carolina: Was credited with two special teams tackles (both solo)...AFC Wild Card Game 1/5 vs. Cleveland: Left the game early in the first half with a knee injury and did not return...was credited with one special teams tackle.

[13-1]: Was relegated to Lions' practice squad preceding the start of regular season play...moved to active roster before season opener after Lions secondary was diminished with multiple injuries...played in a total of 13 games with his lone start coming versus Dallas [1/6/02]...finished the season with 10 tackles Ifour solo), three passes defended and 11 special teams tackles...9/9 at Green Bay: Saw action on special teams...9/23 at Cleveland: Saw action on special teams...10/8 vs. St. Louis: Did not play...10/14 at Minnesota: Filled in for depleted secondary and posted the first stats of his professional career, two tackles and two special teams tackles...11/11 vs. Tampa Bay: Was inactive...11/18 at Arizona: Had one special teams tackle...12/9 at Tampa Bay: made a season and a then career-high three special teams tackles...12/23 at Pittsburgh: Was inactive...12/30 vs. Chicago: Posted a career-high six tackles [three solo) and his first career pass defensed.

COLLEGE 2000: Finished senior season at California as an honorable mention All-Pac 10 selection after he started all 11 games and tallied 11 pass deflections and 46 tackles...also led Bears with 17 punt returns for 116 yards (6.8 average) and had three kickoff returns for 52 yards. 1999: Garnered honorable mention Pac-10 honors after starting 10-of-11 games during junior season...ended junior season with nine pass deflections and 50 tackles, including 40 unassisted tackles and had a pair of interceptions. 1998: Completed sophomore season leading the team with 11 pass deflections and was Cal's most consistent corner...started all 11 games and was the team's sixth-leading tackler with 48 tackles, including 38 unassisted stops.

PERSONAL Named the co-Offensive Player of the Year in the Pacific League at Pasadena High School...gained more than 2,200 all-purpose yards [991 rushing and 501 receiving] and scored 22 TDs...also earned first-team CIF and San Gabriel Valley honors...Full name: Chidi Iwuoma.

CHIDI IWUOMA

lwuc	ma's 2005 Game	-by-Game	Statistics						
Date	Opponent	T	AT	TOT	Sack/YDS	INT	PD	FF	F
9/11	TENNESSEE			DI	D NOT PLAY				
9/18	at Houston	0	0	0	0.0/0	0/0	0	0	
9/25	NEW ENGLAND	0	0	0	0.0/0	0/0	0	0	
10/10	at San Diego	0	0	0	0.0/0	0/0	0	0	
10/16	JACKSONVILLE	0	0	0	0.0/0	0/0	0	0	
10/23	at Cincinnati	0	0	0	0.0/0	0/0	0	0	
10/31	BALTIMORE	0	0	0	0.0/0	0/0	0	0	
11/6	at Green Bay	0	0	0	0.0/0	0/0	0	0	
11/13	CLEVELAND	0	0	0	0.0/0	0/0	0	0	
11/20	at Baltimore	0	0	0	0.0/0	0/0	0	0	
11/28	at Indianapolis	0	0	0	0.0/0	0/0	0	0	
12/4	CINCINNATI	0	0	0	0.0/0	0/0	0	.0	
12/11	CHICAGO	0	0	0	0.0/0	0/0	0	0	
12/18	at Minnesota	0	0	0	0.0/0	0/0	0	0	
12/24	at Cleveland	0	0	0	0.0/0	0/0	0	0	
1/1	DETROIT	0	0	0	0.0/0	0/0	0	0	
SEASO	N TOTALS	0	0	0	0.0/0	0/0	0	0	
POST	SEASON								
1/8	at Cincinnati	0	0	0	0.0/0	0/0	0	0	
1/15	at Indianapolis	0	0	0	0.0/0	0/0	0	0	
1/22	at Denver	0	0	0	0.0/0	0/0	0	0	
2/5	SEATTLE	0	0	0	0.0/0	0/0	0	0	
	EASON TOTALS	0	0	0	0.0/0	0/0	0	0	
		-	-	U	0.0/0	U/U	U	U	
lwuc	oma's 2004 Game	-by-Game	Statistics	K					
Date	Opponent	T	AT	TOT	Sack/YDS	INT	PD	FF	F
9/12	DAKLAND	0	0	0	0.0/0	0/0	0	0	
9/19	at Baltimore	0	0	0	0.0/0	0/0	0	0	
9/26	at Miami	0	0	0	0.0/0	0/0	0	0	
10/3	CINCINNATI	0	0	0	0.0/0	0/0	0	0	
10/10	CLEVELAND	0	0	0	0.0/0	0/0	0	0	
10/17	at Dallas	0	0	0	0.0/0	0/0	0	0	
10/31	NEW ENGLAND	0	0	0	0.0/0	0/0	0	0	
11/7	PHILADELPHIA	0	0	0	0.0/0	0/0	0	0	
11/14	at Cleveland	0	0	0	0.0/0	0/0	0	0	
11/21	at Cincinnati	0	0	D	0.0/0	0/0	0	0	
11/28	WASHINGTON	0	0	0	0.0/0	0/0	0	0	
12/5	at Jacksonville	0	0	0	0.0/0	0/0	0	0	
12/12	N.Y. JETS	0	0	0	0.0/0	0/0	0	0	
12/18	at N.Y. Giants				INACTIVE				
	BALTIMORE	0	0	0	0.0/0	0/0	0	0	
1/2	at Buffalo	0	0	0	0.0/0	0/0	0	0	
SEASO	N TOTALS	0	0	0	0.0/0	0/0	0	0	
POST	SEASON								
1/15	N.Y. JETS	0	0	0	0.0/0	0/0	0.	0	
1/23	NEW ENGLAND	0	0	0	0.0/0	0/0	0	0	
	EASON TOTALS	0	0	0	0.0/0	0/0	0	0	
		-	CHECK PARTY AND PERSONS ASSESSMENT		0.070	0,0			-
Iwu	oma's 2003 Game	-by-Game	Statistics						
Date	Opponent	T	AT	TOT	Sack/YDS	INT	PD	FF	F
9/7	BALTIMORE	0	0	0	0.0/0	0/0	0	0	
9/14	at Kansas City	0	0	0	0.0/0	0/0	0	0	
9/21	at Cincinnati	0	0	0	0.0/0	0/0	D	0	
9/28	TENNESSEE	0	0	0	0.0/0	0/0	0	0	
10/5	CLEVELAND	0	0	0	0.0/0	0/0	0	0	
	at Denver				INACTIVE				
10/26	ST. LOUIS	0	0	0	0.0/0	0/0	0	0	
	at Seattle	0	0	0	0.0/0	0/0	0	0	
	ARIZONA	0			0.0/0	0/0	0	0	
11/17	at San Francisco	0	0	0	0.0/0	0/0	0	0	
11/23	at Cleveland	0	0	0	0.0/0	0/0	0	0	
	CINCINNATI	0	0	0	0.0/0	0/0	0	0	
	DAKLAND	0	0	0	0.0/0	0/0	0	0	
	at N.Y. Jets	0	0	0	0.0/0	0/0	0	0	
	SAN DIEGO	0	0	0	0.0/0	0/0	0	0	
		0	0	0	0.0/0	0/0	0	0	
	at Baltimore	U							





CHIDITWOMA

Date	Opponent	T	AT	TOT	Sack/YDS	INT	PD	FF	FF
9/9	at New England								
9/15	DAKLAND	0	0	0	0.0/0	0/0	0	0	Į.
9/29	CLEVELAND				INACTIVE				
10/6	at New Orleans	0	0	0	0.0/0	0/0	0	0	
10/13	at Cincinnati	0	0	0	0.0/0	0/0	0	0	0
10/21	INDIANAPOLIS	0	0	0	0.0/0	0/0	0	.0	
11/3	at Cleveland	0	0	0	0.0/0	0/0	0	0	
11/10	ATLANTA	0	0	0	0.0/0	0/0	0	0	C
11/17	at Tennessee	0	0	0	0.0/0	0/0	0	0	
11/24	CINCINNATI	0	0	0	0.0/0	0/0	0	0	[
12/1	at Jacksonville	0	0	0	0.0/0	0/0	0	0	0
12/8	HOUSTON				INACTIVE				
12/15	CAROLINA	0	0	0	0.0/0	0/0	0	0	(
12/23	at Tampa Bay	0	0	0	0.0/0	0/0	0	0	į.
12/29	BALTIMORE	0	0	0	0.0/0	0/0	0	0	(
SEASO	N TOTALS	0	0	0	0.0/0	0/0	0	0	
POST	SEASON								
1/5	CLEVELAND	0	0	0	0.0/0	0/0	0	0	- 0
1/11	at Tennessee	0	0	0	0.0/0	0/0	0	0	0
POSTS	EASON TOTALS	0	0	0	0.0/0	0/0	0	0	0
lwu	oma's 2001 Game	-by-Game	Statistics	70.00					
Date	Opponent	T	AT	TOT	Sack/YDS	INT	PD	FF	FR
9/9	at Green Bay	0	0	0	0.0/0	0/0	0	0	0
9/23	at Cleveland	0	0	0	0.0/0	0/0	0	0	0
10/8	ST. LOUIS			D	ID NOT PLAY				
10/14		1	1	2	0.0/0	0/0	0	0	
10/21	TENNESSEE	0	0	0	0.0/0	0/0	0	0	(
10/28	CINCINNATI	0	0	0	0.0/0	0/0	0	0	(
11/4	at San Francisco	0	0	0	0.0/0	0/0	0	0	(
	TAMPA BAY				INACTIVE				
11/18	at Arizona	0	0	0	0.0/0	0/0	0	0	
11/22	GREEN BAY	0	0	0	0.0/0	0/0	0	.0	
12/2	at Chicago	0	0	0	0.0/0	0/0	0	0	(
12/9	at Tampa Bay	0	0	0	0.0/0	0/0	0	.0	
	MINNESOTA	0	1	1	0.0/0	0/0	0	0	
	at Pittsburgh				INACTIVE				
12/23		3	3	6	0.0/0	0/0	1	0	0
12/23	CHICAGO	-2				0.10			
12/23	CHICAGO DALLAS	ő	1	1 10	0.0/0	0/0	2	0	

ES	- OZ 1								
T									
leam	GP	GS	Solo	Ast	Tot	Sp T	Sacks	FF	FR
Detroit	13	1	4	6	10	11	0.0	0	0
Pittsburgh	13	0	0	0	0	16	0.0	0	0
Pittsburgh	15	0	0	0	0	19	0.0	0	0
Pittsburgh	14	0	0	0	0	15	0.0	0	0
Pittsburgh	15	0	0	0	0	19	0.0	0	0
als	70	1	4	6	10	80	0.0	0	0
s Totals	57	0	0	0	0	69	0.0	0	0
1	Pittsburgh Pittsburgh Pittsburgh Pittsburgh Als	Detroit 13 Pittsburgh 13 Pittsburgh 15 Pittsburgh 14 Pittsburgh 15 Ids 70	Detroit 13 1 Pittsburgh 13 0 Pittsburgh 15 0 Pittsburgh 15 0 Pittsburgh 15 0 Pittsburgh 15 0 Iss 70 1	Detroit 13 1 4 Pittsburgh 13 0 0 Pittsburgh 15 0 0 Pittsburgh 14 0 0 Pittsburgh 15 0 0 Pittsburgh 15 0 0 Is 70 1 4	Detroit 13 1 4 6 Pittsburgh 13 0 0 0 Pittsburgh 15 0 0 0 Pittsburgh 14 0 0 0 Pittsburgh 15 0 0 0 Pittsburgh 15 0 0 0 Ils 70 1 4 6	Detroit 13 1 4 6 10 Pittsburgh 13 0 0 0 0 Pittsburgh 15 0 0 0 0 Pittsburgh 14 0 0 0 0 Pittsburgh 15 0 0 0 0 Iss 70 1 4 6 10	Detroit 13 1 4 6 10 11 Pittsburgh 13 0 0 0 0 16 Pittsburgh 15 0 0 0 0 19 Pittsburgh 14 0 0 0 0 15 Pittsburgh 15 0 0 0 0 19 Iss 70 1 4 6 10 80	Detroit 13 1 4 6 10 11 0.0 Pittsburgh 13 0 0 0 0 16 0.0 Pittsburgh 15 0 0 0 0 19 0.0 Pittsburgh 14 0 0 0 0 15 0.0 Pittsburgh 15 0 0 0 0 19 0.0 Iss 70 1 4 6 10 80 0.0	Detroit 13 1 4 6 10 11 0.0 0 Pittsburgh 13 0 0 0 0 16 0.0 0 Pittsburgh 15 0 0 0 0 19 0.0 0 Pittsburgh 14 0 0 0 0 15 0.0 0 Pittsburgh 15 0 0 0 0 19 0.0 0 Pittsburgh 15 0 0 0 0 19 0.0 0 Pittsburgh 15 0 0 0 0 19 0.0 0 Pittsburgh 15 0

Iwuoma's Career Statistics

REGULAR SEASON INTERCEPTIONS

Year	Team	No	Yds	Avg	LG	TD	PD
2001	Detroit	0	0	0.0	9	0	3
2002	Pittsburgh	0	0	0.0	land (0	0
2003	Pittsburgh	0	0	0.0		0	0
2004	Pittsburgh	0	0	0.0	_	0	0
2005	Pittsburgh	0	0	0.0	-	0	0
NFL To	tals	0	0	0.0	-	0	3
Steele	rs Totals	0	0	0.0	-	0	0

Additional statistics: Recorded one forced fumble and a fumble recovery on special teams in 2005.

CHIDI IWUOMA

Iwuoma's Career Statistics (Continued)

PL	IS)	SEA	SON
TA	CK	LES	

TACK	LES						
Year	Team		GP	G	5	Solo	
2002	Pittsburgh		2		2	-0	
2004	Pittsburgh		1		3	0	
2005	Pittsburgh		4	4 0		0	
NFL To	tals		7	(0	0	(
Steele	rs Totals		7	1	2	0	6
INTER	CEPTIONS						
Year	Team	No	Yds	Avg	LG	TD	PD
2002	Pittsburgh	0	0	0.0	-	0	0
2004	Pittsburgh	.0	0	0.0	-	0	0
2005	Pittsburgh	0	0	0.0	-	0	0
NFL To	tals	0	0	0.0	-	0	0
Steele	rs Totals	0	0	0.0	-	0	0





Brett **Keisel**

Tot

Ó

0

0

0

n

Sp T

3

6

10

10

Sacks

0.0

n n

0.0

0.0

0.0

FF

0

П

0

0

0

FR

0

0

n

0

0

(pronounced KEE-zull)

DEFENSIVE END

HEIGHT 6-5 • WEIGHT 285 • COLLEGE Brigham Young • BIRTHDATE September 19, 1978
BIRTHPLACE Greybull, Wyo. • HOW ACQUIRED D7b-'02 (#242) • NFL EXPERIENCE 5th Year

Ast

0

0

D

0

n

PRO [34-0/6-0]: The Steelers' final draft pick in 2002, was one of the seven draft selections to make the final roster...continued to developed into a solid role player along the defensive line in 2004...has grown into one of the team's top special teams players...signed a four-year contract with the Steelers during the 2006 offseason.

2005 (16-0/4-0): Finished the season with 13 tackles (12 solo) and three sacks, both career bests... also had a productive postseason, finishing with two sacks (at Denver) and seven total stops...9/11 vs. Tennessee: Played 14 snaps on defense and saw action on special teams...9/18 at Houston: Played 15 defensive snaps...recorded two solo tackles, defensed one pass and made three special teams stops (two solo)...9/25 vs. New England: Logged 10 defensive snaps and recorded one special teams assist... 10/10 at San Diego: Played on special teams and saw action as a reserve DE.. recorded one special teams tackle...took seven defensive snaps...10/16 vs. Jacksonville: Played 11 snaps and recorded one solo tackle...also had a solo special teams tackle... 10/23 at Cincinnati: Saw action as a reserve and on special teams...finished with two special teams tackles...10/31 vs. Baltimore: Logged only 10 plays but made one of the biggest plays of the game when he sacked quarterback Anthony Wright on third down on the Ravens' final drive, his first career sack...also had a solo tackle...11/6 at Green Bay: Played 12 snaps, registering one solo tackle and a quarterback hurry/pressure...also added a solo special teams tackle...11/13 vs. Cleveland: Registered one solo tackle in 12 plays...also recorded a solo special teams tackle...11/20 at Baltimore: Logged

nine plays and one tackle...also had one special teams tackle...11/28 at Indianapolis: Saw action as a reserve defensive end and on special teams...logged nine plays and registered one solo tackle...added one solo special teams tackle...12/4 vs. Cincinnati: Recorded one pass defense on seven snaps...had one solo special teams tackle...also returned one kickoff for 11 yards...12/11 vs. Chicago: Logged only eight plays but recorded one solo tackle and a quarterback hurry/pressure...also had three special teams tackles (two solo)...12/18 at Minnesota: Recorded two solo special teams tackles...logged five defensive snaps...12/24 at Cleveland: Logged 25 plays and recorded three solo tackles ... recorded his first twosack game for a loss of 17 yards and his first forced fumble...added two special teams tackles (one solo)...1/1 vs. Detroit: Recorded one solo tackle on defense while logging eight plays...made two solo special teams tackles... recovered a fumbled punt return by Detroit's Eddie Drummond...AFC Wild Card Game 1/8 at Cincinnati: Played on both defense and special teams...recorded one assisted special teams tackle...AFC Divisional Game 1/15 at Indianapolis: Played as a reserve DE on defense and recorded one tackle...also recorded one special teams tackle... AFC Championship Game 1/22 at Denver: Recorded four solo tackles including two sacks and forced one fumble on defense...sacks totaled 10 yards in losses...the sacks and forced fumble were the first of his career in the postseason...Super Bowl XL 2/5 vs. Seattle: Recorded two solo tackles and one solo special teams tackle.

2004 (13-0/2-0): 9/12 vs. Oakland: Played four defensive snaps...finished with one assist...9/19 at



BRETT KEISEL

Baltimore: Was credited with one special teams assist... played four defensive snaps...9/26 at Miami: Played five defensive snaps...10/3 vs. Cincinnati: Played nine defensive snaps...10/10 vs. Cleveland: Played eight defensive snaps...10/17 at Dallas: Logged six defensive plays...10/31 vs. New England: Played six defensive snaps...was credited with one solo special teams tackle...11/7 vs. Philadelphia: Played three defensive snaps...11/14 at Cleveland: Was credited with one quarterback hurry/pressure...logged seven defensive plays...11/21 at Cincinnati: Suffered a hamstring injury in the fourth quarter and did not return...was credited with two special teams assists...12/18 at N.Y. Giants: Dressed for the first time in four weeks as a result of a hamstring injury...12/26 vs. Baltimore: Had one assist...played seven defensive snaps...1/2 at Buffalo: Registered one solo tackle...logged 45 defensive plays...AFC Divisional Playoff Game 1/15 vs. N.Y. Jets: Registered one solo special teams tackle.

[IR]: Was placed on reserve/injured list for entire season following shoulder surgery.

[5-0/2-0]: Came on strong as a dynamic special teams player...played in five games and two postseason games...finished with seven solo special teams tackles... was inactive for first nine games...11/17 at Tennessee: Dressed for his first pro game...did not play...12/15 vs. Carolina: Made some big plays again on special teams...

recovered a fumble on a muffed punt that led to a Steelers TD...was credited with three special teams tackles (all solo).

COLLEGE Finished his career with 66 tackles (39 solo), nine quarterback sacks and 19 stops behind the line of scrimmage...was a Super Sleeper Team selection by The NFL Draft Report. 2001: Received All-Mountain West Conference honorable mention honors...had a banner senior campaign in his first year as a starter...recorded 41 tackles (23 solo) and ranked second on the team with four sacks, and third with nine tackles for losses...also forced one fumble...played in every game at defensive end. 2000: Made 22 tackles (13 solo), five sacks and 10 tackles for losses...transferred to Snow (Utah) Junior College in 1999...made three unassisted tackles at defensive end in 1998...redshirted in 1997... majored in health sciences.

PERSONAL Lettered four times in football and basketball and twice in track at Greybull [Wyo.] High School...was a four-time All-Conference selection...earned All-State honors as a tight end and linebacker [1995-96]...was USA Today Wyoming Player of the Year in his final season...also earned Sportslink Player of the Year and Conference Player of the Year honors in 1996...is the son of Connie and Lane Keisel...is married to Sarah...Full name: Brett Keisel.

Reis	el's 2005 Game-	ng-came s	tadistics						
Date	Opponent	T	AT	TOT	Sack/YDS	INT	PD	FF	FF
9/11	TENNESSEE	0	0	0	0.0/0	0/0	0	0	(
9/18	at Houston	2	0	2	0.0/0	0/0	1	0	(
9/25	NEW ENGLAND	0	0	0	0.0/0	0/0	0	0	(
10/10	at San Diego	0	0	0	0.0/0	0/0	0	0	(
10/16	JACKSONVILLE	1	0	1	0.0/0	0/0	0	0	(
10/23	at Cincinnati	0	0	0	0.0/0	0/0	0	0	(
10/31	BALTIMORE	1	0	1	1.0/3	0/0	0	0	
11/6	at Green Bay	1	0	1	0,0/0	0/0	0	0	
11/13	CLEVELAND	1	0	1	0,0/0	0/0	0	0	(
11/20	at Baltimore	0	1	1	0.0/0	0/0	0	0	C
11/28	at Indianapolis	1	0	1	0.0/0	0/0	0	0	
12/4	CINCINNATI	0	0	0	0.0/0	0/0	1	0	0
12/11	CHICAGO	1	0	1	0.0/0	0/0	0	0	0
12/18	at Minnesota	0	0	0	0.0/0	0/0	0	0	(
12/24	at Cleveland	3	0	3	2.0/17	0/0	0	1	
1/1	DETROIT	1	0	1	0.0/0	0/0	0	0	0
SEASO	N TOTALS	12	1	13	3.0/20	0/0	2	1	0
	SEASON								
1/8	at Cincinnati	0	0	0	0.0/0	0/0	0	0	0
1/15	at Indianapolis	0	1	1	0.0/0	0/0	0	0	
1/22	at Denver	4	0	4	2.0/10	0/0	0	1	C
2/5	SEATTLE	2	0	2	0.0/0	0/0	0.	0	0
POSTS	EASON TOTALS	6	1	7	2.0/10	0/0	0	1	0
Keis	el's 2004 Game	-by-Game S	tatistics	-					
Date	Opponent	T	AT	TOT	Sack/YDS	INT	PD	FF	FF
9/12	DAKLAND	0	1	1	0.0/0	0/0	0	0	0
9/19	at Baltimore	0	0	0	0.0/0	0/0	0	0	(
9/26	at Miami	0	0	0	0.0/0	0/0	0	0	(
10/3	CINCINNATI	0	0	0	0.0/0	0/0	0	0	C
10/10	CLEVELAND	0	0	0	0.0/0	0/0	0	0	
10/17	at Dallas	0	0	0	0.0/0	0/0	0	0	.0
10/31	NEW ENGLAND	0	.0	0	0.0/0	0/0	0	0	0
11/7	PHILADELPHIA	0	0	0	0.0/0	0/0	0	0	0

BRETT KEISEL

Keis	el's 2004 Game	-by-Game	Statistics (Continued)					
Date	Opponent	T	AT	TOT	Sack/YDS	INT	PD	FF	FR
11/14	at Cleveland	0	0	0	0.0/0	0/0	0	0	0
11/21	at Cincinnati	0	0	0	0.0/0	0/0	0	0	0
	WASHINGTON				INACTIVE				
12/5	at Jacksonville				INACTIVE				
	N.Y. JETS	12.			INACTIVE	200	Jul.	-	-
	N.Y. Giants	0	0	0	0.0/0	0/0	0	0	0
	BALTIMORE	0	1	1	0.0/0	0/0	0	0	0
1/2	at Buffalo N TOTALS	1	0	3	0.0/0	0/0	0	0	0
		1	2	3	0.0/0	0/0	U	U	U
1/15	N.Y. JETS	0	0	0	0.0/0	0/0	0	0	0
1/23	NEW ENGLAND	0	0	0	0.0/0	0/0	0	0	0
	EASON TOTALS	0	0	-	0.0/0	0/0	-		-
	-	In Comm	Canalastan						
Keis	sel's 2003 Game								- 7
Date	Opponent	T	AT	TOT	Sack/YDS	INT	PD	FF	FR
9/7	BALTIMORE				ERVE/INJURED				
9/14	at Kansas City				SERVE/INJURED				
9/21	at Cincinnati				ERVE/INJURED				
9/28	TENNESSEE				ERVE/INJURED				
10/5	CLEVELAND				ERVE/INJURED				
	at Denver				ERVE/INJURED				
	ST. LOUIS				SERVE/INJURED SERVE/INJURED				
11/2	at Seattle ARIZONA				SERVE/INJURED				
	at San Francisco				ERVE/INJURED				
	at Cleveland				ERVE/INJURED				
	CINCINNATI				ERVE/INJURED				
12/7	DAKLAND				ERVE/INJURED				
	at N.Y. Jets				ERVE/INJURED				
	SAN DIEGO			RES	ERVE/INJURED				
12/28	at Baltimore			RES	ERVE/INJURED				
SEASO	IN TOTALS	-	-	-	-	-	-	-	-
Keis	sel's 2002 Game	-bu-Game	Statistics					417	
Date		T	AT	TOT	Sack/YDS	INT	PD	FF	FR
9/9	Opponent at New England		AL	101	INACTIVE	INI	Pu	FF	FR
9/15	DAKLAND				INACTIVE				
9/29	CLEVELAND				INACTIVE				
10/6	at New Orleans				INACTIVE				
10/13					INACTIVE				
10/21	INDIANAPOLIS				INACTIVE				
	at Baltimore				INACTIVE				
11/3	at Cleveland				INACTIVE				
11/10	ATLANTA				INACTIVE				
11/17	at Tennessee			D	ID NOT PLAY				
11/24	CINCINNATI	0	0	0	0.0/0	0/0	0	0	0
12/1	at Jacksonville				INACTIVE				
12/8	HOUSTON	0	0	0	0.0/0	0/0	0	0	0
	CAROLINA	D	0	0	0.0/0	0/0	0	0	0
	at Tampa Bay	0	0	0	0.0/0	0/0	0	0	0
12/29	BALTIMORE	0	0	0	0.0/0	0/0	0	0	0
	IN TOTALS	0	0	0	0.0/0	0/0	0	0	0
					0.010			_	
POST	SEASON		-		0.0/0	0/0	0	0	0
POST 1/5	SEASON CLEVELAND	0	0	0	0.010				
POST 1/5 1/11	SEASON CLEVELAND at Tennessee	0	0	0	0.0/0	0/0	0	0	0
1/5 1/11 POSTS	SEASON CLEVELAND at Tennessee EASON TOTALS	0			0.0/0				0
1/5 1/11 POSTS	SEASON CLEVELAND at Tennessee	0	0	0		0/0	0	0	
POST 1/5 1/11 POSTS Keis	CLEVELAND at Tennessee EASON TOTALS SOL'S Career Stat	0	0	0		0/0	0	0	
POST 1/5 1/11 POSTS Keis REGU	CLEVELAND at Tennessee EASON TOTALS SEL'S CAREER STATULAR SEASON LES	0 0 iistics	0	0	0.0/0	0/0 0/0	0	0	0
POST 1/5 1/11 POSTS Keis REGU TACK Year	CLEVELAND at Tennessee EASON TOTALS SEL'S CARREST STATE JLAR SEASON LES Team	0 0 iistics	0 0	O O Solo	0.0/0 Ast To	0/0 0/0	0 0 Sacks	0 0	O FR
POST 1/5 1/11 POSTS Keis REGU TACKI Year 2002	CLEVELAND at Tennessee EASON TOTALS SEL'S CARGET STAT JLAR SEASON LES Team Pittsburgh	0 0 iistics	0	O O Solo	0.0/0 Ast To	0/0 0/0	0	0	0
POST 1/5 1/11 POSTS Keis REGU TACK Year 2002 2003	SEASON CLEVELAND at Tennessee EASON TOTALS SOL'S CARREST STATE JLAR SEASON LES Team Pittsburgh Pittsburgh	O 0 distics	GS 0	Solo D	O.D/O Ast To O EVE/INJURED	0/0 0/0 ot SpT 0 7	0 0 Sacks	0 0	FR 0
POST 1/5 1/11 POSTS Kels REGU TACK Year 2002 2003 2004	SEASON CLEVELAND at Tennessee EASON TOTALS SO'S Career Stat JLAR SEASON LES Team Pittsburgh Pittsburgh Pittsburgh	O O O O O O O O O O O O O O O O O O O	6S 0	O O O O RESER	O.O/O Ast To O IVE/INJURED 2	0/0 0/0 ort Sp T 0 ?	0 0 Sacks 0.0	0 0 FF 0	FR 0
POST 1/5 1/11 POSTS Kels REGU TACK Year 2002 2003 2004	SEASON CLEVELAND at Tennessee EASON TOTALS SEL'S CAREER Stat JLAR SEASON LES Team Pittsburgh Pittsburgh Pittsburgh Pittsburgh	O 0 distics	GS 0	Solo D	0.0/0 Ast To 0 0 0 0 0 0 0 0 0 0 0 0 0 0 0 0 0 0	0/0 0/0 ort SpT 0 7	0 0 Sacks	0 0	FR 0

FRO



BRETT KEISEL

Keisel's Career Statistics	(Continued)
-----------------------------------	-------------

INTER	CEPTIONS						
Year	Team	No	Yds	Avg	LG	TD	PD
2002	Pittsburgh	0	0	0.0	-	0	0
2003	Pittsburgh		RE	SERVE/I	NJURE	D	
2004	Pittsburgh	0	0	0.0	-	0	0
2005	Pittsburgh	0	0	0.0	_	0	2
NFL Totals		0	0	0.0	-	0	2

Additional statistics: Returned two kickoffs for 23 yards (11.5 avg.) in 2005. Recovered a fumble on a muffed punt in 2002 and 2005.

POSTSEASON

TACK	23.1									
Year	Team	GP	GS	Solo	Ast	Tot	SpT	Sacks	FF	
2002	Pittsburgh	2	0	0	0	0	0	0.0	0	
2004	Pittsburgh	2	0	0	0	0	1	0.0	0	
2005		4	0	6	1	7	3	0.5	1	
NFL To	tals	6	0	6	1	7	4	2.0	1	
INTER	RCEPTIONS									
Year	Team	No	Yds	Avg		LG	TD	PD		
2002	Pittsburgh	0	0	0.0		-	0	0		
2004	Pittsburgh	0	0	0.0		-	0	0		
2005	Pittsburgh	0	0	0.0		-	0	0		
NEL To	tals	0	0	0.0		- 1	0	0		





Chris **Kemoeatu**

(pronounced kay-moy-AH-too)

OFFENSIVE GUARD

HEIGHT 6-3 • WEIGHT 344 • COLLEGE Utah • BIRTHDATE January 4, 1983
BIRTHPLACE Kahuka, Hawaii • HOW ACQUIRED D6-'05 (#204) • NFL EXPERIENCE 2nd Year

PRO (0-0): Drafted by the Steelers in the sixth round (204th overall) of the 2005 NFL Draft.

2005 [0-0/0-0]: Was inactive for 15 games...12/4 vs. Cincinnati: Dressed but did not play...was inactive for all four postseason games.

Played left offensive guard during his first two years before shifting to the right side...has natural strength and mass... comes off the snap at a good pad level and shows very good knee bend and hip flexibility...shifted to the offensive line when he came to Utah. 2004: Cingular Wireless/ABC Sports and Sl.com first-team All-American selection...first-team All- Mountain West Conference choice...started every game at right guard and did not allow a quarterback sack...participated in 745 snaps, leading the team with 81 knockdowns (7.4 per game)...credited with ten touchdown resulting blocks as the offense averaged 499.8 yards per game...close to 80% of the team's red zone touchdowns came over his territory (right guard), 2003: Played in eight games and started six at right guard...earned honorable mention All-Mountain West Conference honors...finished

with 28 knockdown blocks and allowed two sacks for an offense that totaled 374.5 yards per game...finished the year with an 81% grade for blocking consistency. 2002: Honorable mention All-Mountain West Conference...started every game at left guard...averaged 9.1 knockdowns (100) per game...allowed only two quarterback sacks on 713 plays...helped the offense generate 4,094 yards. 2001: Played in three games as a reserve left guard as true freshman...scored 100% on hustle in all three games...run efficiency was 87.7%, pass efficiency was 83.5% and total efficiency was 87%...majored in sociology.

PERSONAL Attended Kahuku (Hawaii) High School...named Hawaii Defensive Player of the Year in 2000 and was a first-team All-State pick...served as team captain, leading Kahuku to the 2000 state championship...also an honor roll student...son of Manako Melino and Ahea Kolovetekina Kemoeatu...brother, Ma'ake, lettered in football at Utah from 1998-2001 and now plays for the Carolina Panthers...brother, Tevita, was a defensive lineman at Utah from 2001-04...resides in Kahuku, Hawaii...Full Name: Uikelotu Christopher Kemoeatu.

FOOTBALL STAFF







Travis **Kirschke**

(pronounced KERSH-kee)

DEFENSIVE END

HEIGHT 6-3 • WEIGHT 298 • COLLEGE UCLA • BIRTHDATE September 6, 1974
BIRTHPLACE Fullerton, Calif. • HOW ACQUIRED UFA-'04 (3/11/04 from S.F.) • NFL EXPERIENCE 10th Year

[109-26/8-0]: Joined the Steelers March 11, 2004, as an unrestricted free agent after spending the 2003 campaign with the San Francisco 49ers...is a versatile defensive lineman who has the ability to play either defensive tackle or defensive end...adds veteran and starting experience to the rotation...originally signed as an undrafted rookie free agent by the Detroit Lions in 1997...made the 53-man roster for the Lions... signed by the 49ers as an unrestricted free agent on April 3, 2003.

(16-0/4-0): Played in all 16 regular season and all four postseason games as a backup defensive lineman, finished the regular season with 11 tackles, including one sack...had one tackle and a fumble recovery in the postseason...9/11 vs. Tennessee: Played 19 defensive snaps and saw action on special teams...9/18 at Houston: Played 20 defensive snaps and saw action on special teams...9/25 vs. New England: Logged 18 snaps and recorded one assisted tackle...10/10 at San Diego: Saw action as a reserve defensive lineman and on special teams... played 19 snaps and recorded two quarterback hurries/pressures... 10/16 vs. Jacksonville: Logged 15 snaps and recorded one solo tackle... 10/23 at Cincinnati: Saw action as a reserve...finished with one tackle and a sack for a loss of nine yards...10/31 vs. Baltimore: Played in his 100th game and logged 14 snaps...had two tackles and a special teams solo tackle...11/6 at Green Bay: Logged 24 snaps and registered two quarterback hurries/pressures... 11/13 vs. Cleveland: Played 13 snaps...11/20 at Baltimore: Recorded one solo tackle on 13 plays...11/28 at Indianapolis: Saw action as a reserve defensive lineman and on special teams...recorded a seasonhigh three tackles (two solo) and one quarterback hurry/pressure on 23 defensive snaps...12/4 vs. Cincinnati: Registered 10 plays and recorded one solo tackle...12/11 vs. Chicago: Logged 14 snaps but did not record a tackle...12/18 at Minnesota: Logged 10 plays but did not record a tackle...12/24 at Cleveland: Recorded a solo tackle and a quarterback hurry/pressure on 31 snaps...1/1 vs. Detroit: Saw action as a reserve DE and on special teams... did not record a tackle while logging 12 plays...AFC Wild Card Game 1/8 at Cincinnati: Played on defense and special teams...recorded one solo tackle on defense...AFC Divisional Game 1/15 at Indianapolis: Played as a reserve DE but did not record a tackle...AFC Championship Game 1/22 at Denver: Saw action on special teams and as a reserve defensive lineman...recovered one fumble...Super Bowl XL 2/5 vs. Seattle: Saw action on special teams and as a reserve defensive lineman...

2004 [16-1/2-0]: Joined the Steelers March 11. 2004, as an unrestricted free agent after spending the 2003 campaign with the San Francisco 49ers...9/12 vs. Dakland: Was solid in his Steelers' debut...finished with two assists...played 22 defensive plays...9/19 at Baltimore: Registered one solo tackle...played nine defensive snaps...10/3 vs. Cincinnati: Forced a fumble, recovered by James Farrior...finished with one solo tackle...10/10 vs. Cleveland: Registered his first sack as a Steeler... finished with one solo tackle...played 11 defensive snaps...10/17 at Dallas: Finished with one assist... played 15 defensive snaps...10/31 vs. New England: Registered one solo special teams tackle... played 20 defensive snaps... 11/7 vs. Philadelphia: Was credited with two solo tackles...logged 10 defensive plays...11/14 at Cleveland: Credited with one assist and a quarterback hurry/pressure...logged 18 defensive plays...11/21 at Cincinnati: Played 10 defensive snaps...11/28 vs. Washington: Logged 22 defensive plays...12/5 at Jacksonville: Finished with two total tackles (one solo)...also was credited with one quarterback hurry/pressure...played 20 defensive snaps...12/18 at N.Y. Giants: Recorded one solo tackle...also was credited with a quarterback hurry/pressure...played 15 defensive snaps...12/26 vs. Baltimore: Registered one assist...played 20 defensive snaps...1/2 at Buffalo: Finished with two assists...also was credited with one quarterback hurry/pressure...played 44 defensive snaps...1/15 vs. N.Y. Jets: Played in his first postseason action as a Steeler...finished with three total tackles (one solo).

STEELERS HISTORY

PITTSBURGH Steelers

2003 [15-15]: Started in 15-of-16 games... finished with 46 total tackles (27 solo) and 1.5 sacks...9/7 vs. Chicago: Recorded three tackles (two solo) and a half sack (two yards)...9/14 at St. Louis: Registered one sack (nine yards) and two assisted tackles...9/28 at Minnesota: Was credited with five tackles (three solo)...10/12 at Seattle: Had four tackles [three solo]...11/23 at Green Bay: Recorded four solo tackles (six total)...12/14 at Cincinnati: Recorded five tackles (three solo).

2002 [15-1]: Saw action in 15 games with one start...finished season with 28 tackles [17 solo]...9/22 vs. Green Bay: Registered three solo tackles and left game with deep leg laceration...11/10 at Green Bay: Recorded five tackles (four solo).

2001 (16-2): Saw action in all 16 games with two starts...finished season with 22 tackles [11 solo]...11/11 vs. Tampa Bay: Registered seasonhigh four tackles (three solo)...11/18 at Arizona: Started in place of injured Luther Elliss, posting one tackle...12/23 at Pittsburgh: Tied season-high with four tackles (two solo).

2000 [13-0]: Saw action in 13 games and prominent time as member of Lions regular defensive line rotation, especially early in the year...recorded 23 tackles, a half sack and second career fumble recovery...collected 17 of his 23 tackles in the first nine games of the season, was inactive in three of season's final seven games...9/17 vs. Tampa Bay: Posted season-high four tackles (two solo)...10/8 vs. Green Bay: Recovered fumble deep in Lions territory...10/29 at Indianapolis: Tied a season-high with four tackles (two solo) ... 12/10 at Green Bay: Had two tackles (one solo) and recorded half sack.

1999 [15-7/1-0]: Started seven games early in season, but settled back into reserve role...shifted to end during training camp after spending most of collegiate career and 1997-98 as defensive tackle...finished year with 39 tackles after tallying only two stops in first two years in NFL...9/26 at Kansas City: Recorded a career-high six tackles (three solo)...10/10 vs. San Diego: Registered a half sack... 10/17 vs. Minnesota: Had a half sack...11/21 at Green Bay: Equaled career high with six stops...1/2 at Minnesota: Recorded a sack...NFC Wild Card Game 1/8 at Washington: Totaled five tackles.

1998 (IR): Spent majority of season on reserved/ injured list...was inactive for first three games due to lingering effects of abdomen injury...placed on reserved/injured list Sept. 22.

1997 [3-0/1-0]: Was only rookie free agent to make season-opening roster...demonstrated ability and tremendous work ethic in training camp that impressed coaches to earn a spot on the team ... played in three regular season games in reserve role along defensive line...was inactive for 12 of last 14 games...8/31 vs. Atlanta: Posted two tackles (one solo) in NFL debut...NFC Wild Card Game 12/28 at Tampa Bay: Contributed two solo tackles.

1996: Led UCLA linemen during UC senior season with 49 tackles, including 3.5 sacks and career-high nine tackles for losses, 1995: Started first four games as a junior before an injury forced him to reserve duty for remainder of season...despite reduced playing time. still tied for second on squad with three sacks, as well as 24 tackles and three tackles for loss. 1994: Started seven games as a sophomore, including last six contests...was third on squad with career-high five sacks...also posted 31 tackles and six tackles for losses. 1993: Was one of just two true freshman to see action on defense...was defensive co-winner of UCLA's 1994 John Boncheff Jr. Memorial Trophy for Rookie of the Year...earned spot on Director's Honor Roll (academic) three times during college career.

Was a three-year letterwin-AL ner at offensive guard and defensive tackle at Esperanza (Anaheim, Calif.) High...was a consensus first-team high school All-America selection by Parade, Super Prep, Blue Chip, Football News Scholastic Coach and USA Today ... named USA Today California Player of the Year in 1993...is married (wife Amy) and has one daughter, Ella and a son, Gabe...resides in Lone Tree, CO...Full name: Travis Kirschke.

V-1-10.7		Kirschke's 2005 Game-by-Game Statistics												
Opponent	T	AT	TOT	Sack/YDS	INT	PD	FF	FR						
TENNESSEE	0	0	0	0.0/0	0/0	0	0	0						
at Houston	0	D	D	0.0/0	0/0	0	0	0						
NEW ENGLAND	0	1	1	0.0/0	0/0	0	0	0						
at San Diego	0	0	0	0.0/0	0/0	0	0	0						
JACKSONVILLE	1	D	1	0.0/0	0/0	0	0	0						
at Cincinnati	1	0	1.1	1.0/9	0/0	0	0	0						
1	at Houston NEW ENGLAND at San Diego NACKSONVILLE	ENNESSEE 0 at Houston 0 NEW ENGLAND 0 at San Diego 0 ACKSONVILLE 1	ENNESSEE	ENNESSEE 0 0 0 0 It Houston 0 0 0 0 EWEWENGLAND 0 1 1 It San Diego 0 0 0 IACKSONVILLE 1 0 1	ENNESSEE 0 0 0 0 0.0/0 at Houston 0 0 0 0.0/0 WEW ENGLAND 0 1 1 0.0/0 at San Diega 0 0 0 0.0/0 IACKSONVILLE 1 0 1 0.0/0	ENNESSEE D D D D.0/0 D/0 D/0	ENNESSEE 0 0 0 0.0/0 0/0 0 at Houston 0 0 0 0.0/0 0/0 0 REW ENGLAND 0 1 1 0.0/0 0/0 0 at San Diego 0 0 0 0.0/0 0/0 0 IACKSONVILLE 1 0 1 0.0/0 0/0 0	ENNESSEE 0 0 0 0.0/0 0/0 0 0 at Houston 0 0 0 0.0/0 0/0 0 0 0 NEW ENGLAND 0 1 1 0.0/0 0/0 0 </td						

TRAVIS KIRSCHKE

Date Opponent	1	AT	TOT	Sack/YDS	INT	PD	FF	FR
10/31 BALTIMORE	0	2	2	0.0/0	0/0	0	0	0
11/6 at Green Bay 11/13 CLEVELAND	0	0	0	0.0/0	0/0	0	0	0
11/20 at Baltimore	1	0	1	0.0/0	0/0	0	0	0
11/20 at Baltimore 11/28 at Indianapolis	2	1	3	0.0/0	0/0	0	0	0
12/4 CINCINNATI	1	0	1	0.0/0	0/0	0	0	0
12/11 CHICAGO	0	0	0	0.0/0	0/0	0	0	0
12/18 at Minnesota	0	0	0	0.0/0	0/0	0	0	0
12/24 at Cleveland	1	0	1	0.0/0	0/0	0	0	0
1/1 DETROIT	0	0	0	0.0/0	0/0	0	0	0
SEASON TOTALS	7	4	11	1.0/9	0/0	0	0	0
POSTSEASON							- 2	
1/8 at Cincinnati	1	0	1	0.0/0	0/0	0	0	0
1/15 at Indianapolis	0	0	0	0.0/0	0/0	0	0	0
1/22 at Denver	0	0	0	0.0/0	0/0	0	0	1
2/5 SEATTLE	0	0	0	0.0/0	0/0	0	0	0
POSTSEASON TOTALS	1	0	1	0.0/0	0/0	0	0	1
Kirschke's 2004 Gar	no-hu-Gam	o Statistics						-
	THE REAL PROPERTY.	SOCIAL DAL PROPER		A STATE OF THE STA				
Date Opponent	T	AT	TOT	Sack/YDS	INT	PD	FF	FR
9/12 OAKLAND 9/19 at Baltimore	0	2	2	0.0/0	0	0	0	0
9/26 at Miami	0	0	0	0.0/0	0	0	0	0
10/3 CINCINNATI	1	0	1	0.0/0	0	0	0	0
10/10 CLEVELAND	1	0	1	1.0/2	0	0	0	0
10/17 at Dallas	0	1	1	0.0/0	0	0	0	0
10/31 NEW ENGLAND	1	0	1	0.0/0	0	0	0	0
11/7 PHILADELPHIA	2	0	2	0.0/0	0	0	0	0
11/14 at Cleveland	0	1	1	0.0/0	0	0	0	0
11/21 at Cincinnati	0	0	0	0.0/0	0	0	0	0
11/28 WASHINGTON	0	0	0	0.0/0	0	0	0	0
12/5 at Jacksonville	1	1	2	0.0/0	0	0	0	0
12/12 N.Y. JETS	0	0	0	0.0/0	0	0	0	0
12/18 N.Y. Giants	1	0	1	0.0/0	0	0	0	0
12/26 BALTIMORE	0	1	1	0.0/0	0	0	0	0
1/2 at Buffalo	0	2	2	0.0/0	0	0	0	0
SEASON TOTALS	8	8	16	1.0/2	0	0	1	0
POSTSEASON								
1/15 N.Y. JETS	1	2	3	0.0/0	0	0	0	0
1/23 NEW ENGLAND	0	0	0	0.0/0	0	0	0	0
POSTSEASON TOTALS	1	2	3	0.0/0	0	0	0	0
Kirschke's 2003 Gar	ne-by-Gam	e Statistics						
Date Opponent	T	AT	TOT	Sack/YDS	INT	PD	FF	FR
9/7 CHICAGO	2	1	3	0.5/2	0/0	0	0	0
9/14 at St. Louis	0	2	2	1.0/9	0/0	0	0	.0
9/21 CLEVELAND	1	0	1	0.0/0	0/0	0	0	0
9/28 at Minnesota	3	2	5	0.0/0	0/0	0	0	.0
10/5 DETROIT	0	1	1	0.0/0	0/0	0	0	.0
10/12 at Seattle	3	1	4	0.0/0	0/0	0	0	0
10/19 TAMPA BAY	3	0	3	0.0/0	0/0	0	0	0
10/26 at Arizona	2	2	4	0.0/0	0/0	0	0	0
11/2 ST. LOUIS	-	4	4.	INACTIVE		2	1	4
11/17 PITTSBURGH	0	1	1	0.0/0	0/0	0	0	0
11/23 at Green Bay	4	2	6	0.0/0	0/0	0	0	0
11/30 at Baltimore	1	3	4	0.0/0	0/0	0	0	0
12/7 ARIZONA	2	1	3	0.0/0	0/0	0	0	C
12/14 at Cincinnati	3	2	5	0.0/0	0/0	0	0	0
12/21 at Philadelphia	2	0	2	0.0/0	0/0	0	0	0
12/27 SEATTLE SEASON TOTALS	27	19	46	0.0/0	0/0	0	0	0
	61	19	46	1.5/11	U/U	0	U	- 1
JEASON TOTALS					27.0			



TRAVIS KIRSCHKE

-	chke's 2002 Gam	The Real Property lies			- TY/2015				
Date	Opponent	T	AT	TOT	Sack/YDS	INT	PD	FF	F
9/8	at Miami	1	0	1	0.0/0	0/0	0	0	
	at Carolina	0	3	3	0.0/0	0/0	0	0	
1/22	GREEN BAY NEW ORLEANS	3	0	3	0.0/0	0/0	0	0	
	at Minnesota	1	0	0 2	0.0/0	0/0	0	0	
0/20		0	1	1	0.0/0	0/0	0	0	
0/27		0	0	0	0.0/0	0/0	0	0	
1/3	DALLAS	0	0	0	0.0/0	0/0	0	0	
1/10		4	1	5	0.0/0	0/0	0	0	
1/17		-	1	3	INACTIVE	0/0	o	U	
1/24		0	0	0	0.0/0	0/0	0	0	
1/28	NEW ENGLAND	3	1	4	0.0/0	0/0	0	0	
2/8	at Arizona	1	0	1	0.0/0	0/0	0	0	
2/15		0	0	0	0.0/0	0/0	0	0	
2/22		2	1	3	0.0/0	0/0	0	0	
2/29		2	3	5	0.0/0	0/0	0	0	
	N TOTALS	17	11	28	0.0/0	0/0	0	0	
-	chke's 2001 Gam							-	
_			-		Contrare	11.00	p.n.		
ate	Opponent	Ţ	AT	тот	Sack/YDS	INT	PD	FF	F
/9	at Green Bay	1	1	2	0.0/0	0/0	0	0	
/23	at Cleveland	0	1	1	0.0/0	0/0	0	0	
0/8	ST. LOUIS	0	0	0	0.0/0	0/0	0	0	
0/14		0	0	0	0.0/0	0/0	0	0	
0/21		0	2	2	0.0/0	0/0	0	0	
0/28		1	1	2	0.0/0	0/0	0	0	
1/4	at San Francisco	2	1	3	0.0/0	0/0	0	0	
1/11	35,75,75,70,80,75	3	1	4	0.0/0	0/0	0	0	
	at Arizona	0	1	1	0.0/0	0/0	0	0	
	GREEN BAY	0	0	0	0.0/0	0/0	0	0	
2/2	at Chicago	0	0	0	0.0/0	0/0	0	0	
2/9	at Tampa Bay MINNESOTA	0	1	1	0.0/0 0.0/0	0/0	0	0	
2/23		2	2	4	0.0/0	0/0	0	0	
2/30		1	0	1	0.0/0	0/0	0	0	
/6	DALLAS	0	0	0	0.0/0	0/0	0	D	
	N TOTALS	11	11	22	0.0/0	0/0	0	0	
Kirs	chke's 2000 Gam	e-bu-Gam	e Statistics		-				
ate			AT	TOT	Sack/YDS	INT	PD	FF	F
/3	Opponent	0			0.0/0	0/0	0	0	-
/10	at New Orleans WASHINGTON	0	1	1	0.0/0	0/0	0	0	
/17	TAMPA BAY	2	2	4	0.0/0	0/0	0	0	
/24	at Chicago	1	1	2	0.0/0	0/0	0	0	
0/1	MINNESOTA	1	0	1	0.0/0	0/0	0	0	
0/8	GREEN BAY	1	0	1	0.0/0	0/0	0	0	
0/19		0	1	1	0.0/0	0/0	0	0	
0/29	at Indianapolis	2	2	4	0.0/0	0/0	0	0	
1/5	MIAMI	2	0	2	0.0/0	0/0	0	0	
	ATLANTA				INACTIVE	0,0			
1/19					INACTIVE				
1/23	NEW ENGLAND	1	2	3	0.0/0	0/0	0	0	
1/30		0	D	0	0.0/0	0/0	0	0	
2/10	at Green Bay	1	1	2	0.5/3	0/0	0	0	
	at N.Y. Jets	7		- 2	INACTIVE	7.	-	-	
	CHICAGO	1	0	1	0.0/0	0/0	O	0	
	N TOTALS	12	11	23	0.5/3	0/0	0	0	
Kirs	chke's 1999 Gam	e-by-Gam	e Statistics						
ate	Opponent	Т	AT	TOT	Sack/YDS	INT	PD	FF	-
	at Seattle	1	1	2	0.0/0	0/0	1	0	,
			-	No.	0,00	UIU	- 4		
/12				5	0.0/0	0/0	0	0	
3/12 3/19 3/26	GREEN BAY at Kansas City	2	3	5 6	0.0/0 0.0/0	0/0	0	0	

TRAVIS KIRSCHKE

Kirs	chke's 1999 Gam	e-by-Gam	e Statistics	(Continue	d)				
Date	Opponent	T	AT	TOT	Sack/YDS	INT	PD	FF	FF
10/17	MINNESOTA	2	0	2	0.5/1.5	0/0	0	0	1
10/24	at Carolina	0	2	2	0.0/0	0/0	0	0	(
	TAMPA BAY	0	0	0	0.0/0	0/0	0	0	(
11/7	ST. LOUIS	2	1	3	0.0/0	0/0	0	0	C
	at Arizona	3	2	5	0.0/0	0/0	0	0	(
	at Green Bay	1	5	6	0.0/0	0/0	0	0	
12/5	CHICAGO WASHINGTON	0	0	0	0.0/0	0/0	0	0	.0
	at Tampa Bay	0	0	0	0.0/0	0/0	0	0	0
	at Chicago	0	0	0	0.0/0	0/0	0	0	
	DENVER	1	1	2	0.0/0	0/0	0	0	
1/2	at Minnesota	3	1	4	1.0/7	0/0	0	0	(
SEASO	N TOTALS	19	20	39	2.0/12.5	0/0	1	0	1
POST	SEASON								
1/8	at Washington	0	5	5	0.0/0	0/0	0	0	(
POSTS	EASON TOTALS	0	5	5	0.0/0	0/0	0	0	
Kirs	chke's 1998 Gam	e-by-Gam	e Statistics						
Date	Opponent	T	AT	TOT	Sack/YDS	INT	PD	FF	FF
9/6	at Green Bay				INACTIVE				
9/13	CINCINNATI				INACTIVE				
9/20	at Minnesota				INACTIVE				
9/28	TAMPA BAY				SERVE/INJURED				
10/4	at Chicago				SERVE/INJURED				
	GREEN BAY				SERVE/INJURED				
11/1	MINNESOTA ARIZONA				SERVE/INJURED				
11/8	at Philadelphia				SERVE/INJURED				
	CHICAGO				SERVE/INJURED				
	at Tampa Bay				SERVE/INJURED				
	PITTSBURGH				SERVE/INJURED				
12/6	at Jacksonville			RES	SERVE/INJURED				
12/14	at San Francisco			RES	SERVE/INJURED				
	ATLANTA				SERVE/INJURED				
	at Baltimore			RES	SERVE/INJURED				
SEASO	N TOTALS	-					4	×	
Kirs	chke's 1997 Gam	e-by-Gam	e Statistics						
Date	Opponent	T	AT	TOT	Sack/YDS	INT	PD	FF	FF
8/31	ATLANTA	1	1	2	0.0/0	0/0	0	0	. (
9/7	TAMPA BAY	0	0	0	0.0/0	0/0	0	0	
9/14	at Chicago				INACTIVE				
9/21	at New Orleans				INACTIVE	0.00			
9/28	GREEN BAY at Buffalo	U	U	0	0.0/0	0/0	0	0	. (
	at Tampa Bay				INACTIVE				
	N.Y. GIANTS				INACTIVE				
11/2	at Green Bay				INACTIVE				
11/9	at Washington				INACTIVE				
	MINNESOTA				INACTIVE				
11/23	INDIANAPOLIS				INACTIVE				
	CHICAGO				INACTIVE				
12/7	at Miami				INACTIVE				
	at Minnesota			D	ID NOT PLAY				
	N.Y. JETS				INACTIVE	0	_	_	
SEASO	N TOTALS	1	1	2	0.0/0	0/0	0	0	(
DOCT	SPASHIN								
POST 12/28	at Tampa Bay	2	0	2	0.0/0	0/0	0	0	.0

TRAVIS KIRSCHKE

Kircehko'e Career Statistics

Kills	Clike S Galleer	otatistics								
REGU	ILAR SEASON									
TACK	LES									
Year	Team	GP	GS	Solo	Ast	Tot	Sp T	Sacks	FF	FR
1997	Detroit	3	0	1	1	2	0	0.0	0	0
1998	Detroit	0	0	0	0	0	0	0.0	0	0
1999	Detroit	15	7	19	20	39	0	2.0	0	1
2000	Detroit	13	0	12	11	23	0	0.5	0	1
2001	Detroit	16	2	11	11	22	0	0.0	0	0
2002	Detroit	15	1	17	11	28	0	0.0	0	0
2003	San Francisco	15	15	27	19	46	0	1.5	0	0
2004	Pittsburgh	16	1	8	8	16	0	1.0	1	0
2005	Pittsburgh	16	0	7	4	11	1	1.0	0	0
NFL To	tals	109	26	102	85	187	1	6.0	1	2
Stoolo	re Totale	32	1	15	12	27	1	2.0	1	n

INTER	CEPTIONS						
Year	Team	No	Yds	Avg	LG	TD	PD
1997	Detroit	0	0	0	-	0	0
1998	Detroit	0	0	0	-	0	0
1999	Detroit	0	0	0	-	0	1
2000	Detroit	0	0	0	_	0	0
2001	Detroit	0	0	0	-	0	0
2002	Detroit	0	0	0	-	0	0
2003	San Francisco	0	0	0	-	0	0
2004	Pittsburgh	0	0	0	_	0	0
2005	Pittsburgh	0	0	0	-	0	.0
NFL To	tals	0	0	0	-	0	1
Stanla	re Totale	n	n	n		n	n

POSTSEASON

TACK	ES									
Year	Team	GP	GS	Solo	Ast	Tot	Sp T	Sacks	FF	FR
1997	Detroit	1	0	2	0	2	0	0.0	0	0
1999	Detroit	1	0	0	5	5	0	0.0	0	0
2004	Pittsburgh	2	0	1	2	3	0	0.0	0	0
2005	Pittsburgh	4	0	1	0	1	0	0.0	0	1
NFL To	tals	8	0	4	7	11	0	0.0	0	1
	rs Totals CEPTIONS	6	0	2	2	4	0	0.0	0	1

Year	Team	No	Yds	Avg	LG	TD	PD
1997	Detroit	0	0	0	_	0	0
1998	Detroit	0	0	0	-	0	0
2004	Pittsburgh	0	0	0	-	0	0
2005	Pittsburgh	0	0	0	_	0	0
NFL To	tals	0	0	0	-	0	0
Steele	rs Totals	0	0	0	-	0	0





Dan Kreider

(pronounced cry-der)

FULLBACK

HEIGHT 5-11 • WEIGHT 255 • COLLEGE New Hampshire • BIRTHDATE March 11, 1977 BIRTHPLACE Lancaster, Pa. • HOW ACQUIRED FA-'00 • NFL EXPERIENCE 7th Year

[87-50/10-8]: One of the top blocking fullbacks in the NFL...has risen from an undrafted rookie and former practice squad player to the starting fullback...has started

50 games in his six seasons with the team...originally signed as an undrafted free agent in 2000...began his career on the practice squad but was signed to the active roster in his rookie campaign following an injury to

DAN KREIDER

Jon Witman...won the Joe Greene Award in 2000, given to the team's rookie of the year.

2005 [16-8/4-4]: Started eight regular season games and all four postseason contests...the eight games he didn't start was due to the team opening in a two tight-end set...paved the way for Willie Parker's first 1,000-yard rushing season in his first season as a starter...helped the Steelers rank third in the AFC and fifth in the NFL in rushing yards per game (138.9) avg.]...9/11 vs. Tennessee: Did not start as the team began the game in a two-tight end formation...did not carry the ball or have a reception ... 9/18 at Houston: Did not start as the team began the game in a two-tight end formation...caught one pass for seven yards...9/25 vs. New England: Did not start because the team began with a two-tight end formation...did not carry or have a reception. 10/10 at San Diego: Started at fullback as the team used a fullback in the starting lineup for the first time all season...had one carry for two yards ... 10/16 vs. Jacksonville: Did not start because the team began with a two-tight end. formation...did not carry or have a reception...10/23 at Cincinnati: Did not start because the team began in a two-tight end formation...did not register a carry or reception but did help lead the way for 221 rushing yards...10/31 vs. Baltimore: Did not start as the team began the game in a two-tight end formation...finished with no carries or receptions...11/6 at Green Bay: Started at fullback and caught two passes for a teamhigh 13 yards (6.5), including a long of nine...11/13 vs. Cleveland: Helped lead the way for a rushing attack that compile 159 yards on 41 rushes [3,9 avg.] and three touchdowns...11/20 at Baltimore: Started at fullback and had two catches for 14 yards and a long of nine... 11/28 at Indianapolis: Started at fullback... had one rushing attempt for seven yards, his longest carry of the season...12/4 vs. Cincinnati: Started at fullback...12/11 vs. Chicago: Rushed once for 12 yards and caught one pass for five yards...helped team compile 190 rushing yard on 46 carries (4.1 avg.) and two touchdowns...12/18 at Minnesota: Started at FB and helped team rush for 142 yards and possess the ball for 36:48...12/24 at Cleveland: Played FB and helped team rush for 209 yards on 35 carries (6.0 avg.)...caught one pass for four yards...1/1 vs. Detroit: Started at FB and helped team rush for 199 yards...helped Jerome Bettis rush for three TDs...AFC Wild Card Game 1/8 at Cincinnati: Started at fullback...helped team rush for 144 yards on 34 carries (4.2 avg.) and one TD...did not have a rushing attempt or reception...AFC Divisional Game 1/15 at Indianapolis: Started at FB and helped team rush for 112 yards...had his first career postseason carry when he rushed for two yards to pick up a critical first down on third-and-one. AFC Championship Game 1/22/06 at Denver: Started at fullback...helped team score two rushing TDs...did not have a rushing attempt...Super Bowl XL 2/5 vs. Seattle: Started at FB and helped team gain 181 rushing yards on 33 carries (5.5 avg.) and two TDs...threw a key block on Ben Roethlisberger's one-yard touchdown run late in the second quarter to give the Steelers a 7-3 lead.

2004 [16-9/2-2]: Finished the season with four rushes for 18 yards (4.4 avg.) and caught 10 passes for 75 yards and a touchdown...9/12 vs. Oakland: Helped pave the way for Duce Staley's 91 yards rushing and Jerome Bettis' three, one-yard ID rushes...9/26 at Miami: Helped pave the way for Duce Staley's first 100-yard game as a Steeler, 10/3 vs. Cincinnati: Helped the Steelers offense produce its second straight 100-yard rushing performance... 10/10 vs. Cleveland: Delivered some crushing key blocks for Steelers running backs...helped the offense produce its third straight 100-yard performer for the first time in two years... 10/17 at Dallas: Had one carry for five yards...10/31 vs. New England: Was instrumental in Duce Staley's fourth 100-yard performance and the Steelers' season-high 225-yard rushing performance...11/7 vs. Philadelphia: Had one reception for 12 yards before leaving the game in the third quarter with a hip flexor...11/14 at Cleveland: Left early in the first quarter and did not return after suffering a shoulder injury...11/21 at Cincinnati: Scored the eventual game-winning TD, his first TD reception in two years and his first score of the season...led the team with four receptions for 22 yards, tuing a career high... 12/12 vs. N.Y. Jets: Led the team with three receptions for 19 yards...12/18 at N.Y. Giants: Helped Jerome Bettis record his fifth 100-yard rushing performance of the season...12/26 vs. Baltimore: Helped pave the way for Jerome Bettis' sixth 100-yard rushing performance of the season...also had one reception for nine yards... 1/2 at Buffalo: Finished with a seasonhigh three carries for 13 yards, a 4.3-yard average... AFC Divisional Game 1/15 vs. N.Y. Jets: Helped pave the way for Jerome Bettis' 102-yards rushing ... AFC Championship Game 1/23 vs. New England: Helped the team produce 163 rushing yards on 37 carries for a 4.4-yard average.

[16-12]: Finished with 29 yards on seven carries and one TD., also had nine receptions for 107 yards...9/21 at Cincinnati: Had his most productive

2005 IN

DAN KREIDER

day as a pro...had 13 yards on a career-high three carries and two receptions for seven yards...also helped lead the way for the Steelers running backs, who had their most productive day of the early season... 10/26 vs. St. Louis: Had one reception, on a pass he tipped with one hand for a 15-yard gain... 11/23 at Cleveland: Tied Plaxico Burress for the team high with two receptions for a team-high 21 yards, including a long of 15...11/30 vs. Cincinnati: Had one key reception of 24 yards that led to the Steelers' first TD of the game in the third quarter... 12/7 vs. Oakland: Recorded the longest reception of his career for 26 yards on his only catch...also had one carry for a yard...helped pave the way for Jerome Bettis' and the Steelers' first 100-yard rushing performance of the season...12/21 vs. San Diego: Was instrumental in Jerome Bettis' seasonhigh 115 yards rushing and the team's 181-yard rushing performance.

2002 [16-13/2-2]: Performed admirably in his first full season as starter, set career marks for receptions (18) and receiving yards (122) during the regular season...finished with 16 rushing yards on six attempts...9/9 at New England: Caught one pass for nine yards in season-opener... 10/13 at Cincinnati: Scored his second-career TD and first receiving touchdown on a four-yard pass from Tommy Maddox...also helped pave the way for Jerome Bettis' first 100-yard performance of the season...10/21 vs. Indianapolis: Had both a run and catch...gained two rushing yards and had a nine-yard reception...10/27 at Baltimore: Had a key block on Amos Zereoue's 35-yard TD run., 11/3 at Cleveland: Had one of his most active days ... caught two passes for 23 yards and ran once for two yards...11/10 vs. Atlanta: helped the offense collect 645 yards in total offense...Helped pave the way for a second consecutive 100-yard performer...11/24 vs. Cincinnati: Set a career high with four receptions for 19 yards...12/1 at Jacksonville: Had his second multiple reception game in two weeks...finished with two receptions for 17 yards ... 12/8 vs. Houston: Ran once for five yards and added a reception for 10 yards...12/29 vs. Baltimore: Was instrumental in Amos Zereoue's third 100-yard rushing performance of the season and the team's fourth...1/11 at Tennessee: Had two receptions for 14 yards in Divisional playoff.

2001 (13-1/2-0): Continued to serve as a valuable backup fullback...suffered a freak calf injury the first day of training camp and missed the entire preseason... was placed on physically unable to perform list July 20...was actived to the active roster Sept. 2...played in 13 games and started one...finished with 29 yards

and one TD on seven carries...also caught two passes for five yards...was deactivated for the first three games...10/14 at Kansas City: Was activated for the first time of the season...11/18 vs. Jacksonville: Made his first start since the 2000 season in place of the injured Jon Witman...12/16 at Baltimore: Scored his first career touch down—the game-winner—on a four-yard burst...finished with two rushes for six yards and one reception for five yards...12/23 vs. Detroit: Had two carries for 12 yards, including a long of eight yards...1/6 vs. Cleveland: Had one carry for a yard... AFC Championship Game 1/27 vs. New England: Caught two passes for 13 yards.

2000 (10-7): Was signed to active roster Oct. 17 when Jon Witman was placed on the reserved/injured list...was on the active roster for 10 games and started seven...rushed for 24 yards on two carries, including a long of 22 yards...also had five receptions for 42 yards...10/22 vs. Cleveland: Dressed for the first time in his pro career... 10/29 at Baltimore: Earned his first start as a pro...performed admirably as Jerome Bettis' blocking back...caught his first reception as a pro, a 14-yarder from Kordell Stewart... 11/5 at Tennessee: Made his second straight start...caught one pass for eight yards...11/12 vs. Philadelphia: Started his third straight game...helped pave the way for Jerome Bettis' fifth 100-yard rushing performance of the season, the first since he had been in the starting lineup...11/19 vs. Jacksonville: Started his fourth straight game...11/26 at Cincinnati: Started his fifth straight game... 12/3 vs. Oakland: Was impressive again, leading the way for Jerome Bettis' sixth 100yard rushing performance...had the first carry of his pro career, a 22-yard burst on the Steelers initial play of the game...12/16 vs. Washington: Started his eighth straight game...helped pave the way for Jerome Bettis' seventh 100-yard performance.

COLLEGE Was a three-year starter at full-back. 1999: Gained 518 yards on 92 carries (5.6 avg.) and caught 25 passes for 275 yards (11.0 avg.) with one score as a senior. 1998: Gained 403 all-purpose yards as a junior...rushed for 293 yards and caught nine passes for 96 yards despite battling ankle injuries. 1997: Finished second on team with 451 yards rushing and two touchdowns after redshirting the 1996 season with a torn anterior cruciate ligament...caught five passes for 75 yards and one touchdown. 1995: Made four starts as a true freshman but missed final two games with a shoulder injury...finished third on the team with 308 yards rushing...majored in business administration.

FOOTBALL STAFF

PITTSBURGH Steelers

DAN KREIDER

PERSONAL Lettered in football at Manheim Central High School...earned state Section II Best Player honors as a senior when he rushed 146 times for 1,289 yards...set single-season records with 32 touchdowns and 194 total points...is the son of Melvin and Carol Kreider...currently lives in Mount Joy, Pa....Full name: Dan Kreider.



Kreider's Single Game Highs REGULAR SEASON Yards Rushing 24 (12/3/00 vs. Oakland) Rushing Attempts [Two times, Last: 1/2/05 at Buffalo] [12/3/00 vs. Oakland] Longest Run Receptions 4 (Two times, Last: 11/21/04 at Cincinnati Yards Receiving 26 [12/7/03 vs. Oakland] [12/7/03 vs. Oakland] Longest Reception POSTSEASON Yards Rushing 1/15/06 at Indianapolis 1/15/06 at Indianapolis Rushing Attempts Longest Run 1/15/06 at Indianapolis Receptions (Two times, Last: 1/11/03 at Tennessee)

14

9

[1/11/03 at Tennessee]

1/27/02 vs. New England)

		RU	SHING				1	RECEIVING	;		
Date	Opponent	No	Yds	Avg	Lg	TD	Att	Yds	Avg	Lg	TE
9/11	TENNESSEE	0	0	0.0		0	0	0	0.0	-	(
9/18	at Houston	0	0	0.0	-	0	1	7	7.0	7	(
9/25	NEW ENGLAND	0	0	0.0	-	0	0	0	0.0	-	(
10/10	at San Diego	1	2	2.0	2	0	0	0	0.0	-	(
10/16	JACKSONVILLE	0	0	0.0	-	0	0	0	0.0	-	1
10/23	at Cincinnati	0	0	0.0	-	0	0	0	0.0	-	(
10/31	BALTIMORE	0	0	0.0	-	0	0	0	0.0	-	(
11/6	at Green Bay	0	0	0.0	_	0	2	13	6.5	9	(
11/13	CLEVELAND	0	0	0.0	-	0	0	0	0.0	_	(
11/20	at Baltimore	0	0	0.0	9	0	2	14	7.0	9	(
11/28	at Indianapolis	1	7	7.0	7	0	0	0	0.0	-	(
12/4	CINCINNATI	0	0	0.0	-	0	0	0	0.0	-	(
12/11	CHICAGO	1	12	12.0	12	0	1	5	5.0	5	(
12/18	at Minnesota	0	0	0.0	-	0	0	0	0.0	-	(
12/24	at Cleveland	0	0	0.0	-	0	1	4	4.0	4	(
1/1	DETROIT	0	0	0.0	-	0	0	0	0.0	-	1
SEASO	N TOTALS	3	21	7.0	12	0	7	43	6.1	9	- (
POST	SEASON										
1/8	at Cincinnati	0	0	0.0	-	0	0	0	0,0	-	
1/15	at Indianapolis	1	5	0.5	5	0	0	0	0,0	-	
1/23	at Denver	0	0	0.0	-	0	0	0	0.0	-	(
2/5	SEATTLE	0	0	0.0	-	0	0	0	0.0	-	1
POSTS	EASON TOTALS	1	2	2.0	2	0	0	0	0.0	-	

Yards Receiving

Longest Reception

	and direct	-	-		-	7		-	-,-		
Krei	der's 2004 Ga	me-by	-Game S	tatistics				-			
		RL	ISHING				F	RECEIVIN	G		
Date	Opponent	No	Yds	Avg	Lg	TD	Att	Yds	Avg	Lg	TE
9/12	DAKLAND	0	0	0.0	-	0	0	0	0.0	_	1
9/19	at Baltimore	0	0	0.0	-	0	0	0	0.0	-	- (
9/26	at Miami	0	0	0.0	-	0	0	0	0.0	-	(
10/3	CINCINNATI	0	0	0.0	-	0	0	0	0.0	-	(
10/10	CLEVELAND	0	0	0.0	-	0	0	0	0.0	-	Ţ
10/17	at Dallas	1	5	5.0	5	0	0	0	0.0	-	(
10/31	NEW ENGLAND	0	0	0.0	_	0	1	13	13.0	13	1
11/7	PHILADELPHIA	0	0	0.0	-	0	1	12	12.0	12	(
11/14	at Cleveland	0	0	0.0	-	0	0	.0	0.0	-	I
11/21	at Cincinnati	0	0	0.0	-	.0	4	22	5.5	8t	3
11/28	WASHINGTON	0	0	0.0	-	0	0	0	0.0	-	(
12/5	at Jacksonville	0	0	0.0	-	.0	0.	0	0.0	-	(
12/12	N.Y. JETS	0	0	0.0	-	0	3	19	6.3	8	- (
12/18	at N.Y. Giants	0	0	0.0	-	.0	0	0	0.0	-	(
12/26	BALTIMORE	0	0	0.0	=	0	1	9	9.0	9	(
1/2	at Buffalo	3	13	4.3	6	0	0	0	0.0	-	(
SEASO	N TOTALS	4	18	4.5	6	0	10	75	7.5	13	1



DAN KREIDER

		ne-by	-Game S	tatistics	Conti	nuedj					
		RU	SHING					RECEIVIN	G		
Date	Opponent	No	Yds	Avg	Lg	TD	Att	Yds	Avg	Lg	T
_	SEASON										
1/15	N.Y. JETS	0	0	0.0	-	0	0	0	0.0	-	
1/23	NEW ENGLAND	0	0	0.0	-	0	0	0	0.0		
POSTS	EASON	0	0	0.0	-	0	0	0	0.0	-	
Krei	der's 2003 Gar	ne-by	-Game S	tatistics	1						
	-	PI	SHING	-				RECEIVIN	G.		
Date	Opponent	No	Yds	Avg	Lg	TD	Att	Yds	Avg	Lg	Т
9/7	BALTIMORE	1	9	9.0	9	0	0	0	0.0	-6	ď
9/14	at Kansas City	0	0	0.0	_	0	1	1	1.0	1	
9/21	at Cincinnati	3	13	4.3	6	0	2	7	3.5	4	
9/28	TENNESSEE	0	0	0.0	-	0	0	0	0.0	-	
10/5	CLEVELAND	0	0	0.0	-	0	0	0	0.0	-	
10/12	at Denver	0	0	0.0	-	0	1	13	13.0	13	
10/26	ST. LOUIS	0	0	0.0	-	0	1	15	15.0	15	
11/2	at Seattle	1	4	4.0	4	0	0	0	0.0	-	
11/9	ARIZONA	0	0	0.0	-	0	0	0	0.0	-	
11/17	at San Francisco	0	0	0.0	-	0	0	0	0.0	-	
11/23	at Cleveland	0	0	0.0	-	0	2	21	10.5	15	
11/30	CINCINNATI	0	0	0.0	-	0	1	24	24.0	24	
12/7	DAKLAND	1	1	1.0	1	0	1	26	26.0	26	
12/14	at N.Y. Jets	1	5	2.0	2	0	0	0	0.0	-	
	SAN DIEGO	0	0	0.0	_	0	0	0	0.0	-	
	at Baltimore	0	0	0.0	_	0	0	0	0.0	20	
SEASU	N TOTALS	7	29	4.1	9	0	9	107	11.9	26	
Krei	der's 2002 Gar	ne-by	-Game S	tatistics	1						
		RI	SHING					RECEIVIN	G		
Date	Opponent	No	Yds	Avg	Lg	TD	Att	Yds	Avg	Lg	Т
9/9	at New England	0	0	0.0	-6	0	1	9	9.0	9	
9/15	DAKLAND	0	0	0.0	_	0	0	0	0.0		
0.00	CLEVELAND	0									
9/29			0	0.0	-	0	0	0	0.0	-	
	at New Orleans	0	0	0.0	=	0	0	0		=	
10/6		0	0		111	0		0 4	0.0	- 4t	
9/29 10/6 10/13 10/21	at New Orleans	0	0 0 2	0.0	- - - 2	0 0	0 1 1	0 4 9	0.0	-	
10/6 10/13 10/21 10/27	at New Orleans at Cincinnati INDIANAPOLIS at Baltimore	0 1 0	0 0 2 0	0.0 0.0 2.0 0.0	_ _ 2 _	0 0 0	0 1 1 0	0 4 9 0	0.0 0.0 4.0 9.0 0.0	4t 9	
10/6 10/13 10/21 10/27 11/3	at New Orleans at Cincinnati INDIANAPOLIS at Baltimore at Cleveland	0 1 0	0 0 2 0	0.0 0.0 2.0 0.0 2.0		0 0 0 0	0 1 1 0 2	0 4 9 0 23	0.0 0.0 4.0 9.0 0.0	4t 9	
10/6 10/13 10/21 10/27 11/3 11/10	at New Orleans at Cincinnati INDIANAPOLIS at Baltimore at Cleveland ATLANTA	0 1 0 1 0	0 0 2 0 2	0.0 0.0 2.0 0.0 2.0 2.0	_ _ 2 _	0 0 0 0	0 1 1 0 2	0 4 9 0 23 0	0.0 0.0 4.0 9.0 0.0 11.5 0.0	4t 9 - 15	
10/6 10/13 10/21 10/27 11/3 11/10 11/17	at New Orleans at Cincinnati INDIANAPOLIS at Baltimore at Cleveland ATLANTA at Tennessee	0 1 0 1 0	0 0 2 0 2 0	0.0 0.0 2.0 0.0 2.0 2.0 0.0	2 - 2	0 0 0 0 0 0 0 0 0	0 1 1 0 2 0	0 4 9 0 23 0	0.0 0.0 4.0 9.0 0.0 11.5 0.0	4t 9 - 15	
10/6 10/13 10/21 10/27 11/3 11/10 11/17	at New Orleans at Cincinnati INDIANAPOLIS at Baltimore at Cleveland ATLANTA at Tennessee CINCINNATI	0 1 0 1 0 0	0 0 2 0 2 0 0	0.0 0.0 2.0 0.0 2.0 0.0 0.0	2 - 2	0 0 0 0 0	0 1 1 0 2 0 0	0 4 9 0 23 0 0	0.0 0.0 4.0 9.0 0.0 11.5 0.0 0.0 4.8	4t 9 - 15 - 10	
10/6 10/13 10/21 10/27 11/3 11/10 11/17 11/24 12/1	at New Orleans at Cincinnati INDIANAPOLIS at Baltimore at Cleveland ATLANTA at Tennessee CINCINNATI at Jacksonville	0 1 0 1 0 0	0 0 2 0 2 0 0	0.0 0.0 2.0 0.0 2.0 0.0 0.0 0.0	5 - 5	0 0 0 0 0 0 0 0 0 0 0 0 0 0 0 0 0 0 0 0	0 1 1 0 2 0 0 0 4 4	0 4 9 0 23 0 0	0.0 0.0 4.0 9.0 0.0 11.5 0.0 0.0 4.8 8.5	4t 9 - 15 - 10 11	
10/6 10/13 10/27 11/3 11/10 11/17 11/24 12/1 12/8	at New Orleans at Cincinnati INDIANAPOLIS at Baltimore at Cleveland ATLANTA at Tennessee CINCINNATI at Jacksonville HOUSTON	0 1 0 1 0 0 0	0 0 2 0 2 0 0 0	0.0 0.0 2.0 0.0 2.0 0.0 0.0 0.0 0.0	2 - 5	0 0 0 0 0 0 0 0 0 0 0 0 0 0 0 0 0 0 0 0	0 1 1 0 2 0 0 4 2 1	0 4 9 0 23 0 0 19	0.0 0.0 4.0 9.0 0.0 11.5 0.0 0.0 4.8 8.5	4t 9 - 15 - 10 11 10	
10/6 10/13 10/21 10/27 11/3 11/10 11/17 11/24 12/1 12/8 12/15	at New Orleans at Cincinnati INDIANAPOLIS at Baltimore at Cleveland ATLANTA at Tennessee CINCINNATI at Jacksonville HOUSTON CAROLINA	0 1 0 1 0 0 0 0	0 0 2 0 2 0 0 0 0	0.0 0.0 2.0 0.0 2.0 0.0 0.0 0.0 0.0 5.0	2 2 1 1 1 1 5 4	0 0 0 0 0 0 0 0 0 0 0 0 0 0 0 0 0 0 0 0	0 1 1 0 2 0 0 4 2 1	0 4 9 0 23 0 0 19 17 10 2	0.0 0.0 4.0 9.0 0.0 11.5 0.0 0.0 4.8 8.5 10.0 2.0	4t 9 - 15 - 10 11 10 2	
10/6 10/13 10/21 10/27 11/3 11/10 11/17 11/24 12/1 12/8 12/15 12/23	at New Orleans at Cincinnati INDIANAPOLIS at Baltimore at Cleveland ATLANTA at Tennessee CINCINNATI at Jacksonville HOUSTON CAROLINA at Tampa Bay	0 1 0 1 0 0 0 0	0 0 2 0 2 0 0 0 0 5 4	0.0 0.0 2.0 0.0 2.0 0.0 0.0 0.0 0.0 5.0 2.0 3.0	2 - 5	0 0 0 0 0 0 0 0 0 0 0 0 0 0 0 0 0 0 0 0	0 1 1 0 2 0 0 4 2 1 2	0 4 9 0 23 0 0 19 17 10 2	0.0 0.0 4.0 9.0 0.0 11.5 0.0 0.0 4.8 8.5 10.0 2.0 8.0	4t 9 15 10 11 10 2 8	
10/6 10/13 10/21 10/27 11/3 11/10 11/17 11/24 12/1 12/8 12/15 12/23 12/29	at New Orleans at Cincinnati INDIANAPOLIS at Baltimore at Cleveland ATLANTA at Tennessee CINCINNATI at Jacksonville HOUSTON CAROLINA at Tampa Bay BALTIMORE	0 1 0 1 0 0 0 0 0	0 0 2 0 2 0 0 0 0 5 4 3	0.0 0.0 2.0 0.0 2.0 0.0 0.0 0.0 0.0 5.0 2.0 3.0	2 - 2 5 4 3	0 0 0 0 0 0 0 0 0 0 0 0 0 0 0 0 0 0 0 0	0 1 1 0 2 0 0 0 4 4 2 1 2 1 2	0 4 9 0 23 0 0 19 17 10 2 8 21	0.0 0.0 4.0 9.0 11.5 0.0 0.0 4.8 8.5 10.0 2.0 8.0 7.0	4t 9 15 10 11 10 2 8 10	
10/6 10/13 10/21 10/27 11/3 11/10 11/17 11/24 12/1 12/8 12/15 12/23 12/29 SEASO	at New Orleans at Cincinnati INDIANAPOLIS at Baltimore at Cleveland ATLANTA at Tennessee CINCINNATI at Jacksonville HOUSTON CAROLINA at Tampa Bay BALTIMORE N TOTALS	0 1 0 1 0 0 0 0	0 0 2 0 2 0 0 0 0 5 4	0.0 0.0 2.0 0.0 2.0 0.0 0.0 0.0 0.0 5.0 2.0 3.0	2 2 1 1 1 1 5 4	0 0 0 0 0 0 0 0 0 0 0 0 0 0 0 0 0 0 0 0	0 1 1 0 2 0 0 4 2 1 2	0 4 9 0 23 0 0 19 17 10 2	0.0 0.0 4.0 9.0 0.0 11.5 0.0 0.0 4.8 8.5 10.0 2.0 8.0	4t 9 15 10 11 10 2 8	
10/6 10/13 10/21 10/27 11/3 11/10 11/17 11/24 12/1 12/8 12/15 12/23 12/29 SEASO	at New Orleans at Cincinnati INDIANAPOLIS at Baltimore at Cleveland ATLANTA at Tennessee CINCINNATI at Jacksonville HOUSTON CAROLINA at Tampa Bay BALTIMORE N TOTALS SEASON	0 1 0 1 0 0 0 0 0 1 2 1 0 6	0 0 2 0 2 0 0 0 0 5 4 3 0	0.0 0.0 2.0 0.0 2.0 0.0 0.0 0.0 0.0 5.0 2.0 3.0 0.0	2 - 2 5 4 3	0 0 0 0 0 0 0 0 0 0 0 0 0 0 0 0 0 0 0 0	0 1 1 0 0 2 0 0 4 2 1 1 2 1 3	0 4 9 0 23 0 0 19 17 10 2 8 21	0.0 0.0 4.0 9.0 0.0 11.5 0.0 0.0 4.8 8.5 10.0 2.0 8.0 7.0	4t 9 15 10 11 10 2 8 10	
10/6 10/13 10/21 10/27 11/3 11/10 11/17 11/24 12/1 12/8 12/15 12/23 12/29 SEASO POST 1/5	at New Orleans at Cincinnati INDIANAPOLIS at Baltimore at Cleveland ATLANTA at Tennessee CINCINNATI at Jacksonville HOUSTON CAROLINA at Tampa Bay BALTIMORE N TOTALS SEASON CLEVELAND	0 1 0 1 0 0 0 0 0 1 2 1 0 6	0 0 2 0 0 0 0 0 0 5 4 3 0 16	0.0 0.0 2.0 0.0 2.0 0.0 0.0 0.0 0.0 5.0 2.0 3.0 0.0 2.7	2 - 2 5 4 3		0 1 1 0 2 0 0 4 2 1 2 1 3 18	0 4 9 0 23 0 0 19 17 10 2 8 21 122	0.0 0.0 4.0 9.0 11.5 0.0 0.0 4.8 8.5 10.0 2.0 8.0 7.0 6.8	4t 99 — 155 — 10 11 10 2 8 10 15	
10/6 10/13 10/21 110/27 11/3 11/10 11/17 11/24 11/29 12/15 11/29 SEASO POST 1/5 1/11	at New Orleans at Cincinnati INDIANAPOLIS at Baltimore at Cleveland ATLANTA at Tennessee CINCINNATI at Jacksonville HOUSTON CAROLINA at Tampa Bay BALTIMORE N TOTALS SEASON CLEVELAND at Tennessee	0 1 0 1 0 0 0 0 0 1 2 1 0 6	0 0 2 0 2 0 0 0 0 5 4 3 0 16	0.0 0.0 2.0 0.0 2.0 0.0 0.0 0.0 0.0 5.0 2.0 3.0 0.0 2.7	2 - 2 5 4 3		0 1 1 0 2 0 0 0 4 4 2 1 2 1 3 18	0 4 9 0 23 0 19 17 10 2 8 21 122	0.0 0.0 4.0 9.0 0.0 11.5 0.0 4.8 8.5 10.0 2.0 8.0 7.0 6.8	4t 9	
10/6 10/13 10/21 110/27 11/3 11/10 11/17 11/24 11/27 11/28 11/29 11/29 11/29 11/29 11/29 11/29 11/21 11/29 11/	at New Orleans at Cincinnati INDIANAPOLIS at Baltimore at Cleveland ATLANTA at Tennessee CINCINNATI at Jacksonville HOUSTON CAROLINA at Tampa Bay BALTIMORE N TOTALS SEASON CLEVELAND at Tennessee EASON TOTALS	0 1 0 1 0 0 0 0 0 1 2 1 0 6	0 0 2 0 0 0 0 0 0 0 5 4 3 0 16	0.0 0.0 2.0 0.0 2.0 0.0 0.0 0.0 0.0 0.0	2 - 2 5 4 3 - 5		0 1 1 0 2 0 0 4 2 1 2 1 3 18	0 4 9 0 23 0 0 19 17 10 2 8 21 122	0.0 0.0 4.0 9.0 11.5 0.0 0.0 4.8 8.5 10.0 2.0 8.0 7.0 6.8	4t 99 — 155 — 10 11 10 2 8 10 15	
10/6 10/13 10/21 110/27 11/3 11/10 11/17 11/24 11/27 11/28 11/29 11/29 11/29 11/29 11/29 11/29 11/21 11/29 11/	at New Orleans at Cincinnati INDIANAPOLIS at Baltimore at Cleveland ATLANTA at Tennessee CINCINNATI at Jacksonville HOUSTON CAROLINA at Tampa Bay BALTIMORE N TOTALS SEASON CLEVELAND at Tennessee	0 1 0 1 0 0 0 0 0 1 2 1 0 6	0 0 2 0 0 0 0 0 0 0 5 4 3 0 16	0.0 0.0 2.0 0.0 2.0 0.0 0.0 0.0 0.0 0.0	2 - 2 5 4 3 - 5		0 1 1 0 2 0 0 0 4 4 2 1 2 1 3 18	0 4 9 0 23 0 19 17 10 2 8 21 122	0.0 0.0 4.0 9.0 0.0 11.5 0.0 4.8 8.5 10.0 2.0 8.0 7.0 6.8	4t 9	
10/6 10/13 10/21 110/27 11/3 11/10 11/17 11/24 11/27 11/28 11/29 11/29 11/29 11/29 11/29 11/29 11/21 11/29 11/	at New Orleans at Cincinnati INDIANAPOLIS at Baltimore at Cleveland ATLANTA at Tennessee CINCINNATI at Jacksonville HOUSTON CAROLINA at Tampa Bay BALTIMORE N TOTALS SEASON CLEVELAND at Tennessee EASON TOTALS	0 1 0 1 0 0 0 0 1 2 1 0 6	0 0 2 0 0 0 0 0 0 0 5 4 3 0 16	0.0 0.0 2.0 0.0 2.0 0.0 0.0 0.0 0.0 0.0	2 - 2 5 4 3 - 5		0 1 1 0 2 0 0 0 4 4 2 1 2 1 3 18	0 4 9 0 23 0 19 17 10 2 8 21 122	0.0 0.0 4.0 9.0 0.0 11.5 0.0 4.8 8.5 10.0 2.0 8.0 7.0 6.8	4t 9	
10/6 10/13 10/21 110/27 11/3 11/10 11/17 11/24 11/27 11/28 11/27 11/29 12/29 12/29 11/11 POSTS	at New Orleans at Cincinnati INDIANAPOLIS at Baltimore at Cleveland ATLANTA at Tennessee CINCINNATI at Jacksonville HOUSTON CAROLINA at Tampa Bay BALTIMORE N TOTALS SEASON CLEVELAND at Tennessee EASON TOTALS	0 1 0 1 0 0 0 0 1 2 1 0 6	0 0 2 0 0 0 0 0 0 0 0 0 0 0 0 0 0 0 0 0	0.0 0.0 2.0 0.0 2.0 0.0 0.0 0.0 0.0 0.0	2 - 2 5 4 3 - 5		0 1 1 0 2 0 0 0 4 4 2 1 2 1 3 18	0 4 9 0 23 0 19 17 10 2 8 21 122	0.0 0.0 4.0 9.0 0.0 11.5 0.0 4.8 8.5 10.0 2.0 8.0 7.0 6.8	4t 9	
10/6 10/13 10/21 10/27 11/3 11/10 11/17 11/24 11/24 11/27 11/29 SEASO POST 1/5 1/11 POSTS Krei	at New Orleans at Cincinnati INDIANAPOLIS at Baltimore at Cleveland ATLANTA at Tennessee CINCINNATI at Jacksonville HOUSTON CAROLINA at Tampa Bay BALTIMORE N TOTALS SEASON CLEVELAND at Tennessee EASON TOTALS der's 2001 Gat	0 1 0 1 0 0 0 0 1 2 1 0 6	0 0 2 2 0 0 0 0 5 4 4 3 0 16 0 0 0 0 5 5 4 5 5 5 5 5 5 5 5 5 5 5 5 5	0.0 0.0 0.0 0.0 0.0 0.0 0.0 0.0 0.0 0.0	2 2 2 5 4 3 5 5 Lg	0 0 0 0 0 0 0 0 0 0	0 1 1 0 2 0 0 0 4 4 2 1 2 1 3 18	0 4 9 0 23 0 0 19 17 10 2 8 21 122 0 14 14	0.0 0.0 4.0 9.0 0.0 11.5 0.0 4.8 8.5 10.0 2.0 8.0 7.0 6.8	4t 9	
10/6 10/13 10/21 110/27 11/3 11/10 111/17 11/24 11/10 12/15 12/29 12/29 12/5 1/11 1/5 1/11 12/8 12/15 12/15 12/29 12/5 12/10 12/15 12/10 1	at New Orleans at Cincinnati INDIANAPOLIS at Baltimore at Cleveland ATLANTA at Tennessee CINCINNATI at Jacksonville HOUSTON CAROLINA at Tampa Bay BALTIMORE N TOTALS SEASON CLEVELAND at Tennessee EASON TOTALS der's 2001 Gat Opponent at Jacksonville at Buffalo	0 1 0 1 0 0 0 0 1 2 1 0 6	0 0 2 2 0 0 0 0 5 4 4 3 0 16 0 0 0 0 5 5 4 5 5 5 5 5 5 5 5 5 5 5 5 5	0.0 0.0 0.0 0.0 0.0 0.0 0.0 0.0 0.0 0.0	2 - 2 5 4 3 5 5 1 N I N I N I N I N I N I N I N I N I N	0 0 0 0 0 0 0 0 0 0 0 0 0 0	0 1 1 0 2 0 0 0 4 4 2 1 2 1 3 18	0 4 9 0 23 0 0 19 17 10 2 8 21 122 0 14 14	0.0 0.0 4.0 9.0 0.0 11.5 0.0 4.8 8.5 10.0 2.0 8.0 7.0 6.8	4t 9	1
10/6 10/13 10/21 10/27 11/3 11/3 11/17 11/24 12/15 12/23 12/29 12/29 1/11 POSTS Kre Date 9/9 9/30 110/7	at New Orleans at Cincinnati INDIANAPOLIS at Baltimore at Cleveland ATLANTA at Tennessee CINCINNATI at Jacksonville HOUSTON CAROLINA at Tampa Bay BALTIMORE N TOTALS SEASON CLEVELAND at Tennessee EASON TOTALS der's 2001 Gat Opponent at Jacksonville at Buffalo CINCINNATI	0 1 0 1 0 0 0 0 1 2 2 1 0 6	0 0 2 2 0 0 0 0 5 4 4 3 0 0 16 0 0 0 0 0 0 0 0 0 0 0 0 0 0 0 0	0.0 0.0 2.0 0.0 2.0 0.0 0.0 5.0 2.0 3.0 0.0 2.7 0.0 0.0 0.0	2 - 2 5 4 3 5 5 1 N I N I N I N I N I N I N I N I N I N	O O O O O O O O O O O O O O O O O O O	0 1 1 0 2 0 0 0 4 4 2 1 2 1 3 18	0 4 9 9 0 23 0 0 19 17 10 2 8 21 122 0 14 14 PRECEIVIN Yds	0.0 0.0 4.0 9.0 0.0 11.5 0.0 4.8 8.5 10.0 2.0 8.0 7.0 6.8 0.0 14.0 14.0	4t 9	
10/6 10/13 10/21 110/27 11/3 11/10 11/17 11/24 12/15 12/23 12/29 11/11 POSTS Kre Date 99/9 99/30 10/7	at New Orleans at Cincinnati INDIANAPOLIS at Baltimore at Cleveland ATLANTA at Tennessee CINCINNATI at Jacksonville HOUSTON CAROLINA at Tampa Bay BALTIMORE N TOTALS SEASON CLEVELAND at Tennessee EASON TOTALS Opponent at Jacksonville at Buffalo CINCINNATI at Kansas City	0 1 0 1 0 0 0 0 0 1 2 1 0 6	0 0 2 0 0 0 0 0 0 0 0 0 0 0 0 0 0 0 0 0	0.0 0.0 0.0 0.0 0.0 0.0 0.0 0.0 0.0 0.0	2 - 2 - 5 4 3 5 5 1 N I N I N I N I N I N I N I N I N I N	0 0 0 0 0 0 0 0 0 0 0 0 0 0 0 0 0 0 0	0 1 1 0 2 0 0 4 4 2 1 1 2 1 3 18	0 4 9 9 0 23 0 0 19 17 10 2 8 8 21 122 0 14 14 14 RECEIVIN Yds	0.0 0.0 4.0 9.0 0.0 11.5 0.0 0.0 4.8 8.5 10.0 2.0 6.8 0.0 14.0 14.0 14.0	4t 9	
10/6 10/13 10/21 110/27 11/24 11/3 11/10 11/17 11/24 12/1 12/8 12/15 12/15 1/11 POSTS Kre Date 9/9 9/30 10/7 10/14	at New Orleans at Cincinnati INDIANAPOLIS at Baltimore at Cleveland ATLANTA at Tennessee CINCINNATI at Jacksonville HOUSTON CAROLINA at Tampa Bay BALTIMORE N TOTALS SEASON CLEVELAND at Tennessee EASON TOTALS der's 2001 Gat Opponent at Jacksonville at Buffalo CINCINNATI at Kansas City at Tampa Bay at Kansas City at Tampa Bay	0 1 0 0 0 0 0 0 0 0 0 0 0 0 0 0 0 0 0 0	0 0 0 2 2 0 0 0 0 0 0 5 4 4 3 3 0 0 16 0 0 0 0 0 0 0 0 0 0 0 0 0 0 0 0	0.0 0.0 0.0 0.0 0.0 0.0 0.0 0.0 0.0 0.0	2	O O O O O O O O O O O O O O O O O O O	0 1 1 0 0 2 0 0 4 4 2 1 1 2 1 3 18	0 4 9 9 0 23 0 0 19 17 10 2 8 8 21 122 0 14 14 14 RECEIVIN Yds	0.0 0.0 4.0 9.0 0.0 11.5 0.0 4.8 8.5 10.0 2.0 8.0 7.0 6.8	4t 9	
10/6 10/13 10/21 110/27 111/24 11/11 11/24 12/1 12/2 12/29 SEASO POST 1/5 1/11 POSTS Kre Date 9/9 9/30 10/7 110/14	at New Orleans at Cincinnati INDIANAPOLIS at Baltimore at Cleveland ATLANTA at Tennessee CINCINNATI at Jacksonville HOUSTON CAROLINA at Tampa Bay BALTIMORE N TOTALS SEASON CLEVELAND at Tennessee EASON TOTALS Opponent at Jacksonville at Buffalo CINCINNATI at Kansas City	0 1 0 1 0 0 0 0 0 1 2 1 0 6	0 0 2 0 0 0 0 0 0 0 0 0 0 0 0 0 0 0 0 0	0.0 0.0 0.0 0.0 0.0 0.0 0.0 0.0 0.0 0.0	2 - 2 - 5 4 3 5 5 1 N I N I N I N I N I N I N I N I N I N	0 0 0 0 0 0 0 0 0 0 0 0 0 0 0 0 0 0 0	0 1 1 0 2 0 0 4 4 2 1 1 2 1 3 18	0 4 9 0 23 0 0 19 17 10 2 2 8 21 122 0 14 14 14 RECEIVIN Yds	0.0 0.0 4.0 9.0 0.0 11.5 0.0 0.0 4.8 8.5 10.0 2.0 6.8 0.0 14.0 14.0 14.0	4t 9	

DAN KREIDER

		PI	SHING				P	ECEIVING	2		
Date	Opponent	No	Yds	Avg	Lg	TD	Att	Yds	Avg	Lg	TD
11/11		0	0	0.0	-	0	0	0	0.0	-	0
11/18	JACKSONVILLE	0	0	0.0	-	0	0	0	0.0		0
11/25	at Tennessee	0	0	0.0	_	0	0	0	0.0	-	0
12/2	MINNESOTA	D	0	0.0	-	0	0	0	0.0	-	0
12/9	N.Y. JETS	0	0	0.0	-	0	1	0	0.0	0	.0
12/16	at Baltimore	2	6	3.0	41	1	1	5	5.0	5	0
12/23	DETROIT	5	12	6.0	В	0	0	0	0.0	-	0
12/30	at Cincinnati	0	0	0.0	-	0	0	0	0.0	_	0
1/6	CLEVELAND	1	1	1.0	1	0	0	0	0.0	-	0
SEASO	IN TOTALS	7	29	4.1	12	1	2	5	2.5	5	0
POST	SEASON										
1/20	BALTIMORE	0	0	0.0	-	0	0	0	0.0	-	0
1/27	NEW ENGLAND	0	0	0.0	100	0	2	13	6.5	9	0
POSTS	EASON TOTALS	0	0	0.0	-	0	2	13	6.5	9	0
Kre	ider's 2000 Ga	-		(e) (IS (IS			_		-		-
	4-	RL	SHING		7.0	23		ECEIVIN			
Date	Opponent	-		Avg	Lg	TD	R Att	ECEIVINI Yds	G Avg	Lg	TO
Date 9/3	Opponent BALTIMORE	RL	SHING		Lg PR	ACTICE SQUAD				Lg	TO
Date 9/3 9/17	Opponent BALTIMORE at Cleveland	RL	SHING		Lg PR	ACTICE SQUAD				Lg	TO
Date 9/3 9/17 9/24	Opponent BALTIMORE at Cleveland TENNESSEE	RL	SHING		Lg PR PR	ACTICE SQUAD ACTICE SQUAD				Lg	TO
Date 9/3 9/17 9/24 10/1	Opponent BALTIMORE at Cleveland TENNESSEE at Jacksonville	RL	SHING		Lg PR PR	ACTICE SQUAD ACTICE SQUAD ACTICE SQUAD				Lg	TO
Date 9/3 9/17 9/24 10/1 10/8	Opponent BALTIMORE at Cleveland TENNESSEE at Jacksonville at N.Y. Jets	RL	SHING		Lg PR PR PR	ACTICE SQUAD ACTICE SQUAD ACTICE SQUAD ACTICE SQUAD ACTICE SQUAD				Lg	TO
Date 9/3 9/17 9/24 10/1 10/8 10/15	Opponent BALTIMORE at Cleveland TENNESSEE at Jacksonville at N.Y. Jets CINCINNATI	No RL	Yds	Avg	Lg PR PR PR	ACTICE SOUAD ACTICE SOUAD ACTICE SOUAD ACTICE SOUAD ACTICE SOUAD ACTICE SOUAD	Att	Yds	Avg	Lg	
Date 9/3 9/17 9/24 10/1 10/8 10/15	Opponent BALTIMORE at Cleveland TENNESSEE at Jacksonville at NY. Jets CINCINNATI CLEVELAND	No O	SHING Yds	Avg	Lg PR PR PR	ACTICE SOUAD ACTICE SOUAD ACTICE SOUAD ACTICE SOUAD ACTICE SOUAD ACTICE SOUAD	Att	Yds 0	Avg	-	0
Date 9/3 9/17 9/24 10/1 10/8 10/15 10/22	Opponent BALTIMORE at Cleveland TENNESSEE at Jacksonville at NY. Jets CINCINNATI CLEVELAND at Baltimore	No O O	Yds O 0	0.0 0.0	Lg PR PR PR PR	ACTICE SOUAD ACTICE SOUAD ACTICE SOUAD ACTICE SOUAD ACTICE SOUAD ACTICE SOUAD D	Att 0	9 0 14	0.0 14.0	14	0000
Date 9/3 9/17 9/24 10/1 10/8 10/15 10/22 10/29 11/5	Opponent BALTIMORE at Cleveland TENNESSEE at Jacksonville at N.Y. Jets CINCINNATI CLEVELAND at Baltimore at Tennessee	No O O O	Yds O O O	0.0 0.0 0.0	Lg PR PR PR PR	ACTICE SOUAD ACTICE SOUAD ACTICE SOUAD ACTICE SOUAD ACTICE SOUAD D D	0 1	0 14 8	0.0 14.0 8.0	14 8	0 0
Date 9/3 9/17 9/24 10/1 10/8 10/15 10/22 10/29 11/5 11/12	Opponent BALTIMORE at Cleveland TENNESSEE at Jacksonville at N.Y. Jets CINCINNATI CLEVELAND at Tennessee PHILADELPHIA	0 0 0	Yds O O O O	0.0 0.0 0.0 0.0	Lg PR PR PR PR	ACTICE SOUAD ACTICE SOUAD ACTICE SOUAD ACTICE SOUAD ACTICE SOUAD O O O O	0 1 1	0 14 8 0	0.0 14.0 8.0 0.0	14	000000000000000000000000000000000000000
Date 9/3 9/17 9/24 10/1 10/8 10/15 10/22 11/5 11/12 11/19	Opponent BALTIMORE at Cleveland TENNESSEE at Jacksonville at N.Y. Jets CINCINNATI CLEVELAND at Baltimore at Tennessee PHILADELPHIA JACKSONVILLE	0 0 0 0	O O O	0.0 0.0 0.0 0.0 0.0	Lg PR PR PR PR	ACTICE SOUAD ACTICE SOUAD ACTICE SOUAD ACTICE SOUAD ACTICE SOUAD ACTICE SOUAD O O O O	0 1 1 0	0 14 8 0	0.0 14.0 8.0 0.0	14 8	000000000000000000000000000000000000000
Date 9/3 9/17 9/24 10/1 10/8 10/15 10/22 10/29 11/5 11/12 11/19	Opponent BALTIMORE at Cleveland TENNESSEE at Jacksonville at NY. Jets CINCINNATI CLEVELAND at Baltimore at Tennessee PHILADELPHIA JACKSONVILLE at Cincinnati	0 0 0 0	O O O O O O	0.0 0.0 0.0 0.0 0.0 0.0	Lg PR PR PR PR PR	ACTICE SOUAD ACTICE SOUAD ACTICE SOUAD ACTICE SOUAD ACTICE SOUAD ACTICE SOUAD O O O O O O O O O O O O O O O O O O O	0 1 1 0 0	0 14 8 0 0	0.0 14.0 8.0 0.0 0.0	14 8	000000000000000000000000000000000000000
Date 9/3 9/17 9/24 10/1 10/8 10/15 10/22 11/5 11/12 11/19 11/26 12/3	Opponent BALTIMORE at Cleveland TENNESSEE at Jacksonville at NY. Jets CINCINNATI CLEVELAND at Baltimore at Tennessee PHILADELPHIA JACKSONVILLE at Cincinnati OAKLAND	0 0 0 0 0	0 0 0 0 0 0	0.0 0.0 0.0 0.0 0.0 0.0 0.0 12.0	Lg PR PR PR PR PR	ACTICE SOUAD ACTICE SOUAD ACTICE SOUAD ACTICE SOUAD ACTICE SOUAD ACTICE SOUAD D D D D D D D D D D D D D D D D D	0 1 1 0 0	0 14 8 0 0	0.0 14.0 8.0 0.0 0.0 0.0	14 8 -	000000000000000000000000000000000000000
Date 9/3 9/17 9/24 10/1 10/8 10/15 10/22 11/5 11/12 11/19 11/26 12/3 12/10	Opponent BALTIMORE at Cleveland TENNESSEE at Jacksonville at N.Y. Jets CINCINNATI CLEVELAND at Baltimore at Tennessee PHILADELPHIA JACKSONVILLE at Cincinnati OAKLAND at N.Y. Giants	0 0 0 0 0 0	0 0 0 0 0 0 0 24	0.0 0.0 0.0 0.0 0.0 0.0 0.0 12.0	Lg PR PR PR PR PR	ACTICE SOUAD ACTICE SOUAD ACTICE SOUAD ACTICE SOUAD ACTICE SOUAD ACTICE SOUAD O O O O O O O O O O O O O O O O O O O	0 1 1 0 0 0	0 14 8 0 0 0	0.0 14.0 8.0 0.0 0.0 0.0 0.0 5.0	14 8	000000000000000000000000000000000000000
Date 9/3 9/17 9/24 10/1 10/8 10/15 10/22 11/5 11/12 11/19 11/26 12/3 12/10	Opponent BALTIMORE at Cleveland TENNESSEE at Jacksonville at NY. Jets CINCINNATI CLEVELAND at Baltimore at Tennessee PHILADELPHIA JACKSONVILLE at Cincinnati OAKLAND	0 0 0 0 0	0 0 0 0 0 0	0.0 0.0 0.0 0.0 0.0 0.0 0.0 12.0	Lg PR PR PR PR PR	ACTICE SOUAD ACTICE SOUAD ACTICE SOUAD ACTICE SOUAD ACTICE SOUAD ACTICE SOUAD D D D D D D D D D D D D D D D D D	0 1 1 0 0	0 14 8 0 0	0.0 14.0 8.0 0.0 0.0 0.0	14 8 -	00 00 00 00 00 00 00

Kreider's Career Statistics

REGULAR SEASON

			R	USHIN	IG	F	RECEIVING						
Year	Team	GP	GS	Att	Yds	Avg	Lg	TD	No	Yds	Avg	Lg	TD
2000	Pittsburgh	10	7	2	24	12.0	22	0	5	42	8.4	14	0
2001	Pittsburgh	13	1	7	29	4.1	12	1	2	5	2.5	5	0
2002	Pittsburgh	16	13	6	16	2.7	5	0	18	122	6.8	15	1
2003	Pittsburgh	16	12	7	29	4.1	9	0	9	107	11.9	26	0
2004	Pittsburgh	16	9	4	18	4.3	6	0	10	75	7.5	13	1
2005	Pittsburgh	16	8	3	21	7.0	12	0	.7	43	6.1	9	0
NFL To	tals	87	50	29	137	4.7	22	2	51	394	7.7	26	2

Additional statistics: Fumbles-Lost (1-0); 1-0 in 2002. Returned six kickoffs for 50 yards (8.3 avg.) and a long of 18. Had one kick return for no yards in 2000, one return for 18 yards in 2002, three returns for 29 yards (9.7 avg.) and a long of 15 in 2003, one return for three yards in 2005. Recovered a fumble on special teams in 2004.

Special Teams tackles (5): 2 in 2000, 3 in 2001.

RUSHING								RECEIVING						
Year	Team	GP	GS	Att	Yds	Avg	Lg	TD	No	Yds	Avg	Lg	TD	
2001	Pittsburgh	2	0	0	0	0.0	-	0	2	13	6.5	9	0	
2002	Pittsburgh	2	2	0	0	0.0	-	0	2	14	7.0	8	0	
2004	Pittsburgh	2	5	0	0	0.0	-	0	0	0	0.0	-	0	
2005	Pittsburgh	4	4	1	2	2.0	2	0	0	0	0.0	-	0	
NFL To	tals	10	8	1	2	2.0	2	0	4	27	6.8	9	0	





Clint **Kriewaldt**

(pronounced KREE-walt)

INEBACKER

HEIGHT 6-1 • WEIGHT 248 • COLLEGE Wisconsin-Stevens Point • BIRTHDATE March 16, 1976
BIRTHPLACE Shiocton, Wis. • HOW ACQUIRED UFA-'03 (3/6/03 from Detroit) • NFL EXPERIENCE 8th Year

[95-4/7-0]: Was signed prior to the 2003 season and proved to be an outstanding special teams player... was selected as a 2004 co-captain, representing the special teams...adds quality depth to the inside line-backer position...signed a three-year contract during the 2006 offseason...played his first four years in the NFL with the Detroit Lions, who signed him as an undrafted free agent.

2005 [16-2/4-0]: Saw action in all 16 games, starting two (Weeks 10 and 11) for the injured James Farrior, finished with 16 defensive tackles and 18 special teams tackles (third on the team)...9/11 vs. Tennessee: Plaued six defensive snaps...made one solo special teams tackle...9/18 at Houston: Played three defensive snaps and recorded one solo tackle... saw action on special teams and recorded one special teams assist...9/25 vs. New England: Played on special teams and recorded a solo tackle... 10/10 at San Diego: Played on special teams but did not register a tackle... 10/16 vs. Jacksonville: Saw action on special teams...10/23 at Cincinnati: Saw action on special teams and recorded one special teams tackle...10/31 vs. Baltimore: Saw action on special teams but did not record a tackle... 11/6 at Green Bay: Logged 28 plays on defense in place of the injured James Farrior ... recorded three tackles (two solo) ... also had three solo special teams tackles...11/13 vs. Cleveland: Started at LILB in place of the injured James Farrior, his first start as a Steeler...recorded four tackles (three solo) while logging 29 plays...11/20 at Baltimore: Started at LILB for injured James Farrior ... recorded a season-high eight tackles (six solo) and two special teams tackles...logged 67 snaps...11/28 at Indianapolis: Saw action on special teams...did not start on defense due to the return of James Farrior to the starting lineup...12/4 vs. Cincinnati: Played on special teams...12/11 vs. Chicago: Saw action on special teams and had three special teams tackles (two solo)...12/18 at Minnesota: Recorded one solo special teams tackles...12/24 at Cleveland: Logged 15 plays on defense but did not make a tackle...recorded three solo special teams tackles... 1/1 vs. Detroit: Saw action on special teams...recorded two solo special teams tackles...AFC Wild Card Game 1/8 at Cincinnati: Played on defense and special teams... recorded one assisted special teams tackle...AFC Divisional Game 1/15 at Indianapolis: Played on special teams and recorded one tackle...AFC Championship Game 1/22 at Denver: Saw action on special teams...recorded one solo special teams tackle... Super Bowl XL 2/5 vs. Seattle: Saw action on special teams and recorded two tackles (one solo).

2004 (15-0/2-0): Finished season with 17 special teams tackles...9/12 vs. Oakland: Was credited with one tackle...logged seven defensive snaps...also had one special teams assist...9/19 at Baltimore: Finished with two solo special teams tackles ... 9/26 at Miami: Led the team with four special teams tackles [three solo]...10/3 vs. Cincinnati: Played one defensive snap...was credited with two special teams assists...10/10 vs. Cleveland: Was credited with a solo special teams tackle...10/17 at Dallas: Had two special team assists... 10/31 vs. New England: Registered one solo special teams tackle...11/14 at Cleveland: Was credited with one special teams assist...12/12 vs. N.Y. Jets: Was credited with one solo special teams tackle...12/18 at N.Y. Giants: Was inactive because of a hamstring injury...12/26 vs. Baltimore: Returned to the lineup after missing the previous week with a hamstring injury...1/2 at Buffalo: Saw his most action from scrimmage...shared a sack, which was the first of his career...finished with five total tackles (two solo)...also was credited with two solo special teams tackles and a quarterback hurry/pressure...logged 36 defensive plays...AFC Divisional Playoff Game 1/15 vs. N.Y. Jets: Played in the first postseason game of his career...AFC Championship Game 1/23 vs. New England: Replaced an injured Larry Foote late in the game...finished with two assists and a team-high three special teams tackles (two solo).

2003 (15-0): Finished second on the team with 23 special teams tackles [16 solo]...also recovered one fumble...9/7 at Baltimore: Registered a team-high

CLINT KRIEWALDT

three special teams tackles...10/5 vs. Cleveland: Had a great day on special teams, recovered one fumble on a muffed punt by Cleveland that set up the Steelers' first score...finished with two solo special teams tackles... 10/12 at Denver: Left the game early because of a hamstring injury... 10/26 vs. St. Louis: Led the team with four special teams tackles (three solo]...11/19 vs. Arizona: Finished with two special teams tackles (one solo)...11/23 at Cleveland: Registered one solo special teams tackle... 11/30 vs. Cincinnati: Had one solo special teams tackle...12/7 vs. Dakland: Registered one solo special teams tackle...12/21 vs. San Diego: Led the team with four special teams tackles [two solo]...12/28 at Baltimore: Finished with a team-high four special teams tackles (three solo).

2002 (10-0): Finished the season with nine special teams tackles and 10 defensive tackles...9/8 vs. Miami: Was inactive due to foot injury...9/15 vs. Carolina: Inactive due to foot injury...9/22 vs. Green Bay: Returned to action and had three tackles (one solo) and a special teams tackle...9/29 vs. New Orleans: Had his first start of the season...10/13 at Minnesota: Re-injured his foot and was inactive for the next four games...played in final seven games and saw action mostly on special teams.

2001 [14-1]: Finished the season with 31 tackles [15 solo] and ranked second on the team with 19 special teams tackles...9/23 at Cleveland: Posted three special teams tackles... 10/14 at Minnesota: Filled in at middle linebacker for the injured Stephen Boud and collected a career-high seven tackles...10/14 vs. Tennessee: Collected two special teams tackles...10/28 vs. Cincinnati: Made one tackle and two special teams tackles...11/14 at San Francisco: Was inactive due to a concussion...12/9 at Tampa Bay: Was inactive due to a concussion...11/22 vs. Green Bay: Recorded two tackles...12/2 at Chicago: Posted two tackles along with three special teams stops...12/9 at Tampa Bay: Made five tackles (four solo]...12/16 vs. Minnesota: Collected three tackles and three special teams tackles...12/23 at Pittsburgh: Made seven (four solo) tackles after filling in for Barrett Green, who was sidelined with a back injury... 12/30 vs. Chicago: Made only start of season (second of career) filling in for Barrett Green who was sidelined with a back injury.

2000 (13-1): Saw increased action on defense in second year in the NFL, in addition to reprising role as one of the squad's most productive special teams players (tied for team high with 22 tackles)...made five

tackles on defense, in addition to forcing and recovering a fumble...9/3 at New Orleans: Filled role as nickel linebacker in season opener after Barrett Green left with an injury...suffered right high ankle sprain...9/10 vs. Washington: Inactive due to ankle sprain...9/24 at Chicago: Made first career start with Lions beginning game in nickel package and collected careerhigh three tackles and recovered a fumble...10/8 vs. Green Bay: Forced fumble on kickoff...11/19 at N.Y. Giants: Was inactive due to pinched nerve in neck suffered during practice...11/23 vs. New England: Was inactive...12/24 vs. Chicago: Tied career high with four special teams tackles in season finale.

[12-0/1-0]: Gave squad a nice spark in the final 12 games of his rookie season [inactive the first four weeks], finishing second on the club with 19 special teams tackles...11/21 at Green Bay: Recorded another tackle on defense...10/17 vs. Minnesota: Registered a then career-high four special teams tackles...played very sparingly on defense during rookie season...1/2 at Minnesota: Saw first extended defensive duty of career with Allen Aldridge temporarily sidelined with two different ailments...recorded first career interception deep in Lions' territory, in addition to a then career-high two tackles...NFC Wild Card Game 1/8 at Washington: Returned to usual special teams duty only and tied career high with four stops.

Was a four-year starter who UC played inside linebacker most of his career...also played in short-yardage offensive situations as a running back...was the first four-time unanimous first team All-WIAC selection in conference history...set Wisconsin-Stevens Point career tackles record with 416, 1998: Selected Division III National Defensive Player of the Year as a senior...also earned first-team AFCA Burger King Division III Coaches All-American, first-team Hewlett-Packard Division III All-American and first-team Football Gazette All-American honors...was the 1998 Milwaukee Journal-Sentinel WIAC Player of the Year, Wisconsin-Stevens Point Team MVP, Defensive Player of the Year and Linebacker of the Year...recorded 10-plus tackles in all nine games (streak finished at 12 going back to the 1997 season)...had 115 tackles, 20 tackles-for-loss, 2.5 sacks, an interception, three passes defended, two forced fumbles and three fumble recoveries,..led team in scoring with nine touchdowns (eight rushing, one fumble return). 1997: Was a first-team Football Gazette All-American as a junior...earned third-team Hewlett-Packard Division III All-America and unanimous first-team All-WIAC pick...was the 1997 Wisconsin-

CLINT KRIEWALDT

Stevens Point Linebacker of the Year...had 90 tackles, 11 tackles for loss, career-high three sacks, three pass defenses, two forced fumbles, career-high four fumble recoveries and an interception...was second on team in scoring with nine touchdowns (eight rushing, one receiving). 1996: Was a unanimous first team All-WIAC and Linebacker of the Year as a sophomore... had career-high 121 tackles, 16 tackles for loss, two sacks, three forced fumbles, three fumble recoveries, two pass defenses and an interception. 1995: Was a unanimous first-team All-WIAC and Most Improved Player as a freshman...recorded 90 tackles, seven tackles for loss, one forced fumble and one fumble

aldele 200E Cama bu Cama Centicel

recovery. 1994: Was redshirted as running back.

PERSONAL Was an All-State running back at Shiocton (Wisc.) High School...earned All-Region and All-Conference honors as running back and linebacker as a prep senior in 1993...was the 1993 Offensive Player of the Year in Central Wisconsin Conference (large schools)...earned Team MVP and team captain in '93 as well...set school rushing records for most career yards (3,357), single-season yards (1,552) and single-game yards (317)... earned his college degree in 2000 offseason...is married, Jamie, and has twins, son Carter and daughter Kierstin...Full name: Clint Kriewaldt.

Date	Opponent	T	AT	TOT	Sack/YDS	INT	PD	FF	FF
9/11	TENNESSEE	0	0	0	0.0/0	0/0	0	0	(
9/18	at Houston	1	0	1	0.0/0	0/0	0	0	0
9/25	NEW ENGLAND	0	0	0	0.0/0	0/0	0	0	0
10/10	at San Diego	0	0	0	0.0/0	0/0	0	0	0
10/16	JACKSONVILLE	0	0	0	0.0/0	0/0	0	0	C
10/23	at Cincinnati	0	0	0	0.0/0	0/0	0	0	C
10/31	BALTIMORE	0	0	0	0.0/0	0/0	0	0	0
11/6	at Green Bay	2	1	3	0.0/0	0/0	0	0	C
11/13	CLEVELAND	3	4	4	0.0/0	0/0	0	0	0
11/20	at Baltimore	6	2	8	0.0/0	0/0	0	0	0
11/28	at Indianapolis	0	0	0	0.0/0	0/0	0	0	0
12/4	CINCINNATI	0	0	0	0.0/0	0/0	0	0	C
12/11	CHICAGO	0	0	0	0.0/0	0/0	0	0	0
12/18	at Minnesota	0	0	0	0.0/0	0/0	0	0	C
12/24	at Cleveland	0	0	0	0.0/0	0/0	0	0	0
1/1	DETROIT	0	0	0	0.0/0	0/0	0	0	C
SEASO	N TOTALS	12	4	16	0.0/0	0/0	0	0	0
POST	SEASON								
1/8	at Cincinnati	0	0	0	0.0/0	0/0	0	0	0
1/15	at Indianapolis	0	0	0	0.0/0	0/0	0	0	0
1/22	at Denver	0	0	0	0.0/0	0/0	0	0	0
2/5	SEATTLE	0	0	0	0.0/0	0/0	0	0	0
POSTS	EASON TOTALS	0	0	0	0.0/0	0/0	0	0	

Date	Opponent	T	AT	TOT	Sack/YDS	INT	PD	FF	FR
9/12	DAKLAND	1	0	1	0.0/0	0/0	0	0	0
9/19	at Baltimore	0	0	0	0.0/0	0/0	0	0	0
9/26	at Miami	0	0	0	0.0/0	0/0	0	0	0
10/3	CINCINNATI	0	0	0	0.0/0	0/0	0	0	0
10/10	CLEVELAND	0	0	0	0.0/0	0/0	0	0	0
10/17	at Dallas	0	0	0	0.0/0	0/0	0	0	0
10/31	NEW ENGLAND	0	0	0	0.0/0	0/0	0	0	0
11/7	PHILADELPHIA	0	0	0	0.0/0	0/0	0	0	0
11/14	at Cleveland	0	0	0	0.0/0	0/0	0	0	0.
11/21	at Cincinnati	0	0	0	0.0/0	0/0	0	0	0
11/28	WASHINGTON	0	0	0	0.0/0	0/0	0	0	0
12/5	at Jacksonville	0	0	0	0.0/0	0/0	0	D	0
12/12	N.Y. JETS	0	0	0	0.0/0	0/0	0	0	0
12/18	at N.Y. Giants				INACTIVE				
12/26	BALTIMORE	0	0	0	0.0/0	0/0	0	0	0
1/2	at Buffalo	2	3	5	0.5/2.5	0/0	0	0	0
SEASO	N TOTALS	3	3	6	0.5/2.5	0/0	D	0	0

FOOTBALL STAFF

PITTSBURGH Steelers

CLINT KRIEWALDT

POST	SEASON								
Date	Opponent	T	AT	TOT	Sack/YDS	INT	PD	FF	FF
1/15	N.Y. JETS	0	0	0	0.0/0	0/0	0	0	(
1/23	NEW ENGLAND	0	2	2	0.0/0	0/0	0	0	(
-	EASON TOTALS	0	2	2	0.0/0	0/0	0	0	(
Krie	waldt's 2003 Gan	ne-by-Gan	ne Statistic	S					
Date	Opponent	T	AT	TOT	Sack/YDS	INT	PD	FF	FF
3/7	BALTIMORE	0	0	0	0.0/0	0/0	0	0	(
9/14	at Kansas City at Cincinnati	0	0	0	0.0/0	0/0	0	0	(
9/28	TENNESSEE	0	0	0	0.0/0	0/0	0	0	(
10/5	CLEVELAND	0	0	0	0.0/0	0/0	0	0	i
	at Denver	0	0	0	0.0/0	0/0	0	0	(
	ST. LOUIS	0	0	0	0.0/0	0/0	0	0	i
11/2	at Seattle				INACTIVE				
11/9	ARIZONA	0	0	0	0.0/0	0/0	0	0	Ţ
1/17	at San Francisco	0	0	0	0.0/0	0/0	0	0	(
1/23	at Cleveland	0	0	0	0.0/0	0/0	0	0	1
	CINCINNATI	0	0	0	0.0/0	0/0	0	0	(
12/7	OAKLAND	0	0	0	0.0/0	0/0	0	0	1
12/14		0	0	0	0.0/0	0/0	0	0	(
	SAN DIEGO	0	0	0	0.0/0	0/0	0	0	1
	at Baltimore N TOTALS	0	0	0	0.0/0	0/0	0	0	
		_			0.0/0	0/0	0	0	
-	waldt's 2002 Gar	The same of the sa	1		- No. 10 Feet			2	_
Date 9/8	Opponent	Т	AT	тот	Sack/YDS INACTIVE	INT	PD	FF	FF
9/15	at Miami at Carolina				INACTIVE				
9/22	GREEN BAY	1	2	3	0.0/0	0/0	0	0	(
3/29	NEW ORLEANS	0	1	1	0.0/0	0/0	0	0	j
	at Minnesota	3	2	5	0.0/0	0/0	0	0	
	CHICAGO				INACTIVE				
10/27	at Buffalo				INACTIVE				
11/3	DALLAS				INACTIVE				
11/10	at Green Bay				INACTIVE				
	NEW YORK JETS	0	0	0	0.0/0	0/0	0	0	-
	at Chicago	0	0	0	0.0/0	0/0	0	0	- 1
	NEW ENGLAND	0	0	0	0.0/0	0/0	0	0	- 1
12/8	at Arizona	0	0	0	0.0/0	0/0	0	0	
	TAMPA BAY	0	0	0	0.0/0	0/0	0	0	
	at Atlanta MINNESOTA	1	0	1	0.0/0	0/0	0	0	
	N TOTALS	5	5	10	0.0/0	0/0	0	0	
Krie	waldt's 2001 Gar	ne-by-Gan	ne Statistic	5				A	
Date	Opponent	T	AT	TOT	Sack/YDS	INT	PD	FF	FF
9/9	at Green Bay	0	0	0	0.0/0	0/0	0	0	(
3/23	at Cleveland	0	0	0	0.0/0	0/0	0	0	, i
10/8	ST. LOUIS	0	0	0	0.0/0	0/0	0	0	
10/14	at Minnesota	0	7	7	0.0/0	0/0	0	0	-
10/21	TENNESSEE	0	0	0	0.0/0	0/0	0	0	-
	CINCINNATI	0	1	1	0.0/0	0/0	0	0	1.0
	at San Francisco				INACTIVE				
	TAMPA BAY				INACTIVE	0.00			
	at Arizona	0	0	0	0.0/0	0/0	0	0	
	GREEN BAY	1 2	0	2	0.0/0	0/0	0	0	
12/2		4	1	5	0.0/0	0/0	0	0	
12/9	at Tampa Bay MINNESOTA	2	1	3	0.0/0	0/0	0	0	
	at Pittsburgh	4		7	0.0/0	0/0	0	0	-
	CHICAGO	2	3	2	0.0/0	0/0	0	0	
1/6	DALLAS	0	2	2	0.0/0	0/0	0	0	
	N TOTALS	15	16	31	0.0/0	0/0	0	0	





-		12		
1.1	LMT	KDI	EWA	LDT
L	_	11/1/	LYYM	LUI

Date	Opponent	T	AT	TOT	Sack/YDS	INT	PD	FF	FF
3/3	at New Orleans	1	0	1	0.0/0	0/0	0	0	(
9/10	WASHINGTON				INACTIVE				
3/17	TAMPA BAY	0	0	0	0.0/0	0/0	0	0	1
3/24	at Chicago	3	0	3	0.0/0	0/0	0	0	113
0/1	MINNESOTA	0	0	0	0.0/0	0/0	0	0	- 0
0/8	GREEN BAY	0	0	0	0.0/0	0/0	0	0	H
0/19	at Tampa Bay	0	0	0	0.0/0	0/0	0	0	13
0/29	at Indianapolis	0	0	0	0.0/0	0/0	0	0	10
1/5	MIAMI	1	0	1	0.0/0	0/0	D	0	19
1/12	ATLANTA	0	0	0	0.0/0	0/0	0	0	
1/19	at N. Y. Giants				INACTIVE				
1/23	NEW ENGLAND				INACTIVE				
1/30	at Minnesota	0	0	0	0.0/0	0/0	0	0	- 1
2/10	at Green Bay	0	0	0	0.0/0	0/0	0	0	
2/17	at N. Y. Jets	0	0	0	0.0/0	0/0	0	0	
2/24	CHICAGO	0	0	0	0.0/0	0/0	0	0	
EASON	NTOTALS	5	0	5	0.0/0	1/2	0	0	

Date	Opponent	T	AT	TOT	Sack/YDS	INT	PD	FF	FR
9/12	at Seattle				INACTIVE				
9/19	GREEN BAY				INACTIVE				
9/26	at Kansas City				INACTIVE				
10/10	SAN DIEGO				INACTIVE				
10/17	MINNESOTA	0	0	0	0.0/0	0/0	0	0	0
10/24	at Carolina	0	0	0	0.0/0	0/0	0	0	0
10/31	TAMPA BAY	0	0	0	0.0/0	0/0	0	0	0
11/7	ST. LOUIS	0	0	0	0.0/0	0/0	0	0	0
11/14	at Arizona	0	0	0	0.0/0	0/0	0	0	0
11/21	at Green Bay	0	1	1	0.0/0	0/0	0	0	0
11/25	CHICAGO	0	0	0	0.0/0	0/0	0	0	0
12/5	WASHINGTON	0	0	0	0.0/0	0/0	0	0	0
12/12	at Tampa Bay	0	0	0	0.0/0	0/0	0	0	0
12/19	at Chicago	0	0	0	0.0/0	0/0	0	0	0
12/25	DENVER	0	0	0	0.0/0	0/0	0	0	0
1/2	at Minnesota	1	1	2	0.0/0	1/2	1	0	0
SEASON	N TOTALS	1	2	3	0.0/0	1/2	1	0	0
POSTS	SEASON								
1/8	at Washington	0	0	0	0.0/0	0/0	0	0	0
POSTSE	EASON TOTALS	0	0	0	0.0/0	0/0	0	0	0

Kriewaldt's Career Statistics

REGULAR SEASON

TACK	LES									
Year	Team	GP	GS	Solo	Ast	Tot	SpT	Sacks	FF	FR
1999	Detroit	12	0	1	2	3	19	0.0	0	0
2000	Detroit	13	1	5	0	5	22	0.0	0	1
2001	Detroit	14	1	15	16	31	19	0.0	0	0
2002	Detroit	10	0	5	5	10	9	0.0	0	0
2003	Pittsburgh	15	0	0	0	0	23	0.0	0	0
2004	Pittsburgh	15	0	3	3	6	15	0.5	0	0
2005	Pittsburgh	16	2	12	4	16	18	0.0	0	0
NFL To	tals	95	4	41	30	71	125	0.5	0	1
	rs Totals	46	2	15	7	22	56	0.5	0	1

IMIEL	CELIIONS						
Year	Team	No	Yds	Avg	LG	TD	PD
1999	Detroit	1	5	2.0	2	0	1
2000	Detroit	0	0	0.0	-	0	0
2001	Detroit	0	0	0.0	-	0	0
2002	Detroit	0	0	0.0	-	0	0
2003	Pittsburgh	0	0	0.0	-	0	0
2004	Pittsburgh	0	0	0.0	-	0	0



CLINT KRIEWALDT

Kriewaldt's Career Statistics (Continued)

REG		

Year	Team	No	Yds	Avg	LG	TD	PD
2005	Pittsburgh	0	0	0.0	=	0	0
NFL To	tals	1	2	2.0	2	0	1
Steele	rs Totals	0	0	0.0	-	0	0

Additional statistics: Forced a fumble on a kickoff in 2000.

POSTSEASON

TACK	.ES						
Year	Team		GP	G	S	Solo	ter and
1998	Detroit		1	1)	0	K.,
2004	Pittsburgh		2	()	0	
2005	Pittsburgh		4)	0	0
NFL To	tals		7)	0	L.
Steele	rs Totals		6	1	0	0	1
INTER	CEPTIONS						
Year	Team	No	Yds	Avg	LG	TD	PD
1998	Detroit	0	0	0.0	-	D	0
2004	Pittsburgh	0	0	0.0	-	0	0
2005	Pittsburgh	0	0	0.0	-	0	0
NFL To	tals	0	0	0.0	-	0	0
Steele	rs Totals	D	0	0.0	-	0	0





Mike **Logan**

Tot

0

2

0

Sp T

0

0

Sacks

0,0

0.0

0.0

FF

n

0

0

0

D

0

0

SAFETY

HEIGHT 6-1 • WEIGHT 211 • COLLEGE West Virginia • BIRTHDATE September 15, 1974
BIRTHPLACE Pittsburgh, Pa. • HOW ACQUIRED UFA-[3/12/01 from Jacksonville] • NFL EXPERIENCE 10th Year

Ast

0

0

[103-28/9-0]: Was one of two key freeagent acquisitions signed by the Steelers prior to the 2001 season...returned
to his hometown after spending the first four years of
his NFL career in Jacksonville...can play both safety
positions...adds experience and speed to the defensive
secondary...also is a standout special teams player...
re-signed on March 22, 2004, agreeing on a three-year
contract.

2005 [12-1/4-0]: 9/11 vs. Tennessee: Played in 20 defensive snaps...registered one solo tackle...9/18 at Houston: Played 33 defensive snaps and made two solo tackles...9/25 vs. New England: Started the game as the Patriots opened up in a three-tight end set... played 33 snaps and had three solo tackles...also had two special teams tackles [one solo]...10/10 at San Diego: Saw extensive action on special teams...played 15 snaps and recorded one tackle....10/16 vs. Jacksonville: Logged 20 snaps and recorded four tackles [three solo]...added two special teams tackles...10/23 at Cincinnati: Logged 10 plays and recorded one solo tackle...also added one solo special teams tackle...

left the game with a hamstring injury... 10/31 vs. Baltimore: Was inactive with a hamstring injury...11/6 at Green Bay: Was inactive due to a hamstring injury...11/13 vs. Cleveland: Was inactive due to a hamstring injury...11/20 at Baltimore: Was inactive due to hamstring injury...11/28 at Indianapolis: Was active for the first time since Oct. 23 at Cincinnati... played on special teams and recorded one solo special teams tackle...12/4 vs. Cincinnati: Played extensively on special teams and recorded one tackle...logged one defensive play...12/11 vs. Chicago: Played in his 100th NFL game...logged only four plays but recorded a solo tackle...added one special teams tackle...12/18 at Minnesota: Played on special teams but did not record a tackle...logged three defensive snaps and recorded one assisted tackle...12/24 at Cleveland: Logged 19 plays and recorded two tackles (one solo) and a pass defense...added two special teams tackles (one solo)...1/1 vs. Detroit: Played on special teams...did not record a tackle...AFC Wild Card Game 1/8 at Cincinnati: Played on defense and special teams...registered two solo special teams tackles (three total)...AFC

STEELERS HISTORY

MIKE LOGAN

Divisional Game 1/15 at Indianapolis: Played on special teams but did not record a tackle...AFC Championship Game 1/22 at Denver: Saw action as a reserve on defense and on special teams...recorded one solo special teams tackle...Super Bowl XL 2/5 vs. Seattle: Saw action on special teams...left the game with a knee injury in the second quarter and did not return.

(3-0/0-0): Appeared in three games before a hamstring injury caused him to miss the rest of the season...9/12 vs. Oakland: Finished with two solo tackles and a forced fumble...was credited with one solo special teams tackle...logged 11 defensive plays...9/19 at Baltimore: Recorded one tackle...led the team with four special teams tackles (two solo)...9/26 at Miami: Was inactive due to a groin injury...10/10 vs. Cleveland: Played four defensive plays before leaving the game with a hamstring injury...was credited with two special teams tackles...placed on reserve/injured list.

2003 (15-15): Moved into the starting lineup as the Steelers' starting strong safety...performed solidly despite returning from major knee surgery in January...was named the Steelers' 2003 Ed Block Courage Award winner for his impressive return from major-knee surgery... finished with 96 total tackles (73 solo), which were third on the team...also was credited with a sack, six passes defensed, three fumble recoveries and a forced fumble...9/7 vs. Baltimore: Played all 68 defensive snaps...registered seven total tackles (six solo)...also had two pass defenses... 10/12 at Denver: Recovered his first fumble of the season in the third quarter...finished with four total tackles [all solo]...logged 42 defensive plays...11/2 at Seattle: Registered his first sack of the season in the fourth quarter...was also credited with six total tackles (three solo)...11/9 vs. Arizona: Led the team with 11 total tackles (10 solo) ... also was credited with two quarterback hurries/pressures... 11/17 at San Francisco: Recorded his second straight double-digit tackling performance...finished with 10 total tackles (nine solo)...11/23 at Cleveland: Finished with eight total tackles (seven solo)...also was credited with a forced fumble and a pass defense...logged 25 defensive plays...12/7 vs. Oakland: Led the team with nine total tackles (seven solo)...12/14 at N.Y. Jets: Recovered a fumble deep in Steelers' territory to thwart a potential scoring drive ... registered seven total tackles [four solo]...12/28 at Baltimore: Recovered his third fumble of the season that set up a Steelers' TD...finished with eight total tackles (six solo)...also was credited with one pass defense...played 55 defensive snaps.

(14-0/2-0): Finished the season with 32 total tackles (28 solo)...also was credited with one interception and a half sack...was placed on the reserve/injured list Jan. 6, 2003, following knee surgery as a result of an injury sustained in 2002 Wild Card game versus Cleve-

land [1/5/03]...10/21 vs. Indianapolis: Collected his fifth career interception-third as a Steeler-for a career-long 46-yard return...also was credited with six total tackles (five solo), two quarterback hurries/pressures, three passes defensed and one special teams tackle... logged 37 defensive plays... 11/3 at Cleveland: Left the game at the end of the first half with a hamstring injury and did not return...played four defensive snaps...11/10 vs. Atlanta: Saw limited action because of a hamstring injury...played just two defensive snaps...11/17 at Tennessee: Played 13 defensive snaps before leaving the game with a groin injury...11/24 vs. Cincinnati: Was inactive because of his groin injury...12/1 at Jacksonville: Was inactive due to his groin injury...12/8 vs. Houston: Saw his first game action in three weeks...12/23 at Tampa Bay: Registered a half sack for his first sack of the season...also was credited with three solo tackles and two passes defensed... 12/29 vs. Baltimore: Finished with one solo tackle...also had one special teams assist...AFC Wild Card Game 1/5 vs. Cleveland: Had one of the biggest plays of the game versus the Browns, intercepting a Kelly Holcomb pass late in the third quarter returned the interception 14 yards before suffering a knee injury that forced him to miss the rest of the game...finished with three solo tackles...also was credited with one pass defense.

2000 [16-1/2-0]: Finished with 27 total tackles [22 solo) and was credited with two sacks for 19 yards... played all 16 games and started one game (Oct. 14 at Kansas City)...collected two interceptions and had nine passes defensed...also was credited with 20 special teams tackles [12 solo]...10/14 at Kansas City: Earned his first start for his hometown team as a fifth defensive back...logged 24 defensive plays...finished with three total tackles (all solo)...10/21 at Tampa Bay: Had one of his best days as a Steeler...played extensively in the second half due to Brent Alexander's hip injury...collected his first interception as a Steeler...also registered his first Steelers sack...logged 45 defensive snaps... finished with five total tackles...also had a quarterback hurry/pressure and one pass defense... 10/29 vs. Tennessee: Logged 21 defensive plays...finished with one tackle...also had two assists on special teams and forced a fumble on a kickoff (recovered by John Fiala) that led to the Steelers' last TD...11/11 at Cleveland: Left the game in the first half due to a neck injury and did not return...played one defensive snap...was credited with two solo special teams tackles...11/25 at Tennessee: Recorded his second interception and second sack of the season...played 17 defensive snaps...finished with two tackles...also was credited with three special teams tackles...12/30 at Cincinnati: Recovered a fumble on the opening kickoff and returned it 15 yards...played 47 defensive snaps...finished with three total tackles (two

MIKE LOGAN

solo)...also had two pass defenses...1/6 vs. Cleveland: Had a strong game on defense and on special teams... finished with one solo tackle...also had two special teams tackles and a fumble recovery on special teams... AFC Divisional Playoff Game 1/20 vs. Baltimore: Finished with one tackle...also was credited with one pass defense...had two special teams tackles...AFC Championship Game 1/27/02 vs. New England: Finished with two solo tackles.

2000 [15-11]: Started 11 games and had a careerhigh 61 tackles (51 solo) after rebounding from an ankle injury that sidelined him for virtually the entire 1999 season...9/3 at Cleveland: was inactive [hamstring] 9/10 at Baltimore: Played in first game of year on special teams...9/17 vs. Cincinnati: Played on special teams, making one tackle in 30th game of career...9/25 at Indianapolis: Played on defense and special teams, taking over at free safety in third quarter when Rayna Stewart was injured... 10/1 vs. Pittsburgh: Made first NFL start at free safety in place of injured Rayna Stewart... 10/16 at Tennessee: Started at free safety on all 59 plays...made eight solo tackles... 10/22 vs. Washington: Started at free safety in 35th NFL game and played all 54 plays, registering four tackles (two solo), one quarterback pressure, one pass defense and his first career interception...intercepted ball in end zone to end a Washington scoring threat... 10/29 at Dallas: Started at free safety and played 53-of-59 plays, making eight tackles (seven solo) and one tackle on special teams...11/12 vs. Seattle: Started at free safety and played all 66 plays...was credited with four solo tackles and two quarterback hurries/pressures...11/19 at Pittsburgh: Moved to nickel back after return of Rayna Stewart to starting lineup...saw action on 43-of-56 plays and tied for team lead with seven tackles (six solo)...also was credited with a sack (first of career), one forced fumble (first of career) and two quarterback hurries/pressures...his forced fumble was recovered by Rayna Stewart and led to a touchdown...added one special teams tackle...12/3 vs. Cleveland: Started at safety in nickel defense in 40th NFL game and earned the defensive game ball...saw action on 35-of-42 plays... made three tackles (two solo), three passes defensed and recovered a fumble caused by Kevin Hardy that set up a TD...also played on special teams, registering two tackles...12/10 vs. Arizona: Received defensive game ball along with Kevin Hardy...12/17 at Cincinnati: Recorded his second interception of the season and returned it for 14 yards.

[2-0/0-0]: Served as team's nickel back for first two games, coming in at safety, with Carnell Lake moving to cornerback...9/12 vs. San Francisco: Played 27 plays on defense and made one tackle in the season opener...also played on special teams, with

one punt return for seven yards and one special teams tackle... 9/19 at Carolina: Played on special teams until suffering a fractured left ankle at the end of a 25-yard kickoff return in the second quarter...placed on reserve/injured list on Sept. 20.

(15-0/0-0): Played in the first 15 games until suffering a sprained knee that caused him to miss the final game and both playoff games...made 29 tackles (16 solo), three passes defensed and one quarterback hurry/pressure...added 12 special teams tackles to rank fourth on the squad...made four tackles in four different games...returned 18 kickoffs for 414 yards, [23.0 avg.) that ranked second on the team, including returns of 51 and 53 yards...also returned two punts for 26 yards...10/25 at Denver: Handled both punt and kickoff return duties for injured Reggie Barlow...had a 17-yard punt return that was the first of his pro career... 11/8 vs. Cincinnati: Had a 51-yard kickoff return on the opening kickoff and earned a special teams game ball...11/22 at Pittsburgh: Had three kickoff returns for 86 yards, including a career-best 53-yarder to the Steelers' 27yard line...11/29 at Cincinnati: Made the first fumble recovery of his career at Bengals' 26-yard line on a second-quarter kickoff...also made three special teams tackles...12/6 vs. Detroit: Saw the most action of the season when he played 35 plays in nickel and dime defenses, making four tackles... 12/20 at Minnesota: Led team with three special teams tackles, despite suffering a sprained knee...was inactive for regular season finale and both playoff games.

[11-0/1-0]: Acquired with the first of two second-round choices (50th pick overall) in the draft, and was the 11th defensive back selected overall...played in 11 games with no starts as a rookie...returned 10 kickoffs for 236 yards, a 23.6-yard average that was second best on the team...made five tackles on defense (all solo) and ranked fifth on club with 11 tackles on special teams...8/31 at Baltimore: Returned two kickoffs for 39 yards in his first NFL game before suffering a strained hamstring in second quarter and leaving the game... played the next three games as a kickoff returner and special teams performer... 10/5 vs. Cincinnati: Saw his first pro action on defense as the sixth defensive back for 17 plays... 10/12 vs. Philadelphia: Played 15 plays on defense...10/19 at Dallas: Made three tackles on defense but suffered a broken thumb and finger on his right hand, missing the next five games...11/30 vs. Baltimore: Had his season long kickoff return of 39 yards and three tackles on special teams in his first game back after the injury...12/7 at New England: Gained seven yards on a kickoff return after taking a reverse handoff from Reggie Barlow...12/14 at Buffalo: Earned a special teams game ball with two kickoff returns for 55 yards and two special teams tackles...AFC

MIKE LOGAN

Wild Card Game 12/27 at Denver: Saw action for two plays in the dime defense...also played on special teams and had three kickoff returns for 44 yards (long 18).

Was a top kick-return specialist whose average of 11.3 yards on punt returns and 23.5 yards on kickoff returns ranked fourth on school's career lists. 1996: Was an All-Big East Conference first-team choice at cornerback and second-team as a return specialist as a senior...selected as the recipient of the Gridiron Gladiator Award, given by team's coaches for on-field intensity...lined up at short side cornerback, making 50 tackles (33 solo) with 11 pass deflections...caused and recovered one fumble and had five interceptions for 41 uards...led the Big East with a 12.3-yard average on 23 punt returns (282 yards) and added 260 yards on 14 kickoff returns [18.6 average], 1995: Played in eight games at shortside cornerback...recorded 44 tackles [29 solo) with five pass deflections and one interception... also returned four kickoffs for 96 yards (24.0 average). 1994: Saw limited action in six games, finishing with

Logan's 2005 Game-by-Game Statistics

19 tackles [14 solo]...returned 11 punts for 80 yards [7.3 average] and seven kickoffs for 175 yards [25.0 avg.]. 1993: Appeared in every game, making his first collegiate start at shortside cornerback versus Boston College...recorded 27 tackles [16 solo] and returned 12 kickoffs for 338 yards [28.2 average]. 1992: Redshirted as a freshman...majored in social work.

PERSONAL Married (Nicole) with three children...lives in Pittsburgh, Pa.... was an All-State second-team pick, adding Pittsburgh Post-Gazette "Fabulous 22" honors while making the All-Conference squad as a senior at McKeesport [Pa.] High...was a team captain and Most Valuable Player... also excelled in baseball and track...earned Athletic Director's Academic Honor Roll accolades...was the recipient of the Mike Puskar endowed scholarship... attends numerous local fundraisers for a variety of causes...founded Logan's Heroes Foundation, which helps raise money and support for educational programs that come from distressed and disadvantage situations...Full name: Michael V. Logan.

Date	Opponent	T	AT	TOT	Sack/YDS	INT	PD	FF	FR
9/11	TENNESSEE	1	0	1	0.0/0	0/0	0	0	Ó
9/18	at Houston	2	0	2	0.0/0	0/0	0	0	0
9/25	NEW ENGLAND	3	0	3	0.0/0	0/0	0	0	0
10/10	at San Diego	1	0	1	0.0/0	0/0	0	0	0
10/16	JACKSONVILLE	3	1	4	0.0/0	0/0	0	0	0
10/23	at Cincinnati	1	0	1	0.0/0	0/0	0	0	D
10/31	BALTIMORE				INACTIVE				
11/6	at Green Bay				INACTIVE				
11/13	CLEVELAND				INACTIVE				
11/20	at Baltimore				INACTIVE				
11/28	at Indianapolis	0	0	0	0.0/0	0/0	0	0	0
12/4	CINCINNATI	O.	0	0	0.0/0	0/0	0	0	0
12/11	CHICAGO	1	0	1	0.0/0	0/0	0	0	0
12/18	at Minnesota	0	1	1	0.0/0	0/0	0	0	0
12/24	at Cleveland	1	1	2	0.0/0	0/0	1	0	0
1/1	DETROIT	0	0	0	0.0/0	0/0	0	0	0
SEASO	N TOTALS	13	3	16	0.0/0	0/0	1	0	0
POST	SEASON								
1/8	at Cincinnati	0	0	0	0.0/0	0/0	0	0	0
1/15	at Indianapolis	0	0	0	0.0/0	0/0	0	0	0
1/22	at Denver	0	0	0	0.0/0	0/0	0	0	0
2/5	SEATTLE	0	0	0	0.0/0	0/0	0	0	0
POSTS	EASON TOTALS	0	0	0	0.0/0	0/0	0	0	0
Log	an's 2004 Game-	by-Game S	tatistics						
Date	Opponent	T	AT	TOT	Sack/YDS	INT	PD	FF	FR
9/12	DAKLAND	2	0	2	0,0/0	0/0	0	1	0
9/19	at Baltimore	1	0	1	0,0/0	0/0	0	0	0
9/26	at Miami				INACTIVE				
10/3	CINCINNATI			D	ID NOT PLAY				
10/10	CLEVELAND	0	0	0	0.0/0	0/0	0	0	D
10/17	at Dallas				INACTIVE				
10/21	NEW ENGLAND			B.F.	SERVED/INJURED				

in a	A		1481	244	2 - 1 - 142		2.2	7. 247	
Date 11/7	Opponent PHILADELPHIA	Т	AT	TOT	Sack/YDS SERVED/INJURED	INT	PD	FF	FI
	at Cleveland				ERVED/INJURED				
	at Cincinnati				ERVED/INJURED				
20.00	WASHINGTON				ERVED/INJURED				
12/5	at Jacksonville				ERVED/INJURED				
	N.Y. JETS			RES	ERVED/INJURED				
12/18	at N.Y. Giants			RES	ERVED/INJURED				
12/26	BALTIMORE			RES	ERVED/INJURED				
1/2	at Buffalo			RES	ERVED/INJURED				
SEASO	N TOTALS	3	0	3	0.0/0	0/0	0	1	1
POST	SEASON								
1/15	N.Y. JETS			RES	ERVED/INJURED				
1/23	NEW ENGLAND			RES	ERVED/INJURED				
POSTSI	EASON TOTALS						•		
Loga	an's 2003 Game-l	y-Game S	tatistics						
Date	Opponent	T	AT	TOT	Sack/YDS	INT	PD	FF	FF
9/7	BALTIMORE	6	1	7	0.0/0	0/0	2	0	(
9/14	at Kansas City	3	1	4	0.0/0	0/0	1	0	(
9/21	at Cincinnati	4	0	4	0.0/0	0/0	1	0	(
9/28	TENNESSEE	0	0	0	0.0/0	0/0	0	0	(
10/5	CLEVELAND	5	1	6	0.0/0	0/0	0	0	(
10/12	at Denver	4	0	4	0.0/0	0/0	0	0	
10/26	ST. LOUIS	2	2	4	0.0/0	0/0	0	0	(
11/2	at Seattle	3	3	6	1,0/5	0/0	0	0	(
11/9	ARIZONA	10	1	11	0.0/0	0/0	0	0	(
11/17	at San Francisco	9	1	10	0.0/0	0/0	0	0	
	at Cleveland	7	1	8	0.0/0	0/0	1	1	(
	CINCINNATI	0	3	3	0.0/0	0/0	0	0	(
12/7	DAKLAND	7	2	9	0.0/0	0/0	0	D	(
	at N.Y. Jets	4	3	7	0.0/0	0/0	0	0	3
	SAN DIEGO	3	2	5	0.0/0	0/0	0	0	-
	at Baltimore	6	2	8	0.0/0	0/0	1	0	1
ereda a	N TOTALS	73	23	96	1.0/5	0/0	6	1	3
Log	an's 2002 Game-	by-Game S	tatistics						
Date	Opponent	T	AT	TOT	Sack/YDS	INT	PD	FF	FF
9/9	at New England	2	0	2	0.0/0	0/0	0	0	-
9/15	DAKLAND	6	1	7	0.0/0	0/0	0	0	1
9/29	CLEVELAND	5	1	3	0,0/0	0/0	0	0	- 01
10/6	at New Orleans	0	0	0	0,0/0	0/0	0	0	1
	at Cincinnati	4	0	4	0,0/0	0/0	0	0	
	INDIANAPOLIS	5	0	6	0.0/0	1/46	3	0	
	at Baltimore	3	0	D	0.0/0	0/0	0		
11/3	at Cleveland ATLANTA	0	0	0	0.0/0	0/0	0	0	
	at Tennessee	1	0	1	0.0/0	0/0	1	0	1
	CINCINNATI	1	Ů.		INACTIVE	0/0	1	U	
12/1					INACTIVE				
	HOUSTON	0	0	0	0.0/0	0/0	0	0	
	CAROLINA	1	1	2	0.0/0	0/0	0	0	
	at Tampa Bay	3	0	3	0.5/5	0/0	2	0	
	BALTIMORE	1	0	1	0.0/0	0/0	0	0	- 13
	N TOTALS	28	4	32	0.5/5	1/46	6	0	- 1
	SEASON								
1/5	CLEVELAND	3	0	3	0.0/0	1/14	0	0	(
1/11	at Tennessee EASON TOTALS	3	0	3	0.0/0	1/14	0	0	

STEELERS HISTORY

PITTSBURGH Steelers



	an's 2001 Game-					_	-		-
Date	Opponent	T	AT	TOT	Sack/YDS	INT	PD	FF	FF
9/9	at Jacksonville	0	0	0	0.0/0	0/0	0	0	(
9/30	at Buffalo	1	1	5	0.0/0	0/0	0	0	0
10/7	CINCINNATI	0	0	0	0.0/0	0/0	1	0	0
10/14	-	3	0	3	0.0/0	0/0	0	0	(
10/21 10/29		5	0	5	1.0/9	1/0	1	0	0
		1	0	1	0.0/0	0/0	0	0	0
11/4	BALTIMORE	1	0	1	0.0/0	0/0	0	0	0
11/11		0 2	0	0	0.0/0	0/0	0	0	(
11/18		2	0	2	0.0/0 1.0/10	0/0	3	0	(
12/2	MINNESOTA	2	1	3		1/2	0	0	
12/9	N.Y. JETS	1	0		0.0/0	0/0	1	0	0
	at Baltimore	0	2	1 2	0.0/0	0/0	1 0	0	0
	DETROIT	1	0				0	0	0
	at Cincinnati	2	1	1 3	0.0/0	0/0		0	0
1/6	CLEVELAND	1	0	1	0.0/0	0/0	2	0	
-	IN TOTALS	22	5	27	477.71	2/2	9	0	0
		22	5	er	2.0/19	2/2	9	U	0
1/20	SEASON BALTIMORE	1	0	1	0.0/0	0/0	1	0	0
1/27	NEW ENGLAND	2	0	2	0.0/0		0	0	0
	EASON TOTALS	3	0	3	0.0/0	0/0	1	0	0
	A CANADA TO A CANADA CA			3	0.070	0/0	1	U	
Log	<mark>an's</mark> 2000 Game-	by-Game S	tatistics				-		
Date	Opponent	T	AT	TOT	Sack/YDS	INT	PD	FF	FF
3/3	at Cleveland	7		24	INACTIVE				
9/10	at Baltimore	0	0	0	0.0/0	0/0	0	0	C
3/17	CINCINNATI	0	0	0	0.0/0	0/0	0	0	0
9/25	at Indianapolis	0	0	0	0.0/0	0/0	0	0	.0
10/1	PITTSBURGH	7	0	7	0.0/0	0/0	0	0	0
10/8	BALTIMORE	4	2	6	0.0/0	0/0	.0	0	0
10/16	F-274-1014-2-2-2-2	8	0	8	0.0/0	0/0	0	0	0
	WASHINGTON	2	2	4	0.0/0	1/0	1	0	0
10/29		7	1	8	0.0/0	0/0	0	0	0
11/12		4	0	4	0.0/0	0/0	0	0	0
11/19	9	6	1	7	1.0/1	0/0	1	1	0
11/26		3	1	4	0.0/0	0/0	1	0	0
12/3	CLEVELAND	2	1	3	0.0/0	0/0	3	0	1
12/10		1	0	1	0.0/0	0/0	0	0	.0
	at Cincinnati	3	0	3	0.0/0	1/14	1	0	0
	at N.Y. Giants	4	2	6	0.0/0	0/0	1	0	0
SEASO	IN TOTALS	51	10	61	1.0/1	2/14	8	1	1
Log	an's 1999 Game-	by-Game S	tatistics		2				
Date	Opponent	1	AT	TOT	Sack/YDS	INT	PD	FF	FF
3/12	SAN FRANCISCO	0	1	1	0.0/0	0/0	0	0	0
9/19	at Carolina	0	0	0	0.0/0	0/0	0	0	0
9/26	TENNESSEE			RES	ERVE/INJURED				
10/3	at Pittsburgh				ERVE/INJURED				
	at N.Y. Jets			RES	ERVE/INJURED				
10/11	G. 14.11. 5 G. 15								
10/11 10/17 10/31	CLEVELAND			RES	ERVE/INJURED				

FOOTBALL STAFF

PITTSBURGH Steelers

	an's 1999 Gam	STREET, SQUARE, SQUARE					****			-	-
ate	Opponent	1	TA	TO		Sack/YDS	INT	PD		FF	FR
	BALTIMORE					VE/INJURED VE/INJURED					
	NEW ORLEANS										
	at Baltimore					VE/INJURED					
2/2	PITTSBURGH					VE/INJURED					
	DENVER					VE/INJURED					
	at Cleveland					VE/INJURED					
	at Tennessee					VE/INJURED					
5	CINCINNATI	2	-			VE/INJURED	249				
	N TOTALS	0	1		1	0.0/0	0/0	0		0	(
_	SEASON										
15	MIAMI					VE/INJURED					
23	TENNESSEE				RESERV	VE/INJURED					
)515	EASON TOTALS		*		1						
		KICKOFF RET		1.3	75			NT RETURN		15	71
ate		No Yds		Lg	TD		No	Yds	Avg	Lg	TI
12	SAN FRANCISCO	0 0		-	0		1	7	7.0	7	(
/19	at Carolina	1 25	25.0	25	0		0	0	0.0	-	- 1
26	TENNESSEE					VE/INJURED					
0/3	at Pittsburgh					VE/INJURED					
	at N.Y. Jets					VE/INJURED					
	CLEVELAND					VE/INJURED					
	at Cincinnati				0.0000	VE/INJURED					
1/7	at Atlanta					VE/INJURED					
	BALTIMORE					VE/INJURED					
	NEW ORLEANS					VE/INJURED					
	at Baltimore					VE/INJURED					
2/2	PITTSBURGH					VE/INJURED					
	DENVER					VE/INJURED					
	at Cleveland					VE/INJURED					
	at Tennessee					VE/INJURED					
/2	CINCINNATI	- 60		144		VE/INJURED	-	-			
	IN TOTALS	1 25	25.0	25	0		1	7	7.0	7	
	SEASON										
/15	MIAMI			SERVE/I							
/23	TENNESSEE		KE	SERVE/I							
0515	EASON TOTALS			0.			0.60	(2)		-	
Log	an's 1998 Gam	e-by-Game	Statistics								
ate	Opponent	T	AT	TO	JT .	Sack/YDS	INT	PD		FF	F
/6	at Chicago	0	0	7	0	0.0/0	0/0	0		0	3
/13	KANSAS CITY	0	1		1	0.0/0	0/0	0		0	
1/20	BALTIMORE	0	0	- 17	0	0.0/0	0/0	0		0	- 3
9/27	at Tennessee	0	1		1	0.0/0	0/0	0		0	
0/12	MIAMI	3	0		3	0.0/0	0/0	1		0	
0/18	at Buffalo	4	0	1	4	0.0/0	0/0	0		0	
10/25	at Denver	0	0		0	0.0/0	0/0	0		0	
1/1	at Baltimore	3	D		3	0.0/0	0/0	0		0	
1/8	CINCINNATI	0	4	-	4	0.0/0	0/0	0		0	
1/15	TAMPA BAY	0	1		1	0.0/0	0/0	1		0	
1/22	at Pittsburgh	2	0		2	0.0/0	0/0	0		0	
	at Cincinnati	1	0		1	0.0/0	0/0	1		0	
11/29			120			0.0/0	0/0	0		0	
	DETROIT	2	2		4	0,0/0	0/0			U	
12/6	DETROIT	0	2		1	0.0/0	0/0	0		0	

											I	AIKE LO	JGAN
Low	an'o 4000 C		bu Co	- Ct-	intina	Cantin	uo-1)						
_	an's 1998 G	Eliil	e-by-6a	me State	ISTICS	Lontin	ueaj						
	PITTSBURGH							INACTI					
	N TOTALS		16		13		29	0.0	/0	0/0	3	0	1
	SEASON							170.171	Ca. Ca.				
1/3	at New Engla	ind						INACTI					
1/10	at N.Y. Jets							INACTI	VE				
PUSIS	EASON TOTALS						O.		^				
Log	an's 1997 (am	e-by-Ga	me Stat	istics								
Date	Opponent		1		AT	1	OT	Sack/Y	DS	INT	PD	FF	FR
8/31	at Baltimore		0		0		0	0.0		0/0	0	0	0
9/7	N.Y. GIANTS		0		0		0	0.0		0/0	0	0	0
9/22	PITTSBURGH		0		0		0	0.0		0/0	0	0	0
9/28	at Washingto	n	0		0		0	0.0		0/0	0	0	0
10/5	CINCINNATI		0		0		0	0.0		0/0	0	0	0
	PHILADELPH	IA	1		0		1	0.0		0/0	0	0	0
	at Dallas		3		0		3	0.0		0/0	0	0	0
10/26	at Pittsburgh	1						INACTI					
11/2	at Tennessee	9						INACTI					
11/9	KANSAS CITY							INACTI					
	TENNESSEE							INACTI					
11/23	at Cincinnati							INACTI	VE				
	BALTIMORE		0		0		0	0.0		0/0	0	0	0
12/7	NEW ENGLAN	ID.	0		0		0	0.0		0/0	0	0	0
	at Buffalo		0		0		0	0.0		0/0	0	0	0
	at Dakland		0		0		0	0.0		0/0	0	0	0
	N TOTALS		5		0		5	0.0	/0	0/0	0	0	0
POST	SEASON												
	at Denver		0		0		0	0.0		0/0	0	0	0
POSTS	EASON TOTALS		0		0		0	0.0	/0	0/0	0	0	0
Log	an's Career	Stat	tistics								2.3		
REGU	LAR SEASO	N											
TACK													
Year	Team		GP	G	S	Solo		Ast	Tot	Sp T	Sacks	FF	FR
1997	Jacksonville		11		0	5		0	5	11	0.0	0	0
1998	Jacksonville		15		0	16		13	29	12	0.0	0	1
1999	Jacksonville		2		0	1		0	1	1	0.0	0	0
2000	Jacksonville		15		1	51		10	61	8	1.0	1	1
2001	Pittsburgh		16		1	21		5	26	20	1.0	0	0
2002	Pittsburgh		14		0	28		4	32	9	0.5	0	0
2003	Pittsburgh		15	1	5	73		23	96	0	1.0	1	3
2004	Pittsburgh		3		0	3		0	3	7	0.0	1	0
2005			12		1	13		3	16	10	0.0	1	0
NFL To			103	2	8	211		58	269	78	3.5	4	5
Steele	rs Totals		60	1	7	138		35	173	46	2.5	3	3
INTER	CEPTIONS												
Year	Team	No	Yds	Avg	LG	TD	PD						
1997	Jacksonville	0	0	0.0	_	0	0						
1998	Jacksonville	0	0	0.0	-	0	3						
1999	Jacksonville	0	0	0.0	-	0	0						
2000	Jacksonville	2	14	7.0	14	0	8						
2001	Pittsburgh	2	2	1.0	2	0	9						
	Pittsburgh	1	46	46.0	46	0	6						
2002	rittsburgh												
	Pittsburgh	0	0	0.0	-	0	6						

FOOTBALL STAFF

Steelers Totals

PITTSBURGH Steelers

MIKE LOGAN

Logan's Career Statistics (Conti	nued
----------------------------------	------

REGULAR SEAS	ON
INTERCEPTIONS	

Year	Team	No	Yds	Avg	LG	TD	PD
2005	Pittsburgh	0	0	0.0	-	0	1
NFL To	NFL Totals Steelers Totals		62	12.4	46	0	33
Steele			48	16.0	46	0	20

KICKOFF RETURNS PUNT RETURNS Avg Avg Lg Jacksonville 10 236 23.6 39 0 0 0.0 1997 0 Jacksonville 18 414 23.0 53 2 26 13.0 17 0 1998 25 0 25 25.0 7.0 1999 Jacksonville 0 2000 Jacksonville 0 0 0.0 0 0.0 0 2001 Pittsburgh 9 0 0 1 9 9.0 0 0 0.0 0 NFL Totals 22.8 3 33 11.0 0 30 17 0 1 9 9.0 0 0 0.0 0

Additional statistics: Forced on fumble and recovered two fumbles on special teams in 2001. Forced a fumble on special teams on 2000. Recovered a fumble on special teams in 1998.

POSTSEASON

TACK	LES									
Year	Team	GP	GS	Solo	Ast	Tot	Sp T	Sacks	FF	FR
1997	Jacksonville	1	0	0	0	0	0	0.0	0	0
1998	Jacksonville	0	0	0	0	0	0	0.0	0	0
1999	Jacksonville			RES	ERVE/INJU	ED				
2001	Pittsburgh	2	0	3	0	3	2	0.0	0	0
2002	Pittsburgh	2	0	3	0	3	0	0.0	0	0
2004	Pittsburgh			RES	ERVE/INJU	ED				
2005	Pittsburgh	4	0	0	0	0	5	0.0	0	0
NFL To	tals	9	0	6	0	6	7	0.0	0	0
	rs Totals	8	0	6	0	6	7	0.0	0	0

INTER	CEPTIONS						
Year	Team	No	Yds	Avg	LG	TD	PD
1997	Jacksonville	0	0	0.0	-	0	0
1998	Jacksonville	0	0	0.0	-	0	0
1999	Jacksonville		RE	SERVE/I	NJURE	D	
2001	Pittsburgh	0	0	0.0	-	0	1
2002	Pittsburgh	1	14	14.0	14	0	0
2004	Pittsburgh		RE	SERVE/I	NJURE	D	
2005	Pittsburgh	0	0	0.0	-	0	0
MEL TO	anla.		4.4	440	4.4	n	4

NFL IDEALS	1	14	14.0	14	U	
Steelers Totals	1	14	14.0	14	0	
			KICK	OFF RE	TURNS	
Very Trees		Ma	V-l-	A	1.0	

Year	Team	No	Yds	Avg	Lg	TD	No	Yds	Avg	Lg	TD
1997	Jacksonville	3	44	14.7	18	0	0	0	0.0	-	0
1998	Jacksonville	0	0	0.0	-	0	0	0	0.0	-	0
1999	Jacksonville				RE	SERVED/INJURED					
2001	Pittsburgh	0	0	0.0	-	0	0	0	0.0	1	0
2002	Pittsburgh	0	0	0.0	_	0	0	0	0.0	_	0
2004	Pittsburgh				RI	SERVED/INJURED					
2005	Pittsburgh	0	0	0.0	-	0	0	0	0.0	-	0
NFL To	itals	3	44	14.7	18	0	0	0	0.0	-	0

0.0

PUNT RETURNS

2005

REVIE







Lee Mays Wide Receiver

HEIGHT 6-2 • WEIGHT 193 • COLLEGE Texas-El Paso • BIRTHDATE September 18, 1978
BIRTHPLACE Houston, Texas • HOW ACQUIRED D6-'02 (#202) • NFL EXPERIENCE 5th Year

PRO [48-1/4-0]: Is a big, strong receiver, who contributed mostly on special teams and has shown flashes of his receiving skills.

[0.0/0.0]: Released by the Steelers following training camp...resigned on Jan. 10 [after Quincy Morgan broke his leg] but was inactive for the final three playoff games.

2004 (16-1/2-0): Made his biggest contribution as a Steeler during the regular season, catching a careerhigh nine passes for 137 yards, a 15.2-yard-per-catch average...9/12 vs. Oakland: Recovered a fumble on special teams on final play of game...9/19 at Baltimore: Caught one pass for eight yards...10/10 vs. Cleveland: Caught one pass for six yards... 11/21 at Cincinnati: Had one reception for nine yards...12/5 at Jacksonville: Caught two key passes of 18 and nine yards on the game-winning drive...finished with three receptions for 32 yards [10.7 avg.]...12/12 vs. N.Y. Jets: Made a key play in the game for the second straight week...caught one pass for 46 yards that set up the Steelers game-clinching TD...12/18 at N.Y. Giants: Extended his string of consecutive games with a reception to three...finished with one catch for 12 yards...1/2 at Buffalo: Finished with one reception for 24 yards...AFC Divisional Game 1/15 vs N.Y. Jets: Collected the first postseason receptions of his career...finished with two catches for 19 yards, including a long of 11...AFC Championship Game 1/23 vs. New England: Did not catch a pass.

and ended the season as one of the two Steelers kickoff returners...finished with four kickoff returns for 79
yards, a 19.8-yard average...also had two receptions
for 17 yards...9/28 vs. Tennessee: Made his first reception as a pro, a nine-yard pass from Tommy Maddox
late in the fourth quarter...11/9 vs. Arizona: Played
well on special teams until suffering a concussion that
forced him to miss most of the second half...12/21 vs.
San Diego: Returned two kickoffs [23.5 avg.], including a long of 27 yards...12/28 at Baltimore: Returned
two kickoffs for 32 yards.

2002 (16-0/2-0): Finished with 671 yards on 32 kickoff returns for a 21-yard average...had three kickoff returns for 81 yards and a solid 27-yard average in the postseason...9/9 at New England: Returned four kickoffs for 84 yards in season-opener, a solid 21-yard average...9/15 vs. Oakland: Nearly broke a couple kickoff returns...averaged 29.3 yards on three kickoff returns [88 total yards]...9/29 vs. Cleveland: Finished with two returns for 49 yards, including a long of 32 yards... 10/6 at New Orleans: Returned three kickoffs for 59 yards, a 19.7 average...was credited with two special teams tackles (one solo)...10/21 vs. Indianapolis: Returned two kickoffs for 32 yards...10/27 at Baltimore: Returned two kickoffs for 31 yards...also was credited with one solo special teams tackle...11/3 at Cleveland: Averaged 21 yards on three kickoff returns (63 total yards), including a long of 26 yards...11/10 vs. Atlanta: Returned four kickoffs for 75 yards, an 18.8-yard average with a long of 23 yards...11/17 at Tennessee: Totaled 57 yards on three kickoff returns...11/24 vs. Cincinnati: Had a good day returning kickoffs...averaged 25.5 yards on two kickoff returns (51 total yards), including a long of 28 yards... 12/1 at Jacksonville: Returned one kickoff for 13 yards...12/8 vs. Houston: Returned three kickoffs for 69 yards (23.0 avg.), including a long of 25 uards...AFC Divisional Game 1/11 at Tennessee: Returned to his role as a Steelers kickoff returner and had a very strong performance...returned three kickoffs for 81 yards (27 avg.), including two returns of more than 30 yards...also forced a big pass interference penalty when he broke free from a Titans defender.

COLLEGE Finished career with 201 catches for 2,907 yards and 28 TDs.

2001: Caught 53 passes for 732 yards and a touchdown as a senior...also returned four kickoffs for 84 yards...played both spring football and track in the spring of 2001. 2000: Was a first-team All-WAC selection when he caught 71 passes for 1,098 yards and a school-record 15 touchdowns...also rushed four times for 17 yards and returned three kickoffs for 32 yards...added seven catches for 91 yards in the



LEE MAYS

Humanitarian Bowl. 1999: Was a second-team All-WAC selection as a sophomore when he caught 60 passes for 881 yards and nine touchdowns...also returned 13 kickoffs for 226 yards and ran the ball five times for 36 yards. 1998: Caught 17 passes for 196 yards and three touchdowns and returned 11 kickoffs for 234 yards as a freshman. 1997: Redshirted...won the Western Athletic Conference championship in the indoor 60-meter high hurdles and finished second in the outdoor 110-meter high hurdles in 2000... ran a leg on UTEP's 4x100-meter relay team, which

competed in the NCAA championships...majored in criminal justice.

PERSONAL Earned two letters in football and track at Houston's West-field High School...received All-District first-team honors as a senior, and honorable mention All-District as a junior...caught 37 passes for 586 yards and seven touchdowns...has one sister...is the son of Mary Williams and Lee Mays Sr...Full name: Lee Mays Jr.

		RECEIVING					RUSHING					
Date	Opponent	No	Yds	Avg	Lg	TD	Att	Yds	Avg	Lg	TD	
9/11	TENNESSEE	-	- 2				-	*	*	-		
9/18	at Houston	-	-	41	1.5		-	4			14	
9/25	NEW ENGLAND	-	4		14.	*	-		-	-		
10/10	at San Diego		i e	leb	100	Q.	100			-		
10/16	JACKSONVILLE	4	4.	2.	-		-		-	- 3		
10/23	at Cincinnati	140	.91	160			-	8	(4)	- 6		
10/31	BALTIMORE	14	.9	- 01	-			8	-	- 74		
11/6	at Green Bay	14		4			-	8		- 4		
11/13	CLEVELAND	-		4	-		8	*	1.5	-		
11/20	at Baltimore		.9	7		*	8	8		7		
11/28	at Indianapolis	-	-		-	*	*	8.				
12/4	CINCINNATI		-	F	-	(i)		1,61				
12/11	CHICAGO	-	4		4			(4)				
12/18	at Minnesota	-	194	6	-	*	-	1.9	10	-		
12/24	at Cleveland		9	61	-		-	100		-		
1/1	DETROIT	16	12	6	16	9	1	W.	*	~		
SEA50	N TOTALS	-	9	6	-	4						
POST	SEASON											
1/8	at Cincinnati	-	-	(+)		(e)	÷	-	-		1	
1/15	at Indianapolis				IN	ACTIVE						
1/23	at Denver				IN	ACTIVE						
2/5	SEATTLE				IN	ACTIVE						
POSTS	EASON TOTALS	-	-	- 0	2			4	4		0	

			RE	CEIVING				RU	SHING		
Date	Opponent	No	Yds	Avg	Lg	TD	Att	Yds	Avg	Lg	TO
9/12	DAKLAND	0	0	0.0	-	0	0	0	0.0	-	0
9/19	at Baltimore	1	8	8.0	8	0	0	0	0.0	-	0
9/26	at Miami	0	0	0.0	-	0	0	0	0.0	-	0
10/3	CINCINNATI	0	0	0.0	-	0	0	0	0.0	-	0
10/10	CLEVELAND	1	6	6.0	6	0	0	0	0.0	-	0
10/17	at Dallas	O	0	0.0	-	0	0	0	0.0	-	0
10/31	NEW ENGLAND	0	0	0.0	-	0	0	0	0.0	-	0
11/7	PHILADELPHIA	0	0	0.0	_	0	0	0	0.0	-	0
11/14	at Cleveland	0	D	0.0	-	0	0	0	0.0	-	0
11/21	at Cincinnati	1	9	9.0	9	0	0	0	0.0	-	0
11/28	WASHINGTON	0	0	0.0	_	0	0	0	0.0	-	0
12/5	at Jacksonville	3	32	10.7	18	0	0	0	0.0	-	0
12/12	N.Y. JETS	1	46	46.0	46	0	0	0	0.0	-	0
12/18	at N.Y. Giants	1	12	12.0	12	0	0	0	0.0	-	0
12/26	BALTIMORE	0	0	0.0	-	0	0	0	0.0	-	0
1/2	at Buffalo	1	24	24.0	24	0	0	0	0.0	-	0
SEASO	N TOTALS	9	137	15.2	46	0	0	0	0.0	-	0

LEE MAYS

Mays' 2004 Game-by-Game Statistics (Continued)

POST	SEASON										
			RE	CEIVING				RL	SHING		
Date	Opponent	No	Yds	Avg	Lg	TD	Att	Yds	Avg	Lg	TO
1/15	N.Y. JETS	2	19	9.5	11	0	0	0	0.0	-	0
1/23	NEW ENGLAND	0	0	0.0	_	0	0	0	0.0	-	0
POSTS	EASON	2	19	9.5	11	0	0	0	0.0	-	0
			KIC	K RETUR	RN			PU	NT RETUR	N	
Date	Opponent	No	Yds	Avg	Lg	TD	Att	Yds	Avg	Lg	TD
9/12	DAKLAND	0	0	0.0	-	0	0	0	0.0	=	0
9/19	at Baltimore	0	0	0.0	-	0	0	0	0.0	-	0
9/26	at Miami	0	0	0.0	-	0	0	0	0.0	-	0
10/3	CINCINNATI	0	0	0.0	-	0	0	0	0.0	-	0
10/10	CLEVELAND	0	0	0.0	-	0	0	0	0.0	-	0
10/17	at Dallas	0	0	0.0	-	0	0	0	0.0	-	0
10/31	NEW ENGLAND	0	0	0.0	-	0	0	0	0.0	-	0
11/7	PHILADELPHIA	0	0	0.0	-	0	0	0	0.0	_	0
11/14	at Cleveland	0	0	0.0	-	0	0	0	0.0	_	0
11/21	at Cincinnati	0	0	0.0	-	0	0	0	0.0	-	0
11/28	WASHINGTON	0	0	0.0	-	0	0	0	0.0	-	0
12/5	at Jacksonville	0	0	0.0	-	0	0	0	0.0		0
12/12	N.Y. JETS	0	0	0.0	-	0	0	0	0.0	-	0
12/18	at N.Y. Giants	0	0	0.0	-	0	0	0	0.0		0
12/26	BALTIMORE	0	0	0.0	-	0	0	0	0.0	-	0
1/2	at Buffalo	0	0	0.0	-	0	0	0	0.0	-	0
SEASO	N TOTALS	0	0	0.0	-	0	0	0	0.0	-	0
POST	SEASON										
1/15	N.Y. JETS	0	0	0.0	-	0	0	0	0.0	-	0
1/23	NEW ENGLAND	0	0	0.0	-	0	0	0	0.0	-	0
POSTS	EASON	0	0	0.0	-	0	0	0	0.0	-	0

Mays' 2003 Game-by-Game Statistics

			RE	CEIVING				RU	SHING		
Date	Opponent	No	Yds	Avg	Lg	TD	Att	Yds	Avg	Lg	TE
9/7	BALTIMORE	0	0	0.0	-	0	0	0	0.0	-	1
9/14	at Kansas City	0	0	0.0	-	0	0	0	0.0	-	(
9/21	at Cincinnati	0	0	0.0	-	0	0	0	0.0	-	
9/28	TENNESSEE	1	9	9.0	9	0	0	0	0.0	-	0
10/5	CLEVELAND	0	0	0.0	-	0	0	0	0.0	-	0
10/12	at Denver	0	0	0.0	-	0	0	0	0.0	_	0
10/26	ST. LOUIS	0	0	0.0	-	0	0	0	0.0	_	0
11/2	at Seattle	0	0	0.0	-	0	.0	0	0.0	_	0
11/9	ARIZONA	0	0	0.0	-	0	0	0	0.0	_	0
11/17	at San Francisco	0	0	0.0	-	0	0	0	0.0	_	0
11/23	at Cleveland	0	0	0.0	-	0	0	0	0.0	-	0
11/30	CINCINNATI	0	0	0.0	-	0	0	0	0.0	_	0
12/7	DAKLAND	0	0	0.0	-	0	0	0	0.0	_	
12/14	at N.Y. Jets	1	8	8.0	8	0	0	0	0.0	_	C
12/21	SAN DIEGO	0	0	0.0	-	0	0	0	0.0	-	0
12/21	at Baltimore	0	0	0.0	-	0	0	0	0.0	-	0
SEASO	N TOTALS	2	17	8.5	9	0	0	0	0.0	-	0
			KIC	K RETUR	RN			PU	NT RETUR	N	
Date	Opponent	No	Yds	Avg	Lg	TD	Att	Yds	Avg	Lg	TD
9/7	BALTIMORE	0	0	0.0	-	0	0	0	0.0	-	0
9/14	at Kansas City	0	0	0.0	-	0	0	0	0.0	-	0
9/21	at Cincinnati	0	0	0.0	-	0	0	0	0.0	-	0
9/28	TENNESSEE	0	0	0.0	-	0	0	0	0.0	-	0
10/5	CLEVELAND	0	0	0.0	-	0	0	0	0.0	-	0
10/12	at Denver	0	0	0.0	-	0	0	0	0.0	-	0
10/26	ST. LOUIS	0	0	0.0	-	0	0	0	0.0	-	.0
11/2	at Seattle	0	0	0.0	-	0	.0	0	0.0	-	0
11/9	ARIZONA	0	0	0.0	-	0	0	0	0.0	-	0
11/17	at San Francisco	0	0	0.0	-	0	.0	0	0.0	-	
11/23	at Cleveland	0	0	0.0	-	0	0	0	0.0	-	0

FOOTBALL STAFF

PITTSBURGH Steelers

LEE MAYS

	Team GP Pittsburgh 16 Pittsburgh 16	0	0	0	0.0	9	0		0	0	0.0	-	
									17175			-0	
	W	GS	No	Yds	Avg	Lg	TD)	Att	Yds	Avg	Lg	T
	4.5	192			IVING			_			JSHING		-
REGU	LAR SEASON												
May	s' Career Stati	stics											
			01		Lr.u	23			0	U	0.0		
	EASON TOTALS	3	81		27.0	33	0		0	0	0.0		- 6
	at Tennessee	3	81		27.0	33	1		0	0	0.0		
1/5	CLEVELAND	0	0	_	0.0		0	1	0	0	0.0		1
	SEASON	26	OLI		22.0	22			0	U	0.0		
	N TOTALS	32	671		21.0	35	0		0	0	0.0	_	-
	BALTIMORE	0	0		0.0		0		0	0	0.0		
	at Tampa Bay	0	0		0.0		0		0	0	0.0		
	CAROLINA	0	0		0.0	23	0		0	0	0.0	=	
12/8	HOUSTON	3	69		23.0	25	0		0	0	0.0		
12/1	at Jacksonville	1	51 13		13.0	13	0		0	0	0.0		
	at Tennessee CINCINNATI	2			25.5	28	0		0	0		-	
	ATLANTA	4	75 57		18.8 19.0	23	0		0	0	0.0		
11/10	at Cleveland	3	63		21.0	26	0		0	0	0.0		
10/27		2	31		15.5	18	0		0	0	0.0	-	
10/21	INDIANAPOLIS	2	32		16.0	16	0		0	0	0.0		
10/13	at Cincinnati	0	0		0.0	-	0		0	0	0.0	-	
10/6	at New Orleans	3	59		19.7	22	0		0	0	0.0	_	
9/29	CLEVELAND	2	49		24.5	32	0		0	0	0.0	-	
9/15	OAKLAND	3	88		29.3	35	0		0	0	0.0	-	
9/9	at New England	4	84		21.0	25	0		0	0	0.0	-	
Date	Opponent	No	Yds		Avg	Lg	TO		Att	Yds	Avg	Lg	T
				KICK	RETURN	0					NT RETUR		
OSTSE	EASON TOTALS	0	0		0.0	-	0	1	0	0	0.0	-	
/11	at Tennessee	0	0		0.0	=	0		0	0	0.0	-	
1/5	CLEVELAND	0	0		0.0	-	0		0	0	0.0	-	
POST	SEASON												
EASO	NTOTALS	0	0		0.0	-	0	N.	0	0	0.0	-	
	BALTIMORE	0	0		0.0	=	0		0	0	0.0	-	
	at Tampa Bay	0	0		0.0	-	0		0	0	0.0	-	
12/15	CAROLINA	0	0		0.0	-	0		0	0	0.0	-	
12/8	HOUSTON	0	0		0.0	-	0		0	0	0.0	-	
12/1	at Jacksonville	0	0		0.0	-	0		0	0	0.0	-	
1/24	CINCINNATI	0	0		0.0	-	0		0	0	0.0	-	
1/17	at Tennessee	0	0		0.0	-	0		0	0	0.0	-	
1/10	ATLANTA	0	0		0.0	-	0	l.	0	0	0.0	_	
1/3	at Cleveland	0	0		0.0	-	0	l .	0	0	0.0	_	
10/27	at Baltimore	0	0		0.0	-	0	1	0	0	0.0	-	
0/21	INDIANAPOLIS	0	0		0.0	-	0		0	0	0.0	-	
0/13	at Cincinnati	0	0		0.0	-	0		0	0	0.0	-	
0/6	at New Orleans	0	0		0.0	_	0	(0	0	0.0	-	
3/29	CLEVELAND	0	0		0.0	-	0		0	0	0.0	-	
9/15	DAKLAND	0	0		0.0	-	0		D	0	0.0	-	
9/9	at New England	0	0		0.0	-6	0		0	0	0.0	-6	
Date	Opponent	No	Yds	1202	Avg	Lg	TO	6	Att	Yds	Avg	Lg	T
				DECE	IVING					DI	ISHING		
May	s' 2002 Game-	by-G	ame St	atist	ics								
EASO	NTOTALS	4	79		19.8	27	0		0	0	0.0	7-7	1.0
	at Baltimore	2	32		16.0	20	0		0	0	0.0	-	
	SAN DIEGO	2	47		23.5	27	0		0	0	0.0	-	
2/14		0	0		0.0	-	0		0	0	0.0	-	
	DAKLAND	0	0		0.0	-	0		0	0	0.0	-	
	CINCINNATI	0	0		0.0	-	0		0	0	0.0	-	1
2/7		No	Yds		Avg	Lg	TD		Att	Yds	Avg	Lg	T
1/30	Opponent												
	Opponent			KICK	RETURN					PU	NT RETUR		

LEE MAYS

Mays' Career Statistics (Continued)

REGU	LARSEAS	NC											
					RECE	IVING				RL	ISHING		
Year	Team	GP	GS	No	Yds	Avg	Lg	TD	Att	Yds	Avg	Lg	TD
2005	Pittsburgh	-	-	- 6		-		-		20		-	-
NFL To	tals	48	1	11	154	14.0	46	0	0	0	0.0	-	D
					KICK	RETURN	1			PU	NT RETUR	N	
Year	Team		No	Yds		Avg	Lg	TD	No	Yds	Avg	Lg	TD
2002	Pittsburgh		32	671		21.0	35	0	0	0	0.0	-	0
2003	Pittsburgh		4	79		19.8	27	0	0	D	0.0	-	0
2004	Pittsburgh		0	0		0.0	-	D	0	0	0.0	-	0
2005	Pittsburgh		4	-			-	6	1	9	- 5	91	
NFL To	tals		36	750		20.8	35	0	0	0	0.0	-	0
POST	SEASON												
					RECE	IVING				RL	SHING		
Year	Team	GP	GS	No	Yds	Avg	Lg	TD	Att	Yds	Avg	Lg	TD
2002	Pittsburgh	2	0	0	0	0.0	-	0	D.	D	0.0	-	0
2004	Pittsburgh	2	0	2	19	9.5	11	D	0	0	0.0	-	0
2005	Pittsburgh						. 0	NACTIVE					
NFL To	tals	4	0	2	19	9.5	11	0	0	0	0.0	-	0
					KICK	RETURN	1			PU	NT RETUR	N	
Year	Team		No	Yds		Avg	Lg	TD	No	Yds	Avg	Lg	TD
2002	Pittsburgh		3	81		27.0	33	0	0	0	0.0	-	0
2004	Pittsburgh		0	0		0.0	-	0	0	D	0.0	-	0
2005	Pittsburgh						0	NACTIVE					
NFL To			3	81		27.0	33	0	0	0	0.0		0





Bryant **McFadden**

CORNERBACK

HEIGHT 6-0 • WEIGHT 190 • COLLEGE Florida State • BIRTHDATE November 21, 1981
BIRTHPLACE Florence, Fla. • HOW ACQUIRED 02-'05 [#62] • NFL EXPERIENCE 2nd Year

PRO [12-1/4-0]: Pittsburgh's second-round selection [62nd overall] in the 2005 NFL Draft...quickly emerging as a shutdown corner with his quickness and ability to pick up the Steelers' defensive schemes.

games of the year and then saw action in the final 12 regular season games and all four postseason contests...notched his first career interception and sack during his rookie campaign...10/16 vs. Jacksonville: Played in his first career game and recorded solo one tackle...made the biggest defensive play of the game when he intercepted a Byron Leftwich pass in the end zone with 19 seconds remaining to force the game into overtime...10/23 at Cincinnati: Logged 43 snaps and contributed two solo tackles, including one tackle for a loss...also had two passes defensed...10/31 vs. Baltimore: Saw action on both defense and special teams

but did not have any tackles...played 14 snaps...11/6 at Green Bay: Logged only nine plays but had an impact every time he stepped on the field...recorded one solo tackle,...also registered his first career sack and forced fumble, which was recovered by Troy Polamalu and returned 77 yards for a touchdown...11/13 vs. Cleveland: Played only 12 snaps but recorded one solo tackle and his first career fumble recovery, which he returned for nine yards...11/20 at Baltimore: Recorded three solo tackles in just 12 snaps...11/28 at Indianapolis: Saw action as a reserve and on special teams...logged 27 plays and made three tackles (two solo) on defense...12/4 vs. Cincinnati: Started his first game in the NFL as the team opened in a nickel formation...played 15 snaps and had two passes defensed...12/11 vs. Chicago: Logged 33 plays and had one solo tackle...added one special teams tackle...12/18 at Minnesota: Saw action as the nickel

BRYANT MCFADDEN

back...recorded two solo tackles and one pass defense while logging 26 plays...12/24 at Cleveland: Recorded one solo tackle and two passes defensed on 25 plays...added one special teams tackle...1/1 vs. Detroit: Recorded one solo tackle and defended one pass on nine defense snaps...saw action on special teams... AFC Wild Card Game 1/8 at Cincinnati: Played on defense and special teams...recorded one solo tackle on defense and two special teams tackles (one solo)... AFC Divisional Game 1/15 at Indianapolis: Recorded two solo tackles and one pass defense...made a touchdown-saving pass defense on Reggie Wayne in the end zone with 31 seconds left in the fourth quarter...AFC Championship Game 1/22 at Denver: Saw action as a reserve defensive back and on special teams...recorded one solo defensive tackle and one solo special teams tackle...Super Bowl XL 2/5 vs. Seattle: Saw action as the nickel back,.. recorded one solo tackle and two passes defensed...also had one solo special teams tackle.

COLLEGE Is one in a long line of All-American defensive backs to wear a Seminoles uniform, following Deion Sanders, Terrell Buckley, LeRoy Butler, Clifton Abraham, Tay Cody and former Steeler JT Thomas...finished his career with 107 tackles (80 solo), three stops for losses of 12 yards, four fumble recoveries, three forced fumbles, four interceptions and 26 pass deflections. 2004: All-

American third-team and All-Atlantic Coast Conference first-team selection by The NFL Draft Report...served as special teams captain and started every game at left cornerback...recorded 36 tackles (20 solo) with two stops for losses of 10 yards...recovered a fumble, deflected eleven passes and intercepted another. 2003: Played in twelve games, starting nine contests at left cornerback...finished with 28 tackles (23 solo), a stop for a two-yard loss, a fumble recovery and three forced fumbles...also deflected a team-high nine passes. 2002: Played in every game...despite performing as a reserve, he tied for the team lead with three interceptions...recorded 21 tackles (18 solo) with four pass deflections and a fumble recovery, 2001: Played in 11 games, recording 22 tackles (19 solo) with a fumble recovery and two pass deflections. 2000: Granted a medical redshirt...majored in computer graphics, with a minor in studio art.

PERSONAL Attended McArthur (Hollywood, Fla.) High School...regarded by most recruiting services as the top prep cornerback in the nation... USA Today All-USA and Parade, Prep Star and Football News All-American first-team selection as a senior...named to the Super Southern 100 Team by the Atlanta Journal-Constitution...credited with 150 total tackles (75 in each season) during his junior and senior seasons combined...resides in Hollywood, Fla.Full Name: Bryant McFadden.

Date	Opponent	T	AT	TOT	Sack/YDS	INT	PD	FF	FR
9/11	TENNESSEE				INACTIVE				
9/18	at Houston				INACTIVE				
9/25	NEW ENGLAND				INACTIVE				
10/10	at San Diego				INACTIVE				
10/16	JACKSONVILLE	1	0	1	0.0/0	1/6	1	0	.0
10/23	at Cincinnati	2	0	2	0.0/0	0/0	2	0	0
10/31	BALTIMORE	0	0	0	0.0/0	0/0	0	0	D
11/6	at Green Bay	1	0	1	1.0/11	0/0	0	1	0
11/13	CLEVELAND	1	0	1	0.0/0	0/0	0	0	1
11/20	at Baltimore	3	0	3	0.0/0	0/0	D	0	0
11/28	at Indianapolis	2	1	3	0.0/0	0/0	0	0	0
12/4	CINCINNATI	D	0	0	0.0/0	0/0	2	0	0
12/11	CHICAGO	1	0	1	0.0/0	0/0	0	0	0
12/18	at Minnesota	2	0	5	0,0/0	0/0	1	0	0
12/24	at Cleveland	1	0	1	0.0/0	0/0	2	D	0
1/1	DETROIT	1	0	.1	0,0/0	0/0	1	0	0.1
SEASO	N TOTALS	15	1	15	1.0/11	1/0	9	1	1
POST	SEASON								
1/8	at Cincinnati	1	0	1	0.0/0	0/0	0	0	.0
1/15	at Indianapolis	2	0.	2	0.0/0	0/0	1	0	0
1/22	at Denver	1	0	1	0.0/0	D/D	0	0	0
2/5	SEATTLE	1	0	1	0.0/0	0/0	2	0	0
POSTS	EASON TOTALS	5	0	5	0.0/0	0/0	3	0	.0



BRYANT MCFADDEN

REGL	LAR SEASI	NC											
TACK	LES												
Year	Team		GP	G	S	Solo		Ast	Tot	SpT	Sacks	FF	FF
2005	Pittsburgh		12		1	15		1	16	3	1.0	1	1
NFL TO	tals CEPTIONS		12		1	15		1	16	3	1.0	1	1
Year	Team	No	Yds	Avg	LG	TD	PD						
2005	Pittsburgh	1	0	0.0	0	D	9						
NFL To	tals	1	0	0.0	0	0	9						
POST	SEASON												
TACK	LES												
Year	Team		GP	G	S	Solo		Ast	Tot	SpT	Sacks	FF	FF
2005	Pittsburgh		4	10	D	5		0	5	4	0.0	0	(
NFL TO	tals CEPTIONS		4		0	5		0	5	4	0.0	0	t
Year	Team	No	Yds	Avg	LG	TD	PD						
2005	Pittsburgh	0	0	0.0		0	3						
NFL To	tals	0	0	0.0	-	0	3						





Heath Miller

TIGHT END

HEIGHT 6-5 • WEIGHT 256 • COLLEGE Virginia • BIRTHDATE October 22, 1982
BIRTHPLACE Swords Creek, Va. • HOW ACQUIRED D1-'05 (#30) • NFL EXPERIENCE 2nd Year

PRO [16-15/4-4]: Became a huge part of the offense in his rookie year...gave the Steelers a receiving threat from the TE position, tying or setting multiple receiving records for tight ends...continued the Steelers' tradition of great blocking tight ends...selected in the first round (30th overall) of the 2005 NFL Draft...was the first tight end taken by the Steelers in the first round since Mark Bruener was selected in the first round (27th overall) of the 1995 NFL Draft...recipient of the 2005 "Joe Greene Great Performance Award", given annually to the top Steelers' rookie.

2005 [16-15/4-4]: Finished the season tied for third in the NFL among all rookies [non-kickers] in scoring with 36 points (six touchdowns) and was fourth among all NFL rookies in receptions (39)...his 39 catches were the most by a Steelers' TE since Eric Green caught 46 in during the 1994 season...finished second on the team with 39 receptions for 459 yards [11.8 avg.] and six touchdowns...caught a TD pass in four straight games, tying a team record for a TE...started 15-of-16 games as a rookie...caught six touchdowns in his first seven games, becoming only the third TE in NFL history to reach that feat (Green in 1990 and Ray-

mond Chester in 1970] ... earned AFC Offensive Player of the Week in Week 8 vs. Baltimore after recording his first career multiple touchdown game [2]...9/11 vs. Tennessee: Started in team's two-tight end set ... caught first career pass for a 3-yard touchdown...9/18 at Houston: Started in team's two-tight end set...did not catch a pass...9/25 vs. New England: Made his third-consecutive start in a two-tight end formation... had one reception for 13 yards...10/10 at San Diego: Caught a career-high four passes for 36 yards and a TD...scored on a 16-yard TD pass, his second of the season...his four receptions ranked second on the team behind Hines Ward... 10/16 vs. Jacksonville: Started at tight end for the fourth time in five games as the team opened in a two-tight end set...had the most productive day of his young career...led the team in three categories with four receptions for 72 yards and a long of 27...the 72 receiving yards sets a new career high...caught a 15-yard touchdown in which he bulled his way into the end zone...marked the first time since 1994 that a Steelers' tight end led the team outright in catches and yards in a game...10/23 at Cincinnati: Started his fifth game of the year and led the team for the second straight game with six receptions for 58

STAFF

PITTSBURGH Steelers

HEATH MILLER

yards (9.7 avg.) and scored one touchdown...had a long of 21 yards and become the first Steelers' tight end to lead the team in receptions in two consecutive games... 10/31 vs. Baltimore: Started his sixth game of the year...finished with three catches for 18 yards with two touchdowns, the first multi-touchdown game of his career...extended his streak of consecutive games with at least one touchdown to four, tying the Steelers' tight end record...marked his fifth and sixth touchdowns in his first seven games...the only other tight ends in NFL history to catch six TD passes in their first seven games in the league are Raymond Chester (Dakland Raiders, 1970) and Eric Green (Pittsburgh Steelers, 1990)...his touchdown catches covered four and eight yards...earned AFC Rookie of the Week honors...11/6 at Green Bay: Started as the team's only tight end...caught two passes for 11 yards (5.5 avg.) with a long of nine...also had a reception for the sixth straight game. 11/13 vs. Cleveland: Started at tight end for the fifth straight game and for the eighth time in nine games...was held without a catch for only the second time this season... 11/20 at Baltimore: Started at tight end and caught five passes for 37 yards (7.4) avg.] with a long of 19...11/28 at Indianapolis: Tied for the team lead with four receptions for 26 yards [6.5 avg.]...12/4 vs. Cincinnati; Started at tight end... caught three passes for 44 yards [14.7 avg.] with a long of 21...12/11 vs. Chicago: Started at TE for the ninth straight game...helped team amass 190 yards on 46 carries (4.1 avg.) and two touchdowns...12/18 at Minnesota: Started at TE for the 10th straight game... caught two passes for a team high 58 yards, including a game long of 50 to set up the Steelers' first field goal... his 50-yard reception was the longest by a Steelers' TE since Eric Green hauled in a 71-yard touchdown in 1993...12/24 at Cleveland: Started at tight end and caught one pass for 21 yards... 1/1 vs. Detroit: Started at TE...caught a team high three passes for 62 yards [20.7 avg.]...had a 43-yard reception, his second longest catch of the season... AFC Wild Card Game 1/8 at Cincinnati: Started at TE and caught two passes for 15 gards...AFC Divisional Game 1/15 at Indianapolis: Caught three passes for 61 yards (20.3 avg.), including a long of 36...caught a seven-yard touchdown pass, his first career postseason TD...AFC Championship Game 1/22 at Denver: Started at TE...caught two passes for 31 yards [15.5 avg.]...had a long reception of 24 gards...Super Bowl XL 2/5 vs. Seattle: Started at TE and helped team gain 181 rushing yards on 33 carries [5.5 avg.] and two TDs.

Was the first ACC player to win the Mackey Award as the nation's best tight end.,,also became the school's first major award winner since 1941...holds every receiving record for a tight end in school history and also established new conference career records for receptions, touchdown catches and yards gained by a tight end...closed out his career as the first two-time first-team All-ACC tight end in school history...started 39 consecutive games for the Cavaliers...scored at least once in each of his first five games at Virginia and his nine scoring grabs set a school season-record for tight ends...in 39 games as a Cavalier, caught 144 passes for 1,703 yards (11.8 avg) and 20 touchdowns...only Billy Mc-Mullen (210, 1999-2001) had more catches in a career for the Cavaliers...his 1,703 yards rank seventh on the school's career-record list and his 20 scoring grabs rank fourth, behind McMullen [24], Herman Moore [27, 1988-90] and Tyrone Davis [28, 1991-94). 2004: Winner of the Mackey Award, given to the nation's best tight end...first-team All-American selection by The NFL Draft Report, the American Football Coaches Association, the Walter Camp Football Foundation and Football Writers Association of America... first-team All-Atlantic Coast Conference choice...led the team for the second-straight year with 41 receptions for 541 yards (13.2 avg) and five touchdowns in 12 games...served as team captain...25 of his receptions came on scoring drives, 2003: All-American first-team selection by The NFL Draft Report, adding second-team honors from College Football News... first-team All-ACC pick...added first-team All-State honors from the Virginia Sports Information Directors Association and the Roanoke Times...set school and conference season records for tight ends with 70 receptions for 835 yards (11.9 avg) and also scored six times...overall, his 70 catches ranked second on the school's season record list behind Billy McMullen's 83 grabs in 2001. 2002: Second-team All-ACC choice... freshman All-American selection by Scripps/Football Writers Association of America, The Sporting News and College Football News...first-team All-State pick by the Virginia Sports Information Directors Association...honorable mention ECAC All-Star...started every game as a redshirt freshman, leading all ACC tight ends with nine touchdowns and 33 receptions, good for 327 yards (9.9 avg) ... also threw for a 20-yard score, 2001: Was redshirted ... was in uniform for the Richmond game...majored in sociology.



HEATH MILLER

Attended Honaker (Swords Creek, Va.) High School...was a quarterback and safety at Honaker High School, where he earned Associated Press Player of the Year honors as a senior and was a two-time AP All-State selection...selected Virginia High School Coaches Association Group A Offensive Player of the Year as a senior and was a two-time first-team Group A All-State selection...earned All-Southwest Virginia firstteam honors at quarterback and was a second-team All-State selection at defensive back, adding Region D Offensive Player of the Year accolades...passed for

over 1,500 yards and 19 touchdowns and rushed for 901 yards in 2000...as a junior, passed for 1,872 yards and 26 touchdowns, and rushed for 643 yards and 12 scores, leading Honaker to an 11-2 record that season...played first base on the Honaker baseball team and was a forward on the basketball team... earned Black Diamond District first-team honors, and was an All-Region and All-State selection in baseball...also earned All-District and All-Region honors in basketball...son of Earl and Denise Miller...Full Name: Earl Heath Miller.

Mill	er's 2005 Gam	e-by-C	Same St	atistics		
RECE	IVING					
Date	Opponent	No	Yds	Avg	Lg	TO
9/11	TENNESSEE	1	3	3.0	31	1
9/18	at Houston	0	0	0.0	-	0
9/25	NEW ENGLAND	1	13	13.0	13	0
10/10	at San Diego	4	36	9.0	16t	1
10/16	JACKSONVILLE	4	72	18.0	27	1
10/23	at Cincinnati	6	58	9.7	21	1
10/31	BALTIMORE	3	18	6.0	8t	5
11/6	at Green Bay	2	11	5.5	9	0
11/13	CLEVELAND	0	0	0.0	-	0
11/20	at Baltimore	5	37	7.4	19	0
11/28	at Indianapolis	4	- 26	6.5	9	0
12/4	CINCINNATI	3	44	14.7	21	0
12/11	CHICAGO	0	0	0.0	-	0
12/18	at Minnesota	2	58	29.0	50	0
12/24	CLEVELAND	1	21	21.0	21	0
1/1	DETROIT	3	62	20.7	43	0
SEASO	IN TOTALS	39	459	11.8	50	6
POST	SEASON					
1/8	at Cincinnati	2	15	7.5	9	-0
1/15	at Indianapolis	3	61	20.3	36	1
1/22	at Denver	2	31	15.5	24	0
2/5	SEATTLE	0	0	0.0	-	0
POSTS	EASON	7	107	15.3	36	1
_					-	-



Mille	er's Career	Stat	stics					
REGU	LAR SEAS	3N						
RECE	IVING							
Year	Team	GP	GS	No	Yds	Avg	Lg	TD
2005	Pittsburgh	16	15	39	459	11.8	50	6
NFL To	IFL Totals		15	39	459	11.8	50	6
POST	SEASON							
RECE	IVING			-				
Year	Team	GP	GS	No	Yds	Avg	Lg	TD
2005	Pittsburgh	4	4	7	107	15.3	36	1
NFL To	tals	4	4	7	107	15.3	36	1





Sean Morey (pronounced more-EE)

WIDE RECEIVER

HEIGHT 5-11 • WEIGHT 200 • COLLEGE Brown • BIRTHDATE February 26, 1976 BIRTHPLACE Marshfield, Mass. • HOW ACQUIRED FA-'04 (9/6/04) • NFL EXPERIENCE 5th Year

[49-0/11-0]: A highly regarded special teams player whom the Steelers acquired Sept. 6, 2004, as an unrestricted free agent from Philadelphia...was named Steelers' Special Team's Co-Captain in 2005...was the Eagles' 2003 Special Teams MVP.

2005 [15-0/4-0]: 9/11 vs. Tennessee: Saw action

on special teams...made one special teams tackle...9/18 at Houston: Saw action on special teams...injured his hamstring and did not make a tackle...9/25 vs. New England: Was inactive due to a hamstring injury...10/10 at San Diego: Played extensively on special teams... recorded two special teams tackles... 10/16 vs. Jacksonville: Saw action on special teams and had a

164

SEAN MOREY

team high-three solo special teams tackles...10/23 at Cincinnati: Saw action as a reserve wide receiver and on special teams...did not catch a pass...10/31 vs. Baltimore: Saw action on special teams but did not have a tackle recovered a fumble on a muffed punt snap...11/6 at Green Bay: Saw action on special teams and recorded a special teams tackle... 11/13 vs. Cleveland: Saw action on special teams and as a wide receiver in the fourth quarter...recorded two special teams tackles [one solo]...11/20 at Baltimore: Saw action on special teams and recorded two solo special teams tackles...11/28 at Indianapolis: Saw action on special teams...recorded one solo special teams tackle...12/4 vs. Cincinnati: Played on special teams... led the team with two solo special teams tackles ... 12/18 at Minnesota: Saw action on special teams...recorded one solo special teams tackle...12/24 at Cleveland: Played WR in the second half but did not catch a pass... recorded one special teams tackle 1/1 vs. Detroit: Played on special teams and recorded one solo special teams tackle...AFC Wild Card Game 1/8 at Cincinnati: Played on both special teams and at WR...saw action at receiver after Quincy Morgan injured his ankle and missed the remainder of the game,...was credited with one defensive tackle after Cincinnati had a bad snap on a FG attempt...had two special teams tackle...AFC Divisional Game 1/15 at Indianapolis: Played on special teams and recorded one solo tackle...AFC Championship Game 1/22 at Denver: Played on special teams and recorded one solo special teams tackle...Super Bowl XL 2/5 vs. Seattle: Saw action on special teams but did not record a tackle.

2004 [16-0/2-0]: 9/12 vs. Oakland: Made his presence felt in his Steelers' debut, tying [James Harrison) for team honors with three special teams tackles (two solo)...9/26 at Miami: Was credited with one solo special teams tackle...10/3 vs. Cincinnati: Finished with three special teams tackles-one solo-tuing Verron Haynes for team honors... 10/10 vs. Cleveland: Had one special teams tackle... 10/17 at Dallas: Recorded two special teams assists...11/14 at Cleveland: Led the team with two solo special teams tackles... 11/21 at Cincinnati: Led the team with four special teams tackles [two solo]...11/28 vs. Washington: Made his first career reception on a key third-down play...12/5 at Jacksonville: Had one special teams assist... 12/12 vs. N.Y. Jets: Registered one special teams assist...AFC Divisional Playoff Game 1/15 vs. N.Y. Jets: Was credited with one solo special teams tackle...AFC Championship Game 1/23 vs. New England: Finished with two special teams tackles (one solo).

2003 (16-0/2-0): Played in all 16 games with the Eagles in 2003 and was voted the team's Special Teams MVP...finished second on the team with 28 special teams tackles...was named to Dr. Z's (Sports Illustrated) All-Pro team as a special teams player... signed by the Eagles on Jan, 30 and was allocated to the Barcelona Dragons of the NFL Europe League...caught 32 passes for 394 yards and seven touchdowns and finished second in the league with a 26.3-yard kickoff-return average...11/2 at Atlanta: Recovered a fumble by KR Allen Rossum on the opening kickoff that set up a field goal.

(0-0): Attended training camp with the Eagles, but was released prior to the regular season.

[0-0/3-0]: Spent the regular season out of football before signing with the Eagles in the postseason [Jan. 8, 2002]...NFC Wild Card Game 1/12 vs. Tampa Bay: Made two special teams tackles...played defensive back with the Barcelona Dragons of the NFL Europe League in 2001...finished the season with 39 tackles, 1.5 sacks and one interception while helping Barcelona advance to the World Bowl.

(D-0): Spent part of the NFL season on the New England Patriots practice squad after being released by the Patriots following training camp (Aug. 27)...was signed to New England's practice squad in Oct. 18, but was released prior to the end of the regular season (Dec. 18)...played wide receiver with the Barcelona Dragons of the NFL Europe League...caught 37 passes for 415 yards and three touchdowns.

[1999] [2-0]: Was originally drafted by the New England Patriots in the seventh round [241st overall] of the 1999 NFL Draft...made the opening day roster...was deactivated for the season-opener before being released on Sept. 15...was re-signed to New England's practice squad in December and was added to the 53-man roster on Dec. 7...played the final two games of the season on special teams...12/26 vs. Buffalo: Made his NFL debut...1/2 vs. Baltimore: Also played in season-finale.

COLLEGE Finished his career at Brown with an Ivy League record 251 receptions for 3,850 yards and 40 touchdowns. 1997: Was voted Ivy League player of the year when he caught 74 passes for an Ivy League-record 1,434 yards and 15 touchdowns... earned degree with honors in organizational behavior and management.

PERSONAL Played wide receiver and defensive back at Marshfield (Mass.) High School...lettered in football, basketball and track... appeared in Sports Illustrated's "Faces in the Crowd" on Jan. 12, 1998...is one of four children (two brothers and a twin sister)...wife, Cara, formerly played defender for the Brampton Thunder of the Canadian National Women's Hockey League in Ontario after starring collegiately at Brown in ice hockey and field hockey...father, Dennis, was also a semi-pro football player with several teams, including the Brockton (Mass.) Pros...grandfather, Joe, and his great uncle, Dick, both have been inducted to the Bridgewater State Hall of Fame for basketball...lives in Dorset, Ontario...Full name; Sean Joseph Morey.



SEAN MOREY

	y's 2005 Gam	e ug	_						1 1-11-11		
			11,000	CEIVING					ISHING		
	Opponent	No	Yds	Avg	Lg	TD	Att	Yds	Avg	Lg	TI
	TENNESSEE at Houston	0	0	0.0	-	0	0	0	0.0	-	1
	NEW ENGLAND	0	0	0.0	LN	OACTIVE	0	0	0.0	_	13
	at San Diego	0	0	0.0		0	0	0	0.0		
	JACKSONVILLE	0	0	0.0	_	0	0	0	0.0	_	
	at Cincinnati	0	0	0.0	-	0	0	0	0.0		
	BALTIMORE	0	0	0.0	-	0	0	0	0.0	_	
	at Green Bay	0	0	0.0	_	0	0	0	0.0	=	
	CLEVELAND	0	0	0.0	4	0	0	0	0.0	_	
1/20	at Baltimore	0	0	0.0	-	0	0	0	0.0	-	
1/28	at Indianapolis	0	0	0.0	-	0	0	0	0.0	-	
12/4	CINCINNATI	0	0	0.0	-	0	0	0	0.0	-	
12/11	CHICAGO	0	0	0.0	-	0	0	0	0.0	_	
12/18	at Minnesota	0	0	0.0	-	0	0	0	0.0	-	
12/24	at Cleveland	0	0	0.0	-	0	0	0	0.0	-	
	DETROIT	0	0	0.0	-	0	0	0	0.0	-	
	TOTALS	0	0	0.0	-	0	0	0	0.0	-	
	EASON		_								
	at Cincinnati	0	0	0.0	-	0	0	0	0,0	-	
	at Indianapolis	0	0	0.0	-	0	0	0	0.0	hame	
	at Denver	0	0	0.0	-	0	0	0	0.0	-	
	SEATTLE	0	0	0.0	-	0	0	0	0.0	-	
-0313E/	ASON TOTALS	U	U	0.0	-	U	U	0	0.0	_=	
More	y's 2004 Gam	ne-by-	Game St	atistics							
			RE	CEIVING				RI	ISHING		
Date	Opponent	No	Yds	Avg	Lg	TD	Att	Yds	Avg	Lg	T
	OAKLAND	0	0	0.0	-6	0	0	0	0.0	-6	
	at Baltimore	0	0	0.0	-	0	0	0	0.0	-	
9/26	at Miami	0	0	0.0	(minute)	0	0	0	0.0	-	
10/3	CINCINNATI	0	0	0.0	-	0	0	0	0.0	-	
10/10	CLEVELAND	0	0	0.0	-	0	.0	0	0.0	-	
10/17	at Dallas	0	0	0.0	-	0	0	0	0.0	-	
10/31	NEW ENGLAND	0	0	0.0	-	0	0	0	0.0	-	
11/7	PHILADELPHIA	0	0	0.0	-	0	0	0	0.0	-	
111/14	at Cleveland	0	0	0.0	-	0	0	0	0.0	-	
	at Cincinnati	0	0	0.0	-	0	0	0	0.0	-	
	WASHINGTON	1	8	8.0	8	0	0	0	0.0	-	
	at Jacksonville	0	0	0.0	_	0	0	0	0.0	-	
	N.Y. JETS	0	0	0.0	-	0	0	0	0.0	-	
	at N.Y. Giants	0	0	0.0	-	0	.0	0	0.0	-	
	BALTIMORE	0	0	0.0	-	0	0	0	0.0	-	
	at Buffalo	0	0	0.0	-	0	0	0	0.0	_	
	TOTALS EASON	1	8	8.0	8	0	0	0	0.0	_	
	N.Y. JETS	0	0	0.0		0	0	0	0.0	_	-
	NEW ENGLAND	0	0	0.0		0	0	0	0.0		
	ASON TOTALS	0	0	0.0		0	0	0	0.0	=	
10.00	A. A. A. A. Mariane								0.0		
More	y's 2003 Gam	ie-by-	Same St	atistics							
			RE	CEIVING				RU	SHING		
Date	Opponent	No	Yds	Avg	Lg	TD	Att	Yds	Avg	Lg	T
9/8	TAMPA BAY	0	0	0.0	_	0	0	0	0.0	_	
	NEW ENGLAND	0	0	0.0	-	0	0	0	0.0	-	
	at Buffalo	0	0	0.0	-	0	0	0	0.0	-	
	WASHINGTON	0	0	0.0	-	0	0	0	0.0	-	
	at Dallas	0	0	0.0	-	0	0	0	0.0	-	
	at N.Y. Giants	0	0	0.0	-	0	0	0	0.0	-	
	N.Y. JETS	0	0	0.0	-	0	.0	0	0.0	-	
	at Atlanta	0	0	0.0	-	0	0	0	0.0	-	
	at Green Bay	0	0	0.0	-	0	0	0	0.0	-	
	N.Y. GIANTS	0	0	0.0	-	0	0	0	0.0	-	
	NEW ORLEANS	0	0	0.0	-	0	0	0	0.0	-	
	at Carolina	0	0	0.0	_	0	0	0	0.0	-	
	DALLAS	0	0	0.0	-	0	0	0	0.0	-	

SEAN MOREY

MOR	ey's 2003 Gam	e-nñ-	2007	_	onunt	leuj			110000	-	
				EIVING	7.7	70			SHING	195	**
Date	Opponent at Miami	No O	Yds	Avg 0.0	Lg	TD O	Att	Yds	Avg 0.0	Lg	TE
	SAN FRANCISCO	0	0	0.0		0	0	0	0.0		0
	at Washington	0	0	0.0	-	0	0	0	0.0	-	(
	N TOTALS	0	0	0.0	_	0	0	0	0.0	-	(
	SEASON										
1/11	GREEN BAY	0	0	0.0	-	0	0	0	0.0	-	- 0
1/18	CAROLINA	0	0	0.0	-	0	0	0	0.0	-	0
POSTS	EASON TOTALS	0	0	0.0	-	0	0	0	0.0	-	
Mor	ey's 2001 Gam	e-by-	Game Sta	tistics					-	7-	-
			REC	EIVING				RU	SHING		
Date	Opponent	No	Yds	Avg	Lg	TD	Att	Yds	Avg	Lg	TO
9/9	ST. LOUIS		-	1.0		4		12	1.0	- 5	-
9/23	at Seattle			19	*	-	-	9.	9.	9.	
9/30	DALLAS		-	-	*	-	4	15		- 5	
10/7	ARIZONA			4	-			10		15	
	at N.Y. Giants				0		-	-	-		
	OAKLAND				^	1.4.	7	-			
11/4	at Arizona		-		*		4	-	-		
	MINNESOTA		-				-	1.0			
	at Dallas WASHINGTON			-							
	at Kansas City										
12/9	SAN DIEGO			j)							
	at Washington						-				
	at San Francisco			- 19	0						
	N.Y. GIANTS										
1/6	at Tampa Bay										
	N TOTALS									-	
	SEASON										
1/12	TAMPA BAY	0	0	0.0	_	0	0	0	0.0	-	0
1/19	at Chicago	0	0	0.0	-	0	0	0	0.0	-	0
1/27	at St. Louis	0	0	0.0	-	0	0	0	0.0	-	(
POSTS	EASON TOTALS	0	0	0.0	-	0	0	0	0.0	-	0
Mor	<mark>ey's 1999</mark> Gam	e-by-	Game Sta	tistics							
				CEIVING				RU	ISHING		,,,,,
Date 9/12	Opponent	No	Yds	Avg	Lg	TD	Att	Yds	Avg	Lg	TE
9/19	at N.Y. Jets INDIANAPOLIS	-	-		-						
9/26	N.Y. GIANTS	- 1									
10/3	at Cleveland										
	at Kansas City				-						
	MIAMI		-		-	1					
	DENVER	+	+	+				-	-	-	
	at Arizona	2	2	*	-	-	10		-		
11/15	N.Y. JETS	-	-	*				- 1		0.1	
11/21	at Miami			*.	+	-					
11/28	at Buffalo	A.	+	*	-	-		-		-	
12/5	DALLAS		-					19	100		
	at Indianapolis	•				**	-	41			
	at Philadelphia			- 2	à		3				
	BUFFALO	0	0	0.0	-	0	0	0	0.0	_	(
1/2	BALTIMORE	0	0	0.0		0	0	0	0.0	-	(
	N TOTALS	0	0	0.0	-	0	0	0	0.0	-	(
	ey's Career Sta	tistic	5								
Mor			DEC	SELVING				DI	ICHING		
Mor	ILAR SEASON		REL	CEIVING	2	TO	Att	Yds	ISHING Avg	Lg	TE
Mor		Ec.		e Ave	10						
Mor REGL Year	Team GP	GS	No Yd		Lg					rg	
Mor REGL Year 1999	Team GP New England 2	0	No Yd	0.0	Lg	0	0	0	0.0	-	
Mor REGI Year 1999 2001	Team GP New England 2 New England 0	0	No Yd O O	0.0		0	0	0	0.0	- 8	(
Mor REGL Year 1999	Team GP New England 2	0	No Yd O O	0.0		0	0	0	0.0	-	

DUCUNE



SEAN MOREY

Moreu's Career Statistics (Continued)

REGI	LAR SEAS	ON											
				- 3	RECEI	VING				RU	SHING		
Year	Team	GP	GS	No	Yds	Avg	Lg	TD	Att	Yds	Avg	Lg	TD
NFL To	tals	49	0	1	8	8.0	8	0	0	0	0.0	_	0
Steele	rs Totals	31	0	.1	8	8.0	0	0	0	0	0.0	-	0
					CICKO	FF RET	URN			PU	NT RETUR	N	
Year	Team		No	Yds		Avg	Lg	TD	No	Yds	Avg	Lg	TD
1999	New Engla	nd	0	0		0.0	-	0	0	0	0.0	-	0
2003	Philadelph	ia	7	93	1	3.3	24	0	0	0	0,0	-	0
2004	Pittsburgh		0	0		0.0	-	0	0	0	0.0	-	0
2005	Pittsburgh		D	0		0.0	-	0	0	0	0.0	(100)	0
NFL To	tals		7	93	1	3,3	24	0	0	0	0.0	-	0
Steele	rs Totals		0	0		0.0	_	0	0	0	0.0	-	0

DECEMBE

Special Teams tackles (66): 28 in 2003, 21 in '04, 17 in '05.

POSTSEASON

					MECEL	AIMR				L.C	DHING		
Year	Team	GP	GS	No	Yds	Avg	Lg	TD	Att	Yds	Avg	Lg	TD
2001	Philadelphia	3	0	0	0	0.0	-	0	0.	0	0,0		0
2003	Philadelphia	2	0	0	0	0.0	-	0	0	0	0.0		0
2004	Pittsburgh	2	0	0	0	0.0	-	0	0	0	0.0		0
2005	Pittsburgh	4	0	0	0	0.0	-	D	0	D	0.0	-	0
NFL To	tals	11	0	.0	0	0.0	-	0	0	0	0.0	-	0
Steele	rs Totals	6	0	0	0	0.0	-	0	0	0	0.0	-	0
Specia	I Teams tackle	es [1	1):21	2003	3 in '04	, 4 in '05							





Quincy Morgan

WIDE RECEIVER

HEIGHT 6-1 • WEIGHT 215 • COLLEGE Kansas State • BIRTHDATE September 23, 1977 BIRTHPLACE Dallas, Texas • HOW ACQUIRED UFA (8/6/05 from Dallas) • NFL EXPERIENCE 6th Year

[79-53/2-1]: Acquired by the Steelers as a free agent on Aug. 6, 2005, after spending the 2004 season with Dallas...began his career and played his first three years in Cleveland...drafted by the Browns in the second round [33rd overall] of the 2001 NFL Draft...traded to Dallas for wide receiver Antonio Bryant on Oct. 19, 2004, has excelled as a kick returner for Pittsburgh.

2005 [16-0/1-0]: Saw action in all 16 regular season games...finished with nine receptions for 150 yards with two touchdowns...also had 23 kick returns for 583 uards [25.3 avg.], which ranked fifth in the AFC and eighth in the NFL...played in the AFC Wild Card Game at Cincinnati, but suffered an injury to his right ankle and would not return...placed on reserve/injured list following the game and missed the final three postseason games...9/11 vs. Tennessee: Saw action as a reserve...did not catch a pass...9/18 at Houston: Played on special teams but did not catch a pass or return a kick...9/25 vs. New England: Had one catch for nine yards...drew a critical pass interference call, which

led to a game-tying touchdown with 1:21 left...10/10 at San Diego: Saw action as a reserve and on special teams...returned one kickoff 37 yards...did not catch a pass...10/16 vs. Jacksonville: Saw a lot of action at wide receiver,...had two receptions for 33 yards [16.5] avg.) and a long of 26...saw action as a kick returner... returned his only kick 74 yards to the Jacksonville 26yard line at the start of overtime... 10/23 at Cincinnati: Saw action as a reserve wide receiver and kick returner...returned two kicks for 31 yards (15.5 avg.) and a long of 19...10/31 vs. Baltimore: Saw action at wide receiver and as the kick returner...finished with two catches for 35 yards, both personal-bests in his time at Pittsburgh...also returned one kickoff for 59 yards, marking the second kickoff return of the season that he returned for over 50 yards...11/6 at Green Bay: Returned three kickoffs for 59 yards [19.7 avg.] and a long of 22...11/13 vs. Cleveland: Played wide receiver ... returned one kickoff for 15 yards... 11/20 at Baltimore: Saw action at wide receiver and returned one kickoff for 16 yards...11/28 at Indianapolis: Caught one pass for

QUINCY MORGAN

seven yards...returned two kickoffs for 48 yards, including a 30-yard return... 12/4 vs. Cincinnati: Caught one pass for a 25-yard touchdown, his first as a Steeler...returned three kickoffs for 84 yards [28.0 avg.] and a long of 34...12/11 vs. Chicago: Caught one pass for 10 uards...returned two kickoffs for 38 yards with a long of 19...12/18 at Minnesota: Saw action at wide receiver but did not catch a pass...returned two kickoffs for 40 yards with a long of 23...12/24 at Cleveland: His only catch went for a 31-yard touchdown in the fourth quarter, returned one kickoff for 22 yards... 1/1 vs. Detroit: Saw action at wide receiver and on special teams...did not catch a pass...returned three kickoffs for 60 yards [20.0 avg.]...AFC Wild Card Game 1/8 at Cincinnati: Saw action at receiver and on special teams...returned two kickoffs for 40 yards, injured right ankle while returning a kickoff and missed the remainder of the game...placed on Reserve/Injured list on 1/10/06.

2004 (15-12): Acquired by Dallas in a trade with the Cleveland Browns for wide receiver Antonio Bryant on Oct. 19...prior to Dallas, had nine catches for 144 yards and three touchdowns...between Cleveland and Dallas, started 12 of the 15 games he played and caught 31 passes for 404 yards [22 for 260 in Dallas]...9/12 vs. Baltimore: Caught a 46-yard touchdown pass that broke a third quarter tie and proved to be the game winner in the 20-3 Cleveland victory...9/19 at Dallas: Had one of the Browns eight receptions for a gain of 11 yards...9/26 at N.Y. Giants: Caught three passes for 44 yards, including a three-yard scoring pass in the fourth quarter... 10/3 vs. Washington: Posted two receptions for 18 yards... 10/10 at Pittsburgh: Had one catch for 15 yards...10/17 vs. Cincinnati: Caught his second touchdown pass of the year (a 10-yarder) in the second guarter in his last game with the Browns before being traded to Dallas... 10/24 at Green Bay: In his debut as a Cowboy, caught four passes for a season-high 76 yards, including the longest reception of the season for Dallas (53-yards from Vinny Testaverde in the first quarter)... left the game late in the fourth quarter with a right hamstring strain... 10/31 vs. Detroit: Missed the game due to a hamstring injury... 11/7 at Cincinnati: Missed the game due to a hamstring injury... 11/15 vs. Philadelphia: Returned from hamstring injury and finished with one catch for 21 yards...11/21 at Baltimore: Caught a team-high four passes for 42 yards... 11/25 vs. Chicago: Finished with two receptions for 22 yards...12/6 at Seattle: Caught two passes for 19 yards, including a 13-yarder on third-and-one on the game-winning touchdown drive...12/12 vs. New Orleans: Had three catches for 26 yards and a rushing attempt for a careerlong 24 yards...12/19 at Philadelphia: Totaled two catches for 19 yards... 1/2 at N.Y. Giants: Had three catches for 28 yards.

[16-15]: Started 15-of-16 games and finished fifth on the Browns in receptions (38), third in receiving yards (516) and second in receiving touchdowns (three), of his 38 receptions, 22 went for first downs and five were for 20 yards-or-more...9/14 at Baltimore: Totaled two catches for 18 yards...9/21 at San Francisco: Caught two passes for 24 yards... 9/28 vs. Cincinnati: Totaled 92 receiving yards on three catches (30.7 avg.), including a 71-yard touchdown grab on the Browns' second play from scrimmage...also made a 14-yard catch on third-and-eight, setting up Cleveland at the Bengals one-yard line...10/5 at Pittsburgh: Caught four passes for 51 yards, including a 32-yarder, with two of his catches setting up Cleveland touchdowns... 10/12 at Oakland: Recorded three receptions for 14 yards, including the 100th catch of his career on a 10-yard grab in the second quarter... 10/19 vs. San Diego: Posted three receptions for 22 yards... 11/9 at Kansas City: Had two catches for 25 yards...11/16 vs. Arizona: Exploded for a season-high 116 yards on a season-high five catches (23.2 avg.), including a 68-yard touchdown catch...both he and Andre Davis eclipsed the 100-yard mark against the Cardinals, marking the first time a Browns receiving duo had surpassed 100 yards in the same game since Ozzie Newsome and Ricky Feacher pulled off the feat at Pittsburgh on Jan. 2, 1983. also returned a kickoff 47 yards. 11/30 at Seattle: Caught three passes for 30 yards. 12/8 vs. St. Louis: Had a team-high four receptions for 64 yards and a 28-yard touchdown.

2002 [16-16/1-1]: Led the team in receiving yards (964, career high) and touchdown receptions (seven, career high) while finishing third in receptions [56, career high)...established himself as a playmaker for Cleveland, posting 17 plays of 20 yards or more, including nine plays of 30 yards or more...his 17.2 yards-percatch average ranked second in the NFL and was the highest average by a Browns receiver since Derrick Alexander posted a 17.3 average in 1994...9/8 vs. Kansas City: Opened the season by catching a career-high nine passes for a career-high 151 yards and a career-high two touchdowns, his two scoring grabs against the Chiefs went for 33 and 44 yards... 9/15 vs. Cincinnati: Caught two passes for 42 yards...9/22 at Tennessee: Posted five receptions for 40 yards... 10/6 vs. Baltimore: Hauled in five passes for 68 yards... 10/20 vs. Houston: Caught a team-high seven passes for 81 yards, including a 25-yard touchdown catch... 10/27 at N.Y. Jets: Totaled four catches for 40 yards...11/3 vs. Pittsburgh: Caught a team-best four passes for 98 yards, including a 31-yard, fourth quarter touchdown and a 63-yard second quarter grab...11/17 at Cincinnati: Totaled 81 yards on five receptions, including a 26-yarder...11/24 at New Orleans: Had two catches

QUINCY MORGAN

for 57 yards...12/8 at Jacksonville: Finished with three catches for 118 yards and two touchdowns...his two scoring grabs came on a 60-yard strike in the third quarter and a game-winning 50-yard "Hail Mary" catch on the final play of the game...12/15 vs. Indianapolis: Tallied three receptions for 90 yards, including a 78-yard touchdown strike on the first play from scrimmage...12/22 at Baltimore: Recorded three receptions for 50 yards....12/29 vs. Atlanta: Had two catches for 32 yards...AFC Wild Card Game 1/5 at Pittsburgh: Caught two passes for 30 yards in his playoff debut.

2001 [16-10]: Started 10-of-16 games as a rookie and finished third on the team with 30 receptions and second with 432 receiving yards [14.4 avg.] while adding two scoring grabs...also returned seven kickoffs for 175 yards (25.0 average), including a 51-yarder...9/9 vs. Seattle: Opened his career with three catches for 46 yards...9/23 vs. Detroit: Had two catches for 38 yards and his first career scoring catch [a 34-yarder]...9/30 at Jacksonville: Tallied two receptions for 32 yards... 10/7 vs. San Diego: Had two catches for 26 yards...10/21 vs. Baltimore: Had a 36-yard touchdown grab...11/4 at Chicago: Posted a 28-yard catch...11/11 vs. Pittsburgh: Totaled three receptions for 28 yards...11/18 at Baltimore: Returned two kickoffs for 71 yards, including a 51-yarder... 11/25 vs. Cincinnati: Caught a season-high five passes for 40 yards...12/2 vs. Tennessee: Had three catches for 43 yards...12/30 at Tennessee: Only reception was a career-long 78-yard grab... 1/6 at Pittsburgh: Closed the season with a 23-yard rush.

COLLEGE Managed to write his name all over the Kansas State record book despite playing only two seasons with the Wildcats...left KSU as one of only seven players in school history to catch over 100 passes and one of only four to gain

over 2,000 receiving yards in a career - including being the only person to eclipse the 1,000-yard mark in a season twice...his 106 career catches ranked sixth on the school's career receiving list...his 2,173 receiving yards ranked third in school annals, while his 20.5 yard-per-catch average was the best in school history... was second in school history with eight 100-yard performances and second in career touchdown catches [23]. 2000: As a senior, earned All-America honors from The Sporting News and was a unanimous All-Big 12 selection after hauling in 64 passes for 1,166 yards (18.2 avg.) and 14 touchdowns...his receiving yardage and touchdown catches both established new singleseason school records while his 64 catches ranked fifth all-time...finished the season averaging 102.8 allpurpose yards-per-game. 1999: Closed out his junior campaign with 42 catches for 1,007 yards and nine touchdowns to earn All-Big 12 honors...his 24.0 yardper-catch average set a school single-season record, shattering the old mark of 21.1 yards-per-catch. 1998: Was redshirted...enrolled in Kansas City, Kan., Community College during the spring of 1998, where he ran track...before transferring to Kansas State, he was one of the top four JUCO wide receivers in the country playing for Blinn Community College in Brenham, Texas... caught 38 passes for 645 yards and eight touchdowns in his final season at Blinn after earning honorable mention All-America honors as a freshman while helping Blinn to the Junior College National Championship... social science major.

PERSONAL Was an all-conference, all-state, All-America and team MVP as a senior receiver at South Garland, Texas...earned all-state honors from the *Dollas Morning News*, as a junior...son of Jacqueline Morgan and Kevin Henry...Full name: Quincy D. Morgan.

			RE	CEIVING				RL	SHING		
Date	Opponent	No	Yds	Avg	Lg	TD	Att	Yds	Avg	Lg	TD
9/11	TENNESSEE	0	0	0.0	-	0	0	0	0.0		0
9/18	at Houston	0	0	0.0	5-0	0	0	0	0.0	-	0
9/25	NEW ENGLAND	1	9	9.0	9	0	0	0	0.0	-	0
10/10	at San Diego	0	0	0.0	-	0	0	0	0.0	_	0
10/16	JACKSONVILLE	.2	33	16.5	26	0	0	0	0.0	_	0
10/23	at Cincinnati	0	0	0.0	-	0	0	0	0.0	-	0
10/31	BALTIMORE	2	35	17.5	23	0	0	0	0.0	-	0
11/6	at Green Bay	0	0	0.0	-	0	0	0	0.0	-	0
11/13	CLEVELAND	0	0	0.0	-	0	0	0.	0.0	-	0
11/20	at Baltimore	0	0	0.0	-	a	0	0	0.0	=	0
11/28	at Indianapolis	1	7	7.0	7	0	0	0	0.0	-	0
12/4	CINCINNATI	1	25	25.0	25t	1	0	0	0.0	-	0
12/11	CHICAGO	1	10	10.0	10	0	0	0	0.0	=	0
12/18	at Minnesota	0	0	0.0		0	0	0	0.0	_	0
12/24	at Cleveland	1	31	31.0	31t	1	0	.0	0.0	-	0
1/1	DETROIT	0	0	0.0	2-	0	0	0	0.0	-	0
SEASO	N TOTALS	9	150	16.7	311	2	0	0	0.0	-	0

QUINCY MORGAN

PITTSBURGH Steelers

			Parkett	314-16-64	(Conti	nueaj					
Date	Opponent	No	Yds	CEIVING Avg	Lg	TD	Att	Yds	JSHING Avg	Lg	TI
1/8	SEASON at Cincinnati	0	0	0.0	_	0	0	0	0.0	-	1
1/15	at Indianapolis				RE	SERVE/INJURED		0			
1/22	at Denver				RE	SERVE/INJURED					
2/5	SEATTLE				RE	SERVE/INJURED					
POSTS	EASON TOTALS	0	0	0.0	-	0	0	0	0.0	-	(
Date	Onnonne	No	CKOFF R Yds		10	TD	Att	Yds	NT RETUR		TO
3/11	Opponent	0	0	Avg 0.0	Lg	0	0	0	Avg 0.0	Lg	10
9/18	at Houston	0	0	0.0	-	0	0	0	0.0	_	
9/25	NEW ENGLAND	0	0	0.0	-	0	0	0	0.0	-	
10/10	at San Diego	1	37	37.0	37	0	0	0	0.0	-	1
10/16	JACKSONVILLE	1	74	74.0	74	0	0	0	0.0	-	(
	at Cincinnati	2	31	15.5	19	0	D	0	0.0	-	(
10/31		1	59	59.0	59	0	0	0	0.0	-	0
11/6	at Green Bay	3	59	19.7	55	0	0	0	0.0	=	0
	CLEVELAND	1	15	15.0	15	0	0	0	0.0	=	(
11/28	at Baltimore at Indianapolis	1 2	16 48	16.0	16	0	0	0	0.0	=	0
12/4	CINCINNATI	3	84	28.0	34	0	0	0	0.0		0
	CHICAGO	2	38	19.0	19	0	0	0	0.0		0
	at Minnesota	2	40	20.0	23	0	0	0	0.0		
	at Cleveland	1	22	22.0	22	0	0	0	0.0	_	C
1/1	DETROIT	3	60	20.0	27	0	0	0	0.0	_	0
SEASO	N TOTALS	23	583	25.3	74	0	0	0	0.0	-	. 0
	SEASON										
1/8	at Cincinnati	2	40	20.0	20	0	0	0	0.0	_	
1/15	at Indianapolis					SERVE/INJURED					
1/22	at Denver					SERVE/INJURED					
2/5	SEATTLE EASON TOTALS	2	40	20.0	20	O O					
		-	-	_	20	0	0	0	0.0		0
Mor	gan's 2004 Ga	me-by	-Game S	tatistics							
			RE	CEIVING				200.0	telline.		
	0	200		CELLING				RU	JSHING		
Date	Opponent	No	Yds	Avg	Lg	TD	Att	Yds	Avg	Lg	TE
9/12	BALTIOMRE	1	46	Avg 46.0	46t	1	0	Yds 0	Avg 0,0	Lg	TO
9/12 9/19	BALTIOMRE at Dallas	1	46 11	Avg 46.0 11.0	46t	1 0	0	Yds 0 0	0,0 0.0	Lg	0
9/12 9/19 9/26	BALTIOMRE at Dallas at N.Y. Giants	1 1 3	45 11 44	Avg 46.0 11.0 14.7	46t 11 29	1 0 1	0 0 0	Yds 0 0	0,0 0,0 0,0	Lg — —	0
9/12 9/19 9/26 10/3	BALTIOMRE at Dallas at N.Y. Giants WASHINGTON	1 1 3 2	45 11 44 18	Avg 46.0 11.0 14.7 9.0	46t 11 29 14	1 0 1 0	0 0 0	Yds 0 0 0	0.0 0.0 0.0 0.0	Lg —	0
9/12 9/19 9/26 10/3 10/10	BALTIOMRE at Dallas at N.Y. Giants WASHINGTON at Pittsburgh	1 1 3 2 1	45 11 44 18 15	Avg 46.0 11.0 14.7 9.0 15.0	46t 11 29 14 15	1 0 1 0	0 0 0 0	Yds 0 0 0 0	Avg 0.0 0.0 0.0 0.0 0.0	Lg	0
9/12 9/19 9/26 10/3 10/10	BALTIOMRE at Dallas at N.Y. Giants WASHINGTON	1 1 3 2	46 11 44 18 15	Avg 46.0 11.0 14.7 9.0 15.0 10.0	46t 11 29 14 15	1 0 1 0 0	0 0 0 0 0	Yds 0 0 0	0.0 0.0 0.0 0.0	Lg	0
9/12 9/19 9/26 10/3 10/10 10/17	BALTIOMRE at Dallas at N.Y. Giants WASHINGTON at Pittsburgh CINCINNATI	1 1 3 2 1	46 11 44 18 15 10	Avg 46.0 11.0 14.7 9.0 15.0 10.0	46t 11 29 14 15 10t 4 CLEV	1 0 1 0 0 1 ELAND TO DALLAS	0 0 0 0 0 0 0	Yds 0 0 0 0 0	Avg 0,0 0.0 0.0 0,0 0,0 0,0	Lg	000000000000000000000000000000000000000
9/12 9/19 9/26 10/3 10/10 10/17	BALTIOMRE at Dallas at N.Y. Giants WASHINGTON at Pittsburgh	1 1 3 2 1	46 11 44 18 15	Avg 46.0 11.0 14.7 9.0 15.0 10.0	46t 11 29 14 15 10t 4 CLEV 53	1 0 1 0 0	0 0 0 0 0	Yds 0 0 0 0	Avg 0.0 0.0 0.0 0.0 0.0	Lg	0
9/12 9/19 9/26 10/3 10/10 10/17	BALTIOMRE at Dallas at N.Y. Giants WASHINGTON at Pittsburgh CINCINNATI at Green Bay	1 1 3 2 1	46 11 44 18 15 10	Avg 46.0 11.0 14.7 9.0 15.0 10.0	46t 11 29 14 15 10t 4 CLEV 53	1 0 1 0 0 1 ELAND TO DALLAS	0 0 0 0 0 0 0	Yds 0 0 0 0 0	Avg 0,0 0.0 0.0 0,0 0,0 0,0	Lg	000000000000000000000000000000000000000
9/12 9/19 9/26 10/3 10/10 10/17 10/24 10/31 11/7	BALTIOMRE at Dallas at N.Y. Giants WASHINGTON at Pittsburgh CINCINNATI at Green Bay DETROIT	1 1 3 2 1	46 11 44 18 15 10	Avg 46.0 11.0 14.7 9.0 15.0 10.0	46t 11 29 14 15 10t 4 CLEV 53	1 0 1 0 0 1 0 1 ELAND TO DALLAS 0 D NOT PLAY	0 0 0 0 0 0 0	Yds 0 0 0 0 0	Avg 0,0 0.0 0.0 0,0 0,0 0,0	Lg	000000000000000000000000000000000000000
9/12 9/19 9/26 10/3 10/10 10/17 10/24 10/31 11/7 11/15	BALTIOMRE at Dallas at N.Y. Giants WASHINGTON at Pittsburgh CINCINNATI at Green Bay DETROIT at Cincinnati	1 1 3 2 1 1 4	46 11 44 18 15 10 TR/	Avg 46.0 11.0 14.7 9.0 15.0 10.0 DED FRO 19.0	46t 11 29 14 15 10t 4 CLEV 53	1 0 1 0 0 0 1 1 0 0 0 0 1 1 0 0 0 0 1 0	0 0 0 0 0 0 0 0 0 0	Yds	Avg 0.0 0.0 0.0 0.0 0.0 0.0 0.0	TITILITY	
9/12 9/19 9/26 10/3 10/10 10/17 10/24 10/31 11/7 11/15 11/21	BALTIOMRE at Dallas at N.Y. Giants WASHINGTON at Pittsburgh CINCINNATI at Green Bay DETROIT at Cincinnati PHILADELPHIA at Battimore CHICAGO	1 1 3 2 1 1 4	46 11 44 18 15 10 TR/ 76	Avg 46.0 11.0 14.7 9.0 15.0 10.0 0 E D FR 01 19.0 21.0 10.5 11.0	46t 11 29 14 15 10t 4 CLEV 53 01 21 11	1 0 1 0 0 1 1 ELAND TO DALLAS 0 D NOT PLAY 0 NOT PLAY 0 0	0 0 0 0 0 0 0 0 0 0 0 0 0 0 0 0 0	Yds 0 0 0 0 0 0 0 0 0 0 0 0 0 0 0 0 0 0 0	Avg 0.0 0.0 0.0 0.0 0.0 0.0 0.0 0.0	TITILITY	
9/12 9/19 9/26 10/3 10/10 10/17 10/24 10/31 11/7 11/15 11/21 11/25 12/6	BALTIOMRE at Dallas at N.Y. Giants WASHINGTON at Pittsburgh CINCINNATI at Green Bay DETROIT at Cincinnati PHILADELPHIA at Baltimore CHICAGO at Seattle	1 1 3 2 1 1 4	46 11 44 18 15 10 TR/ 76	Avg 46.0 11.0 14.7 9.0 15.0 10.0 0ED FR01 19.0 21.0 10.5 11.0 9.5	46t 11 29 14 15 10t 4 CLEV 53 01 21 11 12	1 0 1 0 0 1 1 ELAND TO DALLAS 0 D NOT PLAY 0 0 0 0	0 0 0 0 0 0 0 0 0 0 0 0 0 0 0 0 0 0 0	Yds 0 0 0 0 0 0 0 0 0 0 0 0 0 0 0 0 0 0 0	Avg 0.0 0.0 0.0 0.0 0.0 0.0 0.0 0.	1111111	
9/12 9/19 9/26 10/3 10/10 10/17 10/24 10/31 11/7 11/15 11/21 11/25 12/6	BALTIOMRE at Dallas at N.Y. Giants WASHINGTON at Pittsburgh CINCINNATI at Green Bay DETROIT at Cincinnati PHILADELPHIA at Baltimore CHICAGO at Seattle NEW ORLEANS	1 1 3 2 1 1 4	46 11 44 18 15 10 TR/ 76	Avg 46.0 11.0 14.7 9.0 15.0 10.0 DED FRO) 19.0 21.0 10.5 11.0 9.5 8.7	46t 11 29 14 15 10t CLEV 53 01 21 11 12 13 12	1 0 1 0 0 1 1 ELAND TO DALLAS 0 D NOT PLAY 0 D O O	0 0 0 0 0 0 0 0 0 0 0 0 0 0 0 0 0 0 0	Yds 0 0 0 0 0 0 0 0 0 0 0 0 0 0 0 0 0 0 0	Avg 0.0 0.0 0.0 0.0 0.0 0.0 0.0 0.0 0.0 0.	-1 - 24	
9/12 9/19 9/26 10/3 10/10 10/17 10/24 10/31 11/7 11/15 11/21 11/25 12/16 12/12	BALTIOMRE at Dallas at N.Y. Giants WASHINGTON at Pittsburgh CINCINNATI at Green Bay DETROIT at Cincinnati PHILADELPHIA at Baltimore CHICAGO at Seattle NEW ORLEANS at Philadelphia	1 1 3 2 1 1 4 4 2 2 3 2	46 11 44 18 15 10 TR/ 76 21 42 22 19 26 19	Avg 45.0 11.0 14.7 9.0 15.0 10.0 DED FR01 19.0 21.0 10.5 11.0 9.5 8.7 9.5	46t 11 29 14 15 10t CLEV 53 01 21 11 12 13 12 13	1 0 1 0 0 0 1 1 1 1 1 1 1 1 1 1 1 1 1 1	0 0 0 0 0 0 0 0 0 0 0 0 0 0 0 0 0 0 0	Yds 0 0 0 0 0 0 0 0 0 0 0 0 0 0 0 0 0 0 0	Avg 0.0 0.0 0.0 0.0 0.0 0.0 0.0 0.0 0.0 0.	1111111	
9/12 9/19 9/26 10/3 10/10 10/17 10/24 10/31 11/7 11/15 11/21 11/25 12/16 12/12 12/19	BALTIOMRE at Dallas at N.Y. Giants WASHINGTON at Pittsburgh CINCINNATI at Green Bay DETROIT at Cincinnati PHILADELPHIA at Baltimore CHICAGO at Seattle NEW ORLEANS at Philadelphia WASHINGTON	1 1 3 2 1 1 4 4 2 2 3 2 1	46 11 44 18 15 10 TR/ 76 21 42 22 19 26 19 7	Avg 45.0 11.0 14.7 9.0 15.0 10.0 0 ED FR01 19.0 21.0 10.5 11.0 9.5 8.7 9.5 7.0	46t 11 29 14 15 10t 10t 10t 12 11 11 12 13 12 13 7	1 0 1 0 0 1 1 1 ELAND TO DALLAS 0 D NOT PLAY 0 0 0 0 0 0	0 0 0 0 0 0 0 0 0 0 0 0 0 0 0 0 0 0 0	Yds 0 0 0 0 0 0 0 0 0 0 0 0 0 0 0 0 0 0 0	Avg 0.0 0.0 0.0 0.0 0.0 0.0 0.0 0.0 0.0 0.	-1 - 24	
99/12 99/19 99/26 10/3 10/10 10/10 10/17 10/24 110/24 111/25 111/21 111/25 112/12 112/19 112/26	BALTIOMRE at Dallas at N.Y. Giants WASHINGTON at Pittsburgh CINCINNATI at Green Bay DETROIT at Cincinnati PHILADELPHIA at Baltimore CHICAGO at Seattle NEW ORLEANS at Philadelphia WASHINGTON at N.Y. Giants	1 1 3 2 1 1 4 4 2 2 3 2 1 3 2 1 3	46 11 44 18 15 10 TR/ 76 21 42 22 19 26 19 7	Avg 45.0 11.0 14.7 9.0 15.0 10.0 19.0 21.0 10.5 11.0 9.5 8.7 9.5 8.7 9.5 9.5	46t 11 29 14 15 10t 10t 10t 12 11 11 12 13 12 13 7	1 0 1 1 0 0 1 1 1 1 1 1 1 1 1 1 1 1 1 1	0 0 0 0 0 0 0 0 0 0 0 0 0 0 0 0 0 0 0	Yds 0 0 0 0 0 0 0 0 0 0 0 0 0 0 0 0 0 0 0	-1.0 0.0 0.0 0.0 0.0 0.0 0.0 0.0 0.0 0.0	-1 - 24	
99/12 99/19 99/26 10/3 10/10 10/10 10/17 10/24 110/24 111/25 111/21 111/25 112/12 112/19 112/26	BALTIOMRE at Dallas at N.Y. Giants WASHINGTON at Pittsburgh CINCINNATI at Green Bay DETROIT at Cincinnati PHILADELPHIA at Baltimore CHICAGO at Seattle NEW ORLEANS at Philadelphia WASHINGTON	1 1 3 2 1 1 4 2 2 3 2 1 3 3 2 1 3 3 3	46 11 44 18 15 10 76 21 42 22 22 19 26 19 7 28 404	Avg 46.0 11.0 14.7 9.0 15.0 10.0 DED FRO 19.0 21.0 10.5 11.0 9.5 7.0 9.5 7.0 9.3 13.0	46t 11 29 14 15 10t 10t 10t 12 11 11 12 13 12 13 7	1 0 1 0 0 1 1 1 ELAND TO DALLAS 0 D NOT PLAY 0 0 0 0 0 0	0 0 0 0 0 0 0 0 0 0 0 0 0 0 0 0 0 0 0	Yds 0 0 0 0 0 0 0 0 0 0 0 0 0 0 0 0 0 0 0	Avg 0.0 0.0 0.0 0.0 0.0 0.0 0.0 0.0 0.0 0.	-1 - 24 - 24 - 24	
9/12 9/19 9/19 10/3 10/10 10/17 10/24 10/31 11/7 11/15 11/21 11/25 12/12 12/19 12/26 11/2 12/26 11/2 12/26 12/2 12/2 12/2 13/2 14/2	BALTIOMRE at Dallas at N.Y. Giants WASHINGTON at Pittsburgh CINCINNATI at Green Bay DETROIT at Cincinnati PHILADELPHIA at Baltimore CHICAGO at Seattle NEW ORLEANS at Philadelphia WASHINGTON at N.Y. Giants	1 1 3 2 1 1 4 2 2 3 2 1 3 3 2 1 3 3 3	46 11 44 18 15 10 TR/ 76 21 42 22 19 26 19 7	Avg 46.0 11.0 14.7 9.0 15.0 10.0 DED FRO 19.0 21.0 10.5 11.0 9.5 7.0 9.5 7.0 9.3 13.0	46t 11 29 14 15 10t 4 CLEV 53 01 21 11 12 13 12 13 7 11 53	1 0 1 1 0 0 1 1 1 1 1 1 1 1 1 1 1 1 1 1	0 0 0 0 0 0 0 0 0 0 0 0 0 0 0 0 0 0 0	Yds 0 0 0 0 0 0 0 0 0 0 0 0 0 0 0 0 0 0 0	Avg 0.0 0.0 0.0 0.0 0.0 0.0 0.0 0.0 0.0 0.	-1 -24 -24 NS	
99/12 99/19 98/19 98/26 110/3 110/10 110/17 110/24 110/31 111/7 111/25 111/21 112/12 112/	BALTIOMRE at Dallas at N.Y. Giants WASHINGTON at Pittsburgh CINCINNATI at Green Bay DETROIT at Cincinnati PHILADELPHIA at Baltimore CHICAGO at Seattle NEW ORLEANS at Philadelphia WASHINGTON at N.Y. Giants N TOTALS	1 1 3 2 1 1 1 4 4 2 2 3 2 1 1 3 2 1 1 1 1 1 1 1 1 1 1 1 1	46 11 44 18 15 10 76 21 42 22 19 26 19 7 28 404 CKOFF R	Avg 45.0 11.0 14.7 9.0 15.0 10.0 DED FRO1 19.0 10.5 11.0 9.5 8.7 9.5 7.0 9.3 13.0 ETURNS	46t 11 29 14 15 10t 10t 10t 12 11 11 12 13 12 13 7	1 0 1 0 0 1 1 0 0 0 1 1 1 0 0 0 1 1 0	0 0 0 0 0 0 0 0 0 0 0 1 0 0 0 0 0 0 0 0	Yds 0 0 0 0 0 0 0 0 0 0 0 0 0 24 0 0 23 PU	Avg 0.0 0.0 0.0 0.0 0.0 0.0 0.0 0.0 0.0 0.	-1 - 24 - 24 - 24	
99/12 99/19 98/19 98/26 110/3 110/10 110/17 110/24 110/31 111/7 111/25 112/6 112/19 112/12 12/19 12/26 Date 99/12	BALTIOMRE at Dallas at N.Y. Giants WASHINGTON at Pittsburgh CINCINNATI at Green Bay DETROIT at Cincinnati PHILADELPHIA at Baltimore CHICAGO at Seattle NEW ORLEANS at Philadelphia WASHINGTON at N.Y. Giants N TOTALS	1 1 3 2 1 1 1 4 2 2 3 3 2 1 1 3 1 1 8 1 1 1 1 1 1 1 1 1 1 1 1 1 1	46 11 44 18 15 10 17 76 21 42 22 19 26 19 7 28 404 CKOFF R Yds	Avg 46.0 11.0 14.7 9.0 15.0 10.0 DED FRO 19.0 10.5 11.0 9.5 8.7 9.5 7.0 9.3 13.0 ETURNS Avg 0.0 0.0	46t 11 29 14 15 10t 4 CLEV 53 01 21 11 12 13 12 13 7 11 53	1 0 0 1 1 0 0 0 1 1 1 0 0 0 0 1 1 0	0 0 0 0 0 0 0 0 0 0 0 1 0 0 0 0 0 0 0 0	Yds 0 0 0 0 0 0 0 0 0 0 0 0 0 24 0 0 23 PU Yds	Avg 0.0 0.0 0.0 0.0 0.0 0.0 0.0 0.0 0.0 0.	-1 -24 -24 NS	
9/12 9/19 9/19 9/26 10/3 10/10 10/17 10/24 11/15 11/21 11/25 11/21 11/25 12/19 12/26 12/12 12/26 12/12 12/26	BALTIOMRE at Dallas at N.Y. Giants WASHINGTON at Pittsburgh CINCINNATI at Green Bay DETROIT at Cincinnati PHILADELPHIA at Baltimore CHICAGO at Seattle NEW ORLEANS at Philadelphia WASHINGTON at N.Y. Giants N TOTALS Opponent BALTIOMRE at Dallas at N.Y. Giants	1 1 3 2 1 1 1 4 4 2 2 3 3 2 1 1 3 1 1 1 1 1 1 1 1 1 1 1 1	46 11 44 18 15 10 17 76 21 42 22 19 26 19 7 28 404 CKOFF R Yds 0 0	Avg 45.0 11.0 14.7 9.0 15.0 10.0 DED FRO1 19.0 10.5 11.0 9.5 7.0 9.5 7.0 9.5 7.0 9.5 7.0 9.5 7.0 9.0 0.0 0.0 0.0	46t 11 29 14 15 10t 4 CLEV 53 01 21 11 12 13 12 13 7 11 53	1 0 0 1 1 0 0 0 1 1 1 1 1 1 1 1 1 1 1 1	0 0 0 0 0 0 0 0 0 0 1 0 0 0 0 0 0 0 0 0	Yds 0 0 0 0 0 0 0 0 0 0 0 0 0 0 0 0 0 0 0	Avg 0.0 0.0 0.0 0.0 0.0 0.0 0.0 0.0 0.0 0.	-1 -24 -24 NS	
9/12 9/19 9/19 9/26 10/3 10/10 10/10 10/17 11/21 11/25 11/21 11/25 12/19 11/25 12/19 12/26 14/2 15/2 16/2 1	BALTIOMRE at Dallas at N.Y. Giants WASHINGTON at Pittsburgh CINCINNATI at Green Bay DETROIT at Cincinnati PHILADELPHIA at Battimore CHICAGO at Seattle NEW ORLEANS at Philadelphia WASHINGTON at N.Y. Giants N TOTALS Opponent BALTIIOMRE at DALTIIOMRE at N.Y. Giants WASHINGTON	1 1 3 2 1 1 1 4 4 2 2 2 3 3 3 1 1 8 8 8 8 8 8 8 8 8 8 8 8 8 8 8	46 11 44 18 15 10 76 21 42 22 19 26 19 7 28 19 7 28 0 0 0	Avg 46.0 11.0 14.7 9.0 15.0 10.0 19.0 21.0 10.5 11.0 9.5 8.7 9.5 8.7 9.3 13.0 ETURNS Avg 0.0 0.0	46t 11 29 14 15 10t 4 CLEV 53 01 21 11 12 13 12 13 7 11 53	1 0 0 1 1 0 0 0 1 1 1 0 0 0 1 1 1 0 0 0 1 1 0	0 0 0 0 0 0 0 0 0 0 0 0 0 0 0 0 0 0 0	Yds 0 0 0 0 0 0 0 0 0 0 0 0 24 0 0 23 23 PU Yds 0 0 0 0 0 0	-1.0 0.0 0.0 0.0 0.0 0.0 0.0 0.0 0.0 0.0	-1 -24 -24 NS	
9/12 9/19 9/19 9/26 10/3 10/10 10/17 10/24 10/31 11/7 11/25 11/21 12/16 12/12 12/19 12/12 SEASO Date 9/12 10/3 11/7 1	BALTIOMRE at Dallas at N.Y. Giants WASHINGTON at Pittsburgh CINCINNATI at Green Bay DETROIT at Cincinnati PHILADELPHIA at Baltimore CHICAGO at Seattle NEW ORLEANS at Philadelphia WASHINGTON at N.Y. Giants N TOTALS Deponent BALTIOMRE at Dallas at N.Y. Giants WASHINGTON at Pittsburgh	1 1 3 2 1 1 1 4 4 2 2 3 3 2 1 1 3 3 1 1 1 8 1 1 1 1 1 1 1 1 1 1 1 1	46 11 44 18 15 10 76 21 42 22 19 26 19 7 28 404 CKOFF R Yds	Avg 46.0 11.0 14.7 9.0 15.0 10.0 10.5 11.0 9.5 8.7 9.5 7.0 9.3 13.0 ETURNS Avg 0.0 0.0	46t 11 29 14 15 10t 4 CLEV 53 01 21 21 11 12 13 12 13 7	1 0 0 1 0 0 0 1 1 0 0 0 0 0 0 0 0 0 0 0	0 0 0 0 0 0 0 0 0 0 0 1 0 0 0 0 0 0 0 0	Yds 0 0 0 0 0 0 0 0 0 0 0 0 0 24 0 0 0 23 PU Yds 0 0 0 0 0 0 0 0 0 0 0 0 0 0 0 0 0 0 0	Avg 0.0 0.0 0.0 0.0 0.0 0.0 0.0 0.0 0.0 0.	-1 -24 -24 NS	
9/12 9/19 9/19 9/26 10/3 10/10 10/17 10/24 10/31 11/7 11/25 11/21 12/16 12/12 12/19 12/12 SEASO Date 9/12 10/3 11/7 1	BALTIOMRE at Dallas at N.Y. Giants WASHINGTON at Pittsburgh CINCINNATI at Green Bay DETROIT at Cincinnati PHILADELPHIA at Battimore CHICAGO at Seattle NEW ORLEANS at Philadelphia WASHINGTON at N.Y. Giants N TOTALS Opponent BALTIIOMRE at DALTIIOMRE at N.Y. Giants WASHINGTON	1 1 3 2 1 1 1 4 4 2 2 2 3 3 3 1 1 8 8 8 8 8 8 8 8 8 8 8 8 8 8 8	46 11 44 18 15 10 17 76 21 42 22 19 7 26 19 7 28 404 CKOFF R Yds 0 0 0	Avg 46.0 11.0 14.7 9.0 15.0 10.0 DED FRO 19.0 10.5 11.0 9.5 8.7 9.5 7.0 3 13.0 ETURNS Avg 0.0 0.0 0.0 0.0 0.0 0.0 0.0 0.0 0.0 0.	461 11 29 14 15 101 101 11 12 11 12 13 7 11 15 13 7 15 16 17 18 18 18 18 18 18 18 18 18 18 18 18 18	1 0 0 1 1 0 0 0 1 1 1 0 0 0 1 1 1 0 0 0 1 1 0	0 0 0 0 0 0 0 0 0 0 1 0 0 0 0 0 0 0 0 0	Yds 0 0 0 0 0 0 0 0 0 0 0 0 24 0 0 23 23 PU Yds 0 0 0 0 0 0	-1.0 0.0 0.0 0.0 0.0 0.0 0.0 0.0 0.0 0.0	-1 -24 -24 NS	



QUINCY MORGAN

Morg	an's 2004 Gan	ne-by	-Game S	itatistics	(Conti	nued)						
		KI	CKOFF R	ETURNS					PU	NT RETUR	NS	
Date	Opponent	No	Yds	Avg	Lg	TD		Att	Yds	Avg	Lg	TD
	DETROIT					D NOT						
1/7	at Cincinnati		-	- 22	Di	D NOT	PLAY					
	PHILADELPHIA	0	0	0.0	-	0		0	0	0.0	-	(
	at Baltimore CHICAGO	0	0	0.0		0		0	0	0.0		(
12/6	at Seattle	0	0	0.0		0		0	0	0.0		
	NEW DRLEANS	0	0	0.0	-	0		0	0	0.0	-	Ċ
	at Philadelphia	0	0	0.0	_	0		0	0	0.0	_	C
	WASHINGTON	0	0	0.0	-	0		0	0	0.0	-	(
1/2	at N.Y. Giants	0	0	0.0	_	0		0	0	0.0	-	(
SEASON	TOTALS	2	25	12.5	19	0		0	0	0.0	-	
More	an's 2003 Gar	no-hu	Como	tatictics					7	4 4 4		
Morg	all's 2003 Gal	ie-ng	ALC: NO.	Annual Street							_	
	A CONTRACT	120	100	CEIVING				4.7.4		ISHING	5.5	
Date	Opponent	No	Yds	Avg	Lg	TD		Att	Yds	Avg	Lg	TD
9/7	INDIANAPOLIS	1	14	14.0	14	0		0	0	0.0		0
9/14	at Baltimore at San Francisco	5	18	9.0	13	0		0	0	0.0		0
9/28	CINCINNATI	3	92	30.7	71t	1		0	0	0.0	E	0
10/5	at Pittsburgh	4	51	12.8	32	0		1	1	1.0	1	0
	DAKLAND	3	14	4.7	10	0		0	0	0.0	-	0
	SAN DIEGO	3	22	7.3	13	0		0	0	0.0	-	0
	at New England	1	2	2.0	2	0		1	2	2.0	2	0
11/9	at Kansas City	2	25	12.5	15	0		0	0	0.0	_	0
11/16	ARIZONA	5	116	23.2	68t	1		0	0	0.0	-	0
11/23	PITTSBURGH	1	16	16.0	16	0		0	0	0.0	_	0
	at Seattle	3	30	10.0	14	0		0	0	0.0	-	0
	ST. LOUIS	4	64	16.0	28t	1		0	0	0.0	-	C
	at Denver	1	12	12.0	12	0		0	0	0.0	-	0
	BALTIMORE	2	10	5.0	8	0		0	0	0.0	-	0
	at Cincinnati	1	6	6.0	6	0		1	-7	-7.0	-7	0
SEASUN	TOTALS	38	516	13.6	71t	3		3	-4	-1.3	2	0
Date	Onnonent	No	CKOFF R Yds		1.	TD		Att	Yds	NT RETUR		TD
	Opponent INDIANAPOLIS	1	20	Avg 20.0	20	0		0	0	Avg 0.0	Lg	0
9/14	at Baltimore	0	0	0.0	-	0		0	0	0.0	_	0
	at San Francisco	0	0	0.0	_	0		0	0	0.0	_	0
9/28	CINCINNATI	0	0	0.0	_	0		0	0	0.0	=	0
10/5	at Pittsburgh	0	0	0.0	_	0		0	0	0.0	-	0
10/12	DAKLAND	0	0	0.0	-	0		0	0	0.0	\rightarrow	C
10/19	SAN DIEGO	0	0	0.0	-	0		0	0	0.0	-	0
10/26	at New England	0	0	0.0	-	0		0	0	0.0	-	0
11/9	at Kansas City	0	0	0.0	-	0		0	0	0.0	-	0
	ARIZONA	1	47	47.0	47	0		0	0	0.0	-	0
	PITTSBURGH	0	0	0.0	-	0		0	0	0.0	_	0
	at Seattle	0	0	0.0	-	0		0	0	0.0	=	0
	ST. LOUIS	0	0	0.0	-	0		0	0	0.0		0
	at Denver BALTIMORE	0	0	0.0		0		0	0	0.0	-	0
	at Cincinnati	0	0	0.0		0		0	0	0.0		0
	TOTALS	2	67	33.5	47	0		0	0	0.0	_	0
		_	-	_						0.0		
Morg	an's 2002 Gan	ne-by	-Game S	itatistics	•							
			RE	CEIVING					RI	ISHING		
Date	Opponent	No	Yds	Avg	Lg	TD		Att	Yds	Avg	Lg	TO
1/8	KANSAS CITY	9	151	16.8	44t	2		0	0	0.0	-	t
	CINCINNATI	2	42	21.0	31	0		0	0	0.0	-	(
3/22	at Tennessee	5	40	8.0	17	0		0	0	0.0	-	(
3/29	at Pittsburgh	0	0	0.0	-	0		0	0	0.0	-	(
	BALTIMORE	5	68	13.6	22	0		1	-4	-4.0	-4	(
	at Tampa Bay	2	16	8.0	11	0		1	0	0.0	0	(
	HOUSTON	7	81	11.6	25t	1		0	0	0.0	-	(
	at N.Y. Jets	4	40	10.0	19	0		0	0	0.0	_	0
	PITTSBURGH at Cincinnati	4 5	98 81	24.5 16.2	63	1 0		1	11	0.0	11	0

QUINCY MORGAN

Morg	<mark>an's</mark> 2002 Gai	ne-by	-Game S	itatistics	(Conti	nued)	
			RE	CEIVING			RUSHING
Date	Opponent	No	Yds	Avg	Lg	TD	Att Yds Avg Lg TC
11/24	at New Orleans	2	57	28.5	46	0	0 0 0.0 — (
12/1	CAROLINA	0	0	0.0	-	0	0 0 0.0 — 0
12/8	at Jacksonville	3	118	39.3	60t	2	0 0 0.0 — 0
	INDIANAPOLIS	3	90	30.0	78t	1	0 0 0.0 — 0
	at Baltimore	3	50	16.7	17	0	0 0 0.0 — 0
	ATLANTA	2	32	16.0	24	0	0 0 0.0 — 0
	TOTALS	56	964	17.2	78t	7	3 7 2.3 11 (
	EASON	- 1	20	450	45	0	
1/5	at Pittsburgh ASON TOTALS	5	30	15.0 15.0	15	0	0 0 0.0 - 0
LUSISE	ASUN TUTALS		CKOFF R		13	U	0 0 0.0 — (PUNT RETURNS
Date	Opponent	No	Yds	Avg	Lg	TD	Att Yds Avg Lg TI
	KANSAS CITY	0	0	0.0	-6	0	0 0 0.0 - 0
	CINCINNATI	0	0	0.0	_	0	0 0 0.0 —
	at Tennessee	0	0	0.0	_	0	0 0 0.0 - 0
	at Pittsburgh	0	0	0.0	-	0	0 0 0.0 — 0
	BALTIMORE	0	0	0.0	-	0	0 0 0.0 - 0
	at Tampa Bay	0	0	0.0	-	0	0 0 0.0 - 0
	HOUSTON	0	0	0.0	-	0	0 0 0.0 - 0
10/27	at N.Y. Jets	0	0	0.0	_	0	0 0 0.0 - 0
11/3	PITTSBURGH	D	0	0.0	-	0	0 0 0.0 — (
11/17	at Cincinnati	0	0	0.0	_	0	0 0 0.0 —
11/24	at New Orleans	0	0	0.0	-	0	0 0 0.0 - 0
12/1	CAROLINA	0	0	0.0	-	0	0 0 0.0 - 0
12/8	at Jacksonville	0	0	0.0	-	0	0 0 0.0 - 0
12/15	INDIANAPOLIS	0	0	0.0	-	0	0 0 0.0 — 1
12/22	at Baltimore	0	0	0.0	_	0	0 0 0 0 - 1
	ATLANTA	0	0	0.0	-	0	0 0 0.0 — 1
	TOTALS	0	0	0.0	-	0	0 0 0.0 - 0
	EASON						
1/5	at Pittsburgh	0	0	0.0	-	0	0 0 0.0 — 1
	ASON TOTALS	0	0	0.0	-	0	0 0 0.0 — 1
Morg	an's 2001 Ga	me-by	-Game S	itatistics			
				CEIVING			RUSHING
Date	Opponent	No	Yds	Avg	Lg	TD O	Att Yds Avg Lg TI
9/3 9/23	SEATTLE	3	46	15.3 19.0	31 34t	1	0 0 0.0 — 0 0 0 0.0 —
9/30	DETROIT at Jacksonville	2	38	16.0	22	0	0 0 0.0 - 0
10/7	SAN DIEGO	2	26	13.0	21	0	1 5 5.0 5
	at Cincinnati	1	6	6.0	6	0	0 0 0.0 - 0
	BALTIMORE	1	36	36.0	36t	1	0 0 0.0 -
11/4	at Chicago	1	28	28.0	28	Ô	0 0 0.0 -
	PITTSBURGH	3	28	9.3	12	0	0 0 0.0 -
	at Baltimore	2	15	7.5	11	0	0 0 0.0 - 0
	CINCINNATI	5	40	8.0	24	0	0 0 0.0 -
	TENNESSEE	3	43	14.3	22	0	0 0 0.0 -
12/9	at New England	0	0	0.0	_	0	0 0 0.0 -
	JACKSONVILLE	2	2	1.0	4	0	0 0 0.0 - 0
	at Green Bay	2	14	7.0	9	0	0 0 0.0 -
12/23	at Tennessee	1	78	78.0	78	0	0 0 0.0 -
		0	0	0,0	-	0	1 23 23.0 23
12/30	at Pittsburgh		432	14.4	78	2	2 28 14.0 23
12/30 1/6	at Pittsburgh TOTALS	30		ETURNS			PUNT RETURNS
12/30 1/6	at Pittsburgh N TOTALS		CKOFF R			TD	Att Yds Avg Lg Ti
12/30 1/6 SEASON			CKOFF R Yds	Avg	Lg		
12/30 1/6 SEASON Date 9/3	TOTALS	No O	Yds 0	Avg 0.0	Lg	0	0 0 0.0 —
12/30 1/6 SEASON Date 9/3 9/23	Opponent	No 0 0	Yds 0 0	0.0 0.0	Lg —	0	0 0 0.0 - 1
12/30 1/6 SEASON Date 9/3 9/23 9/30	Opponent SEATTLE DETROIT at Jacksonville	No 0 0	Yds 0 0	0.0 0.0 0.0	Lg	0 0	0 0 0.0 — 0 0 0.0 —
12/30 1/6 SEASON Date 9/3 9/23 9/30 10/7	Opponent SEATTLE DETROIT at Jacksonville SAN DIEGO	No 0 0 0	Yds 0 0 0	0.0 0.0 0.0 0.0	_	0 0 0	0 0 0.0 - 0 0 0 0.0 - 0 0 0 0.0 - 0
12/30 1/6 SEASON Date 9/3 9/23 9/30 10/7 10/14	Opponent SEATTLE DETROIT at Jacksonville SAN DIEGO at Cincinnati	No 0 0 0 0	Yds 0 0 0 0	Avg 0.0 0.0 0.0 0.0 0.0	_	0 0 0	0 0 0.0 0 0 0 0.0 0 0 0 0.0 0 0 0 0.0 0
12/30 1/6 SEASON Date 9/3 9/23 9/30 10/7 10/14 10/21	Opponent SEATTLE DETROIT at Jacksonville SAN DIEGO at Cincinnati BALTIMORE	No 0 0 0 0 0	Yds 0 0 0 0 0	Avg 0.0 0.0 0.0 0.0 0.0 0.0	LITTI	0 0 0 0	0 0 0.0 - 0 0 0 0.0 - 0 0 0 0.0 - 0 0 0 0.0 - 0
12/30 1/6 SEASON Date 9/3 9/23 9/30 10/7 10/14 10/21 11/4	Opponent SEATILE DETROIT at Jacksonville SAN DIEGO at Cincinnati BALTIMORE at Chicago	No 0 0 0 0 0	Yds 0 0 0 0 0	0.0 0.0 0.0 0.0 0.0 0.0 0.0	_	0 0 0 0 0	0 0 0.0 - 0 0 0 0.0 - 0 0 0 0.0 - 0 0 0 0.0 - 0 0 0 0.0 - 0
12/30 1/6 SEASON Date 9/3 9/23 9/30 10/7 10/14 10/21 11/4 11/11	Opponent SEATILE DETROIT at Jacksonville SAN DIEGO at Cincinnati BALTIMORE at Chicago PITTSBURGH	No 0 0 0 0 0 0 0 0 0 0 0 0 0 0 0 0 0 0 0	Yds 0 0 0 0 0 0 0 0 0 0 0	Avg 0.0 0.0 0.0 0.0 0.0 0.0 0.0 0.0	THE LEFT TO	0 0 0 0 0	0 0 0.0 - 0 0 0 0.0 - 0
12/30 1/6 SEASON Date 9/3 9/23 9/30 10/7 10/14 10/21 11/4 11/11	Opponent SEATILE DETROIT at Jacksonville SAN DIEGO at Cincinnati BALTIMORE at Chicago	No 0 0 0 0 0	Yds 0 0 0 0 0	0.0 0.0 0.0 0.0 0.0 0.0 0.0	LITTI	0 0 0 0 0	0 0 0.0 - 0 0 0 0.0 - 0 0 0 0.0 - 0 0 0 0.0 - 0 0 0 0.0 - 0



QUINCY MORGAN

Mor	gan's 200:	L Gar	ne-b	u-Gam	e Sta	tistics	Conti	nue					
				ICKOF		MINISTER PER	(Conta	no c		DI	INT RETUR	NC.	_
Date	Opponent		No	Yd		Avg	Lg	TD	Att	Yds	Avg	Lg	1
2/2	TENNESSEE		1	17	_	17.0	17	0	0	0	0.0	- 6	
2/9	at New Engl		2	49		24.5	29	0	0	0	0.0	-	
2/16	JACKSONVII		0	(0.0	_	0	0	0	0.0		
2/23	at Green Ba		1	20		20.0	20	0	0	0	0.0	-	
2/30		~	0	(0.0	-	0	0	0	0.0		
/6	at Pittsburg		0	(0.0	_	0	0	0	0.0	-	
EASO	N TOTALS		7	175	5	25.0	51	0	0	0	0.0	100	
Mor	gan's Care	er St	atist	cs	300				4				
					REC	EIVING				pi	USHING		
ear	Team	GP	GS	No	Yds	Avg	Lg	TD	Att	Yds	Avg	Lg	
001	Cleveland	16	10	30	432	14.4	78	2	2	27	13.5	23	
200	Cleveland	16	16	56	964	17.2	78t	7	3	7	2.3	11	
003	Cleveland	16	15	38	516	13.6	71t	3	3	-4	-1.3	2	
004	Cleveland	6	5	9	144	16.0	46t	3	0	0	0.0	=	
	Dallas	9	7	22	260	11.8	53	0	2	23	11.5	24	
005	Pittsburgh	16	0	9	150	16.7	311	2	0	0	0.0		
FL To		79	53	164	2,466	15.0	78t	17	10	53	5.3	24	
teele	rs Totals	16	0	9	150	16.7	31t	2	0	0	0.0	-	
			K	ICKOF	FRET	URNS				PU	NT RETUR	NS	
ate	Opponent		No	Yds	5	Avg	Lg	TD	Att	Yds	Avg	Lg	
001	Cleveland		7	175	5	25.0	51	0	0	0	0.0	-	
003	Cleveland		5	67		33.5	47	0	0	0	0.0	-	
004	Dallas		2	25		12.5	19	0	0	0	0.0	-	
005	Pittsburgh		53	583		25.3	74	0	0	0	0.0	_	
IFL To			34	850		25.0	74	0	0	0	0.0	_	
	rs Totals SEASON		23	583	3	25.3	74	0	0	0	0.0	_	
031	SEASUR				RECI	IVING				RI	JSHING		
ear	Team	GP	GS	No	Yds	Avg	Lg	TD	Att	Yds	Avg	Lg	
002	Cleveland	1	1	2	30	15.0	15	0	0	0	0.0	-	
005	Pittsburgh	1	0	0	0	0.0	-	0	0	0	0.0	-	
FL To	tals	2	1	2	30	15.0	15	0	0	0	0.0	-	
teele	rs Totals	1	0	0	0	0.0	-	0	0	0	0.0	-	
			K	ICKOF		URNS					NT RETUR		
ate	Opponent		No	Yds		Avg	Lg	TD	Att	Yds	Avg	Lg	
2002	Cleveland		0			0.0	=	0	0	0	0.0	-	
005	Pittsburgh		2	40		20.0	20	0	0	D	0.0	-	
IFL To			2	40		20.0	20	0	0	0	0.0	-	
teele	rs Totals		2	40)	20.0	20	0	0	0	0.0	-	





Shaun Nua

DEFENSIVE END

HEIGHT 6-5 • WEIGHT 280 • COLLEGE Brigham Young • BIRTHDATE May 2, 1981 BIRTHPLACE Manu'a, America Samoa • HOW ACQUIRED D7a-'05 (#228) • NFL EXPERIENCE 2nd Year

(0-0/0-0): Drafted in the seventh round (228th overall) by the Steelers in the 2005 NFL Draft.

2005 (0-0/0-0): Began season on Steelers practice squad...signed on 11/23 from team's practice squad to active roster...was inactive and did not see

action the entire season and playoffs.

2004: Appeared in 11 games... posted 34 tackles (17 solo) with eight of those tackles for losses, eight sacks, one forced fumble, and one defensed pass. 2003: Redshirted. 2002: Saw action in all 12 games...fin-

SHAUN NUA

ished the season with 20 tackles [13 solo], posted 4 sacks, recorded eight total tackles for a net loss of 48 yards...forced and recovered a fumble at Nevada... had a season-high five tackles against New Mexico. (Junior College) 2001: Earned All-American recognition at Eastern Arizona Junior College...started nine games as a freshman...was a Second-Team All-ACCAC performer...recognized as the Special Teams

Player of the Week and Defensive Player of the Week during the season.

PERSONAL A native of Pago Pago, American Samoa...attended Tafuna High School, were he was an all-league performer...parents are Sao and Usu Nua...Full Name: Shaun Nua.





Chukky **Okobi**

(pronounced CHUCK-ee ah KO-bee)
CENTER

HEIGHT 6-1 • WEIGHT 305 • COLLEGE Purdue • BIRTHDATE November 18, 1978
BIRTHPLACE Pittsburgh, PA • HOW ACQUIRED 05-'01 [#146] • NFL EXPERIENCE 6th Year

PRO [62-5/6-0]: Is a compact and powerful player who provides depth at the center position...can also play guard...has blossomed into a solid center...filled in for the injured Jeff Hartings for five games in 2002...signed a three-year contract March 16, 2004...restructured his contract during the 2006 offseason.

2005 [16-0/4-0]: Saw action in all 16 regular season games and in all four postseason games, primarily on special teams...9/11 vs. Tennessee: Saw action as a reserve and on special teams...9/18 at Houston: Played as a reserve and on special teams...9/25 vs. New England: Played as a reserve and on special teams...10/10 at San Diego: Played on special teams... 10/16 vs. Jacksonville: Played on special teams and as a reserve...10/23 at Cincinnati: Saw action as a reserve and on special teams...10/31 vs. Baltimore: Played on special teams...11/6 at Green Bay: Played on special teams...11/13 vs. Cleveland: Played center and on special teams...11/20 at Baltimore: Saw action on special teams...11/28 at Indianapolis: Saw action on special teams...12/4 vs. Cincinnati: Played on special teams...12/11 vs. Chicago: Played on special teams...12/18 at Minnesota: Played on special teams...12/24 at Cleveland: Played center and on special teams...1/1 vs. Detroit: Saw action on special teams...AFC Wild Card Game 1/8 at Cincinnati: Saw action on special teams...AFC Divisional Game 1/15 at Indianapolis: Played on special teams... AFC Championship Game 1/22 at Denver: Played on special teams...Super Bowl XL 2/5 vs. Seattle: Played on special teams.

[16-0/2-0]: Saw action in all 16 regular season games and two playoff contests.

[16-0]: 10/12 at Denver: Saw action at center...11/23 at Cleveland: Played the entire second half and most of the second quarter after Jeff Hartings left the game because of a knee injury.

2002 [13-5/0-0]: Started five games at center for an injured Jeff Hartings and performed very well...10/21 vs. Indianapolis: Replaced Hartings at center in the third quarter and finished the game...10/27 at Baltimore: Made his first pro start in place of Hartings... performed admirably...11/3 at Cleveland: Started his second consecutive game...helped pave the way for Amos Zereoue's first 100-yard rushing performance and the team's second of the season...11/24 vs. Cincinnati: Started his third game of the season...12/1 at Jacksonville: Made his fourth start of the season and helped pave the way for the team's second 200-plus yard rushing effort of the season...12/8 vs. Houston: Started his fifth game (third straight).

2001 (1-0/0-0): Was inactive for the first 15 games...**1/6 vs. Cleveland:** Saw his first active duty as a pro...was inactive for both postseason games

COLLEGE 2000: Started every game at center. 1999: Tore his left biceps muscle before the start of the season, but returned to start the final six games at right guard. 1998: Was selected as a second-team All-Big Ten guard by coaches and



honorable mention by the media...started all 13 games [11 at right guard and two at center]. 1997: Started all 12 games at right guard. 1996: Redshirted...majored in telecommunications.

PERSONAL Was an honorable mention All-American and all-conference selection twice at Trinity Pawling (N.Y.) High School...







Willie **Parker**

RUNNING BACK

HEIGHT 5-10 • WEIGHT 209 • COLLEGE North Carolina • BIRTHDATE November 11, 1980
BIRTHPLACE Clinton, NC • HOW ACQUIRED FA-'04 • NFL EXPERIENCE 3rd Year

PRO [23-15/4-4]: Went from an undrafted rookie free agent to becoming the
Steelers' starting RB in 2005...uses
his 4.3 speed to break many big plays, including a
Super Bowl record 75-yard touchdown run in Super
Bowl XL...rushed for over 1,200 yards in his first full
year as a starter, which could have been higher had
he not missed a game due to an ankle injury.

2005 (15-15/4-4): Finished the season with 1,202 yards (the sixth highest total in team history) on 225 carries (5.8 avg.) and four TDs...became the first Steelers' rusher to gain 1,000 yards since Jerome Bettis did it in 2001 [1,072] and is the first back other than Bettis to rush for 1,000 yards since Barry Foster in 1992...had a 75-yard run for his first postseason touchdown, the longest run from scrimmage in Super Bowl history, surpassing Marcus Allen's 74-yard run in Super Bowl XVIII...9/11 vs. Tennessee: Made first career start...set a career high and team Kickoff Weekend record with 161 yards rushing on 22 carries (7.3 avg.), including an 11-yard TD run...had a 45 yard run from scrimmage... totaled 209 yards from scrimmage, including a 48yard reception on a screen pass...earned AFC Offensive Player of the Week honors...9/18 at Houston: Started his second career game and recorded his third consecutive 100-yard performance, dating back to last year ... rushed 25 times for 111 yards (4.4 avg.) and one TD...had a long run of 19 yards on his first rushing attempt...9/25 vs. New England: Started his third consecutive game...rushed 17 times for 55 yards and had one catch for minus (-6)

yards...10/10 at San Diego: Rushed for 26 yards on 10 carries...caught one pass for 14 yards...10/16 vs. Jacksonville: Had 55 yards on 21 rushes [2.6] avg.) and a long 12...10/23 at Cincinnati: Started at running back for the sixth straight game ... rushed for 131 yards on 18 carries [7.3 avg.] and a 37-yard touchdown...marked the third 100-yard rushing game of the season [fourth in his career]...10/31 vs. Baltimore: Started the seventh straight game and finished with a game high 63 yards on 14 carries (4.5 avg.)...also caught two passes out of the backfield for 18 yards... 11/6 at Green Bay: Started at running back for the eighth straight game ... rushed five times for 13 yards (2.6 avg.) with a long of eight...also had one reception for 10 yards...left the game with an ankle sprain...11/13 vs. Cleveland: Was inactive due to ankle injury...11/20 at Baltimore: Started at running back for the ninth time this season...rushed 18 times for 59 yards (3.3 avg.) and a long of 14...caught two passes for 22 yards, including an 11-yard touchdown pass with 5:15 remaining in regulation to tie the game at 13-13... was his first career touchdown receiving...11/28 at Indianapolis: Started at running back for the 10th time this season...led the team with 43 yards on 12 carries (3.6 avg.)...had a long run of 24 yards... tied for the team lead with four receptions for 23 yards (5.8 avg.)...12/4 vs. Cincinnati: Rushed for 71 yards on 15 carries (7.1 avg.) and a long of 17... caught one pass for 11 yards...12/11 vs. Chicago: Compiled 113 all-purpose yards on 23 touches [4.9] avg.]...rushed for 68 yards on 21 carries [3.2 avg.]

WILLIE PARKER

and caught two passes for 45 yards...caught a 45yard screen pass on the game's opening touchdown drive...12/18 at Minnesota: Rushed for 81 yards on 14 carries (5.8 avg.) with a long of 49...also caught two passes for 16 yards and a long of nine...12/24 at Cleveland: Rushed for 130 yards on 17 carries [7.6 avg.]...broke a career-long 80-yard touchdown run in the second half, tying the fourth-longest run in franchise history (Kordell Stewart, 12/22/96 at Carolina)...the 80-yard score also gave him more than 1,000 yards on the season, becoming the first Steelers' rusher to gain 1,000 since Jerome Bettis did it in 2001 (1,072)...is the first back other than Jerome Bettis to rush for 1,000 yards since Barry Foster in 1992,..1/1 vs. Detroit: Started at running back ... rushed for 135 yards on a career-high 26 carries (5.2 avg.)...caught one pass for 17 yards...finished the season with 1,202 rushing yards, the sixth-highest single-season total in team history...his 4.7 avg. rushing tied Rocky Bleier [1976] for eighth best in team history...AFC Wild Card Game 1/8 at Cincinnati: Started at RB and gained 38 yards on 16 carries...caught three passes for 41 yards including a 19-yard TD reception...TD reception was first postseason TD catch by a Steelers running back since Rocky Bleier in Super Bowl XIII (Jan. 21, 1979)... AFC Divisional Game 1/15 at Indianapolis: Rushed for 59 yards on 17 carries [3.5 avg.] with a long of 13...caught three passes for 19 yards (6.3 avg.) with a long of 12...AFC Championship Game 1/22 at Denver: Started at RB and gained 35 yards on 14 carries (2.5 avg.)...caught three passes for 20 yards [6.7 avg.]...Super Bowl XL 2/5 vs. Seattle: Rushed for 93 yards on 10 carries (9.3 avg.) ... rushed for his first postseason touchdown with 75-yard run on the team's first possession in the third quarter to give the Steelers a 14-3 lead...75-yard touchdown run is the longest run from scrimmage in Super Bowl history, surpassing Marcus Allen's 74-yard run in Super Bowl XVIII...also had one catch for one yard...handed the ball off to Antwaan Randle El on a gadget 43-yard TD play.

(8-0/0-0): Made the final 53-man roster in 2004 as a rookie free agent...led the team in rushing during the preseason with 202 rushing yards on 46 carries (4.4 avg.)...scored two TDs...11/7 vs. Philadelphia: Made his first NFL regular season appearance with the absence of Duce Staley...finished with 14 yards on three carries, including a long of 10 yards...11/14 at Cleveland: Was active for the sec-

ond straight week with injuries to the running back position...finished with 44 yards on eight carries (5.5 avg.) and a long of 24 yards...12/5 at Jacksonville: Had a pivotal 12-yard run of the Steelers' final game-winning drive...also had one reception for 12 yards...12/12 vs. N.Y. Jets: Had one carry for 14 yards...1/2 at Buffalo: Produced his first 100-yard rushing performance in his most significant action of the season...gained 102 yards on 19 carries (5.4 avg.), including a long of 58 yards, which set up the Steelers' game-clinching field goal and was the Steelers' longest run from scrimmage since 0ct. 5, 1997, when Kordell Stewart ran 74 yards for a TD at Baltimore...also had two receptions for four yards.

Earned "Super Ram" status in the weight room and was a member of Carolina's strength & conditioning honor roll in summer of 2003. 2003: Played in nine games as a senior...rushed for 181 yards on 48 attempts. an average of 3.8 yards per carry...caught seven passes for 28 yards. 2002: Played in 11 games as a junior and started two...started the season opener against Miami (Ohio) and at Virginia...finished second on the team with 70 carries for 236 yards and one touchdown...also caught 12 passes for 104 yards. 2001: Started the first three games of the season as a sophomore...played in nine games total...was second on the team in rushing with 400 yards on 83 carries and had three touchdowns... caught two passes for 26 yards. 2000: Had a rollercoaster season as a freshman, but came on strong at the end of the year...earned the starting job after spring practice, but injured his back in fall workouts and was not completely healthy until the Virginia game, eight games into the season...was second on the team in rushing with 84 carries for 355 yards (4.2 avg.)...scored four touchdowns...majored in African-American history.

PERSONAL Attended Clinton High School...

Learned all-conference and all-region honors as a junior and senior...rushed for 1,801

yards (12.3 avg.) and 18 touchdowns in leading Clinton to the state 2-A quarterfinals...made 30 tackles, including 2.5 quarterback sacks, and intercepted two passes...was voted County Player of the Year...rushed for 1,329 yards (11.8 yards per carry) and 20 touchdowns as a junior, leading the Dark Horses to the state 2-A title...has one older sister and two older brothers...

Full name: Willie Everette Parker.



WILLIE PARKER



kar's Single Come Highs

Parker's Single G	ame rugo	
REGULAR SEASON		
Yards Rushing	161	[9/11/05 vs. Tennessee]
Rushing Attempts	26	[1/1/06 vs. Detroit]
Longest Run	80t	[12/24/05 at Cleveland]
Receptions	4	[11/28/05 at Indianapolis]
Yards Receiving	48	[9/11/05 vs. Tennessee]
Longest Reception	48	[9/11/05 vs. Tennessee]
POSTSEASON		
Yards Rushing	93	[2/5/06 vs. Seattle]*
Rushing Attempts	17	[1/15/06 at Indianapolis]
Longest Run	75t	[2/5/06 vs. Seattle]*
Receptions	3 [3	times, Last: 1/23/06 at Denver
Yards Receiving	41	[1/8/06 at Cincinnati]
Longest Reception	19t	[1/8/06 at Cincinnati]

^{*} Game played in Detroit at Super Bowl XL

Parker's 2005 Game-by-Game Statistics

				distinction							
			RU	SHING				RE	CEIVING		
Date	Opponent	No	Yds	Avg	Lg	TD	Att	Yds	Avg	Lg	TO
9/11	TENNESSEE	22	161	7.3	45	1	1	48	48.0	48	(
9/18	at Houston	25	111	4.4	19	1	0	0	0.0	-	(
9/25	NEW ENGLAND	17	55	3.2	11	0	1	-6	-6.0	-6	(
10/10	at San Diego	10	26	2.6	10	0	1	14	14.0	14	1
10/16	JACKSONVILLE	21	55	2.6	12	0	0	0	0.0	-	.0
10/23	at Cincinnati	18	131	7.3	37t	1	0	0	0.0	-	. (
10/31	BALTIMORE	14	63	4.5	16	0	2	18	9.0	10	. (
11/6	at Green Bay	5	13	2.6	8	0	1	10	10.0	10	(
11/13	CLEVELAND				11	ACTIVE					
11/20	at Baltimore	18	59	3.3	14	0	2	22	11.0	111	1
11/28	at Indianapolis	12	43	3.6	24	0	4	23	5.8	7	0
12/4	CINCINNATI	15	71	4.7	17	0	1	11	11.0	11	0
12/11	CHICAGO	21	68	3.2	11	0	2	45	22.5	45	
12/18	at Minnesota	14	81	5.8	49	0	2	16	8.0	9	C
12/24	at Cleveland	17	130	7.6	80t	1	0	0	0.0	-	0
1/1	DETROIT	26	135	5.2	21	0	1	17	17.0	17	C
SEASO	N TOTALS	255	1,202	4.7	80t	4	18	218	12.1	48	1
POST	SEASON										
1/8	at Cincinnati	16	38	2.6	7	0	3	41	13.7	19t	.1
1/15	at Indianapolis	17	59	3.5	13	0	3	19	6.3	12	0
1/23	at Denver	14	35	2.5	14	0	3	20	6.7	8	0
2/5	SEATTLE	10	93	9.3	75t	1	1	1	1.0	1	0
POSTS	EASON TOTALS	57	225	3.9	75t	1	10	81	8.1	19t	1

Parker's 2004 Game-by-Game Statistics

			RU	SHING				RE	CEIVING		
Date	Opponent	No	Yds	Avg	Lg	TD	Att	Yds	Avg	Lg	TO
3/12	DAKLAND				IN	ACTIVE					
9/19	at Baltimore				IN	ACTIVE					
9/26	at Miami				IN	ACTIVE					
10/3	CINCINNATI				IN	ACTIVE					
10/10	CLEVELAND				IN	ACTIVE					
10/17	at Dallas				IN	ACTIVE					
10/31	NEW ENGLAND				IN	ACTIVE					
11/7	PHILADELPHIA	3	14	4.7	10	0	0	.0	0.0	-	C
11/14	at Cleveland	8	44	5.5	24	0	0	0	0.0	_	0
11/21	at Cincinnati	0	0	0.0	-	0	0	0	0,0	-	C
11/28	WASHINGTON	0	0	0.0	-	0	0	0	0.0	-	C
12/5	at Jacksonville	1	12	12.0	12	0	1	12	12.0	12	.0
12/12	N.Y. JETS	1	14	14.0	14	0	0	0	0.0	-	0
12/18	at N.Y. Giants	0	0	0.0	-	0	0	0	0.0	-	0
12/26	BALTIMORE	0	0	0.0	-	0	0	0	0.0	-	0
1/2	at Buffalo	19	102	5.4	58	0	2	4	2.0	5	0
SEASO	N TOTALS	32	186	5.8	58	0	3	16	5.3	12	0

FOOTBALL STAFF

PITTSBURGH Steelers

WILLIE PARKER

					RUSH	ING				RE	CEIVING		
Date	Opponent		No	Y	ds	Avg	Lg	TD	Att	Yds	Avg	Lg	Ť
POST	SEASON												
1/15	N.Y. JETS						IN	CTIVE					
1/23	NEW ENGLA	ND					IN	CTIVE					
POSTS	EASON		12		(2)	- 41		141			. 8 .		
	LAR SEAS												
2004	Team Pittsburgh	GP 8	6S 0 15	Att 32 255	Yds 186 1,202	Avg 5.8	Lg 58 80t	TD 0 4	No 3 18	Yds 16 218	Avg 5.3	Lg 12 48	
2004	Pittsburgh Pittsburgh	8	0	32 255	Yds 186	Avg 5.8	58	0	3	Yds 16	Avg 5.3	12	
Year 2004 2005 NFL To	Pittsburgh Pittsburgh	8 15	.0 15	32 255	Yds 186 1,202	Avg 5.8 4.7	58 80t	0	3 18	Yds 16 218	5.3 12.1	12 48	1
2004 2005 NFL To	Pittsburgh Pittsburgh Itals	8 15	.0 15	32 255	Yds 186 1,202	Avg 5.8 4.7 4.8	58 80t	0	3 18	Yds 16 218 234	5.3 12.1	12 48	
2004 2005 NFL To	Pittsburgh Pittsburgh Itals	8 15	.0 15	32 255	Yds 186 1,202 1,388	Avg 5.8 4.7 4.8	58 80t	0	3 18	Yds 16 218 234	Avg 5.3 12.1 11.1	12 48	
2004 2005 NFL To POST	Pittsburgh Pittsburgh Itals SEASON Team Pittsburgh	8 15 23	0 15 15	32 255 287	Yds 186 1,202 1,388	Avg 5.8 4.7 4.8 ING Avg	SB BOt BOt	0 4 4	3 18 21 No	Yds 16 218 234 RE	Avg 5.3 12.1 11.1	12 48 48	
2004 2005 NFL To	Pittsburgh Pittsburgh tals SEASON Team Pittsburgh Pittsburgh	8 15 23	0 15 15	32 255 287	Yds 186 1,202 1,388	Avg 5.8 4.7 4.8 ING Avg	58 80t 80t	0 4 4	3 18 21	Yds 16 218 234	Avg 5.3 12.1 11.1	12 48 48	





Troy **Polamalu**

(pronounced Pole-uh-MAH-lu)

SAFETY

HEIGHT 5-10 • WEIGHT 207 • COLLEGE Southern California • BIRTHDATE April 19, 1981 BIRTHPLACE Santa Ana, Calif. • HOW ACQUIRED D1-'03 [#16] • NFL EXPERIENCE 4th Year

(48-32/6-6): Has developed into one of the NFL's top safeties...was first-team All-Pro selection in 2005...has been selected to the past two Pro Bowls [2005, 2006]... was named to the Associated Press' and Pro Football Weekly's All-NFL team in 2005...also earned spots on the Sports Illustrated's, Sporting News and PFW/PFWA's All-Pro teams...named to the AP's second-team All-Pro squad in 2004...is a ferocious hitter with excellent speed...assumed the starting strong safety position in 2004...has started every game the past two seasons... recipient of the 2003 Joe Greene Award, given to the team's top rookie...drafted by the Steelers in the first round [16th overall] of the 2003 NFL Draft...Steelers traded their first-round pick (27th overall), third-round pick (92nd overall) and sixth-round pick (200th overall) to Kansas City for the Chiefs' first-round pick (16th overall), which was used to select Polamalu.

[16-16/4-4]: Was a first-team All-Pro selection...named to his second straight Pro Bowl, earning his first start...finished with a personal-best 100 tackles to rank third on the team...had three sacks, three fumble

recoveries and two interceptions...tied an NFL record for safeties by posting three sacks at Houston in Week 2... tied for the team high with 24 postseason tackles...had one interception in the playoffs (AFC Wild Card Game)... had four games with 10 tackles...9/11 vs. Tennessee: Started at strong safety...played 49 defensive snaps...recorded three solo tackles, one interception and one fumble recovery...9/18 at Houston: Played 58 defensive snaps...tied an NFL record and set a team record with three sacks in a game from the safety position...registered three solo tackles, defensed one pass and recorded one quarterback pressure...9/25 vs. New England: Played 74 defensive snaps...recorded four tackles (three solo), registered two quarterback hurries/pressures and a pass defense...10/10 at San Diego: Led the team with 10 tackles (nine solo) ... helped limit Pro Bowl tight end Antonio Gates to 61 yards receiving ... took 62 snaps ... 10/16 vs. Jacksonville: Recorded seven tackles (six solo) while playing 74 defensive snaps...also had two quarterback hurries/pressures and a pass defense...10/23 at Cincinnati: Logged 57 snaps and totaled five solo

TROY POLAMALU

tackles...also had a pass defense...10/31 vs. Baltimore: Logged 75 snaps and finished with a game high 10 tackles, including six solo...11/6 at Green Bay: Logged 69 plays and recorded seven tackles (six solo]...also recovered two fumbles, one he returned 77 yards for his second career touchdown...11/13 vs. Cleveland: Had six tackles (five solo) on 55 plays... had a quarterback hurry/pressure in which he hit Trent Dilfer, causing Dilfer's pass to be intercepted by Joey Porter. 11/20 at Baltimore: Had a game high 10 tackles (nine solo)...logged 82 snaps and one quarterback pressure/hurry...11/28 at Indianapolis: Tied a game high with nine tackles (seven solo) and his second interception of the season...returned the interception a career-long 36 yards to set up the team's only touchdown of the game...logged 62 plays and added one pass defense...12/4 vs. Cincinnati: Recorded three solo tackles and two passes defensed on 65 snaps...12/11 vs. Chicago: Recorded three tackles [one solo] and one pass defense while logging 57 snaps...12/18 at Minnesota: Started at SS and recorded five tackles (four solo) on 53 plays... 12/24 at Cleveland: Logged 51 plays...registered five tackles (four solo) and one pass defense...1/1 vs. Detroit: Led team with 10 solo tackles while logging 60 plays... defended one pass and forced one fumble...AFC Wild Card Game 1/8 at Cincinnati: Recorded six tackles (four solo), one tackle for a loss, one-half sack, one interception and one defensed pass...interception was second of his career in the postseason and was returned four yards and then pitched to FS Chris Hope who ran an additional five yards before being tackled ... AFC Divisional Game 1/15 at Indianapolis: Recorded seven tackles (two solo) and two passes defensed... had an interception overturned following a controversial replay challenge...teamed with Clark Haggans to tackle Edgerrin James at the two-yard line to prevent a Colts touchdown...AFC Championship Game 1/22 at Denver: Tied for second on the team with six tackles (five solo)...Super Bowl XL 2/5 vs. Seattle: Started at SS and recorded five tackles (four solo).

[16-16/2-2]: Named to his first career Pro Bowl...finished tied for second on the team (with Chris Hope) during the regular season with 97 total tackles (66 solo)...9/12 vs. Oakland: Finished with seven total tackles (four solo)...9/9 at Baltimore: Made play after play on defense and helped hold Ravens' running back Jamal Lewis to 62 yards,..led the team with 14 tackles [10 solo)...9/26 at Miami: Recorded his first pro interception and returned it 10 yards...finished with six total tackles (four solo)...also was credited with one

pass defense...played all 61 defensive snaps...10/3 vs. Cincinnati: Scored the first TD of his pro career on a dramatic interception, which he returned 26 yards to seal the Steelers' victory, his second interception in as many weeks...finished with six total tackles (five solo)... also was credited with two passes defensed...10/10 vs. Cleveland: Finished with four total tackles Itwo solo)...also was credited with one quarterback hurry/ pressure and one pass defense...logged all 59 defensive plays... 10/17 at Dallas: Registered seven total tackles (six solo)...was credited with two passes defensed...played all 63 defensive snaps...10/31 vs. New England: Finished with three total tackles [two solo)...was credited with one pass defense...played all 55 plays...also one solo special teams tackle...11/7 vs. Philadelphia: Led the team with six total tackles. all solo...played 37 defensive snaps... 11/14 at Cleveland: Produced the first multiple interception game of his career, finished with two interceptions, giving him a team-high four for the season...also recorded five total tackles (four solo)...11/21 at Cincinnati: Finished with five total tackles (two solo) ... was credited with one pass defense...played all 46 defensive snaps...11/28 vs. Washington: Made some big hits once again... finished with seven total tackles (six solo)...logged all 56 defensive snaps...12/5 at Jacksonville: Registered six total tackles (four solo),...also was credited with one pass defense and one special teams tackle... played all 66 defensive plays...12/12 vs. N.Y. Jets: Increased his team interception lead to five with a nifty first-quarter pick that set up the Steelers' first score of the game...returned the interception 22 yards... finished with nine tackles (five solo) and a pass defense...12/18 at N.Y. Giants: Registered six total tackles (four solo)...was credited with two passes defensed and two special teams tackles (one solo)...logged all 48 defensive plays... 12/26 vs. Baltimore: Collected four total tackles (two solo)...also was credited with a quarterback hurry/pressure...played all 54 defensive snaps... 1/2 at Buffalo: Registered his first sack of the season (for seven yards), the third of his career, in his limited action...played 12 defensive snaps...AFC Divisional Playoff 1/15 vs. N.Y. Jets: Registered the first postseason interception of his career...returned it 14 yards...finished with seven total tackles (four solo)... also was credited with a pass defense...AFC Championship Game 1/23 vs. New England: Finished with seven total tackles, including six solo stops.

(16-0): Came on strong at the end of the season...earned his way into the Steelers' pass defense and emerged as a top special teams player...led the STAR

PITTSBURGH Steelers

TROY POLAMALU

team with 25 special teams tackles [14 solo]...finished with 29 total tackles (16 solo) and two sacks...also was credited with three passes defensed and one forced fumble... 10/26 vs. St. Louis: Finished with four total tackles (three solo)...also was credited with a quarterback hurry/pressure and one pass defense...played 41 defensive snaps...11/23 at Cleveland: Finished with four total tackles (two solo) ... also was credited with a team-high four special teams tackles (three solo) and three guarterback hurries/pressures...11/3 vs. Cincinnati: Played 54 defensive snaps...registered his first career sack...played 29 defensive snaps...finished with four total tackles (all solo)...12/21 vs. San Diego: Registered his second career sack and first career forced fumble that was recovered by Deshea Townsend and led to a Steelers' TD...finished with two total tackles (one solo)...also was credited with one pass defense and three special teams assists.

Was a three-year starter who became the Trojans' first two-time All-American since Tony Boselli (1992, 1994)...was one of three finalists for the 2002 Jim Thorpe Award, given to the nation's top defensive back...recorded 278 tackles with 29 stops behind the line of scrimmage, six interceptions (returned three for touchdowns), 13 pass deflections, two fumble recoveries and four blocked punts during his career. 2002: Voted All-American first-team selection by The NFL Draft Report, Associated Press, Walter Camp, Football News, CBS Sportsline and ESPN, earning second-team honors from The Sporting News during his senior season...was one of three finalists for the Jim Thorpe Award...All-PAC-10 Conference first-team choice...was a team captain and recipient of the team's Most Inspirational Player Award and Co-Lifter Award... started every game except against California...finished third on the team with 68 tackles (53 solo), including three sacks and nine stops for losses...intercepted one pass and deflected four others. 2001: Was a Football Writers Association, The NFL Draft Report and College & Pro Football News-Weekly All-American first-team selection, adding second-team by the Associated Press and third-team recognition from Football News...also was an All-Pac-10 Conference first-team pick...was a team captain and USC's first All-American safety since Mark Carrier in 1989...also won USC's MVP Award... led team with 118 tackles (79 solo), including 13 for losses (with a 2-yard sack) and six passes defensed... had a team-best three interceptions, including two run backs for touchdowns...also had two forced fumbles, a fumble recovery (to set up a TD), three blocked punts and three punt returns for 27 yards (9.0 avg)...his 118 tackles were the most by a Trojan safety since Tim Mc-Donald had 140 in 1986. 2000: Received All-Pac 10 honorable mention honors as a sophomore...started all 12 games at strong safety...finished second on the team in tackles with 83 (including 5 for losses), plus he tied for the team lead in both pass deflections (?) and interceptions (2). 1999: Played regularly as a backup safety and linebacker as a freshman...appeared in eight games, making 12 tackles, including two sacks for 28 yards, forced two fumbles, broke up a pass and blocked a punt...majored in general studies.



PERSONAL Attended Douglas (Ure.) riight per Prep All-Northwest, Tacoma News Tribune Western 100 and All-Far West League second team as a senior... played running back and defensive back...averaged six touchdowns a season...was an All-State center fielder and two-time All-League basketball player...brother, Kaio Aumua, played football at UTEP...is the nephew of former USC fullback Kennedy Pola [1982-85], now the Jacksonville Jaguars' running backs coach...has another uncle, Al Pola, who played football at Penn State...has a cousin, Nicky Sualua, who was a running back with the Cincinnati Bengals and the Dallas Cowboys and attended Ohio State... is also the cousin of Leie Sualua, who was a defensive lineman at Oregon; and Joe Polamalu, who played for Oregon State in 1987 and 1988...is the son of Sulla Polamalu...has one brother, Sakio Aumua, and three sisters, Tria Aumua, Sheila Aumua and Lupe Aumua... grew up with cousins Joe Polamalu, Darren Polamalu and Brandon Polamalu...lives in Tenmile, Ore...married to Theodora Polamalu...Full name: Troy Aumua Polamalu.






TROY POLAMALU

D-I-	malula 200F C	to but the	- Canalast						
Pola	malu's 2005 Gan	ne-by-Gam	e Statistic	5					
Date	Opponent	T	AT	TOT	Sack/YDS	INT	PD	FF	FF
/11	TENNESSEE	3	0	3	0.0/0	1/6	1	0	10
/18	at Houston	3	0	3	3.0/33	0/0	1	0	(
/25	NEW ENGLAND	3	1	4	0.0/0	0/0	1	0	(
0/10	at San Diego	9	1	10	0.0/0	0/0	0	0	(
0/16	JACKSONVILLE	6	1	7	0.0/0	0/0	1	0	(
0/23	at Cincinnati	5	0	5	0.0/0	0/0	1	0	(
0/31		6	4	10	0.0/0	0/0	0	0	(
1/6	at Green Bay	6	1	7	0.0/0	0/0	0	0	ž
1/13		5	î	6	0.0/0	0/0	0	0	
1/20	at Baltimore	9	1	10	0.0/0	0/0	0	0	(
1/28	at Indianapolis	7	2	9	0.0/0	1/36	1	0	(
2/4	CINCINNATI	3	0	3	0.0/0	0/0	2	0	(
2/11		1	2	3	0.0/0	0/0	1	0	(
		4							
2/18			1	5	0.0/0	0/0	0	0	(
	at Cleveland	4	1	5	0.0/0	0/0	1	0	(
/1	DETROIT	10	0	10	0.0/0	0/0	1	1	(
	TOTALS	84	16	100	3.0/33	2/42	11	1	
	SEASON								
/8	at Cincinnati	4	2	6	0.5/2.5	1/4	1	0	(
/15	at Indianapolis	2	5	7	0.0/0	0/0	2	0	(
/22	at Denver	5	1	6	0.0/0	0/0	0	0	ĺ
/5	SEATTLE	4	1	5	0.0/0	0/0	0	0	I
OSTSE	ASON TOTALS	15	9	24	0.5/2.5	1/4	3	0	t
Pola	malu's 2004 Gan	o-hu-Gam	o Statistic						
_		_	_						
ate	Opponent	T	AT	TOT	Sack/YDS	INT	PD	FF	FF
/12	DAKLAND	4	3	7	0.0/0	0/0	0	0	1
/19	at Baltimore	10	4	14	0.0/0	0/0	0	0	(
/26	at Miami	4	2	6	0.0/0	1/10	1	0	(
0/3	CINCINNATI	5	1	6	0.0/0	1/26t	2	0	1
0/10	CLEVELAND	2	2	4	0.0/0	0/0	1	0	(
0/17	at Dallas	6	1	7	0.0/0	0/0	2	0	(
0/31	NEW ENGLAND	2	1	3	0.0/0	0/0	1	1	(
1/7	PHILADELPHIA	6	0	6	0.0/0	0/0	0	0	(
1/14		4	1	5	0.0/0	2/0	0	0	(
1/21		2	3	5	0.0/0	0/0	1	0	(
1/28		6	1	7	0.0/0	0/0	0	0	(
2/5	at Jacksonville	4	2	6	0.0/0	0/0	1	0	(
	N.Y. JETS	5	4	9	0.0/0	1/22	1	0	,
2/18		4	2	6	0.0/0	0/0	2	0	(
			2				0	0	(
	BALTIMORE	2		4	0.0/0	0/0			
/2	at Buffalo	2	0	2	1.0/7	0/0	0	0	(
	N TOTALS	68	29	97	1.0/7	5/58	12	1	,
	SEASON			-	0.070	244		-	
/15	N.Y. JETS	4	3	7	0.0/0	1/14	1	0	(
/23	NEW ENGLAND	6	1	7	0.0/0	0/0	0	0	
OSTSE	EASON TOTALS	10	4	14	0.0/0	1/14	1	0	(
Pola	malu's 2003 Gan	ne-by-Gam	e Statistic	s					
ate	Opponent	T	AT	TOT	Sack/YDS	INT	PD	FF	FF
1/7	BALTIMORE	0	0	0	0.0/0	0/0	0	0	(
/14	at Kansas City	1	1	2	0.0/0	0/0	0	0	
/21	at Cincinnati	0	3	3	0.0/0	0/0	0	0	(
/28	TENNESSEE	0	2	2	0.0/0	0/0	0	0	
0/5		1	0	1	0.0/0	0/0	0	0	
	at Denver	1	0	1	0.0/0	0/0	0	0	
	ST. LOUIS	3	1	4	0.0/0	0/0	1	0	
1/2	at Seattle	0	o	0	0.0/0	0/0	ū	0	
1/9	ARIZONA	1	0	1	0.0/0	0/0	0	0	
	at San Francisco	2	0	2	0.0/0	0/0	0	0	
		2	2	4			0	0	
	at Cleveland				0.0/0	0/0			
	DAKLAND	4	0	4	1.0/5 0.0/0	0/0	0	0	
12/7									

TROY POLAMALU

Pola	malu's 20	03 Ga	me-by	-Game S	itatist	ics (Cor	ntinue	d)					
Date	Opponent		1		AT	1	TOT	Sack/Y	DS	INT	PD	FF	FF
12/14			0		1		1	0.0	0/0	0/0	0	0	1
12/21	SAN DIEGO		1		1		2	1.0	0/5	0/0	1	1	- (
12/28	at Baltimore		.0		1		1	0.0	1/0	0/0	0	0	1
SEASO	N TOTALS		16		13		29	2.0/	10	0/0	3	1	- 1
Pola	malu's Ca	reer S	tatistic	s									
REGL	LAR SEAS	NO											
TACK													
Year	Team		GP		S	Solo		Ast	Tot	Sp T	Sacks	FF	F
2003	Pittsburgh		15		0	16		13	29	25	2.0	1	
2004	Pittsburgh		16	1	6	56		31	97	4	1.0	1	
2005	Pittsburgh		16	1	6	84		16	100	0	3.0	1	
NFL Totals		48	3	2	166		60	226	29	6.0	3		
NTER	CEPTIONS												
/ear	Team	No	Yds	Avg	LG	TD	PD						
5003	Pittsburgh	0	0	0.0	-	0	3						
2004	Pittsburgh	5	58	11.6	26t	1	12						
2005	Pittsburgh	2	42	21.0	36	0	11						
VFL To	tals	7	100	14.3	36	1	26						
	SEASON												
TACK													
rear .	Team		GP		S	Solo		Ast	Tot	Sp T	Sacks	FF	F
2004	Pittsburgh		5		5	10		4	14	0	0.0	0	
2005	Pittsburgh		4		4	15		9	24	0	0.5	0	
NFL To	tals		6		6	25		13	38	0	0.5	0	
NTER	CEPTIONS												
ear	Team	No	Yds	Avg	LG	TD	PD						
2004	Pittsburgh	1	14	14.0	14	0	1						
2005	Pittsburgh	1.	4	4.0	4	0	3						





Joey **Porter**

LINEBACKER

HEIGHT 6-3 • WEIGHT 250 • COLLEGE Colorado State • BIRTHDATE March 22, 1977
BIRTHPLACE Bakersfield, Calif. • HOW ACQUIRED 03-'99 (#73) • NFL EXPERIENCE 8th Year

[108-92/10-10]: Has developed into an explosive presence at the Steelers outside linebacker position...ranks sixth on the Steelers' all-time sack list with 53 career sacks...needs one sack to pass Greg Lloyd for fifth place [53.5]...has earned three trips to the Pro Bowl [2003, 2005, 2006]...was named the Steelers co-defensive captain the past three years...two-time All-Pro honoree...2002 Steelers defensive co-MVP.

2005 [16-16/4-4]: Posted 10.5 sacks to move into sixth on the Steelers career sacks' list...his 10.5 sacks were the most by a linebacker in the NFL and tied his career high [2000]...added three sacks in the playoffs...named AFC Defensive Player of the Week (Week

16) after finishing with three sacks, two forced fumbles and five tackles in the win at Cleveland...finished the year with 61 tackles [46 solo]...forced a team-high five fumbles and added two interceptions...9/11 vs.

Tennessee: Played 47 snaps on defense in his first action since returning from knee surgery during training camp...recorded four tackles (two solo), one sack and one forced fumble...9/18 at Houston: Played 58 defensive snaps...recorded three solo tackles, one sack and recovered one fumble...9/25 vs. New England: Played 72 snaps and posted one solo tackle and a quarterback hurry/pressure...10/10 at San Diego: Played 63 snaps and recorded two solo tackles...registered the team's only sack for a six-yard loss...10/16

JOEY PORTER

vs. Jacksonville: Had one of the best games this season finished with seven tackles (four solo), a sack for a 10-yard loss, a forced fumble and one pass defense... passed Dwight White for sixth place on the Steelers' all-time sack list with 46.5...10/23 at Cincinnati: Logged 57 snaps and registered three solo tackles and a quarterback hurry/pressure...10/31 vs. Baltimore: Tallied six tackles and one pass defense while logging 75 snaps...11/6 at Green Bay: Played in his 100th career game, logged 69 snaps and registered five tackles (three solo)...also had a quarterback hurry/ pressure and a pass defense...11/13 vs. Cleveland: Logged 54 plays and recorded two tackles (one solo) and a pass defense...had a sack for a loss of seven uards...intercepted a Trent Dilfer pass and returned it nine yards...11/20 at Baltimore: Recorded five tackles (four solo) on 81 snaps...11/28 at Indianapolis: Posted his team-best (tied) sixth sack of the season [minus-three yards] while also forcing a fumble by OB Peyton Manning...finished with three tackles (two solo) and a quarterback hurry/pressure on 60 snaps...12/4 vs. Cincinnati: Had three tackles (two solo) and two quarterback hurries/pressures while logging 65 plays...12/11 vs. Chicago: Recorded four tackles (three solo) on 57 snaps, registered three quarterback pressures/hurries and one sack for a loss of nine uards...12/18 at Minnesota: Recorded four tackles (three solo), including one tackle for a loss, and one quarterback hurry/pressure...teamed with Kimo von Delhoffen to sack Brad Johnson for a loss of four yards, his 50th career sack ... registered a pass defense when he intercepted a Brad Johnson pass at the Steelers' five-yard line to prevent a Vikings score...teamed with Larry Foote to tackle Michael Bennett in the end zone for a safety... 12/24 at Cleveland: Recorded five solo tackles and two forced fumbles...had three sacks for a loss of 23 yards and had one quarterback hurry/pressure...logged 51 snaps...1/1 vs. Detroit: Started at ROLB and logged 60 plays...recorded four tackles (two solo) and one quarterback hurry/pressure...AFC Wild Card Game 1/8 at Cincinnati: Started at ROLB and recorded three assisted tackles and one-half sack... AFC Divisional Game 1/15 at Indianapolis: Recorded two tackles (one solo) and 1.5 sacks for a loss of 13 yards...recorded his 1.5 sacks on the Colts second to final drive, including one on a fourth-and-16 play that turned the ball over on downs...AFC Championship Game 1/22 at Denver: Recorded four tackles (three solo), one sack for two yards...forced a fumble on the sack, which was recovered by NT Casey Hampton... Super Bowl XL 2/5 vs. Seattle: Started at LOLB and recorded three solo tackles

2004 [15-15/2-2]: Was selected to the 2005 AFC Pro Bowl squad for the second time...named to the Associated Press' second-team All-Pro squad...was selected as a defensive co-captain for the second straight year...finished the season with 63 total tackles (45 solo) with seven sacks, one interception and three forced fumbles...9/12 vs. Oakland: Finished with two total tackles (one solo)...played all 65 defensive snaps...also was credited one quarterback hurry/pressure...9/19 at Baltimore: Registered four tackles [two solo)...logged all 64 defensive plays...9/26 at Miami: Had one of his most effective days in nearly a year... was credited with his first sack of the season on which he forced Miami quarterback A.J. Feeley to fumble...finished with seven total tackles (four solo), tuing James Farrior for team honors...was credited with one quarterback hurry/pressure and one pass defense...10/3 vs. Cincinnati: Finished with five total tackles [three solo]...also was credited with eight quarterback hurries/pressures and three passes defensed...logged 66 defensive plays...10/10 vs. Cleveland: Registered five total tackles (four solo) also was credited with one quarterback hurry/pressure...played all 59 defensive snaps...10/17 at Dallas: Finished six total tackles (three solo)...also was credited with a quarterback hurry/pressure...logged all 63 defensive plays...10/31 vs. New England: Had his biggest game of the season, registering three sacks and two forced fumbles, both of which led to TDs...was selected the AFC Defensive Player of the Week for his performance_finished with eight total tackles (six solo)...also was credited with four quarterback hurries/pressures...played all 55 defensive snaps...11/7 vs. Philadelphia: Finished with two assists...played all 38 defensive snaps...11/14 at Cleveland: Was ejected from the game prior to kickoff because of a pre-game altercation...11/21 at Cincinnati: Recorded his fifth sack of the season... forced an intentional grounding penalty by Carson Palmer, registered one quarterback hurry/pressure... logged all 46 defensive plays and added two solo tackles...11/28 vs. Washington: Registered two sacks to move into a tie with Aaron Smith for the team lead...finished with five solo tackles...also was credited with two quarterback hurries/pressures...12/5 at Jacksonville: Finished with six total tackles (five solo)...was credited with three quarterback hurries/pressures... logged all 66 defensive plays...12/12 vs. N.Y. Jets: Registered three solo tackles...12/18 at N.Y. Giants: Registered two tackles-for-losses totaling six yards... finished with three solo tackles...also was credited with a quarterback hurry/pressure...played all 48 de-

JOEY PORTER

fensive snaps...12/26 vs. Baltimore: Recorded his first interception of the season, the sixth of his career and his first since Oct. 27, 2002 at Baltimore...finished with four total tackles (three solo) and two passes defensed...1/2 at Buffalo: Finished with one solo tackle in limited action...logged 12 defensive plays... AFC Divisional Playoff Game 1/15 vs. N.Y. Jets: Finished with three total tackles (two solo)...also was credited with a pass defense...AFC Championship Game 1/23 vs. New England: Registered his first sack of the postseason for a four-yard loss...finished with six total tackles (four solo).

2003 (14-14): Made a miraculous recovery from a gunshot wound suffered Sept. 6...had surgery Sept. 7 to remove the bullet, which lodged in his right thigh after entering his left buttocks...missed the first two weeks of the season but returned to finish with five sacks...also was credited with 62 total tackles (47 solo), two passes defensed and a fumble recovery...was inactive the first two weeks...9/21 at Cincinnati: Made his remarkable return to the field after being wounded by a gunshot... wasted little time making an impact and recorded his first sack of the season...played an impressive 37 defensive snaps...finished with three total tackles (two solo)...also was credited with a fumble recovery on Jason Gildon's interception, which he tried to lateral to Porter. 9/28 vs. Tennessee: Made his first appearance of the regular season at Heinz Field...finished with five total tackles (four solo)...played all 40 defensive snaps...10/26 vs. St. Louis: Recorded six tackles (four solo) and registered two sacks for 16 yards... 11/9 vs. Arizona: Registered his fourth sack of the season... finished with five total tackles (four solo) played 74 defensive snaps...12/7 vs. Oakland: Registered five total tackles, all solo...also was credited with a quarterback hurry/pressure and recovered a Raiders fumble... played all 53 defensive snaps... 12/21 vs. San Diego: Registered his fifth sack of the season and to tie Kevin Greene for eighth place on the Steelers' all-time sack list (35.5)...finished with five total tackles (three solo)... played all 66 defensive snaps...12/28 at Baltimore: Led the team with 10 total tackles (eight solo)...played all 63 defensive snaps.

the 2002 [16-16/2-2]: Earned his first selection to the 2003 Pro Bowl...also was named to the Associated Press, Sports Illustrated/Dr. Z and Pro Football Weekly first-team All-Pro squad...tied Jason Gildon for the team lead with nine sacks...became the first player in the NFL since sacks became an official statistic in 1982 to record eight sacks and four interceptions in a season...9/9 at New England: Logged all 70 defensive snaps in sea-

son-opener...finished with five total tackles (four solo)... also had one pass defense...9/15 vs. Oakland: Had one of his biggest days as a pro...was named the AFC Defensive Player of the Week for his performance...had two interceptions, both while the Raiders had driven deep into Steelers territory, for a total of 114 return yards...nearly returned one interception for a TD, but was tackled after racing 84 yards...attempted to lateral to Chad Scott, who would have gone untouched for the remaining 15 yards, but the play was nullified for what was called an illegal lateral...also registered three sacks of quarterback Rich Gannon...logged all 88 defensive plays...finished with 10 solo tackles and one guarterback hurry/pressure...9/29 vs. Cleveland: Produced another huge day...collected his third interception of the season, giving him a team-leading 141 interception return yards...was credited with seven total tackles (six solo) and one quarterback hurry/pressure...10/6 at New Orleans: Registered his fourth sack of the season, played all 56 defensive snaps, finished with six total tackles (five solo)...also had one quarterback hurry/pressure... 10/13 at Cincinnati: Registered two sacks, giving him six for the season... forced a fumble on one of his sacks that was recovered by Casey Hampton and returned 36 yards...logged all 66 defensive plays... led the team with nine total tackles (seven solo)...also had three quarterback hurries/pressures...10/27 at Baltimore: Finished with nine total tackles (six solo], also was credited four quarterback hurries/pressures...collected his fourth interception of the season and had two passes defensed...logged 78 defensive plays...11/3 at Cleveland: Finished with five total tackles (four solo) ... also was credited with a quarterback hurry/pressure...11/10 vs. Atlanta: Had another big game...finished with eight total tackles, all solo...recorded a sack for a seven yard loss, a forced fumble and a recovered fumble ...was credited with five quarterback hurries/pressures and two passes defensed...played all 82 defensive snaps...11/17 at Tennessee: Finished with six total tackles (five solo)...also recovered one fumble...played all 76 defensive snaps...11/24 vs. Cincinnati: Recorded six total tackles (five solo)...also was credited with two quarterback hurries/pressures... played all 63 defensive snaps...12/1 at Jacksonville: Was held to just one tackle, his lowest total of the season...had three quarterback hurries/pressures...logged all 50 defensive plays...12/8 vs. Houston: Registered his team high eighth sack of the season ... recorded two tackles, one solo... 12/15 vs. Carolina: Finished with three total tackles...also was credited with two quarterback hurries/pressures...logged all 41 defensive snaps 12/23 at Tampa Bay: Recorded four total

REVIEW

JOEY PORTER

tackles (one solo)...also was credited with a sack for 10 yards and a pass defense...AFC Wild Card Game 1/5 vs. Cleveland: Recorded the second postseason sack of his career for 15 yards...finished with seven solo tackles...AFC Divisional Playoff Game 1/11 at Tennessee: Finished with eight tackles [five solo].

[15-15/2-2]: Had another strong season... finished with 72 total tackles (60 solo)...tied Kendrell Bell for second on the team with nine sacks...was credited with three forced fumbles...9/9 at Jacksonville: Logged 49 defensive plays in season-opener...finished with eight tackles (six solo)...also had three quarterback hurries/pressures...9/30 at Buffalo: Played all 56 defensive snaps...finished with six total tackles (four solo)...also had one sack and five quarterback hurries/pressures...10/21 at Tampa Bay: Was named the AFC Defensive Player of the Week for his performance... set a career high with four sacks...played 69 defensive snaps...finished with seven solo tackles...also had five quarterback hurries/pressures and one pass defense... 10/29 vs. Tennessee: Logged all 52 defensive plays...finished with six total tackles (all solo) and had one quarterback hurry/pressure... 11/4 vs. Baltimore: Logged all 53 defensive plays...finished with seven total tackles (six solo) and two sacks...11/11 at Cleveland: Played all 64 defensive snaps...was credited with four total tackles (three solo)...also had two quarterback hurries/pressures and one forced fumble...11/18 vs. Jacksonville: Registered his team leading eighth sack of the season...logged all 55 defensive plays...finished with nine total tackles (seven solo)...also had three quarterback hurries/pressures, caused a fumble and had two passes defensed... 12/23 vs. Detroit: Set the tone early on the third play of the game when he registered his ninth sack of the season and forced a fumble by guarterback Mike McMahon that Jason Gildon retrieved and raced 27 yards for a TD...logged all 54 defensive plays...finished with two solo tackles...12/30 at Cincinnati: Logged all 104 defensive plays...finished with four total tackles [two solo]...also had four quarterback hurries/pressures and recovered one fumble...1/6 vs. Cleveland: Missed the final game of the season...was deactivated to rest his ailing shoulder... AFC Divisional Playoff Game 1/20 vs. Baltimore: Set the tone early with his pressure on Elvis Grbac that resulted in a Chad Scott interception...finished with six total tackles (two solo)...also was credited with a sack for five yards and two passes defensed...AFC Championship Game 1/27 vs. New England: Finished with five total tackles (four solo)...also was credited with one pass defense.

2000 [16-16]: Finished second to Jason Gildon with 10.5 sacks...teamed with Gildon to tie a team record for a duo with 24 sacks...registered 72 total tackles (49 solo)...also had one interception, three pass defenses, two forced fumbles and a fumble recoveru... was selected the AFC Defensive Player of the Month for October...9/3 vs. Baltimore: Had a productive day, registering five total tackles (four solo)...logged 61 defensive plays...also had three quarterback hurries/pressures and a pass defense...made a big hit on the special teams, recording one solo tackle, 9/17 at Cleveland: Logged 48 defensive plays...finished with two tackles (one solo)...9/24 vs. Tennessee: Logged 56 defensive plays...was credited with two total tackles...also recorded two quarterback hurries/pressures...10/1 at Jacksonville: Was credited with his first sack of the season...logged 53 plays... also was credited with three total tackles and two quarterback hurries/pressures...10/8 at N.Y. Jets: Registered a sack for the second straight game, his second sack of the season...logged 53 plays...also was credited with three total tackles... 10/15 vs. Cincinnati: Had his best game of the early season... finished with eight total tackles, including seven solo stops...was credited with three sacks-one for a safetu-and four guarterback hurries/pressures...also caused a fumble... 10/29 at Baltimore: Registered his sixth and seventh sacks of the season...logged 53 defensive snaps...finished with a team-high tying 10 total tackles, including six solo stops...also had two quarterback hurries/pressures...11/5 at Tennessee: Recorded his first career interception, thwarting a Titans scoring drive after they recovered a muffed punt deep in Steelers' territory...logged 72 defensive plays...finished with eight total tackles (seven solo)...also was credited with three guarterback hurries/pressures and one tackle for no gain... 11/12 vs. Philadelphia: Accumulated 82 defensive plays and registered five solo tackles ... returned a fumble for a touchdown, his second fumble return for a TD in his career...also was credited with one quarterback hurry/pressure...11/19 vs. Jacksonville: Registered his eighth sack of the season...logged 72 defensive snaps...finished with six total tackles, including four solo stops... 11/26 at Cincinnati: Played 61 defensive snaps...finished with eight total tackles including five solo stops...also recorded his ninth sack of the season... 12/24 at San Diego: Played 46 defensive snaps...finished with three total tackles...also had 1.5 sacks and two quarterback hurries/pressures.

JOEY PORTER

1999 (16-0): Increased his playing time over the course of the season...also excelled on special teams... finished with 15 total tackles, including 12 solo stops... also was credited with two sacks, one forced fumble and two fumble recoveries...finished the preseason as the team's leading tackler, compiling 22 total tackles, including 18 solo stops...also registered a team-high four sacks and forced a fumble. 9/12 at Cleveland: Made his presence felt despite his limited time on defense in season-opener...registered his first official sack (of Tim Couch) and forced a fumble in the fourth quarter... also had one solo special teams tackle...finished with two total tackles...9/19 at Baltimore: Recorded one quarterback hurry/pressure in 11 plays...9/26 vs. Seattle: Logged 13 plays... 10/3 vs. Jacksonville: Saw little action on defense but made a strong contribution on special teams...led the team with four solo special teams tackles... 10/17 at Cincinnati: Played on 15 plays...was credited with one guarterback hurry/pressure and one special teams tackle... 10/25 vs. Atlanta: Made a big hit on special teams on kick returner Tim Dwight...finished with one solo special teams tackle...11/7 at San Francisco: Had one special teams tackle... 11/14 vs. Cleveland: Recorded one special teams tackle...11/21 at Tennessee: Finished with one special teams assist...11/28 vs. Cincinnati: Tallied two special teams tackles... 12/2 at Jacksonville: Saw most of his action on special teams...partially deflected a punt... 12/12 vs. Baltimore: Logged his most extensive playing time because of an injury to Carlos Emmons...12/18 at Kansas Citu: Accumulated his most playing time of the season...logged 16 defensive plays...finished with two total tackles and was credited with a quarterback hurru/pressure...also had one special teams tackle...1/2 vs. Tennessee: Participated in 33 defensive plays...finished with a season-high eight tackles, including six solo stops...also registered a sack on which he forced quarterback Neil D'Donnell to fumble, recovered the fumble and returned it 46 yards for a TD...was credited with two quarterback hurries/pressures and one special teams tackle.



0B	Sacks	Dates
Brad Johnson	5.5	0.5 at Min 12/18/05*, 1.0 at TB
		12/23/02*, 4.0 at TB 10/21/01*
Tom Brady	4.0	3.0 vs. NE 10/31/04*, 1.0 vs. NE
		1/23/05 [AFC Championship]
Jon Kitna	3.5	0.5 at Cin-1/8/06* (Wild Card), 1.0
		at Cin 9/21/03*, 2.0 at Cin 10/13/02*
Trent Dilfer	3.0	1.0 vs, Cle 11/13/05*, 2.0 at Bal 10/29/00*
Charlie Frye	3.0	3.0 vs. Cle 12/24/05*
Rich Gannon	3.0	3.0 vs. 0ak 9/15/02
Akili Smith	3.0	2.0 vs, Cin 10/15/00*, 1.0 at Cin 11/26/00*
Peyton Manning	2.5	1.0 at Ind 11/28/05, 1.5 at Ind
		1/15/06* [Divisional]
Mark Brunell	2.0	1.0 at Jax 10/1/00*, 1.0 vs. Jax 11/19/00
Mark Bulger	2.0	2.0 vs. STL 10/26/03
David Carr	2.0	1.0 at Hou 9/18/05*, 1.0 vs. Hou 12/8/02
Randall Cunninghar	n 2.0	2,0 vs. Bal 11/4/01
Ryan Leaf	1.5	1.5 at SD 12/24/00*
Jeff Blake	1.0	1.0 vs. Ari 11/9/03*
Drew Brees	1.0	1.0 at SD 10/2/05*

QB	Sacks	Dates
Aaron Brooks	1.0	1.0 at NO 10/6/02
Tim Couch	1.0	1.0 at Cle 9/12/99*
A.J. Feeley	1.0	1.0 at Mia 9/26/04*
Doug Flutie	1.0	1.0 vs. SD 12/21/03*
Elvis Grbac	1.0	1.0 vs. Bal 1/20/02* [Divisional]
Kevin Johnson	1.0	1.0 vs. Cle 1/5/03* [Wild Card]
Rob Johnson	1.0	1.0 at Buf 9/30/01*
Byron Leftwich	1.0	1.0 vs. Jax 10/16/05
Ray Lucas	1.0	1.0 at NYJ 10/8/00*
Mike McMahon	1.0	1.0 vs. Det 12/23/01*
Steve McNair	1.0	1.0 vs. Ten 9/11/05*
Scott Mitchell	1.0	1.0 vs. Cin 10/15/00*
Neil O'Donnell	1.0	1,0 vs. Ten 1/2/00
Kyle Orton	1.0	1.0 vs. Chi 12/11/05*
Carson Palmer	1.0	1.0 at Cin 11/21/04*
Jake Plummer	1.0	1.0 at Den 1/22/06" [AFC Championship]
Jonathan Quinn	1.0	1,0 vs. Jax 11/18/01*
Patrick Ramsey	1.0	1.0 vs. Was 11/28/04*
Michael Vick	1.0	1.0 vs. Atl 11/10/02



JOEY PORTER

GOLLEGE Was a third-team All-America and All-Western Athletic Conference first-team selection by *The Sports Network...*registered 22 career sacks. **1998:** Recorded 53 tackles [36 solo] with eight quarterback hurries/pressures and 12 tackles-for-losses of 67 yards as a senior...finished third in NCAA Division I-A with a school single-season record-tying 15 sacks for minus 63 yards. **1997:** Played on defensive line for the first time after playing his first two seasons at H-back...finished with 35 tackles [23 solo] and ranked second on the team with six sacks for 39 yards and 16 tackles behind the line of scrimmage...majored in exercise & sport science.

AT

TOT

Sack/YDS

Porter's 2005 Game-by-Game Statistics

Opponent

PERSONAL Is married (Christy) with two daughters, Jayle [9] and Jasmine [7], and two sons, Joey Jr. [6] and Jacob [2]...was a two-time All-Conference selection as a wide receiver and a wingback during his senior year at Foothills (Calif.) High...led the team to a 9-2 record and a berth in the state playoffs, rushing 86 times for 1,086 yards [12.6 avg.) in his final campaign...named to the All-Section and All-State teams...lettered twice in football and basketball...son of Debra Porter and Richard Hunter... has one brother and two sisters...lives in Bakersfield, California...Full name: Joey Eugene Porter.

PD

FF

FR

INT

Date	Upponent		AI	101	Sack/TUS	104.1	PU	FF	FIG
9/11	TENNESSEE	2	2	4	1.0/8	0/0	0	1	.0
9/18	at Houston	3	0	3	1.0/2	0/0	0	0	1
9/25	NEW ENGLAND	1	0	1	0.0/0	0/0	0	0	0
	at San Diego	2	0	2	1.0/6	0/0	0	0	0
	JACKSONVILLE	4	3	7	1.0/10	0/0	1	1	0
	at Cincinnati	3	0	3	0.0/0	0/0	0	0	0
		1 T	-					~	
	BALTIMORE	6	0	6	0.0/0	0/0	2	0	0
11/6	at Green Bay	3	5	5	0.0/0	0/0	1	0	0
11/13	CLEVELAND	1	1	2	1.0/7	1/9	1	0	0
11/20	at Baltimore	4	1	5	0.0/0	0/0	0	0	0
11/28	at Indianapolis	2	1	3	1,0/3	0/0	0	1	0
12/4	CINCINNATI	2	1	3	0.0/0	0/0	0	0	0
12/11	CHICAGO	3	1	4	1.0/9	0/0	0	0	0
12/18	at Minnesota	3	1	4	0.5/2	1/0	1	0	0
	at Cleveland	5	0	5	3.0/23	0/0	0	2	0
1/1	DETROIT	5	2	4	0.0/0	0/0	0	0	0
	N TOTALS	46	15	61	10.5/70	2/9	6	5	1
	And the state of t	40	15	01	10.5//0	2/9	0	3	1
	SEASON		2	2	0.5/0.5	0.0		0	- 0
1/8	at Cincinnati	0	3	3	0.5/2.5	0/0	0	0	0
1/15	at Indianapolis	1	1	2	1,5/13	0/0	0	0	0
1/22	at Denver	3	1	4	1.0/2	0/0	0	1	0
2/5	SEATTLE	3	0	3	0.0/0	0/0	0	0	0
POSTS	EASON TOTALS	7	5	12	3.0/17.5	0/0	0	1	0
Port	er's 2004 Game	-by-Game S	tatistics						
Date	Opponent	I	AT	TOT	Sack/YDS	INT	PD	FF	FR
9/12	DAKLAND	1	1	2	0.0/0	0/0	.0	0	0
9/19	at Baltimore	2	2	4	0.0/0	0/0	0	0	0
9/26	at Miami	4	3	7	1.0/7	0/0	1	1	0
10/3	CINCINNATI	3	2	5	0.0/0	0/0	3	0	0
	CLEVELAND	4	1	5	0.0/0	0/0	0	0	0
	at Dallas	3	3	6	0.0/0	0/0	0	0	0
10/31		6	2	8	3.0/19	0/0	0	2	0
		0			0.0/0	0/0	0	0	0
11/7	PHILADELPHIA	U	5	2		0/0	U	Ū.	0
	at Cleveland	-2			ID NOT PLAY		100		
	at Cincinnati	2	0	2	1,0/8	0/0	1	0	0
	WASHINGTON	5	0	5	2,0/17	0/0	0	0	0
12/5	at Jacksonville	5	1	6	0.0/0	0/0	0	0	0
12/12	N.Y. JETS	3	0	3	0.0/0	0/0	0	0	0
12/18	at N.Y. Giants	3	0	3	0.0/0	0/0	0	0	0
12/26	BALTIMORE	3	1	4	0.0/0	1/3	2	0	0
1/2	at Buffalo	1	0	1	0.0/0	0/0	0	0	0
	IN TOTALS	45	18	63	7.0/51	1/3	7	3	0
	SEASON	7.5	100	22	1,020,240	20.2		-	
1/15	N.Y. JETS	2	1	3	0.0/0	0/0	1	0	0
1/23	NEW ENGLAND	4	2	6	1.0/4	0/0	0	0	0
	EASON TOTALS	6	3	9	1.0/4	0/0	1	0	0
10313	ENDON IDIALS	u	3		1.0/4	Uru			

JOEY PORTER

Port	er's 2003 Game-	by-Game S	tatistics						
Date	Opponent	T	AT	TOT	Sack/YDS	INT	PD	FF	F
9/7	BALTIMORE				INACTIVE				
9/14	at Kansas City				INACTIVE				
9/21	at Cincinnati	2	1	3	1,0/14	0/0	0	0	
9/28	TENNESSEE	4	1	5	0.0/0	0/0	0	0	
10/5	CLEVELAND	5	1	3	0.0/0	0/0	0	0	
		1	1	2	0.0/0	0/0	0	0	
10/26	ST. LOUIS	4	2	6	2.0/16	0/0	0	0	
11/2	at Seattle	3	0	3	0.0/0	0/0	0	0	
11/9	ARIZONA	4	1	5	1.0/6	0/0	0	0	
11/17	at San Francisco	1	1	2	0.0/0	0/0	0	0	
	at Cleveland	3	0	3	0.0/0	0/0	1	0	
11/30	CINCINNATI	6	1	7	0.0/0	0/0	1	0	
12/7	OAKLAND	5	0	5	0.0/0	0/0	0	0	
	at N.Y. Jets	1	2	3	0.0/0	0/0	0	0	
12/21	SAN DIEGO	3	2	5	1.0/7	0/0	0	0	
12/28	at Baltimore	8	2	10	0.0/0	0/0	0	0	
SEASO	N TOTALS	47	15	62	5.0/43	0/0	2	0	
Port	er's 2002 Game-	by-Game S	itatistics						- 7
Date	Opponent	Т	AT	TOT	Sack/YDS	INT	PD	FF	F
9/9	at New England	4.	1	5	0.0/0	0/0	1	0	
9/15	DAKLAND	10	0	10	3.0/16	2/114	2	0	
9/29	CLEVELAND	6	1	7	0.0/0	1/27	0	0	
10/6	at New Orleans	5	1	6	1.0/8	0/0	0	0	
10/13	at Cincinnati	7	2	9	2.0/10	0/0	0	1	
	INDIANAPOLIS	5	0	5	0.0/0	0/0	0	0	
10/27	202020000000000000000000000000000000000	6	3	9	0.0/0	1/12	2	0	
11/3	at Cleveland	4	1	5	0.0/0	0/0	0	0	
	ATLANTA	8	0	8	1.0/7	0/0	2	1	
11/17		5	1	6	0.0/0	0/0	0	0	
	CINCINNATI	5	1	6	0.0/0	0/0	0	0	
12/1	at Jacksonville	1	0	1	0.0/0	0/0	0	0	
12/8	HOUSTON	1	1	2	1.0/5	0/0	0	0	
	CAROLINA	2	1	3	0.0/0	0/0	0	0	
	at Tampa Bay	1	3	4	1.0/10	0/0	1	0	
	BALTIMORE	3	0	3	0.0/0	0/0	0	0	
	N TOTALS	73	16	89	9.0/56	4/153	8	2	
	SEASON	13				47.535			
1/5	CLEVELAND	.7	0	7	1.0/15	0/0	0	0	
1/11	at Tennessee	5	3	8	0.0/0	0/0	0	0	
POSTS	EASON TOTALS	12	3	15	1.0/15	0/0	0	0	
Port	er's 2001 Game-	by-Game S	itatistics						
Date	Opponent	T	AT	TOT	Sack/YDS	INT	PD	FF	F
9/9	at Jacksonville	6	2	8	0.0/0	0/0	0	0	
9/30	at Buffalo	4	2	6	1.0/9	0/0	0	D	
10/7	CINCINNATI	4	1	5	0.0/0	0/0	0	0	
	at Kansas City	4	0	4	0.0/0	0/0	0	0	
	at Tampa Bay	7	0	7	4.0/29	0/0	1	0	
	TENNESSEE	6	0	6	0.0/0	0/0	0	0	
11/4	BALTIMORE	6	1	7	2.0/12	0/0	0	0	
	at Cleveland	3	1	4	0.0/0	0/0	0	1	
11/18		7	2	9	1.0/3	0/0	2	1	
	at Tennessee	2	1	3	0.0/0	0/0	0	0	
12/2	MINNESOTA	2	0	2	0.0/0	0/0	0	0	
12/9	N.Y. JETS	3	0	3	0.0/0	0/0	0	0	
	at Baltimore	2	0	2	0.0/0	0/0	0	0	
	DETROIT	2	0	2	1.0/9	0/0	0	1	
	at Cincinnati	2	2	4	0/0	0/0	0	0	
						40.00	-	~	
	CLEVELAND				INACTIVE				

JOEY PORTER

POST	SEASON									
Date	Opponent	T	AT	TOT	Sack/Y	ns	INT	PD	FF	FF
1/20	BALTIMORE	2	4	6		0/5	0/0	2	0	0
1/27	NEW ENGLAND	4	1	5		0/0	0/0	1	0	0
POSTS	EASON TOTALS	6	5	11	1.0	0/5	0/0	3	0	0
Port	er's 2000 Gam	e-by-Game	Statistics							
Date	Opponent	T	AT	TOT	Sack/Y	DS	INT	PD	FF	FR
9/3	BALTIMORE	4	1	5	0.0	0/0	0/0	1	0	0
9/17	at Cleveland	1	1	2	0.0	0/0	0/0	0	0	0
9/24	TENNESSEE	0	2	2	0.0	0/0	0/0	0	0	0
10/1	at Jacksonville	1	2	3	1.0	0/3	0/0	0	0	0
10/8	at N.Y. Jets	2	1	3		0/5	0/0	0	1	0
10/15		7	1	8	3.0/		0/0	0	1	0
	CLEVELAND	1	1	2		0/0	0/0	0	0	0
10/29		6	4	10	2.0/		0/0	0	0	0
11/5	at Tennessee	7	1	8		0/0	1/0	2	0	0
11/12		5	0	5	-	0/0	0/0	0	0	1
11/19		4	2	6		0/4	0/0	0	0	0
	at Cincinnati	5	3	8		0/6	0/0	0	0	0
12/3	OAKLAND	1	0	1	0.0		0/0	0	0	0
	at N.Y. Giants	0	2	2		0/0	0/0	0	0	0
	WASHINGTON	2	1	4 3	1.5/1	0/0	0/0	0	0	0
	at San Diego N TOTALS	49	23	72	10.5/6		1/0	3	2	1
11 7 11 17	er's 1999 Gam		_	12	10.070		1,0			
Date	Opponent	T T	AT	TOT	Sack/Y	ns	INT	PD	FF	FR
9/12	at Cleveland	2	0	2		1/7	0/0	0	0	0
9/19	at Baltimore	0	0	0		0/0	0/0	0	0	0
9/26	SEATTLE	0	0	0		0/0	0/0	0	0	1
10/3	JACKSONVILLE	0	0	0		0/0	0/0	0	0	0
	at Buffalo	0	0	0	(0/0	0/0	0	0	0
10/17	at Cincinnati	0	0	0	(0/0	0/0	0	0	0
10/25	ATLANTA	0	0	0	(0/0	0/0	0	0	0
11/7	at San Francisco	0	0	0	(0/0	0/0	0	0	0
11/14	CLEVELAND	0	0	0	(0/0	0/0	0	0	0
11/21	at Tennessee	0	0	0		0/0	0/0	0	0	0
11/28	CINCINNATI	0	0	0	(0/0	0/0	0	0	0
12/2	at Jacksonville	0	0	0		0/0	0/0	.0	0	0
12/12		0	0	0		0/0	0/0	0	0	0
	at Kansas City	1	1	2		0/0	0/0	0	0	0
	CAROLINA	2	1	3		0/0	0/0	0	0	0
1/2	TENNESSEE N TOTALS	6 11	2	8 15		1/8	0/0	0	1	1 2
	er's Career Stat	100	4	15	2/	15	0/0	0	1	-
_	LAR SEASON	ile tile 3								
TACKI				- /-		-/-				
Year	Team	GP	GS	Solo	Ast	Tot	Sp T	Sacks	FF	FR
1999	Pittsburgh	16	0	11	4	15	15	2.0	2	1
2000	Pittsburgh	16	16	49	23	72	1	10.5	2	1
2001	Pittsburgh	15	15	60	12	72	0	9.0	3	1
2002	Pittsburgh	16	16	73	16	89	0	9.0	5	2
2003	Pittsburgh	14	14	47	15	62	0	5.0	0	1
2004	Pittsburgh	15	15	45	18	63	0	7.0	3	0
2005	Pittsburgh	16	16	46	15	61	0	10.5	5	1
	tals	108	92	331	103	434	16	53	17	7



JOEY PORTER

Port	er's Caree	r Stat	istics										
REGU	LARSEAS	ON											
INTER	CEPTIONS												
Year	Team	No	Yds	Avg	LG	TD	PD						
1999	Pittsburgh	0	0	0.0	-	0	0						
2000	Pittsburgh	1	0	0.0	0	0	3						
2001	Pittsburgh	0	0	0.0	-	0	3						
2002	Pittsburgh	4	153	38.3	84	0	8						
2003	Pittsburgh	0	0	0.0	-	0	2						
2004	Pittsburgh	1	3	3.0	3	0	7						
2005	Pittsburgh	2	9	4.5	9	0	6						
NFL Totals		8	165	20.6	84	0	29						
POST	SEASON												
TACK	LES												
Year	Team		GP	G	S	Solo		Ast	Tot	Sp T	Sacks	FF	FR
2001	Pittsburgh		2		2	6		5	11	0	1.0	0	0
2002	Pittsburgh		2		2	12		3	15	0	1.0	0	0
2004	Pittsburgh		2		2	Б		3	9	0	1.0	0	0
2005	Pittsburgh		4		4	7		5	12	0	3.0	1	0
NFL To	itals		10	1	0	31		16	47	0	6.0	1	0
INTER	CEPTIONS												
Year	Team	No	Yds	Avg	LG	TD	PD						
2001	Pittsburgh	0	0	0.0	-	0	3						
2002	Pittsburgh	0	0	0.0	-	0	0						



2004 Pittsburgh

2005 Pittsburgh

NFL Totals

0

0

0

0

0.0

0.0

0.0



0

0

0

Jeff **Reed**

KICKER

MEIGHT 5-11 • WEIGHT 225 • COLLEGE North Carolina • BIRTHDATE April 9, 1979
BIRTHPLACE Kansas City, Mo. • HOW ACQUIRED FA-'02 [11/19/02] • NFL EXPERIENCE 5th Year

PRO [54-0/8-0]: Joined the Steelers Nov. 20, 2002, as a free agent and quickly contributed...has made 82.9 percent [92 of 111] of his field goal attempts entering the 2006 season...his 82.9 career percent is the best in team history...entered 2006 ranked sixth in scoring in team history with 402 points [92 FGs and 126 PATs]...has kicked five game-winning field goals in his career, including one in overtime...has kicked a career-best 51-yard field goal three times...has made 36 straight field goals inside of 40 yards...connected on his last eight postseason field goals...set Steelers singlegame record for field goals as he booted six in a 25-23 win at Jacksonville on Dec. 2, 2002.

2005 [16-0/4-0]: Made 24-of-29 field goals and all 45 of his PATs for 117 points...was a perfect 20-for-20 in field goals of less than 40 yards...set team record by making 22 straight field goals, dating back to 2004, breaking the previous record of 19 set by Gary Anderson in 1994...9/11 vs. Tennessee: Converted 2-of-2 field-goal attempts from 44 and 27 yards...tied Gary Anderson's [1994] team record of 19 consecutive successful field-goal attempts...converted all four PAT attempts...9/18 at Houston: Converted both field-goal attempts from 37 and 35 yards to set a new team record with 21 consecutive successful attempts...converted all three PAT attempts...scored nine points including two field goals and three PATs...9/25 vs. New England: Connected on field goals of 33 and 24

JEEF REED

yards...missed a 52-yard field goal attempt to snap his Steelers' record of consecutive converted field goals at 22...kicked two PATs and finished with eight points...10/10 at San Diego: Kicked game-winning 40-yard field goal with six seconds remaining in the fourth quarter to give the Steelers a 24-22 win on Monday Night Football...converted all three of his PATs...kicked off five times and placed one kick into the end zone... 10/16 vs. Jacksonville: Converted both extra point attempts...made a 29-yard field goal to tie the game but missed a 46-yard attempt that sailed wide right...finished the game with five points... 10/23 at Cincinnati: Was perfect on field goal attempts of 27 and 39 yards...went 3-for-3 on PATs...finished the game with nine points...also registered a solo special teams tackle... 10/31 vs. Baltimore: Booted the game-winning 37-yard field goal with 1:36 remaining in the fourth quarter, finished a perfect 2-for-2 in field goal attempts and 2-for-2 in PATs...extended his streak of consecutive games with at least one field goal to 18 games...11/6 at Green Bay: Tallied eight points on two field goals and two extra points...nailed field goals of 32 and 24 yards...missed on a 51-yard attempt that was partially blocked...converted his 28th and 29th straight field goals inside of 40 yards...19th straight game with at least one field goal., 11/13 vs. Cleveland: Converted his 30th straight field goal inside of 40 yards (33)...20th straight game with at least one field goal...was a perfect 4-for-4 on PATs...also made a 42-yard field goal...was 2-for-3 on field goals with his only miss being blocked...11/20 at Baltimore: Converted two field goals of 47 and 37 yards and one extra point for seven points...has gone 21 straight games with at least one field goal conversion and has made 31 straight field goals inside of 40 yards (37)...11/28 at Indianapolis: Missed his only field goal attempt (41), snapping his streak of 21 straight games with at least one field goal ... scored his only point of the game on a PAT...12/4 vs. Cincinnati: Was perfect on the day going 4-for-4 on PATs and converting his only field goal attempt (23 yards) for a total of seven points...12/11 vs. Chicago: Went 3-for-3 on PATs...12/18 at Minnesota: Totaled 10 points on three field goals and one PAT...converted all three field goal attempts from 21, 41 and 26 yards...converted his 33rd and 34th straight field goal inside of 40 yards...moved into sixth all-time on the Steelers' scoring list ahead of Hall of Fame receiver John Stallworth with 386 career points...12/24 at Cleveland: Was perfect on

the day...went 5-for-5 on PATs and 2-fof-2 on FGs for a season-high 11 points...hit field goals of 26 and 31 yards, his 35th and 36th consecutive field goals from inside of 40 yards... 1/1 vs. Detroit: Was a perfect 5-for-5 on PATs for five points...did not attempt a field goal. AFC Wild Card Game 1/8 at Cincinnati: Kicked a 21-uard FG and converted all four PAT attempts for a total of seven points... AFC Divisional Game 1/15 at Indianapolis: Was perfect on the day, going 3-for-3 on PATs...did not attempt a field goal...AFC Championship Game 1/22 at Denver: Converted his only two FG attempts from 47 and 42 yards...47-yard kick was the longest of his career in the postseason...converted all four PAT attempts...forced one touchback on a deep kickoff... Super Bowl XL 2/5 vs. Seattle: Was a perfect 3for-3 on PATs...did not attempt a field goal.

2004 [16-0/2-0]: Scored 100 points for the second consecutive year...named the AFC Special Teams Player of the Month for Dec.-Jan., the second time in his career that he earned that award in that month (2002) ... ended the year strong, with a string of 17 straight field goals...converted all 40 PATs and 28 of 33 field goals [84.8 percent].. 9/12 vs. Oakland: Kicked the game-winning field-goal [42 yards) on his only field-goal attempt with seven seconds remaining...converted all three PATs...9/19 at Baltimore: Missed his only field-goal attempt from 48 yards (wide left)...connected on his only PAT attempt...9/26 at Miami: Came up big when it counted again in miserable weather ... rebounded from two missed field goals (one which he had to re-kick after making the first because of penalty) to make a 51-yard field goal, which was the eventual game-winner...tied his career long with the 51 yarder...scored seven points ... 10/3 vs. Cincinnati: Converted all four PAT attempts...10/10 vs. Cleveland: Scored 10 points, converting both field-goal attempts (47 and 26) and all four PAT attempts... 10/17 at Dallas: Connected on another key field goal, tuing his career long with a 51-yard field goal in the first half to give the Steelers a 10-7 lead...converted all three of his PAT attempts for a seven-point game... 10/31 vs. New England: Finished with 10 points, including 2-for-2 in field-goal attempts and 4-for-4 in PAT attempts...11/7 vs. Philadelphia: Converted 2-of-3 field goal attempts and added three PATs for 11 points...missed his first field-goal attempt of 33 yards but rebounded by nailing his next two...11/14 at Cleveland: Scored six points, converting all three PAT attempts and

JEFF REED

1-of-2 field goal attempts...11/21 at Cincinnati: Nailed his only field-goal attempt of the day [32 uards) and both PAT attempts... 11/28 vs. Washington: Scored 10 points, converting three key field goals and his only extra-point attempt...12/5 at Jacksonville: Kicked a game-winning 37-yard field goal with 1:37 remaining, also converted two PATs...12/12 vs. N.Y. Jets: Was perfect again, converting both PAT attempts and a 34-yard field goal...12/18 at N.Y. Giants: Had a 15-point day, converting all four field-goal attempts and three PATs...12/26 vs. Baltimore: Scored eight points, two field goals and two PATs-his field-goal string to 12 straight converted... 1/2 at Buffalo: Continued his torrid pace, converting 5-of-5 field-goal attempts and both PATs for a 17-point performance... was selected as the AFC Special Teams Player of the Week for his performance... AFC Divisional Playoff Game 1/15 vs. N.Y. Jets: Kicked his fourth gamewinning field goal of the season, his third to end the game, from 33 yards in overtime...connected on an earlier 45-yard attempt...also converted both of his PAT attempts...AFC Championship Game 1/23 vs. New England: Converted both of his field-goal attempts of 43 and 20 yards and all three PAT attempts for a nine-point performance.

2005 [16-0]: Finished with 100 points for the first time in his brief career...converted 31-of-32 PAT attempts and 23-of-32 [71.9 percent] field-goal attempts...9/14 at Kansas City: Kicked a careerlong 51-yard field goal in his eight-point effort ... added a 20-yard field goal and connected on two PAT attempts...9/21 at Cincinnati: Missed his first field goal in his previous 11 attempts...missed a 24-yard attempt on the Steelers' first offensive series-his first miss from inside the 30-yard line...converted a 33-yard field goal...11/2 at Seattle: Had a big day, converting all three field goal attempts and his only PAT attempt for a 10-point day...had a long of 49 yards...11/9 vs. Arizona: Had a string of seven straight field goals end with his 23-yard miss early in the game...converted all four of his PAT attempts...12/7 vs. Oakland: Had a tough day in difficult weather conditions...converted 2-of-4 fieldgoal attempts and all three of his PAT attempts... made two 40-plus-yard attempts but missed from 47 and 48 yards... 12/14 at N.Y. Jets: Had a tough day in severe weather conditions...missed both field-goal attempts from 43 and 20 yards in a heavy snow...was held scoreless for the first time during the season...12/21 vs. San Diego: Rebounded

from a disappointing performance the previous game by converting both field-goal attempts, including a long of 47...tarnished an otherwise perfect day by missing his final of five PAT attempts, his first miss of the season.

[6-0/2-0]: Had an excellent season, converting 17-of-19 field goals [89.5 percent] and 25of-26 PAT attempts...11/24 vs. Cincinnati: Scored 11 points in his pro debut and hit the eventual game-winning 45-yard field goal...his only mistake on the day was a missed PAT attempt...also had a 51-yard field goal attempt sail wide... 12/1 at Jacksonville: Had a record-setting performance in just his second appearance...tied a Steelers' record with six field goals, including the eventual gamewinning 50-yarder...tied for second-highest field goal total in NFL history...scored 19 of the team's 25 points... 12/8 vs. Houston: Connected on 2of-3 field goal attempts...had a string of 11 straight end when he missed a 43-yarder in the fourth quarter...12/15 vs. Carolina: Was perfect on six kicks-three PATs and three field-goal attemptsfor 12 points...converted field goals of 36, 41 and 23 yards... 12/23 at Tampa Bay: Converted both PAT attempts and his only field goal attempt of 26 yards for a five-point day...12/29 vs. Baltimore: Continued his remarkable season...connected on all four of his kicks-two field goals (23 and 48) and both PAT attempts...finished with eight points...AFC Wild Card Game 1/5 vs. Cleveland: Missed his only field goal attempt (46 yards), but converted all four of his PAT attempts...AFC Divisional Playoff Game 1/11 at Tennessee: Converted 3-of-4 fieldgoal attempts, missing a 44-yard attempt...made both PAT attempts.

COLLEGE Had never kicked in a college game until the 2000 season, but emerged as one of the most consistent kickers in the country over his two college seasons... entered the 2000 season as a walk-on, but earned a scholarship with his results...connected on 28-of-36 field goal attempts and 66-of-67 extra point tries in his career...set a UNC record with 66-consecutive extra points...2001: Was an honorable mention All-Atlantic Coast Conference pick...established a career best as a senior with a 49-yard field goal against East Carolina with 2:48 remaining to help seal UNC's 24-21 win...connected on 12-of-16 field goal attempts...was also first-team Academic All-ACC...2000: Was a second-team All-ACC player as a



JEEF REED

junior...made 16-of-20 field goal attempts and 30of-30 extra point attempts and was one of 20 semifinalists for the Lou Groza Award, given annually to the nation's top kicker...majored in journalism with a minor in communications.

ONAL all-county honors at East Earned all-conference and Mecklenburg High School in Charlotte...kicked a 54uard field goal, the longest in school history and the second longest in state history...played four years

of soccer and set school records for assists in a game, season and career...earned all-conference honors and led his team to the state finals,..was a member of the National Honor Society and Spanish National Honor Society...his father, Morris, played basketball for Wichita State and his mother, Pam, was a cheerleader for Wichita State, his sister, Kristen, played soccer at UNC-Charlotte and one year professionally for the Carolina Speed...Full name: Jeffrey Montgomery Reed.

Reed's Game Winners							
42 yards	(vs. 0ak, 9/12/04)	24-21 w/ 0:07 left					
40 yards	(at SD, 10/10/05)	24-22 w/ 0:06 left					
37 yards	(vs. Balt, 10/31/05)	20-19 w/ 1:36 left					
37 yards	[at Jax, 12/5/04]	17-16 w/ 0:18 left					
33 yards*	(vs. N.Y. Jets, 1/15/05)	20-17 0T w/ 3:56 left					

Reed's Top Five Lo	ngest Fie	ld Goals

51 yards	10/17/04 at Dallas	
51 yards	9/26/04 at Miami	
51 yards	9/14/03 at Kansas City	
50 yards	12/1/02 at Jacksonville	
49 yards	11/2/03 at Seattle	

Reed's Longest Indoor Field Goals

41 yards	12/18/05 at Minnesota	
	11/28/05 at Indianapolis	
	12/18/05 at Minnesota	

Reed's Longest Outdoor Field Goals

51 yards	10/17/04 at Dallas	
51 yards	9/26/04 at Miami	
51 yards	9/14/03 at Kansas City	

Reed's Ca	reer Totals	
2002	17-19	
2003	23-32	
2004	28-33	
2005	21-25	
4 years	89-109 .817%	

Most Points	19	[12/1/02 at Jacksonvile]
Most FGs Attempted	6*	[12/1/02 at Jacksonville]
Most FGs Made	6*	[12/1/02 at Jacksonville]
Most Missed FGs	2	[Three, Last: 9/26/04 at Miami]
Longest FG	51	(Three, Last: 10/17/04 at Dallas)
Longest FG Attempted	51	(Several, Last: 10/17/04 at Dallas)
Most PATs Made	5	[2 times, Last: 1/1/06 vs. Detroit]
Most Consecutive PATs	86	(began 12/28/03 at Baltimore to present
POSTSEASON		
Most Points	11	[1/11/03 at Tennessee]
Most FGs Attempted	4	[1/11/03 at Tennessee]
Most FGs Made	3	[1/11/03 at Tennessee]
Most Missed FGs	1	[Last: 1/11/03 at Tennessee]
Longest FG	47	(1/22/06 at Denver)
Longest FG Attempted	47	(1/22/06 at Denver)
Most PATs Made	4	[Three, Last: 1/22/06 at Denver]
Most Consecutive PATs	25	(began 11/5/03 vs. Cleveland to present

Date	Opponent	FGM-A	Lg.	Blkd.	PA-A	Pts.	1-19	20-29	30-39	40-49	50-
9/11	TENNESSEE	2.2	44	0	4-4	10	0.0	1-1	0-0	1-1	0-0
9/18	at Houston	2.2	37	0	3-3	9	0.0	0-0	2-2	0-0	0-0
9/25	NEW ENGLAND	2-3	33	0	2-2	8	0.0	1-1	1-1	0.0	0-1
10/10	at San Diego	1-1	40	0	3-3	6	0-0	0-0	0.0	1-1	0-0
10/16	JACKSONVILLE	1-2	29	0	2-2	5	0-0	1-1	0.0	0-1	0-0
10/23	at Cincinnati	2-2	39	0	3-3	9	0-0	1-1	1-1	0.0	0-0
10/31	BALTIMORE	2-2	42	0	2-2	8	0.0	0-0	1-1	1-1	0-0
11/6	at Green Bay	2-3	32	1	2-2	8	0.0	1-1	1-1	0.0	0-1
11/13	CLEVELAND	2-3	42	1	4-4	10	0.0	0-0	1-1	1-2	0-0
11/20	at Baltimore	2-2	44	.0	1-1	7	0-0	0-0	1-1	1-1	0-0
11/28	at Indianapolis	0-1	-	0	1-1	1	0-0	0-0	0-0	0-1	0-0
12/4	CINCINNATI	1-1	23	0	4-4	7	0.0	1-1	0-0	0.0	0.0
12/11	CHICAGO	0-0	-	0	3-3	3	0-0	0-0	0.0	0.0	0-0
12/18	at Minnesota	3-3	41	0	1-1	10	0.0	2-2	0-0	1-1	0-0
12/24	at Cleveland	2-2	31	0	5.5	11	0-0	1-1	1-1	0-0	0-0
1/1	DETROIT	0-0	-	0	5-5	5	0-0	0-0	0.0	0-0	0-0
EASO	N TOTALS	24-29	44	2	45-45	117	0-0	9-9	9-9	6-9	0-2

* Team Record

12/14 at N.Y. Jets 12/21 SAN DIEGO 12/28 at Baltimore

SEASON TOTALS

PITTSBURGH Steelers

JEFF REED

Date	Opponent	FGM-A	Lg.	Blkd.	PA-A	Pts.	1-19	20-29	30-39	40-49	50+
	SEASON	1000-2	rg.	DING.	1.0.0	1.13.	2.20	20.23	30-33	40.45	204
1/8	at Cincinnati	1-1	21	0	4-4	7	0.0	1-1	0-0	0-0	0-0
1/15	at Indianapolis	0-0	-	0	3-3	3	0.0	0.0	0-0	0.0	0.0
1/22	at Denver	2-2	47	0	4-4	10	0.0	0.0	0-0	2-2	0.0
2/5	SEATTLE	0-0	-	0	3-3	3	0-0	0.0	0-0	0.0	0-0
	EASON TOTALS	3-3	47	0	14-14	23	0-0	1-1	0-0	2-2	0-0
Ree	d's 2004 Game	-by-Gan	ne Stati	stics							- 1
Date	Opponent	FGM-A	Lg.	Blkd.	PA-A	Pts.	1-19	20-29	30-39	40-49	50+
9/12	DAKLAND	1-1	42	0	3-3	6	0.0	0.0	0-0	1-1	0-0
9/19	at Baltimore	0-1	_	0	1-1	1	0.0	0-0	0-0	0-1	0-0
9/26	at Miami	2-4	51	0	1-1	7	0.0	0-0	0-0	1-3	1-1
10/3	CINCINNATI	0-0	-	0	4-4	4	0-0	0-0	0.0	0-0	0-0
	CLEVELAND	2-2	47	0	4-4	10	0-0	1-1	0-0	1-1	0-0
10/17		1-1	51	0	3-3	6	0-0	0.0	0.0	0-0	1-1
	NEW ENGLAND	2-2	29	0	4-4	10	1-1	1-1	0.0	0-0	0-0
11/7	PHILADELPHIA	2-3	42	0	3-3	9	0.0	0.0	1-2	1-1	0-0
11/14		1-2	20	0	3-3	6	0-0	1-2	0.0	0-0	0-0
11/21		1-1	32	0	2.2	5	0-0	0-0	1-1	0-0	0.0
	WASHINGTON	3-3	36	0	1-1	10	0.0	0.0	3-3	0-0	0.0
12/5	at Jacksonville	1-1	37	0	2-2	5	0-0	0-0	1-1	0-0	0-0
	N.Y. JETS	1-1	34	0	2-2	5	0-0	0-0	1-1	0-0	0-0
	at N.Y. Giants	4-4	38	0	3-3	15	0-0	2-2	2-2	0-0	0-0
	BALTIMORE	2.2	40	0	2-2	8	0-0	1-1	0-0	1-1	0-0
1/2	at Buffalo	5-5	37	0	2-2	17	0.0	2-2	3-3	0-0	0.0
	N TOTALS	28-33	51	0	40-40	124	1-1	8-9	12-13	5-8	2-2
	SEASON				45.12	1000					
1/15	N.Y. JETS	2-2	45	0	2-2	8	0.0	0-0	1-1	1-1	0-0
1/23	NEW ENGLAND	2.2	43	0	3-3	9	0-0	1-1	0-0	1-1	0-0
POSTS	EASON TOTALS	4-4	45	0	5-5	17	0-0	1-1	1-1	2-2	0-0
Ree	d's 2003 Game	-by-Gan	ne Stati	stics							
Date	Opponent	FGM-A	Lg.	Blkd.	PA-A	Pts.	1-19	20-29	30-39	40-49	50+
9/7	BALTIMORE	5-5	31	0	4-4	10	0-0	1-1	1-1	0-0	0-0
9/14	at Kansas City	2-2	51	0	2-2	8	0-0	1-1	0-0	0-0	1-1
9/21	at Cincinnati	1-2	33	0	2-2	5	0-0	0-1	1-1	0.0	0-0
9/28	TENNESSEE	2.3	26	0	1-1	7	0-0	2-2	0-1	0-0	0-0
10/5	CLEVELAND	2-2	37	0	1-1	7	0-0	0-0	2-2	0-0	0.0
10/12	at Denver	5-5	26	0	0-0	6	0-0	5-5	0-0	0-0	0-0
10/26	ST. LOUIS	0-0	-	0	3-3	3	0-0	0.0	0-0	0-0	0-0
11/2	at Seattle	3.3	49	0	1-1	10	0.0	1-1	1-1	1-1	0-0
11/9	ARIZONA	0-1	-	0	4-4	4	0.0	0-1	0.0	0.0	0-0
11/17	at San Francisco	0-1	-	0	2-2	2	0.0	0-0	0-0	0-1	0-0
11/23	at Cleveland	2-3	46	0	1-1	7	0-0	1-1	0-0	1-2	0-0
11/30	CINCINNATI	2-2	39	0	2-2	8	0-0	1-1	1-1	0.0	0-0
12/7	DAKLAND	2-4	44	0	3-3	9	0-0	0-0	0-0	2-4	0-0
12/14	at N.Y. Jets	0-2	-	0	0-0	0	0-0	0-1	0-0	0.1	0-0
12/21	SAN DIEGO	2-2	47	0	4-5	10	0-0	0-0	0-0	2-2	0-0
12/20	at Raltimore	1.1	12	0	1.1	(4)	0.0	0-0	0.0	1.1	n.c

0000

1-1 31-32

42

51

1-1

23-32

4

100

0-0

0-0

0-0

9-12

0-0

6-7

1-1

7-11

0-0





JEFF REED

Ree	d's 2002 Gam	e-by-Ga	me Stat	istics								
Date	Opponent	FGM-A	Lg.	Blkd.		D NO	Pts.	1-19	20-29	30-39	40-49	504
11/24	CINCINNATI	3.4	45	0	2-3	202	11	0-0	0-0	1-1	2-2	0-
12/1	at Jacksonville	6-6	50	0	1-1		19	0-0	2-2	2-2	1-1	1-1
12/8	HOUSTON	2-3	40	0			6	0-0	0-0	1-1	1-2	0-0
200	CAROLINA	3-3	41	0	3-3		12	0-0	1-1	1-1	1-1	0-0
	at Tampa Bay	1-1	26	0	2-2		5	0-0	1-1	0.0	0.0	0-0
	BATLIMORE	2-2	48	0	2-2		8	0-0	1-1	0-0	1-1	0-0
	N TOTALS	17-19	50	0			61	0-0	5-5	5-5	6-7	1-7
	SEASON	11-13	30	U	10-11		01	0-0	3-3	3-3	0.1	1.
		FC11 4	1.0	Blkd.	54.4		Pts.	4.40	20.20	30-39	40-49	50+
Date	Opponent	FGM-A	Lg.		PA-A			1-19	20-29			144
1/5	CLEVELAND	0-1	-	0	4.4		4	0-0	0-0	0.0	0-1	0-0
1/11	at Tennessee	3-4	40	0	2-2		11	0-0	0-0	2-2	1-2	0-0
POSTS	EASON TOTALTS	3-5	40	0	6-6		15	0-0	0-0	2-2	1-3	0-1
Ree	d's Career Sta	tistics										
	LAR SEASON											
SCOR					12	V.	Du	1100	um's	2.		
rear .	Team	GP	FG	FGA	Pct	Lg	Blk	XP	XPA	Pct	Blk	Point
2002	Pittsburgh	6	17	19	.895	50	0	10	11	.909	0	6:
2003	Pittsburgh	16	23	32	.719	51	0	31	32	.969	0	10
2004	Pittsburgh	16	28	33	.848	51	0	40	40	1.000	0	124
2005	Pittsburgh	16	24	29	.828	44	5	45	45	1.000	0	117
NFL To		54	92	113	.829	51	5	126	128	.984	0	407
	GOALS											
Year	Team	1-19	Pct	20-29		30	0-39	Pct	40-49	Pct	50+	Pc
2002	Pittsburgh	0/0	.000	5/5	1.000		5/5	1.000	6/7	.857	1/2	.500
2003	Pittsburgh	0/0	.000	9/12			6/7	.857	7/12	.583	1/1	1.000
2004	Pittsburgh	1/1	1.000	8/9	.889	17	2/13	.923	5/8	.625	2/2	1.000
2005	Pittsburgh	0/0	.000	9/9	1.000		9/9	1.000	6/9	.667	0/2	.000
NFL To	tals	1/1	1.000	31/35	.886	37	2/34	.941	24/36	.667	4/7	.571
Additio	onal statistics: Sp											
	H	as convert	ted 0-of-2	onside ki	ck attempts:	0-0 in a	2002, 0-0) in 2003, 0	-0 in 2004,	0-2 in 2005.		
POST	SEASON											
SCOR	ING											
Year	Team	GP	FG	FGA	Pct	Lg	Blk	XP	XPA	Pct	Blk	Points
2002	Pittsburgh	2	3	5	.600	40	0	6	6	1.000	0	15
2004	Pittsburgh	2	4	4	1.000	45	0	5	5	1.000	0	17
2005	Pittsburgh	4	3	3	1.000	47	0	14	14	1.000	0	23
NFL To	tals	8	10	12	.833	47	0	25	25	1.000	0	55
FIELD	GOALS											
Year	Team	1-19	Pct	20-29	Pct	31	0-39	Pct	40-49	Pct	50+	Pc
2002	Pittsburgh	0/0	.000	0/0			2/2	1.000	1/3	.333	0/0	.00
2004	Pittsburgh	0/0	.000	1/1	1.000		1/1	1.000	2/2	1.000	0/0	.00
2005	Ditteburgh	n/n	onn	171	1,000		0/0	nnn	2/2	1.000	0/0	nor

2005 Pittsburgh

NFL Totals

0/0

0/0

.000

.000

1/1

2/2

1.000

1.000

0/0

3/3

.000

1.000

2/2

5/7

1.000

.714

0/0

0/0

.000

.000

HISTORY

FRS







Ben **Roethlisberger**

(pronounced ROTH-lis-ber-ger)

QUARTERBACK

HEIGHT 6-5 • WEIGHT 241 • COLLEGE Miami (Ohio) • BIRTHDATE March 2, 1982
BIRTHPLACE Findlay, Ohio • HOW ACQUIRED D1-'04 (#11) • NFL EXPERIENCE 3rd Year

Is a big, athletic quarterback with a strong arm...has quickly evolved into one of the NFL's most consistent quarterbacks as he finished third in the NFL in passer-rating in 2005 (98.6 rating)...helped the Steelers become the first team to win three road playoff games in 2005 ... became the youngest starting quarterback to win a Super Bowl at just 23-years old...has compiled an impressive 22-3 (.880) record as a starter in the regular season and a 5-1 [.833] mark in the postseason...was the first quarterback selected in the first round by the Steelers since Mark Malone in 1980 and made significant progress during his rookie campaign, leading the team to the AFC Championship Game...became the first quarterback in NFL history to post a 13-0 regular season record in 2004.

2005 [12-12/4-4]: Became the youngest starting quarterback in NFL history to win a Super Bowl (23 years old)...guided the Steelers to their first Super Bowl victory in 26 years...became the first quarterback in league history to lead his team to the conference championship game in each of his first two seasons... finished third in the regular season in passer-rating with a 98.6 mark...had 17 touchdown passes to just nine interceptions...9/11 vs. Tennessee: Threw for a perfect (158.3) passer-rating for the first time in his career and for the first time in the NFL since 2003 (Kansas City's Trent Green)...completed 9-of-11 passes for 218 yards and two TDs...11 pass attempts in a game were the fewest by a Steelers' team since Oct. 17, 1977, vs. Cincinnati...rushed three times for five yards ... 9/18 at Houston: Completed 14-of-21 passes for 254 yards, two TDs and a 139.8 passer-rating...was sacked once for a oneuard loss...completed passes for 36, 54 and 40 yards... improved his record as a starter to 15-0 in the regular season...9/25 vs. New England: Suffered first career regular season loss...gave a gutsu performance coming back from a shoulder injury to complete 12-of-28 passes for 216 yards and two touchdowns and a 93.8 passer-rating...led the team on a late nine-play, 51yard drive that ended when he connected with Hines Ward for a touchdown to tie the game at 20-20... 10/10 at San Diego: Improved his record to 16-1 as a start-

er...completed 17-of-26 passes for 225 yards, one TD and a 105.4 passer-rating...posted a passer-rating of greater than 100.0 for the third time in four games...did not throw an interception for the fourth consecutive game...threw at least one TD pass in fourth consecutive game of the season and in his sixth consecutive game overall...had a long completion of 33 yards to Hines Ward...was sacked three times for losses of 18 yards...injured his left knee late in the game and was replaced by Charlie Batch... 10/16 vs. Jacksonville: Was inactive with a hyper-extended knee...10/23 at Cincinnati: Returned to action after missing the previous game with a hyper-extended knee...complete 9-of-14 passes for 93 yards and two touchdowns...threw his first interception of the season snapping a streak of 94-consecutive attempts without an interception... finished with a quarterback rating of 93.2...10/31 vs. Baltimore: Finished 18-of-30 for 177 yards with two touchdowns and an interception (passer-rating of 85.0)...marked the fifth time in six games in 2005 he threw for two touchdowns in a game...connected with TE Heath Miller for a pair of scores...his 30 pass attempts were the most in a game in his two seasons...he had been the first QB since Terry Hanratty to have gone 18 starts into his NFL career without ever throwing 30 passes in a game...engineered the drive that set up K Jeff Reed's 37-yard game-winning field goal...11/6 at Green Bay: Missed the game following arthroscopic surgery for a torn meniscus in his right knee...11/13 vs. Cleveland: Was inactive with a knee injury...11/20 at Baltimore: Was inactive with a knee injury...11/28 at Indianapolis: Returned to action after missing three straight weeks with a knee injury...finished 17-of-26 for 133 yards with one touchdown and two interceptions... hit WR Hines Ward for a 12-yard touchdown pass in the first quarter...also had 21 yards rushing on three carries...12/4 vs. Cincinnati: Set career-highs in attempts (41), completions (29), yards (386) and touchdown passes (3)...had a long throw of 41 yards and a quarterback rating of 94.2 ... also threw three interceptions and was sacked twice...rushed once for two yards... hit Hines Ward for touchdowns passes of 20 and six yards...completed passes to nine different receiv-



BEN ROETHLISBERGER

ers...12/11 vs. Chicago: Completed 13-of-20 passes for 173 yards with a long of 45, one touchdown and a passer-rating of 109.0...hit Hines Ward for a 14-yard touchdown...12/18 at Minnesota: Completed 10-of-15 passes for 149 yards (9.9 yards per attempt) with a long of 50...had a quarterback rating of 99.0 marking the eighth time in his 10 games plaued that he finished with a rating in the 90s or above...ran six times for seven yards [1,2 avg.] with a long of nine...scored on a threeuard run bu diving into the end zone for the game's only touchdown...12/24 at Cleveland: Completed 13-of-20 passes for 226 yards (11.3 yards-per-attempt) and a touchdown...had a long of 46 and had a passer-rating of 120.0...connected for a seven-yard TD pass to Hines Ward to give the Steelers an early 14-0 lead...improved his record as a starter to 21-3...1/1 vs. Detroit: Completed 7-of-16 passes for 135 yards with a long of 43... rushed three times for five yards (1.7 avg.), including a seven-yard touchdown run...improved his record to 22-3 as a starting quarterback...surpassed 5,000 passing yards in his career [5,006]...AFC Wild Card Game 1/8 at Cincinnati: Had the best playoff performance of his young career...completed 14-of-19 passes for 208 yards, three TDs and a 148.7 passer-rating...did not throw an interception...three TDs set a new career high in the postseason...completed a 54-yard pass to WR Cedrick Wilson for the longest postseason completion of his career ... rushed four times for three yards ... AFC Divisional Game 1/15 at Indianapolis: Improved to 3-1 in the postseason as a starting QB...completed 14-of-24 passes for 197 yards, with a long of 45...had

two TD passes and a quarterback rating of 95.3...made a game-saving tackle on Nick Harper after he returned a fumble to the Colts' 42-yard line...AFC Championship Game 1/22 at Denver: Completed 21-of-29 passes for 275 yards, two TDs and a 124.9 passer-rating...rushed three times for 12 yards and one TD...TD was his first career rushing TD in postseason...21 completions and 275 yards were both career highs in the postseason... Super Bowl XL 2/5 vs. Seattle: Went 9-for-21 for 123 uards and a long of 37...scrambled and threw a 37-uard pass to Hines Ward to the Seattle three-yard line on third-and-28...followed that by rushing for a one-yard touchdown to give the Steelers a 7-3 lead...also threw a key block on Antwaan Randle El's 43-yard TD strike to Ward...rushed seven times for 25 yards (3.6 avg.) with a long of 10...became the youngest starting quarterback in NFL history to win a Super Bowl.

Roethlisberger's Single Game Highs

REGIU AR SEASON

SIEGOCHII DEMODII		
Pass Attempts	41	(12/4/05 vs. Cincinnati)
Completions	29	[12/4/05 vs. Cincinnati)
Completion Percentage	84.0	[10/17/04 at Dallas]
Yards Passing	386	[12/4/05 vs. Cincinnati]
Longest Completion	85t	[9/25/05 vs. New England]
TD Passes	3	[12/4/05 vs. Cincinnati]
Rushing Attempts	9	[11/21/04 at Cincinnati]
Yards Rushing	40	(12/5/04 at Jacksonville)
Longest Run	20	[12/5/04 at Jacksonville]
TDs Rushing	1	[4 times, Last: 1/1/06 vs. Detroit]



Roethlisberger's Fourth Quarter & Overtime Game-Winning Drives -

(Victories in which Roethlisberger has rallied the Steelers from a fourth-quarter deficit or tie to win.)

REGULAR SEASON - 6

Opponent	Down	Won	Go-Ahead Score	Drive	Clock at end	Passing
Cincinnati	14-17	28-17	Bettis 1-yd. run	13-89; 6:41	9:03	2-3, 17 yds.
at Dallas	10-20	24-20	Bettis 2-yd. run	5-24; 1:50	0:30	2-2, 17 yds.
at Jacksonville	14-16	17-16	Reed 37-yd. FG	6-56; 1:37	0:18	3-3, 39 yds.
at N.Y. Giants	26-30	33-30	Bettis 1-yd. run	7-67; 3:20	4:57	4-4, 69 yds.
at San Diego	21-22	24-22	Reed 40-yd, FG	11-40; 4:36	0:06	3-3, 19 yds.
Baltimore	17-19	20-19	Reed 37-yd. FG	8-60; 1:45	1:36	2-2, 37 yds.
	Cincinnati at Dallas at Jacksonville at N.Y. Giants at San Diego	14-17	Cincinnati 14-17 28-17 at Dallas 10-20 24-20 at Jacksonville 14-16 17-16 at N.Y. Giants 26-30 33-30 at San Diego 21-22 24-22	Cincinnati 14-17 28-17 Bettis 1-yd. run at Dallas 10-20 24-20 Bettis 2-yd. run at Jacksonville 14-16 17-16 Reed 37-yd. FG at N.Y. Giants 26-30 33-30 Bettis 1-yd. run at San Diego 21-22 24-22 Reed 40-yd. FG	Cincinnati 14-17 28-17 Bettis 1-yd. run 13-89; 6-41 at Dallas 10-20 24-20 Bettis 2-yd. run 5-24; 1:50 at Jacksonville 14-16 17-16 Reed 37-yd. FG 6-56; 1:37 at N.Y. Giants 26-30 33-30 Bettis 1-yd. run 7-67; 3:20 at San Diego 21-22 24-22 Reed 40-yd. FG 11-40; 4:36	Cincinnati 14-17 28-17 Bettis 1-yd. run 13-89; 6-41 9:03 at Dallas 10-20 24-20 Bettis 2-yd. run 5-24; 1:50 0:30 at Jacksonville 14-16 17-16 Reed 37-yd. FG 6-56; 1:37 0:18 at NY. Giants 26-30 33-30 Bettis 1-yd. run 7-67; 3:20 4:57 at San Diego 21-22 24-22 Reed 40-yd. FG 11-40; 4:36 0:06

POSTSEASON-

Date	Opponent	Down	Won	Go-Ahead Score	Drive	Clock at end	Passing
1/15/05	N.Y. Jets [OT]	10-17	20-17	Reed 33-yd. FG	14-72; 8:19	3:56	3-4, 32 yds.

BEN ROETHLISBERGER

2004 [14-13/2-2]: Was named the Associated Press NFL Offensive Rookie of the Year and The Sporting News Rookie of the Year...was selected the AFC Offensive Rookie of the Month for October, was selected as the 2004 Joe Greene Great Performance Award recipient, given to the Steelers rookie of the year and voted on by the Pittsburgh Chapter of the Pro Football Writers of America...broke Dan Marino's NFL records for a rookie quarterback for completion percentage (66.4) and passer-rating (98.1)...also set new team highs with his completion percentage and passer rating...became the first quarterback in NFL history to compile a 13-0 record during the regular season...9/19 at Baltimore: Made his Steelers' debut replacing the injured Tommy Maddox in the third quarter, led the Steelers to two TDs...completed 12-of-20 passes for 176 yards, two TDs and two interceptions for an 82.5 passer-rating...9/26 at Miami: Faced very unusual circumstances in his first professional start...overcame the weather and poor field conditions to lead the Steelers on a game-clinching TD drive late in the fourth quarter...completed 12-of-22 passes (54.5 percent) for 163 yards and one TD with one interception...compiled a passer-rating of 74.6...10/3 vs. Cincinnati: Was very effective in only his second start-first at Heinz Field-and led the team from behind once again in the fourth quarter...completed 17-of-25 passes for 174 yards and one TD without an interception...compiled an impressive 101.1 quarterback rating...10/10 vs. Cleveland: Led the team to a third consecutive victory...recovered from an early interception that was returned for a TD...completed 16-of-21 passes [76.2 percent) for 231 yards and one TD with one interception...compiled an impressive 107.4 passer-rating... also ran for his first career TD, finishing with 13 yards on six carries and a long of nine yards... 10/17 at Dallas: Rallied the team from a 10-point, fourth-quarter deficit to raise his record as a starter to 4-0...was selected as the AFC Offensive Player of the Week for his performance...joined James Farrior (Defensive Player) as Steelers become first team since 1994 to have both an AFC offensive and defensive player of the week for the same week...completed 21-of-25 passes (84 percent) for 193 yards, two TDs and a 125.5 quarterback rating...his 84 percent completion percentage tied for the second highest single-game percentage in Steelers history [Kordell Stewart, 84.6 vs. Cincinnati 11/24/02]...also ran for eight yards on two carries... completed his final 11 passes for 88 yards to lead the Steelers on two TD drives...10/31 vs. New England: Produced another stellar performance against one of

the most complex defenses in the NFL, snapping the Patriots NFL record 18-game winning streak registered a 126.4 quarterback rating by completing 18of-24 passes (75 percent) for 196 yards and two TDs without an interception...also ran for three yards...11/7 vs. Philadelphia: Tied the NFL record (Mike Kruczek, 1976) for most wins to start a career with six...completed 11-of-18 passes for 183 yards with two TDs and an interception...threw his first interception in his last 98 attempts...also ran for 10 yards on six carries, including a long of 16 yards...11/14 at Cleveland: Set a new NFL record for most wins by a quarterback at the start of a career [7]...did not have one of his best statistical games but made pivotal plays with both his arm and legs...completed 10-of-16 passes [62.5 percent] for 134 yards and an interception for a 63.0 quarterback rating...marked first game without a TD pass since taking over as the starter...rushed for 38 yards on seven carries (5.4 avg.), including a long of 20 yards...11/21 at Cincinnati: Was sacked a season-high seven times. but still managed to lead the team to an eighth straight win...compiled an impressive 104.9 quarterback rating...completed 15-of-21 passes for 138 yards and one TD...also ran for 16 yards on nine carries...11/28 vs. Washington: Completed 9-of-20 passes for 131 yards, his lowest output of the season...compiled a 66.9 passer-rating without an interception for the fifth game...also gained four yards on six carries...12/5 at Jacksonville: Operated the offense with the utmost efficiency, compiling a near-perfect passer rating of 158.0 (158.3 is perfect)...completed 3-of-3 passes for 39 yards on the game-winning field-goal drive...finished the game by completing 14-of-17 passes (82.5 percent) for 221 yards and two TDs without an interception...also ran for 40 yards on three carries. 12/12 vs. N.Y. Jets: Had his poorest statistical performance of the season but responded at the end of the game when it counted...engineered a game-clinching scoring drive that was capped by Jerome Bettis' 12-yard TD run...connected with Lee Mays on a 46-yard pass that was a key play in the drive...completed just 9-of-19 passes [47.6] percent) for 144 yards with two interceptions...12/18 at N.Y. Giants: Helped orchestrate another come-frombehind victory...completed 18-of-28 passes [64.3 percent) for 316 yards, the first 300-yard passing performance of his career...threw one TD with two interceptions, compiling an 84.8 quarterback rating... 12/26 vs. Baltimore: Was outstanding again before leaving the game late in the third quarter when he injured his ribs on the Steelers' final TD drive...completed 73.7 percent of his passes [14-for-19] for 221 yards and two TDs with one interception...produced a 125.1 quarterback



BEN ROETHLISBERGER

rating...AFC Divisional Playoff Game 1/15 vs. N.Y. Jets: Made his first postseason appearance...did not have his best day but led the Steelers on a game-winning field goal scoring drive in overtime...completed 17-of-30 passes for 181 yards and one TD with two interceptions...also ran four times for 30 yards, including a long of 20...compiled a 57.8 passer-rating...AFC Championship Game 1/23 vs. New England: Completed 14-of-24 passes (58.3 percent) for 226 yards and two TDs with three interceptions, one of which was returned 87 yards for a touchdown...compiled a 78.1 passer-rating...also rushed for 45 yards on five carries, including a long of 13 yards.

Mas a three-year starter at Miami [Ohio]...re-wrote virtually every school passing record in just 38 games...completed 854-of-1,304 passes (65.5%) for 10,829 yards, 84 touchdowns and 34 interceptions...set another Red-Hawks' career record with 11,075 yards in total offense...became only the third player in Mid-American Conference history to throw for over 3,000 yards in three seasons and was the 10th passer in conference annals to throw for over 10,000 yards in a career...became only the eighth player in school history to earn All-American honors...could also handle punting chores, kicking 24 times for 963 yards [40.1 avg.], with 17 attempts downed inside the 20-yard line. 2003: Was an All-American first-team selection by The NFL Draft Report, earning third-team honors from the Associated Press...was a semifinalist for the Davey O'Brien Award. given to the nation's top passer ... earned All-Mid American Conference first-team honors and named the conference's Most Valuable Player and Offensive Player of the Year ... guided the team to its first bowl appearance since 1986 and its first postseason victory in 28 seasons...led an offense that established conference season records with 553 points scored and 7,016 yards in total offense...in 14 games, he completed 342-of-495 passes [69.1%] for 4,486 yards, 37 touchdowns and only 10 interceptions, breaking his own 2002 school season records (attempts, completions, yards, touchdowns)...gained 111 yards with three scores on 67 carries [1,7 avg.]...totaled 4,597 yards in offense, breaking his own 2001 record of 3,294 yards. 2002: Earned All-American honorable mention honors and was an All-MAC second-team pick by The NFL Draft Report, adding second-team All-MAC honors from the league's media... completed 271-of-428 passes [63.3%] for 3,238 yards and 22 touchdowns...scored once on 82 carries...also had 11 punts for 482 yards (43.8 avg.), with nine kicks downed inside the 20-yard line, 2001: Was the

nation's premier first-year quarterback, earning firstteam Football Writer's Association of America Freshman All-America honors...was the first RedHawk to earn MAC Freshman of the Year since Deland McCullough in 1992...named second-team All-MAC...was the first freshman in the program's history to be nominated for the MAC's Vern Smith MVP award...ranked second in the conference in passing yards (258.8 ypg.), total offense (274.5 ypg.), pass efficiency (146.5) and touchdowns [25]...re-wrote the Miami single-season record book for passing yards (3,105), completions (241), touchdown passes (25), completion percentage (66.3) and total offense [3,294]...his passing yards, touchdown passes and total offense were tops in the nation among freshman signal-callers...set MAC freshman records for passing yards and touchdown passes...threw touchdown passes in his first nine collegiate games after starting just twelve games in high school at quarterback...earned MAC Eastern Division Offensive Player of the Week against Cincinnati, Buffalo and Akron...named USA Today MAC Player of the Week three times. 2000: Redshirted...majored in physical education.

Attended Findlay (Ohio) High... started at quarterback for varsity only as a senior...played wide receiver for varsity as a junior...played quarterback for junior varsity team as a freshman and sophomore,..earned Ohio's Division I Offensive Player of the Year as a senior in 1999... was runner-up for 1999 Mr. Football honors in Ohio ... set state records by throwing for 4,041 yards and 54 touchdowns during his senior campaign and also ran for seven scores...named League, District and Toledo Blade Player of the Year...helped the team compile a 23-9 record, which included two league championships and a state playoff appearance...played in Ohio North-South and Ohio-Pennsylvania Big 33 All-Star games...was an All-League and All-District performer in baseball and basketball...was a team captain in all three sports...is the son of Ken and Brenda Roethlisberger...Full name: Ben Roethlisberger.

Roethlisberger In Close Games (including postseason)

Date	Opponent	Score	Result	Margin
10/17/04	at Dallas	24-20	W	+4
11/21/04	at Cincinnati	19-14	W	+4
12/5/04	at Jacksonville	17-16	W	+1
12/18/05	at N.Y. Giants	33-30	W	+3
1/15/05	NY JETS * #	20-17	W	+3
9/25/05	NEW ENGLAND	23-20	L	-3
10/10/05	at San Diego	24-22	W	+2
10/31/05	BALTIMORE	20-19	W:	+1
1/15/06	at Indianapolis	21-18	W	+3
* Overtime	# Postseason			

Overall Record in Games Decided By Six Points or Less: 8-1

BEN ROETHLISBERGER

Date	Opponent	Att	Comp	Pct	Yards	TD	INT	Long	Sack/Lost	Rating
9/11	TENNESSEE	11	9	81.8	218	2	0	63t	0/0	158.3
9/18	at Houston	21	14	66.7	254	2	0	54	1/1	139.8
9/25	NEW ENGLAND	28	12	42.9	216	2	0	85t	4/26	93.8
10/10	at San Diego	26	17	65.4	225	1	0	33	3/18	105.4
10/16	JACKSONVILLE				IN	CTIVE				
10/23	at Cincinnati	14	9	64.3	93	2	1	21	1/10	93.7
10/31	BALTIMORE	30	18	60.0	177	2	1	23	2/17	85,0
11/6	at Green Bay				187	CTIVE				
11/13	CLEVELAND				110	CTIVE				
11/20	at Baltimore				IN	CTIVE				
11/28	at Indianapolis	26	17	65.4	133	1	2	35	3/22	58.7
12/4	CINCINNATI	41	29	70.7	386	3	3	41	2/7	94.2
12/11	CHICAGO	20	13	65.0	173	1	0	45	0/0	109.0
12/18	at Minnesota	15	10	66.7	149	0	0	50	4/16	99.0
12/24	at Cleveland	20	13	65.0	226	1	0	46	2/9	120.0
1/1	DETROIT	16	7	43.8	135	0	2	43	1/3	34.1
SEASON	N TOTALS	268	168	62.7	2,385	17	9	B5t	23/129	98.6
POSTS	SEASON									
1/8	at Cincinnati	19	14	73.7	208	3	0	54	1/6	148.7
1/15	at Indianapolis	24	14	58.3	197	2	1	45	2/14	95.3
1/22	at Denver	29	21	72.4	275	2	0	30	2/7	124.9
2/5	SEATTLE	21	9	42.9	123	0	2	37	1/8	22.6
POSTSE	ASON TOTALS	93	58	62.4	803	7	3	54	6/35	101.7

Date	Opponent	Att	Comp	Pct	Yards	TD	INT	Long	Sack/Lost	Rating
9/12	DAKLAND				010	NOT PLAY				
9/19	at Baltimore	20	12	60.0	176	2	2	58	2/16	82.5
9/26	at Miami	22	12	54.5	163	1	1	42	1/2	74.6
10/3	CINCINNATI	25	17	68.0	174	1	0	30	1/6	101.
10/10	CLEVELAND	21	16	76.2	231	1	1	48	0/0	107.4
10/17	at Dallas	25	21	84.0	193	2	0	32	3/21	125.5
10/31	NEW ENGLAND	24	18	75.0	196	2	0	47t	0/0	126.4
11/7	PHILADELPHIA	18	11	51.1	183	2	1	47	2/15	109.3
11/14	at Cleveland	16	10	62.5	134	0	1	22	2/14	63.0
11/21	at Cincinnati	21	15	71.4	138	1	0	26	7/54	104.9
11/28	WASHINGTON	50	9	45.0	131	0	0	27	4/31	66.9
12/5	at Jacksonville	17	14	82.5	221	2	0	371	3/25	158.0
12/12	N.Y. JETS	19	9	47.5	144	0	2	46	2/12	33.6
12/18	at N.Y. Giants	28	18	64.3	316	1	2	40	3/17	84.8
12/26	BALTIMORE	19	14	73.7	221	2	1	36t	0/0	125.1
1/2	at Buffalo				IN	CTIVE				
SEASON	TOTALS	295	196	66.4	2,621	17	11	58	30/213	98.:
POSTS	SEASON									
1/15	N.Y. JETS	30	17	56,7	181	1	2	21	1/10	57.8
1/23	NEW ENGLAND	24	14	78.1	556	2	3	34	1/1	78.
POSTSE	ASON TOTALS	54	31	61.3	407	3	5	34	2/11	61.3

Roethlisberger's Career Statistics

REGULAR SEASON

Year	Team	GP	GS	Att	Comp	Pct	Yds	Yds/Att	TD	Int	Lg	Sk	Lost	Rating
2004	Pittsburgh	14	13	295	196	66.4	2,621	8.9	17	11	58	30	213	98.1
2005	Pittsburgh	12	12	268	168	62.7	2,385	8.9	17	9	85t	23	129	98.6
NFL To	tals	26	25	563	364	62.9	5,006	8.9	34	20	85t	53	342	98.3

Career record as starter: 22-3 (.880); 13-0 (1.000) in 2004, 9-3 (.750) in 2005.

Additional statistics: Fumbles-Lost (4-0) — 2-0 in 2004, 2-0 in 2005, punted twice for 72 yards (36.0 avg.) and a long of 39. Dropped one punt inside the 20-yard line and the other was a touchback.



BEN ROETHLISBERGER

- Claren	_					-								_
RUSHIN					400		70							
	leam		Att	Yds	Avg	Lg	TD							
	Pittsburgh		56	144	2.6	20	1 3							
	Pittsburgh		31	69	2.2	13	4							
NFL Tota			87	213	2.4	50	4							
POSTSE														
PASSING					-	4.5	***			2	-		1	
	eam	GP	GS	Att	Comp	Pct	Yds	Yds/Att	TD	Int	Lg	Sk	Lost	Ratin
	ittsburgh	2	2	54	31	57.4	407	7.5	3	5	34	2	11	61.
	ittsburgh	4	4	93	58	62.4	803	8.6	7	3	54	6	35	101.
NFL Tota		6	6	147	89	63.9	1,210	8.2	10	8	54	8	46	86.
	cord as sta	rter: 5	-1[.833]; 1-1[.	500) in 20	04, 4-0 (1.	000) in 20	05.						
RUSHIN				v	- Garage	100	-							
1 7 1	TEAM		Att	Yds	Avg	Lg	TD							
	Pittsburgh		9	75	8.3	20	0							
	Pittsburgh		19	37	1.9	10	2							
NFL Tota	Is		28	112	4.0	20	2							
Roeth	lisberge	's 10	0+ Ra	ting G	ames —	15								
	AR SEASO			-		WI	n.,	TD		7-1			-	D
Date		Opponent		Att. Comp. 11 9		Yds.	Pct.	TD	Int.		LG	Rating		Resul
9/11/05	Tennesse					218	81.8	2		0	63t	150		W, 34-
12/5/04	at Jackso		17		14	221	82.5	2		0	37t	158		W, 17-1
9/18/05	at Housto		21		14	254	56.7	2		0	54	139		W, 27-
	4 New Engl	and	24		18	196	75.0	2		0	47t	120		W, 34-2
	4 at Dallas		25		21	193	84.0	2		0	32	12		W, 24-2
	4 Baltimore		19		14	221	73.7 65.0	2		1	36t	12		W, 20-
12/24/0	-		20		13	226	400	2		1000	46	120		W, 41-
11/7/04	Philadelp	nia	18		11	183	61.1			1 0	47	109		W, 27-
	5 Chicago		20		13	173	65.0 76.2	1			45	109		W, 21-
10/2/05	4 Cleveland		26		17	231	65.4	1		0	48	107		W, 34-2
	at San Di					-	2.507			0	33	10		W, 24-2
10/3/04	4 at Cincing Cincinnat		21		15	138	71.4 68.0	1		0	26 30	104		W, 19-1
			25		11	174	00.0	1		U	30	10.	A. A.	W, 28-1
	ASON -		Tr.	-		41	0	70		1.0	16	D1		0
Date	Opponen		Att.		omp.	Yds.	Pct.	TD		Int.	LG	Rati		Resul
1/8/06	at Cincing		19		14	208	73.7	3		0	54	148		W, 31-1
1/22/06	at Denve	11	29		21	275	72.4	2		0	30	124	4.9	W, 34-1
Rosel	lisberge	'a Ca	reer 3	nn.ve	rd Pacci	o Game	s-2							
nocu	manerge	- 63	133	30-12	i dessil	-E came								
REGUL	AR SEASO	N - 2												
Date	Opponen		Att.		omp.	Yds.	Pct.	TD		Int.	LG	Rati		Resul
	Cincinnat		41		29	386	70.7	3		3	41	94	4.2	L, 31-3
12/18/0	4 at N.Y. Gia	nts	28		18	316	64.3	1		2	40	84	1.8	W, 33-3
	ASON -													

REGULAR SEASON - 34

Hines Ward [14]; Plaxico Burress [5]; Heath Miller [5]; Antwaan Randle El (3); Jay Riemersma (2); Jerame Tuman (2); Verron Haynes (1); Dan Kreider (1); Quincy Morgan (1).

POSTSEASON - 10

Hines Ward (4); Cedrick Wilson (2); Plaxico Burress (1); Heath Miller (1); Willie Parker (1); Antwaan Randle El (1).

Date	Opponent	Play	Result
10/10/04	Cleveland	Roethlisberger 6-yd. run	W, 34-23
10/10/05	at San Diego	Roethlisberger 7-yd. run	W, 24-22
12/18/05	at Minnesota	Roethlisberger 3-yd. run	W, 18-3
1/1/06	Detroit	Roethlisberger 7-yd. run	W, 35-21

Date	Opponent	Play	Result
1/2//06	at Denver	Roethlisberger 4-yd. run	W, 34-17
2/5/06	vs. Seattle	Roethlisberger 1-yd. run	W, 21-10

FOOTBALL STAFF







Richard **Seigler**

LINEBACKER

HEIGHT 6-2 • WEIGHT 238 • COLLEGE Oregon State • BIRTHDATE October 19, 1980
BIRTHPLACE Las Vegas, Nev. • HOW ACQUIRED FA'05 • NFL EXPERIENCE 2nd Year

PRO [7-0]: Powerful tackler with good hands that are able to effectively push off blocks...reacts and pursues ball with great effort...flashes strong, hard face-up strike when delivering tackles...knows how to maneuver hands underneath, taking tight ends off routes...originally selected by 49ers in the fourth round [127th overall] of 2004 NFL Draft.

2005 Signed to the Pittsburgh Steelers practice squad on Nov. 9 and spent the rest of the season there.

2004 Saw action in seven games as a rookie, mainly on special teams...finished with one assisted tackle on defense and six special teams stops...9/12 vs. Atlanta: Was inactive...9/19 at New Orleans: Saw action on special teams...10/10 vs. Arizona: Recorded one assisted tackle and one assisted special teams tackle...10/17 at N.Y. Jets: Saw action on special teams...12/12 at Arizona: Recorded one assisted special teams tackle...12/18 vs. Washington: Tallied one solo special teams tackle...12/26 vs. Buffalo: Registered two special teams tackles (one solo)...1/2 at New England: Recorded one solo special teams tackle.

COLLEGE Oregon State career record holder in defensive points [1,344]... two-time team captain...holds school record with 49 consecutive starts...recorded 356 tackles [227 solo], seven sacks [57 yards], 53 tackles for loss [163 yards], 15 quarterback pressures, two fumble recoveries, one forced fumble, 17 passes defensed and nine interceptions [149 yards] in career...only Steve Brown [415, 1970-72], Reggie Tongue [362, 1992-95] and Jeff Schneider [360, 1984-87] had more tackles at OSU...his 53 stops behind the line of scrimmage are second in school history...majored in sociologu.

PERSONAL Attended Chaparral (Las Vegas, Nev.) High School...selected first-team All-State as wide receiver and linebacker and first-team All-Sunrise Conference as senior... also played basketball...selected All-Conference at forward as junior while leading team in scoring and rebounding...has five brothers and three sisters... single...resides in Las Vegas, Nev....Full name: Richard Joseph Seigler.

Date	Opponent	T	AT	TOT	Sack/YDS	INT	PD	FF	FF
	6.1		SIGNI	O WITH PI	TTSBURGH NOV. 9				
11/13	CLEVELAND		12	-	-	4	5	8	
11/20	at Baltimore	67	-	8		4	5	75	
11/28	at Indianapolis	-	-	7	3	1	7		
12/4	CINCINNATI	4.	15	+		-	7	7	
12/11	CHICAGO	-	-		-	1	=	9	
12/18	at Minnesota	- 4	3	8	9	-	5	7	
12/24	at Cleveland	- 4	15	7	3		= -	9	
1/1	DETROIT	4	+	8	3	-	=1	7	-
SEASO	IN TOTALS		-	1.6	7	- 1	6	*	-
POST	SEASON								
1/8	at Cincinnati		-	-	-		2-0	-	
1/15	at Indianapolis		-	- 0	-		-		
1/22	at Denver		-	4	-		-		-
2/5	SEATTLE	×	-	- 4	-		4		
POSTS	EASON TOTALS		75				100		
Seig	gler's 2004 Game	-by-Game	Statistics						
Date	Opponent	T	.AT	TOT	Sack/YDS	INT	PD	FF	FF
9/12	ATLANTA				INACTIVE				

0.0/0

0/0

n

D

O

9/19

9/26

at New Orleans

at Seattle

RICHARD SEIGLER

Date	Opponent	T	AT	TOT	Sack/YDS	INT	PD	FF	FR
10/3	ST. LOUIS				INACTIVE				
10/10	ARIZONA	0	1	1	0.0/0	0/0	0	0	0
10/17	at N.Y. Jets	0	0	0	0.0/0	0/0	0.	0	0
10/31	at Chicago				INACTIVE				
11/7	SEATTLE				INACTIVE				
11/14	CAROLINA				INACTIVE				
11/21	at Tampa Bay				INACTIVE				
11/28	MIAMI				INACTIVE				
12/5	at St. Louis				INACTIVE				
12/12	ARIZONA	0	0	0	0.0/0	0/0	0	0	0
12/18	WASHINGTON	0	0	0	0.0/0	0/0	0	0	0
12/26	BUFFALO	0	0	0	0.0/0	0/0	0	0	0
1/2	at New England	0	0	0	0.0/0	0/0	0	0	0
SEASON	TOTALS	0	1	1	0.0/0	0/0	0	0	0

Seigler's 2005 Game-by-Game Statistics

REGL	LARSEAS	DN											
TACK	LES												
Year	Team		GP	G	S	Solo		Ast	Tot	SpT	Sacks	FF	FR
2004	San Francis	co	7	+11	0	0		1	1	6	0.0	0	0
2005	Pittsburgh		0	- 1	0	0		0	0	0	0.0	0	0
NFL To	tals		0	111	0	0		0	0	0	0.0	0	0
INTER	RCEPTIONS												
Year	Team	No	Yds	Avg	LG	TD	PD						
2004	San Francis	co O	0	0.0	-	0	0						
2005	Pittsburgh	0	0	0.0	_	0	0						
NFL To	tals	0	0	0.0	-	0	0						
POST	SEASON												
TACK	LES												
Year	Team		GP	G	S	Solo		Ast	Tot	SpT	Sacks	FF	FR
2005	Pittsburgh		0		0	0		0	.0	0	0.0	0	0
NFL To	tals		7	10	0	0		1	1	6	0.0	0	0
INTER	RCEPTIONS												
Year	Team	No	Yds	Avg	LG	TD	PD						
2005	Pittsburgh	0	0	0.0	_	0	0						



NFL Totals



Kendall Simmons

OFFENSIVE GUARD

HEIGHT 6-3 • WEIGHT 315 • COLLEGE Auburn • BIRTHDATE March 11, 1979 BIRTHPLACE Ripley, Miss. . HOW ACQUIRED D1-'02 (#30) . NFL EXPERIENCE 5th Year

[46-46/6-6]: Rebounded from missing the entire 2004 campaign to start every game at RG in 2005...was selected as the 2002 Joe Greene Great Performance Award recipient as the team's rookie of the year that was voted on by the Pittsburgh Chapter of the Pro Football Writers Association.

0

0.0

0

2005 (16-16/4-4): 9/11 vs. Tennessee: Started at right guard...helped Willie Parker set a team record with 161 rushing yards in a season-opener...9/18 at Houston: Started at right guard...helped team rush for 135 yards, including 111 by Parker...9/25 vs. New England: Started at right guard... 10/10 at San Diego: Started at right guard for the fourth consecutive game... helped team control possession for 33:23...10/16 vs. Jacksonville: Started at right guard for the fifth straight game...10/23 at Cincinnati: Started at right guard... helped the team amass 221 rushing yards and possess the ball for 35:29...10/31 vs. Baltimore: Started at right guard...11/6 at Green Bay: Started at right guard

KENDALL SIMMONS

and helped the team compile 154 rushing yards...11/13 vs. Cleveland: Helped the team rush for 159 yards on 41 carries [3.9 avg.] and three touchdowns...also helped the offense possess the ball for 36:23...11/20 at Baltimore: Started at right guard...11/28 at Indianapolis: Started at right guard... 12/4 vs. Cincinnati: Started at right guard...12/11 vs. Chicago: Started at RG and helped team gain 190 rushing yards on 46 carries [4.1 avg.) and score two touchdowns...12/18 at Minnesota: Started at RG and helped the team compile 142 rushing yards and possess the ball for 36:48...12/24 at Cleveland: Started at RG and helped the team rush for 209 yards on 35 carries [6.0 avg.] ... 1/1 vs. Detroit: Helped team rush for four TDs and 199 yards on 44 attempts [4.5 avg.] ... AFC Wild Card Game 1/8 at Cincinnati: Started at RG and helped team gain 346 total yards on offense...AFC Divisional Game 1/15 at Indianapolis: Helped team gain 112 rushing yards and 295 on offense...AFC Championship Game 1/22 at Denver: Started at RG and helped team gain 358 total yards on offense... Super Bowl XL 2/5 vs. Seattle: Started at RG and helped team rush for 181 yards on 33 carries (5.5 avg.) and two touchdowns, including the longest run from scrimmage in Super Bowl history (75-yard TD run).

(IR): Did not play...had his season end during training camp when he tore the anterior cruciate ligament in his right knee...was placed on the season-ending reserve/injured list Aug. 24, 2004.

2003 [16-0]: Started in all 16 games despite his diabetic condition, which was discovered just prior to training camp...lost more than 30 lbs. due to health condition...9/21 at Cincinnati: Had a crunching block on Antwaan Randle El's reverse...12/7 vs. Oakland: Helped pave the way for Jerome Bettis' and the Steelers' first 100-yard rushing performance of the season and produce a no-sack effort...12/21 vs. San Diego: Was a key component in Jerome Bettis' season-high 115 yards rushing and the Steelers' 181 total rushing yards.

yards rushing and the Steelers' 181 total rushing yards.

2002 [14-14/2-2]: Started 14 games for the Steelers (was injured for the other two and did not play)...was selected as the 2002 Joe Greene Great Performance Award recipient, awarded to team's rookie of the year... also was selected to the Pro Football Weekly All-Rookie team...9/15 vs. Oakland: Made his first start as a pro...10/13 at Cincinnati: Helped the offense rush for a season-high 211 yards and Jerome Bettis' first 100-yard performance of the season...11/3 at Cleveland: Helped pave the way for Amos Zereoue's first career 100-yard rushing performance and the Steelers' second of the season...11/10 vs. Atlanta: Helped the team rush for its second consecutive 100-yard per-

formance by Amos Zereoue and 182 yards rushing as a team...11/24 vs. Cincinnati: Was forced to leave the game in the third quarter after suffering a knee injury...12/29 vs. Baltimore: Played very well...helped pave the way for Amos Zereoue's third 100-yard rushing performance of the season and the Steelers' fourth... started both of the Steelers' postseason games.

GE 2001: Was an All-American first-team selection by The NFL Draft Report as a senior...was a consensus All-Southeastern Conference first-team choice ... was on the watch list for both the Lombardi Award and Outland Trophy...received the Jacobs Blocking Trophy, given annually to the best blocker in the SEC...won the Pat Dye Leadership Award. 2000: Was an All-American second-team selection by The Sports Xchange as a junior, added third-team honors from the Associated Press...was an All-Southeastern Conference first-team choice by the league's coaches and the Birmingham News, and an All-SEC second-team choice by the Associated Press...moved from offensive guard to left offensive tackle in fall drills...started every game and played in every snap. 1999: Started first three games at left guard but was redshirted due to ankle injuries. 1998: Played in nine games, starting five contests at left offensive guard. 1997: Played in every game, starting at left guard three times as a freshman in 1997...majored in visual communication/graphic arts.



PERSONAL Was a three-year starter at Rip-ley (Miss.) High...is married to Celesta Henry...has one daughter (Kensley Simmons)... was an All-State and PrepStar All-America selection as a senior...recorded 70 tackles and four sacks, forced five fumbles and returned one for a touchdown as a senior defensive lineman...was named District Defensive Most Valuable Player...was voted Clarion-Ledger "Top 10" and No. 2 offensive line prospect in Mississippi...was a Commercial Appeal "Mid-South Top 100"... was chosen to play in the Alabama-Mississippi All-Star Game...also played baseball and basketball...is the son of Glenda and Henry Simmons...Full name: Henry Alexander Kendall Simmons...

FOOTBALL STAFF





Aaron **Smith**

DEFENSIVE END

HEIGHT 6-5 • WEIGHT 298 • COLLEGE Northern Colorado • BIRTHDATE April 9, 1976
BIRTHPLACE Colorado Springs, Colo. • HOW ACQUIRED D4-'99 [#109] • NFL EXPERIENCE 8th Year

[102-94/10-10]: Has developed into one of the NFL's top defensive line-men...named to the 2005 Pro Bowl after finishing the 2004 season with a career high eight sacks...drafted in the fourth round in the 1999 NFL Draft (109th overall) by the Steelers...only three players have more tenure on the team than Smith (Faneca, Townsend, Ward).

2005 [16-16/4-4]: Started all 16 games and finished with 55 tackles (45 solo), which is the second highest in his career (68 in 2002)...his 55 tackles were tops among Pittsburgh's down linemen...also finished with a personal-best nine postseason tackles, leading all Steelers defensive linemen...had two sacks and seven TFLs in the regular season to go along with his first career interception (at Cincinnati)...9/11 vs. Tennessee: Played 37 defensive snaps and recorded five solo tackles...9/18 at Houston: Played 44 snaps on defense and recorded two solo tackles...9/25 vs. New England: Played 60 snaps...finished with two tackles and a quarterback hurry/pressure... 10/10 at San Diego: Started at left defensive end and played 56 snaps...recorded two solo tackles and three quarterback hurries/pressures...10/16 vs. Jacksonville: Played 64 snaps and finished the game with six tackles (five solo), a sack for a seven-yard loss and a quarterback hurry/pressure...10/23 at Cincinnati: Logged 50 plays and finished the game with two tackles (one solo), two quarterback hurries/pressures, a pass defense and his first career interception...10/31 vs. Baltimore: Registered 62 snaps and finished with one solo tackle... 11/6 at Green Bay: Recorded three solo tackles while playing 54 snaps...also added a quarterback hurry/pressure...11/13 vs. Cleveland: Had four tackles (three solo) and a quarterback hurry/ pressure while logging 43 snaps...11/20 at Baltimore: Finished with eight tackles (six solo), a sack and a forced fumble, which was recovered by Deshea Townsend...also registered two quarterback hurries/pressures...11/28 at Indianapolis: Logged 48 plays and recorded seven tackles (six solo) and two quarterback hurries/pressures...12/4 vs. Cincinnati: Logged 53 snaps and recorded one solo tackle and one quarterback hurry/pressure...added a pass defense when he swatted a Carson Palmer pass at the line of scrimmage...12/11 vs. Chicago: Recorded two solo tackles and three quarterback hurries/pressures on 51 snaps...12/18 at Minnesota: Started at LDE and recorded five solo tackles and two quarterback hurries/ pressures on 49 snaps...12/24 at Cleveland: Recorded one tackle and a quarterback hurry/pressure on 42 plays...1/1 vs. Detroit: Recorded four solo tackles and one quarterback hurry/pressure...also recovered a fumble and added a pass defense...AFC Wild Card Game 1/8 at Cincinnati: Started at LDE and recorded three tackles (one solo)...AFC Divisional Game 1/15 at Indianapolis: Had one solo tackle and helped the team hold the Colts to 58 yards rushing...AFC Championship Game 1/22 at Denver: Started at LDE and recorded one assisted tackle... Super Bowl XL 2/5 vs. Seattle: Recorded four tackles (three solo).

2004 [16-15/2-2]: Named to his first Pro Bowl after leading the team with eight sacks, tuing a career high...followed up the regular season with a strong postseason...9/12 vs. Oakland: Started his 64th straight game for the Steelers and produced another outstanding performance...finished with four tacklesall solo-including a sack and forced a fumble...recovered a fumble and returned it 49 yards...logged 57 defensive plays...9/19 at Baltimore: Finished with five total tackles-three solo-and his second sack of the season,...also was credited with a quarterback hurry/pressure...played 58 defensive snaps...9/26 at Miami: Tied for the team lead with three tackles for losses (James Farrior), totaling a team-high four yards...registered six total tackles (four solo)...also was credited with two quarterback hurries/pressures... logged 54 defensive plays...10/3 vs. Cincinnati: Finished with one assisted tackle...also was credited with three quarterback hurries/pressures...played 60 defensive snaps...10/10 vs. Cleveland: Registered his third sack of the season...finished with one solo tackle and was credited with two quarterback hurries/pressures...played 50 defensive snaps...10/17 at Dallas: Recorded his fourth sack of the season and his second in as many games...finished with three

AARON SMITH

total tackles...also had one quarterback hurry/pressure...logged 53 defensive plays...10/31 vs. New England: Recovered his second fumble of the season that was forced by Joey Porter...also registered his fifth sack of the season and his third in three games ... finished with two solo tackles...also was credited with two quarterback hurries/pressures... 11/7 vs. Philadelphia: Registered three total tackles (two solo)... also was credited with a quarterback hurry/pressure... logged 34 defensive plays...11/14 at Cleveland: Recorded his team-leading sixth sack of the season...also forced a fumble on his sack that was recovered and returned for a TD by Russell Stuvaints...finished with three total tackles-all solo...also was credited with one quarterback hurry/pressure...played 42 defensive snaps...11/21 at Cincinnati: Had another strong performance and registered his team-leading seventh sack of the season...finished with three total tackles (all solo)...also was credited with two quarterback hurries/pressures...logged 41 defensive plays...11/28 vs. Washington: Finished with five tackles...was credited with a sack for seven yards and a forced fumble... also was credited with three quarterback hurries/pressures...played 53 defensive snaps...12/5 at Jacksonville: Recorded four total tackles [one solo] ... also was credited with one quarterback hurry/pressure... logged 62 defensive plays...12/12 vs. N.Y. Jets: Was very disruptive once again...finished with six total tackles [three solo]...12/18 at N.Y. Giants: Finished with five total tackles (three solo)...also was credited with one quarterback hurry/pressure...played all 48 defensive snaps...12/26 vs. Baltimore: Registered four total tackles (three solo)...also was credited with one quarterback hurry/pressure,...played 48 defensive snaps...1/2 at Buffalo: Played 12 defensive snaps... AFC Divisional Playoff Game 1/15 vs. N.Y. Jets: Started his fifth postseason game...registered his second career postseason sack (three yards)...finished with three solo tackles...AFC Championship Game 1/23 vs. New England: Finished with five total tackles, including three solo stops.

tackles (40 solo stops)...also recorded two sacks... started every regular-season game for the third straight season...9/7 vs. Baltimore: Logged 53 defensive plays in season-opener...finished with three solo tackles...also was credited with three quarterback hurries/pressures...10/12 at Denver: Registered his first sack of the season...finished with three total tackles...also was with a credited quarterback hurry/pressure...logged 50 defensive plays...11/2 at Seattle:

Finished with five total tackles [four solo], including one for a loss of two yards...also was credited with two quarterback hurries/pressures...played 59 defensive snaps...12/7 vs. Oakland: Registered his second sack of the season and forced a fumble...finished with two total tackles...registered 48 plays...12/14 at N.Y. Jets: Finished with seven total tackles [all solo]... also was credited with three quarterback hurries/pressures...logged 56 defensive plays...12/21 vs. San Diego: Registered three total tackles [two solo]...was credited with two quarterback hurries/pressures...played 51 defensive snaps.

2002 (16-16/2-2): Produced a solid 2002 season, finishing with a career high 68 tackles (60 solo) to go along with 5.5 sacks and three fumble recoveries ... 9/9 at New England: Played 58 defensive snaps in seasonopener...finished with four total tackles (three solo)... also had three quarterback hurries/pressures...9/15 vs. Dakland: Finished with three solo tackles ...logged 84 defensive plays...also had two quarterback hurries/ pressures...9/29 vs. Cleveland: Played 59 defensive snaps...finished with five total tackles (three solo)... registered his first sack of the season...also was credited with three quarterback hurries/pressures...10/6 at New Orleans: Had a very active day...played 53 defensive snaps...led the team with nine total tackles (seven solo)...also had one quarterback hurry/pressure...10/21 vs. Indianapolis: Was outstanding in Monday Night game...registered eight total tackles (all solo), including a sack for five yards...logged 63 defensive plays...also was credited with two quarterback hurries/pressures... 10/27 at Baltimore: Finished with two total tackles, both solo, including one for a loss... logged 70 defensive plays...also was credited with two quarterback hurries/pressures...11/3 at Cleveland: Totaled three solo tackles...also was credited with two guarterback hurries/pressures...11/10 vs. Atlanta: Finished with four solo tackles...played 73 defensive snaps... 11/17 at Tennessee: Recorded two solo tackles,..also was credited with three quarterback hurries/pressures...logged 72 defensive plays...11/24 vs. Cincinnati: Registered his third sack of the season... finished with three total tackles [all solo] ... also was credited with three quarterback hurries/pressures... logged all 63 defensive plays... 12/15 vs. Carolina: Had an extremely active day ... tied Chad Scott with a team-high six tackles (all solo), including three for a total of seven yards in losses...also recovered a fumble forced by a Jason Gildon sack in the fourth quarter... was credited with two quarterback hurries/pressures... played 56 defensive snaps...12/23 at Tampa Bay:

STEELERS HISTORY

AARON SMITH

Continued his dominant play...finished with three total tackles (two solo)...also was credited with 2.5 sacks and recovered a fumble forced by Casey Hampton's sack of Rob Johnson...12/29 vs. Baltimore: Had another strong game...finished with three total tackles [all solo)...also recovered a fumble—his second in two games—forced by Jason Gildon on his sack...AFC Divisional Playoff Game 1/11 at Tennessee: Finished with two total tackles (one solo)...also recovered his first postseason fumble.

[16-16/2-2]: Established a career high with eight sacks...finished the season with 50 total tackles [35 solo stops]...9/9 at Jacksonville: Played well in his 16th straight start at left end in season-opener... played 51 defensive snaps...finished with six total tackles (five solo) and had one sack...also registered one tackle for a loss of seven yards...9/30 at Buffalo: Had another excellent performance...logged 48 plays... finished with seven total tackles (five solo)...also had his second sack of the season... 10/7 vs. Cincinnati: Logged 56 defensive plays...recorded his third sack of the season and finished with seven total tackles (five solo)...10/14 at Kansas City: Performed superbly... increased his team lead in sacks to four...logged 60 defensive plays...finished with four total tackles (three solo)...also was credited with a quarterback hurry/ pressure...11/11 at Cleveland: Was credited with one sack, giving him a then career-high five sacks for the season...logged 59 defensive plays...finished with three total tackles...also was credited with four quarterback hurries/pressures...11/25 at Tennessee: Recorded his sixth sack of the season...logged 60 defensive plays...finished with three total tackles...also had five quarterback hurries/pressures... 12/6 at Baltimore: Plaued all 55 defensive snaps...finished with four tackles...also was credited with four quarterback hurries/pressures...12/23 vs. Detroit: Registered his career-high seventh sack of the season...logged 50 defensive plays...finished with two total tackles... also forced a fumble on his sack that was recovered by Earl Holmes...was credited with two quarterback hurries/pressures...12/30 at Cincinnati: Logged 99 defensive plays...finished with two total tackles... also was credited with three quarterback hurries/pressures... 1/6 vs. Cleveland: Had another strong game ... registered his eighth sack of the season...finished with two tackles...also had one pass defense...was credited with three quarterback hurries/pressures...AFC Divisional Playoff Game 1/20 vs. Baltimore: Finished with two tackles [one solo]...AFC Championship Game 1/27 vs. New England: Registered four total tackles (three solo)...also recorded the first postseason sack of his career.

2000 (16-15); Finished with 49 total tackles [38 solo]...led defensive line with four sacks and two passes defensed...9/3 vs. Baltimore: Made his first pro start at left end...logged 35 defensive plaus...was credited with three assisted tackles... 9/17 at Cleveland: Saw extension action when Chris Sullivan experienced back spasms and was forced from the game...logged 32 defensive plays...finished with one solo tackle...9/24 vs. Tennessee: Earned his second pro start in place of Chris Sullivan...logged 25 defensive plays...finished with one solo tackle. 10/1 at Jacksonville: Made his second consecutive start and was terrific...registered his first two career sacks...was credited with a careerhigh eight total tackles, including five solo stops... 10/8 at N.Y. Jets: Started his third straight game...logged 29 plays was credited with four total tackles, all solo...10/15 vs. Cincinnati: Logged 41 plays...finished with three total tackles, 10/22 vs. Cleveland: Earned his fifth straight start...logged 22 defensive snaps...finished with one tackle and was credited with three quarterback hurries/pressures...10/29 at Baltimore: Was solid in his sixth consecutive start...logged 39 defensive snaps...finished with three tackles...also was credited with one sack, a quarterback hurry/pressure and one pass defense... 11/5 at Tennessee: Had a very active day...logged 59 defensive snaps...finished with three tackles, two of which resulted in five uards in losses... 11/12 vs. Philadelphia: Had a veru productive day...logged 57 defensive snaps...finished with five solo tackles...also was credited with a sack and two quarterback hurries/pressures...12/3 vs. Dakland: Played 41 defensive snaps...finished with three total tackles, all solo...also was credited with one quarterback hurry/pressure...12/10 at N.Y. Giants: Finished with three total tackles (two solo)...12/16 vs. Washington: Logged 32 defensive plays...registered one solo tackle...also was credited with two quarterback hurries/pressures...12/24 at San Diego: Played 23 defensive snaps...finished with two solo total tackles...also had one guarterback hurry/pressure.

(6-0): Finished the season with one assist in limited playing time...10/3 vs. Jacksonville: Dressed for his first game as a pro...did not play...10/25 vs. Atlanta: Saw first pro action in Monday Night game... played six downs...11/7 at San Francisco: Played his most action of the season, logging nine plays....1/2 vs. Tennessee: Logged six plays...recorded his only tackle of the season...also had one pass defense.

AARON SMITH

COLLEGE Was a consensus Division II first-team All-America selection...was an All-North Conference first-team pick and voted conference's Most Valuable Defensive Lineman... holds Northern Colorado's career record with 44 sacks. 1998: Was team captain for the second straight year... totaled 63 stops (39 solo), 22 tackles behind the line of scrimmage and 11.5 sacks. 1997: Was a Daktronics and Burger King/American Football Coaches Association first-team All-America choice...recorded 57 tackles [30 solo], including 15.5 sacks and 17 tackles for loss-

Smith's 2005 Game-bu-Game Statistics

es. 1996: Was voted All-NCC honorable mention as a sophomore...recorded 55 tackles (27 solo) with nine sacks and 17 stops behind the line of scrimmage...majored in political science.

PERSONAL Is married (Jaimie) two daughters, Elliana [5] and Elysia (newborn), and son, Elijah (3)...was a consensus All-State selection at Sierra (Colorado Springs, Colo.) High...also lettered in basketball...was a two-time All-Conference choice in both sports...Full name: Aaron Douglas Smith.

Date	Opponent	T	AT	TOT	Sack/YDS	INT	PD	FF	FR
3/11	TENNESSEE	5	0	5	0.0/0	0/0	0	0	0
9/18	at Houston	2	0	2	0.0/0	0/0	0	0	0
9/25	NEW ENGLAND	0	2	5	0.0/0	0/0	0	0	0
10/10	at San Diego	1	1	2	0.0/0	0/0	0	0	0
10/16	JACKSONVILLE	5	1	6	1.0/7	0/0	0	0	0
10/23	at Cincinnati	1	1	2	0.0/0	1/0	1	0	0
10/31	BALTIMORE	1	0	1	0.0/0	0/0	0	0	0
11/6	at Green Bay	3	0	3	0.0/0	0/0	0	0	0
11/13	CLEVELAND	3	1	4	0.0/0	0/0	0	0	0
11/20	at Baltimore	6	2	8	1.0/2	0/0	0	1	0
11/28	at Indianapolis	6	1	7	0.0/0	0/0	0	0	0
12/4	CINCINNATI	1	0	1	0.0/0	0/0	1	0	0
12/11	CHICAGO	2	0	2	0.0/0	0/0	D	0	0
12/18	at Minnesota	5	0	5	0.0/0	0/0	D	0	0
12/24	at Cleveland	0	1	1	0.0/0	0/0	0	0	0
1/1	DETROIT	4	0	4	0.0/0	0/0	1	0	1
SEASO	N TOTALS	45	10	55	2.0/9	1/0	3	1	1
POST	SEASON								
1/8	at Cincinnati	1	2	3	0.0/0	0/0	0	0	0
1/15	at Indianapolis	1	0	1	0.0/0	0/0	0	0	0
a case	at Denver	0	1	1	0.0/0	0/0	0	0	0
1/22	at Denver								
1/22	SEATTLE	3	1	4	0.0/0	0/0	0	0	- 0
2/5 POSTS		3 5	4	9	0.0/0 0.0/0	0/0 0/0	0	0	
2/5 POSTS	SEATTLE EASON TOTALS	3 5	4					47	0
2/5 POSTS Smir Date	SEATTLE EASON TOTALS th's 2004 Game-	5 by-Game S	4 tatistics	9	0.0/0	0/0	0	0	FR
2/5 POSTS Smfr Date 9/7	SEATTLE EASON TOTALS th's 2004 Game- Opponent	5 by-Game S	4 tatistics AT	9 TOT	0.0/0 Sack/YDS	D/O INT	O PD	O FF	FR 1
2/5 POSTS Smir Date 9/7 9/19	SEATTLE EASON TOTALS Th's 2004 Game- Opponent OAKLAND	3 5 by-Game S T 4	4 tatistics AT 0	9 TOT 4	0.0/0 Sack/YDS 1.0/8	0/0 INT 0/0	O PD O	FF 1	FR 1
2/5 POSTS Smir Date 9/7 9/19 9/26	SEATTLE EASON TOTALS TH'S 2004 Game- Opponent OAKLAND at Baltimore	5 by-Game S T 4	4 tatistics AT 0 2	9 TOT 4 5	0.0/0 Sack/YDS 1.0/8 1.0/3	0/0 INT 0/0 0/0	0 PD 0 0	0 FF 1 0	FR 1
2/5 POSTS Smir Date 9/7 9/19 9/26 10/3	SEATTLE EASON TOTALS Th's 2004 Game- Opponent OAKLAND at Baltimore at Miami	5 by-Game S T 4 3 4 0	4 tatistics AT 0 2 2	9 TOT 4 5 6	0.0/0 Sack/YDS 1.0/8 1.0/3 0.0/0	0/0 INT 0/0 0/0 0/0	PD 0 0 0 0	FF 1 0 0	FR 11 00 00 00 00 00 00 00 00 00 00 00 00
2/5 POSTS Smir Date 9/7 9/19 9/26 10/3	SEATTLE EASON TOTALS th's 2004 Game- Opponent OAKLAND at Baltimore at Maimi CINCINNATI CLEVELAND	3 5 by-Game S 7 4 3 4 0 1	4 tatistics AT 0 2 2 1	9 TOT 4 5 6	0.0/0 Sack/YDS 1.0/8 1.0/3 0.0/0 0.0/0	0/0 INT 0/0 0/0 0/0 0/0 0/0	PD 0 0 0 0 0 0 0	FF 1 0 0 0 0	FR 1 0 0 0 0 0 0 0 0 0 0 0 0 0 0 0 0 0 0
2/5 POSTS Smir Date 9/7 9/19 9/26 10/3 10/10	SEATTLE EASON TOTALS th's 2004 Game- Opponent OAKLAND at Baltimore at Maimi CINCINNATI CLEVELAND	5 by-Game S T 4 3 4 0	4 tatistics AT 0 2 2 1 0	9 TOT 4 5 6	0.0/0 Sack/YDS 1.0/8 1.0/3 0.0/0 0.0/0 1.0/1	0/0 INT 0/0 0/0 0/0 0/0 0/0 0/0	PD 0 0 0 0 0 0 0 0 0 0 0 0 0 0 0 0 0 0 0	FF 1 0 0 0 0 0 0	FR 1 0 0 0 0 0 0 0 0 0 0 0 0 0 0 0 0 0 0
2/5 POSTS Date 9/7 9/19 9/26 10/3 10/10 10/17	SEATTLE EASON TOTALS TY'S 2004 Game- Opponent OAKLAND at Baltimore at Miami CINCINNATI CLEVELAND at Dallas	3, 5 by-Game S T 4, 3, 4, 0 1, 3, 2, 2, 2	AT 0 2 2 1 0 0 0	9 TOT 4 5 6 1 1 3 2	0.0/0 Sack/YDS 1.0/8 1.0/3 0.0/0 0.0/0 1.0/1 1.0/6	0/0 INT 0/0 0/0 0/0 0/0 0/0 0/0 0/0 0/0	PD 0 0 0 0 0 0 0 0 0 0 0 0 0 0 0 0 0 0 0	FF 1 0 0 0 0 0 0 0 0 0 0 0 0 0 0 0 0 0 0	FR 11 00 00 00 00 00 11
2/5 POSTSI Date 9/7 9/19 9/26 10/3 10/10 10/17 10/31 11/7	SEATTLE EASON TOTALS LYS 2004 Game- Opponent OAKLAND at Baltimore at Miami CINCINNATI CLEVELAND at Dallas NEW ENGLAND	3 5 by-Game S 7 4 3 4 0 1 3	AT 0 2 2 1 0 0 0 0	9 TOT 4 5 6 1 1 3 2	0.0/0 Sack/YDS 1.0/8 1.0/3 0.0/0 0.0/0 1.0/1 1.0/6 1.0/9	0/0 INT 0/0 0/0 0/0 0/0 0/0 0/0 0/0 0/0 0/0	PD 0 0 0 0 0 0 0 0 0 0 0 0 0 0 0 0 0 0 0	FF 1 0 0 0 0 0 0 0 0 0 0 0 0 0 0 0 0 0 0	FR 1 0 0 0 0 0 0 0 0 0 1 0 0 0 0 0 0 0 0
2/5 POSTSI Date 9/7 9/19 9/26 10/3 10/10 10/17 10/31 11/7	SEATTLE EASON TOTALS Th'S 2004 Game- Opponent OAKLAND at Baltimore at Miami CINCINNATI CLEVELAND at Dallas NEW ENGLAND PHILADELPHIA at Cleveland	3, 55 by-Game S T 4, 3, 4, 0, 1, 3, 2, 2, 2, 3, 3	4 catistics AT 0 2 2 1 0 0 0 1 0 0	9 TOT 4 5 6 1 1 3 2 3 3	0.0/0 Sack/YDS 1.0/8 1.0/3 0.0/0 0.0/0 1.0/1 1.0/6 1.0/9 0.0/0	0/0 INT 0/0 0/0 0/0 0/0 0/0 0/0 0/0 0/0 0/0 0/	PD 0 0 0 0 0 0 0 0 0 0 0 0 0 0 0 0 0 0 0	FF 1 0 0 0 0 0 0 0 0 0 0 0 0 0 0 0 0 0 0	FR 1 0 0 0 0 0 0 0 0 0 0 0 0 0 0 0 0 0 0
2/5 POSTSI Date 9/7 9/19 9/26 10/3 10/10 10/17 11/7 11/14 11/21	SEATTLE EASON TOTALS Th'S 2004 Game- Opponent OAKLAND at Baltimore at Miami CINCINNATI CLEVELAND at Dallas NEW ENGLAND PHILADELPHIA at Cleveland	3, 5 by-Game S T 4, 3, 4, 0, 1, 3, 2, 2, 2, 3,	4 tatistics AT 0 2 2 1 0 0 0 1	9 TOT 4 5 6 1 1 3 2 3	0.0/0 Sack/YDS 1.0/8 1.0/3 0.0/0 0.0/0 1.0/1 1.0/6 1.0/9 0.0/0 1.0/3	0/0 INT 0/0 0/0 0/0 0/0 0/0 0/0 0/0 0/0 0/0 0/	PD 0 0 0 0 0 0 0 0 0 0 0 0 0 0 0 0 0 0 0	FF 1 0 0 0 0 0 0 0 0 0 0 1	FR 11 00 00 00 00 00 00 00 00 00 00 00 00
2/5 POSTSI Date 9/7 9/19 9/26 10/3 10/10 10/17 11/7 11/14 11/21	SEATTLE EASON TOTALS th's 2004 Game- Opponent OAKLAND at Baltimore at Miami CINCINNATI CLEVELAND at Dallas NEW ENGLAND PHILADELPHIA at Cincinnati	3 5 5 5 5 5 5 5 5 5 5 5 5 5 5 5 5 5 5 5	4 tatistics AT 0 2 1 0 0 0 0 1 0 0 0 0 0 0 0 0 0 0 0 0	9 TOT 4 5 6 1 1 3 2 3 3 3 5 4	0.0/0 Sack/YDS 1.0/8 1.0/3 0.0/0 0.0/0 1.0/1 1.0/6 1.0/9 0.0/0 1.0/3 1.0/9	0/0 INT 0/0 0/0 0/0 0/0 0/0 0/0 0/0 0/0 0/0 0/	PD 0 0 0 0 0 0 0 0 0 0 0 0 0 0 0 0 0 0 0	FF 1 0 0 0 0 0 0 0 0 0 0 1 0 0 0 1 0 0 0 0 1 0	FR 1 0 0 0 0 0 0 0 0 0 0 0 0 0 0 0 0 0 0
2/5 POSTS Date 9/7 9/19 9/26 10/3 10/10 10/17 11/3 11/7 11/14 11/21 11/28 12/5	SEATTLE EASON TOTALS TYS 2004 Game- Opponent OAKLAND at Baltimore at Miami CINCINNATI CLEVELAND at Dallas NEW ENGLAND PHILADELPHIA at Cleveland at Cincinnati WASHINGTON	3, 55 by-Game S T 4, 3, 4, 0 1, 3, 2, 2, 3, 3, 5, 1, 3, 3, 5, 1, 3, 3, 1, 3, 3, 3, 3, 3, 3, 3, 3, 3, 3, 3, 3, 3,	4 catistics AT 0 2 2 1 0 0 0 0 0 0 1 1 0 0 3 3 3	9 TOT 4 5 6 1 1 3 2 3 3 3	0.0/0 Sack/YDS 1.0/8 1.0/3 0.0/0 0.0/0 1.0/1 1.0/6 1.0/9 0.0/0 1.0/3 1.0/9 1.0/7	0/0 INT 0/0 0/0 0/0 0/0 0/0 0/0 0/0 0/0 0/0 0/	PD 0 0 0 0 0 0 0 0 0 0 0 0 0 0 0 0 0 0 0	FF 1 0 0 0 0 0 0 0 0 0 0 1 1 0 0 1	FR 11 00 00 00 00 00 00 00 00 00 00 00 00
2/5 POSTS Smir Date 9/7 9/19 9/26 10/3 10/10/11 11/7 11/14 11/21 11/28 12/5 12/12	SEATTLE EASON TOTALS TY'S 2004 Game- Opponent OAKLAND at Baltimore at Miami CINCINNATI CLEVELAND at Dallan BEW ENGLAND PHILADELPHIA at Cleveland at Circinnati WASHINGTON at Jacksonville	3, 5, 5, 5, 5, 5, 5, 5, 5, 5, 5, 5, 5, 5,	4 catistics AT 0 2 2 1 0 0 0 0 1 0 0 3 3 2	9 TOT 4 5 6 1 1 3 2 3 3 3 5 4	0.0/0 Sack/YDS 1.0/8 1.0/3 0.0/0 0.0/0 1.0/1 1.0/6 1.0/9 0.0/0 1.0/3 1.0/9 1.0/7	0/0 INT 0/0 0/0 0/0 0/0 0/0 0/0 0/0 0/0 0/0 0/	PD 0 0 0 0 0 0 0 0 0 0 0 0 0 0 0 0 0 0 0	FF 1 0 0 0 0 0 0 0 0 1 0 0 0 0 0 0 0 0 0	FR 11 00 00 00 00 00 00 00 00 00 00 00 00
2/5 POSTS Smir Date 9/7 9/19 9/26 10/3 10/10/ 11/2 11/24 11/21 11/28 12/5 12/12	SEATTLE EASON TOTALS TY'S 2004 Game- Opponent OAKLAND at Baltimore at Miami CINCINNATI CLEVELAND at Dallas NEW ENGLAND PHILADELPHIA at Cleveland at Cincinnati WASHINGTON at Jacksonville NY, JETS	3, 55 by-Game S T 4, 3, 4, 0 1, 3, 2, 2, 3, 3, 5, 1, 3, 3, 5, 1, 3, 3, 1, 3, 3, 3, 3, 3, 3, 3, 3, 3, 3, 3, 3, 3,	4 catistics AT 0 2 2 1 0 0 0 0 0 0 1 1 0 0 3 3 3	9 TOT 4 5 6 1 1 3 2 3 3 3 5 4	0.0/0 Sack/YDS 1.0/8 1.0/3 0.0/0 0.0/0 1.0/1 1.0/6 1.0/9 0.0/0 1.0/3 1.0/9 1.0/7 0.0/0 0.0/0	0/0 INT 0/0 0/0 0/0 0/0 0/0 0/0 0/0 0/0 0/0 0/	PD 0 0 0 0 0 0 0 0 0 0 0 0 0 0 0 0 0 0 0	FF 1 0 0 0 0 0 0 0 0 0 0 0 0 0 0 0 0 0 0	FR 11 00 00 00 00 00 00 00 00 00 00 00 00
2/5 POSTS: Date 9/7 9/19 9/26 10/3 10/10 10/17 11/14 11/21 11/28 12/5 12/12 12/18	SEATTLE EASON TOTALS th's 2004 Game- Opponent OAKLAND at Baltimore at Miami CLINCINNATI CLEVELAND at Dallas NEW ENGLAND PHILADELPHIA at Cleveland at Cincinnati WASHINGTON at Jacksonville NY, JETS at N.Y. Giants	3, 5, 5, 5, 5, 5, 5, 5, 5, 5, 5, 5, 5, 5,	4 catistics AT 0 2 2 1 0 0 0 0 1 0 0 3 3 2	9 TOT 4 5 6 1 1 3 2 3 3 3 5 4 6 5 5	0.0/0 Sack/YDS 1.0/8 1.0/3 0.0/0 0.0/0 1.0/1 1.0/6 1.0/9 0.0/0 1.0/7 0.0/0 0.0/0 0.0/0	0/0 INT 0/0 0/0 0/0 0/0 0/0 0/0 0/0 0/0 0/0 0/	PD 0 0 0 0 0 0 0 0 0 0 0 0 0 0 0 0 0 0 0	FF 1 0 0 0 0 0 0 0 0 1 0 0 0 0 0 0 0 0 0	FRR 11 00 00 00 00 00 00 00 00 00 00 00 00
2/5 POSTS: Date 9/7 9/19 9/26 10/3 10/10 10/17 11/41 11/28 11/28 12/12 12/18 12/26	SEATTLE EASON TOTALS Th's 2004 Game- Opponent OAKLAND at Baltimore at Miami CINCINNATI CLEVELAND at Dallas NEW ENGLAND PHILADELPHIA at Cleveland at Cincinnati WASHINGTON at Jacksonville NY, JETS at NY, Giants BALTIMORE	3 5 5 5 6 5 6 6 6 6 6 6 6 6 6 6 6 6 6 6	4 tatistics AT 0 2 2 1 0 0 0 0 1 0 0 0 0 0 0 0 0 0 0 0	9 TOT 4 5 6 1 1 3 2 3 3 3 5 4 6 5	0.0/0 Sack/YDS 1.0/8 1.0/3 0.0/0 0.0/0 1.0/1 1.0/6 1.0/9 0.0/0 1.0/3 1.0/9 1.0/7 0.0/0 0.0/0 0.0/0	0/0 INT 0/0 0/0 0/0 0/0 0/0 0/0 0/0 0/0 0/0 0/	PD 0 0 0 0 0 0 0 0 0 0 0 0 0 0 0 0 0 0 0	FF 1 0 0 0 0 0 0 0 0 1 0 0 0 0 0 0 0 0 0	FR 1 0 0 0 0 0 0 0 0 0 0 0 0 0 0 0 0 0 0
2/5 POSTS: Date 9/7 9/19 9/26 10/3 10/10 10/17 11/14 11/21 11/28 12/5 12/12 12/18 12/26	SEATTLE EASON TOTALS TY'S 2004 Game- Opponent OAKLAND at Baltimore at Miami CINCINNATI CLEVELAND at Dallas NEW ENGLAND PHILADELPHIA at Cleveland at Cicveland at Suffalo	3 5 5 5 5 5 5 5 5 5 5 5 5 5 5 5 5 5 5 5	4 tatistics AT 0 2 1 0 0 0 0 1 0 0 0 3 3 2 1 0	9 TOT 4 5 6 1 1 3 2 3 3 3 5 4 6 5 5	0.0/0 Sack/YDS 1.0/8 1.0/3 0.0/0 0.0/0 1.0/1 1.0/6 1.0/9 0.0/0 1.0/3 1.0/9 1.0/7 0.0/0 0.0/0 0.0/0 0.0/0	0/0 INT 0/0 0/0 0/0 0/0 0/0 0/0 0/0 0/0 0/0 0/	PD 0 0 0 0 0 0 0 0 0 0 0 0 0 0 0 0 0 0 0	FF 1 0 0 0 0 0 0 0 1 0 0 0 0 0 0 0 0 0 0	FR 1 0 0 0 0 0 0 0 0 0 0 0 0 0 0 0 0 0 0
2/5 POSTS: Smir 9/7 9/19 9/7/ 9/19 9/26 10/3 10/10 10/17 11/14 11/21 11/28 12/5 12/12 12/18 12/26	SEATTLE EASON TOTALS TY'S 2004 Game- Opponent OAKLAND at Baltimore at Miami CINCINNATI CLEVELAND at Dallas NEW ENGLAND PHILADELPHIA at Cleveland at Cincinnati WASHINGTON at Jacksonville N.Y. JETS at N.Y. Giants BALTIMORE at Buffalo IN TOTALS	3 5 5 5 5 5 5 5 5 5 5 5 5 5 5 5 5 5 5 5	4 tatistics AT 0 2 1 0 0 0 0 1 0 0 0 3 3 2 1 0	9 TOT 4 5 6 1 1 3 2 3 3 3 5 4 6 5 5	0.0/0 Sack/YDS 1.0/8 1.0/3 0.0/0 0.0/0 1.0/1 1.0/6 1.0/9 0.0/0 1.0/3 1.0/9 1.0/7 0.0/0 0.0/0 0.0/0 0.0/0	0/0 INT 0/0 0/0 0/0 0/0 0/0 0/0 0/0 0/0 0/0 0/	PD 0 0 0 0 0 0 0 0 0 0 0 0 0 0 0 0 0 0 0	FF 1 0 0 0 0 0 0 0 1 0 0 0 0 0 0 0 0 0 0	FR 1 0 0 0 0 0 0 0 0 0 0 0 0 0 0 0 0 0 0
2/5 POSTSI Smir Date 9/7 9/19 9/26 10/3 10/10 10/17 11/14 11/21 11/28 12/5 12/12 12/12 12/18 12/26 1/2 SEASO POST	SEATTLE EASON TOTALS TY'S 2004 Game- Opponent OAKLAND at Baltimore at Miami CLINCINNATI CLEVELAND at Dallas NEW ENGLAND PHILADELPHIA at Cleveland at Cincinnati WASHINGTON at Jacksonville NY, JETS at NY, Giants BALTIMORE at BUffalo IN TOTALS	3, 55 by-Game S T 4, 3, 4, 0 1, 3, 2, 2, 3, 3, 3, 5, 1, 3, 3, 3, 3, 3, 4, 0, 4, 0	4 catistics AT 0 2 2 1 0 0 0 0 1 1 0 0 1 1 1 0 1 1 1 1	9 TOT 4 5 6 1 1 3 2 3 3 3 5 4 6 5 5 4 0 0 5 5 5	0.0/0 Sack/YDS 1.0/8 1.0/3 0.0/0 0.0/0 1.0/1 1.0/6 1.0/9 0.0/0 1.0/3 1.0/9 0.0/0 0.0/0 0.0/0 0.0/0 0.0/0 0.0/0 8.0/46	0/0 INT 0/0 0/0 0/0 0/0 0/0 0/0 0/0 0/0 0/0 0/	PD 0 0 0 0 0 0 0 0 0 0 0 0 0 0 0 0 0 0 0	FF 1 0 0 0 0 0 0 0 1 0 0 0 0 0 0 0 0 0 0	FRR 11 0 0 0 0 0 0 0 0 0 0 0 0 0 0 0 0 0



AARON SMITH

Smit	h's 2003 Game-t	y-Game St	atistics						
Date	Opponent	T	AT	TOT	Sack/YDS	INT	PD	FF	FF
9/7	BALTIMORE	3	0	3	0.0/0	0/0	0	0	1
9/14	at Kansas City	2	1	3	0.0/0	0/0	0	0	1
9/21	at Cincinnati	2	1	3	0.0/0	0/0	0	0	- 1
9/28	TENNESSEE	4	0	4	0.0/0	0/0	0	0	(
10/5	CLEVELAND	2	2	4	0.0/0	0/0	1	0	(
	at Denver	2	1	3	1.0/6	0/0	0	0	(
	ST. LOUIS	3	1	4	0.0/0	0/0	0	0	
11/2	at Seattle	4	1	5	0.0/0	0/0	0	0	(
11/9	ARIZONA	2	1	3	0.0/0	0/0	0	0	1
11/17		0	0	0	0.0/0	0/0	1	0	(
11/23	at Cleveland	5	1 0	3	0.0/0	0/0	2	0	(
12/7	OAKLAND OAKLAND	1	1	2	0.0/0	0/0	0	1	
	at N.Y. Jets	7	0	7	0.0/0	0/0	0	0	
	SAN DIEGO	2	1	3	0.0/0	0/0	0	0	1
	at Baltimore	1	1	2	0.0/0	0/0	0	0	(
	N TOTALS	39	12	51	2.0/17	0/0	4	1	
		324		31	2.0/17	0/0	4	•	
Smit	h's 2002 Game-b	y-Game Si	A TO SELATION	_					
Date	Opponent	T	AT	TOT	Sack/YDS	INT	PD	FF	FF
9/9	at New England	3	1	4	0.0/0	0/0	0	0	(
9/15	OAKLAND	3	0	3	0.0/0	0/0	0	0	ı
9/29	CLEVELAND	3	2	5	1.0/8	0/0	0	0	.(
10/6	at New Orleans	7	2	9	0.0/0	0/0	0	0	(
	at Cincinnati	4	0	4	0.0/0	0/0	0	0	
	INDIANAPOLIS	8	0	8	1.0/5	0/0	0	0	(
	at Baltimore	2	0	2	0.0/0	0/0	0	0	(
11/3	at Cleveland	3	0	3	0.0/0	0/0	0	0	(
	ATLANTA	4	0	4	0.0/0	0/0	0	0	(
	at Tennessee	2	0	2	0.0/0	0/0	0	0	(
	CINCINNATI at Jacksonville	3	0	3	1.0/0	0/0	0	0	(
12/1	HOUSTON	4 3	2	4 5	0.0/0	0/0	0	0	
		6	0	6	0.0/0	0/0	0	0	-
	CAROLINA et Tampa Pau	2		3	2.5/7.5	0/0	0	0	1
	at Tampa Bay BALTIMORE	3	0	3	0.0/0	0/0	0	0	1
	N TOTALS	60	8	68	5.5/20.5	0/0	0	0	3
	SEASON	00	0	00	3.3/20.3	0/0	u	U	-
1/5	CLEVELAND	1	0	1	0.0/0	0/0	0	0	(
1/11	at Tennessee	1	1	2	0.0/0	0/0	0	0	1
POSTS	EASON	2	1	3	0.0/0	0/0	0	0	- 1
Smit	h's 2001 Game-b	y-Game St	atistics						
Date	Opponent	Т	AT	TOT	Sack/YDS	INT	PD	FF	FF
9/9	at Jacksonville	5	1	6	1.0/0	0/0	0	0	(
9/30	at Buffalo	5	2	7	1.0/8	0/0	0	0	
10/7	CINCINNATI	5	2	7	1.0/6	0/0	0	0	
10/14	at Kansas City	3	1	4	1.0/4	0/0	0	0	- (
10/21	at Tampa Bay	0	1	1	0.0/0	0/0	0	0	- (
10/29	TENNESSEE	1	1	2	0.0/0	0/0	0	0	(
11/4	BALTIMORE	1	1	2	0.0/0	0/0	0	0	(
11/11	at Cleveland	3	0	3	1.0/6	0/0	0	0	- (
11/18	JACKSONVILLE	3	0	3	0.0/0	0/0	0	0	- (
	at Tennessee	3	0	3	1.0/0	0/0	0	0	(
	MINNESOTA	0	1	1	0.0/0	0/0	0	0	
12/9	N.Y. JETS	0	1	1	0.0/0	0/0	0	0	1
	at Baltimore	2	2	4	0.0/0	0/0	0	0	1
	DETROIT	2	0	2	1.0/1	0/0	0	1	1
	at Cincinnati	0	2	2	0.0/0	0/0	0	0	(
1/6	CLEVELAND	2	0	2	1.0/9	0/0	1	0	(
SEASO	N TOTALS	35	15	50	8.0/34	0/0	1	1	(

FOOTBALL STAFF

AARON SMITH

PITTSBURGH Steelers

June	h's 2001 Gam	e-by-Gam	e Stati	stics (Continu	ied)				*		
Date	Opponent	T		AT	T	TO	Sack/YD	S	INT	PD	FF	FF
	SEASON					2	0.0	0	0.0			
1/20	NEW ENGLAND	3		1		2	1.0/		0/0	0	0	0
POSTSE		4		2		6	1.0/		0/0	0	0	0
	h's 2000 Gam		o Stati	-			1.0					
Date		T	u ottati	AT	T	DT	Saak (VI)	e	INT	PD	FF	FF
9/3	Opponent BALTIMORE	0		3	i,	3	Sack/YD 0.0/		0/0	0	0	FR
9/17	at Cleveland	1		0		1	0.0/		0/0	0	0	0
9/24	TENNESSEE	1		0		1	0.0/		0/0	0	0	0
10/1	at Jacksonville	5		3		В	2.0/		0/0	0	0	0
10/8	at N.Y. Jets	4		0		4	0.0/		0/0	0	0	0
	CINCINNATI	2		1		3	0.0/		0/0	0	0	0
	CLEVELAND	0		1		1	0.0/		0/0	0	0	C
	at Baltimore	2		1		3	1.0/		0/0	1	0	0
11/5	at Tennessee	3		0		3	0,0/		0/0	0	0	0
	PHILADELPHIA	5		0		5	1.0/		0/0	0	0	(
	JACKSONVILLE	3		1		4	0.0/		0/0	0	0	C
	at Cincinnati	4		Ô		4	0.0/		0/0	1	0	0
12/3	DAKLAND	3		0		3	0.0/		0/0	0	0	C
	at N.Y. Giants	2		1		3	0.0/		0/0	0	0	C
	WASHINGTON	1		0		1	0.0/		0/0	0	0	0
	at San Diego	2		0		2	0.0/		0/0	0	0	C
	N TOTALS	38		11		19	4.0/1		0/0	2	0	
	h's 1999 Gam	e-bu-Gam	e Stati	istics		-		100		-		
-	The state of the s	-	o otat	-		OT	Saal (VD	C .	INT	PD	FF	FF
Date 9/12	Opponent at Cleveland	Т		AT		UI	Sack/YD		INT	PD	r.r.	r.
9/19	at Baltimore						INACTIV					
9/26	SEATTLE						INACTIV					
10/3	JACKSONVILLE					D.I	D NOT PLA					
	at Buffalo						D NOT PLA					
	at Cincinnati						D NOT PLA					
	ATLANTA	0		0		0	0.0/		0/0	0	0	
11/7	at San Francisco			0		0	0.0/		0/0	0	0	
	CLEVELAND			0			D NOT PLA		O/ G			
	at Tennessee						D NOT PLA					
	CINCINNATI	0		n		0	0.0/		0/0	n	0	0
12/2	at Jacksonville			0		-	INACTIV		0.0	o.	0	
	BALTIMORE						INACTIV					
	at Kansas City	0		0		0	0.0		0/0	D	0	
	CAROLINA	0		0		0	0.0/		0/0	0	0	(
1/2	TENNESSEE	0		1		1	0.0/		0/0	1	0	(
	N TOTALS	0		1		1	0.0/		0/0	1	0	
Smit	th's Career Sta	tistics	-	-							-	
_	STATE OF THE PARTY OF THE		-								_	
TACKI	LAR SEASON											
Year	Team	GP	C	S	Solo		Ast	Tot	SpT	Sacks	FF	FF
1999	Pittsburgh	6		0	0		1	1	0	0.0	0	(
2000	Pittsburgh	16		5	38		11	49	0	4.0	0	(
2001	Pittsburgh	16		6	35		15	50	0	8.0	1	- (
2002	Pittsburgh	16		6	60		8	68	0	5.5	0	
	Pittsburgh	16		6	39		12	51	0	2.0	1	1
	Pittsburgh	16		5	40		15	55	0	8.0	3	
2004	Pittsburgh	16		6	45		10	55	0	2.0	1	-
				4	252		74	326	0	29.5	6	1
2005		102							~		-	
2005 NFL To	tals	102		-								
2005 NFL To INTER	tals ICEPTIONS					PD						
2005 NFL To INTER Year	tals ICEPTIONS Team No	Yds	Avg	LG	TD	PD 1						
2005 NFL To INTER	tals ICEPTIONS Team No	Yds 0				PD 1 2						

AARON SMITH

Smr	th's Career	Stat	istics	-		_							
Year	Team	No	Yds	Avg	LG	TO	PD						
2002	Pittsburgh	0	0	0.0	-	0	0						
2003	Pittsburgh	0	0	0.0	-	0	4						
2004	Pittsburgh	0	0	0.0	-	0	0						
2005	Pittsburgh	1	0	0.0	-	0	3						
NFL To	tals	1	0	0.0	100	.0	11						
POST	SEASON												
TACK	LES												
Year	Team		GP	G	S	Solo		Ast	Tot	SpT	Sacks	FF	FF
2001	Pittsburgh		2		2	4		2	6	0	1.0	0	1
2002	Pittsburgh		2		2	2		1	3	0	0.0	0	13
2004	Pittsburgh		2		2	6		2	8	0	1.0	0	(
2005	Pittsburgh		4		4	5		4	9	0	0.0	0.	1
NFL To	tals		10	1	0	17		9	26	0	2.0	0	13
INTER	RCEPTIONS												
Year	Team	No	Yds	Avg	LG	TD	PD						
2001	Pittsburgh	0	0	0.0	-	0	0						
2002	Pittsburgh	0	0	0.0	-	0	0						
2004	Pittsburgh	0	0	0.0	-	0	0						
2005	Pittsburgh	0	0	0.0	-	0	0						
NFL To	itals	0	0	0.0	_	0	0						





Marvel **Smith**

OFFENSIVE TACKLE

HEIGHT 6-5 • WEIGHT 321 • COLLEGE Arizona State • BIRTHDATE August 6, 1978
BIRTHPLACE Oakland, Calif. • HOW ACQUIRED D2-00 [#38] • NFL EXPERIENCE 7th Year

[71-67/10-10]: Entrenched himself as the Steelers' starting left tackle, after playing his first three years on the right side...was selected to the 2005 Pro Bowl, his first such recognition...became the first Steelers offensive lineman in memory to open his rookie season as a starter.

2005 [12-12/4-4]: Helped the Steelers rank third in the AFC and fifth in the NFL in rushing yards per game [138.9 avg.]...guided the way for first-year starter Willie Parker to eclipse the 1,000-yard rushing mark for the first time in his career...9/11 vs. Tennessee: Started at left tackle...helped Parker set a team record with 161 rushing yards in a season-opener...9/18 at Houston: Started at left tackle...helped team rush for 135 yards, including 111 by Parker...9/25 vs. New England: Started at left tackle...10/10 at San Diego: Started at left tackle...helped team control possession for 33:23...10/16 vs. Jacksonville: Started at left tackle for the 21st straight time... 10/23 at Cincinnati: Started at left tackle and helped the offense compile 221 rushing yards and possess the ball for 35:29...10/31 vs. Baltimore: Started at left tackle...11/6 at Green Bay: Started at left tackle and helped team amass 154 yards rushing...11/13vs. Cleveland: Helped the team rush for 159 yards on 41 carries [3.9 avg.] and three touchdowns...also helped the offense possess the ball for 36:23...11/20 at Baltimore: Was inactive with an ankle injury...11/28 at Indianapolis: Started at left tackle before leaving the game in the second quarter with an ankle injury...12/4 vs. Cincinnati: Was inactive due to an ankle injury...12/11 vs. Chicago: Was inactive due to an ankle injury... 12/18 at Minnesota: Was inactive due to an ankle injury... 12/24 at Cleveland: Started at LT for the first time in four weeks... helped the team rush for 209 yards on 35 carries [6.0] avg.]...1/1 vs. Detroit: Started at LT for the second straight week and helped team rush for four TDs and 199 yards on 44 attempts [4.5 avg.]...AFC Wild Card Game 1/8 at Cincinnati: Started at LT and helped team gain 346 total yards on offense...AFC Divisional Game 1/15 at Indianapolis: Helped team gain 295 yards on offense, including 112 rushing...AFC Championship Game 1/22 at Denver: Started at LT and helped team gain 358 total yards on offense...Super Bowl XL 2/5 vs. Seattle: Started at LT and helped

MARVEL SMITH

team gain 181 rushing yards on 33 rushes [5.5 avg.) and two touchdowns, including the longest run from scrimmage in Super Bowl history (75-yard TD run).

2004 [16-16/2-2]: 9/26 at Miami: Helped pave the way for Duce Staley's first 100-yard rushing game as a Steeler... 10/3 vs. Cincinnati: Helped the Steelers produce their second consecutive 100-yard rusher for the first time in more than a year... 10/10 vs. Cleveland: Helped the offense produce its third straight 100yard rusher for the first time in two years .. 10/31 vs. New England: Helped pave the way for Duce Staley's fourth 100-yard performance of the season and the Steelers' 221-yard rushing effort... 11/7 vs. Philadelphia: Played a key role and helped produce the team's fifth 100-yard rusher in six weeks... 11/14 at Cleveland: Had an outstanding game and helped produce an individual 100-yard rusher for the third consecutive week...12/26 vs. Baltimore: Helped pave the way for Jerome Bettis' sixth 100-yard performance and the offense's fifth 400-plus yards in total offense. AFC Divisonal Playoff Game 1/15 vs. N.Y. Jets: Made his fifth postseason start for the Steelers, first at left tackle...helped pave the way for the Steelers' first 100yard postseason individual rusher since 1997.

[6-6]: Hampered most of the season with a pinched nerve in his neck...was placed on the reserve/injured list Dec. 23...10/5 vs. Cleveland: returned to the starting lineup but it was a brief appearance after aggravating his shoulder injury...did not return after the first offensive series...11/23 at Cleveland: returned to the starting lineup for the first time in six games...11/30 vs. Cincinnati: started his second straight game but left early in the second quarter when he aggravated his neck injury.

[16-16/2-2]: Had another solid season in his second full year as a starter...9/9 at New England: Started his 21st consecutive game at right tackle in season-opener, 9/15 vs. Dakland: Made his 22nd straight start at right tackle...10/13 at Cincinnati: Started his 25th straight game at right tackle...helped pave the way for the offense's season-high 211 yards rushing and Jerome Bettis' first 100-yard performance of the season...11/3 at Cleveland: Made his 28th straight start at right tackle...helped pave the way for Amos Zereoue's first career 100-yard rushing performance and the second of the season for the Steelers...11/10 vs. Atlanta: Helped pave the way for the Steelers' second consecutive 100-yard performance by Amos Zereoue and 182 yards rushing... 12/1 at Jacksonville: Helped team produce its second 200yard rushing performance before leaving the game because of an elbow injury...12/29 vs. Baltimore: Continued his strong season...helped pave the way for Amos Zereoue's third 100-yard rushing performance of the season and the Steelers' fourth...AFC Wild Card Game 1/5 vs. Cleveland: Made his third straight start for the Steelers in the postseason...AFC Divisional Playoff Game 1/11 at Tennessee: Made fourth consecutive start at tackle for the Steelers in the playoffs.

2001 (16-16/2-2): Completed his second season as the starting right tackle...came on toward the end of preseason and had a solid year. 9/9 vs. Jacksonville: Made his ninth start at right tackle in the seasonopener...9/30 at Buffalo: Had a solid effort...helped pave the way for Jerome Bettis' 47th career 100-yard performance... 10/7 vs. Cincinnati: Helped pave the way for Jerome Bettis' 100-yard performance... 10/14 at Kansas City: Had another solid performance and played an integral role in the Steelers' second straight 200-yard rushing performance and Jerome Bettis' third straight 100-yard game...10/21 at Tampa Bay: Was instrumental in the Steelers' third straight 200-yard rushing performance and produced a fourth-straight 100-yard effort by Jerome Bettis... 11/11 at Cleveland: Performed very well and helped the Steelers produce their fourth 200-yard rushing performance of the season and Jerome Bettis' fifth 100-yard game...11/25 at Tennessee: Suffered a knee injury on the first offensive series and did not return...12/2 vs. Minnesota: Returned to his starting right tackle position...12/23 vs. Detroit: Helped pave the way for the Steelers' sixth 100-yard rushing performer of the season and the sixth. 400-yard offensive performance (second straight)... AFC Divisional Playoff Game 1/20 vs. Baltimore: Started the first postseason game of his career...AFC Championship Game 1/27 vs. New England: Made his second career postseason start.

[12-9]: Missed four games because of a knee injury...played a role in the Steelers' fourth-ranked rushing offense...9/3 vs. Baltimore: Made his pro debut as the Steelers' starting right tackle...9/17 at Cleveland: Started his second consecutive game...helped pave the way for Jerome Bettis' first 100-yard rushing performance of the season...9/24 vs. Tennessee: Was injured (knee) early in the second quarter and did not return...10/1 at Jacksonville: Deactivated because of his knee injury...10/29 at Baltimore: Was active but did not play...11/19 vs. Jacksonville: Made his first start at right tackle since the Sept. 24 game at Tennessee...11/26 at Cincinnati: Started his fourth

MARVEL SMITH

game of the season...12/3 vs. Oakland: Made his fifth start of the season (second consecutive)...helped pave the way for Jerome Bettis' sixth 100-yard rushing performance...12/16 vs. Washington: Started his third consecutive game and helped pave the way for Jerome Bettis' seventh 100-yard game of the season.

COLLEGE 1999: Was an All-American firstteam selection by Football News...
received third-team honors from The Sporting News
and was an All-Pac 10 Conference first-team selection...registered 80 knockdowns...allowed only one
sack while not being flagged for a penalty all year...
started every game at left tackle, paving the way for an
offense that averaged 389.9 yards per game. 1998:
Was an All-Pac 10 Conference honorable mention as
a sophomore...started all year at LT. 1997: Played in

10 games, starting seven contests, including the last five as a redshirt freshman...earned bachelor's degree in interdisciplinary studies.

PERSONAL Was a 1996 graduate of Skyline (Dakland, Calif.) High... earned first-team All-Bay Area as well as second-team All-East Bay honors his senior year...named All-City during his junior and senior seasons...voted Skyline Offensive Player of the Year...named West County Times "Cream of the Crop" in 1995...ranked as the eighth-best college prospect in the Bay Area...earned Prep All-Star first-team honors...became the school's first lineman to receive a Division I-A scholarship...is the son of James Smith and Nicole Jackson...Married (Kellie)...Full name: Marvel Amos Smith.





Duce **Staley**

RUNNING BACK

HEIGHT 5-11 • WEIGHT 242 • COLLEGE South Carolina • BIRTHDATE February 27, 1975
BIRTHPLACE Columbia, SC • HOW ACQUIRED UFA-(3/12/04 from Philadelphia) • NFL EXPERIENCE 10th Year

[113-75/9-7]: Was the top free agent acquisition by the Steelers prior to the 2004 season...signed with the team March 12, 2004, as an unrestricted free agent from Philadelphia...originally drafted by the Eagles in the third round (71st overall) of the 1997 NFL Draft...was a three-time [1998, 1999, 2002) offensive MVP for the Eagles...had three 1,000-yard rushing seasons in Philadelphia...recipient of the Ed Block Courage Award in 2001 for the Eagles...named to the All-Madden Team in 1999...is a versatile running back who has been considered one of the top receiving backs in the NFL...has 287 career receptions.

[5-1/0-0]: Served as the backup to both Willie Parker and Jerome Bettis for most of the season... played in five games and earned one start (Week 10 vs. Cleveland)...was inactive for the first two games while recovering from knee surgery during training camp...9/25 vs. New England: Saw action in a reserve role...did not carry or have a reception...10/10 at San Diego: Was inactive...11/6 at Green Bay: Saw his first action in four weeks and got the bulk of the carries after Willie Parker injured his ankle...finished with 76 yards on 15 carries (5.1 avg.) with a long of 17...added

two catches for nine yards and a long of nine...scored a three-yard touchdown to give the Steelers a 20-10 lead late in the fourth quarter...11/13 vs. Cleveland: Started his first game of the season, rushed 17 times for 64 yards (3.8 avg.) and a long of 11...also had two catches for 16 yards with a long of nine...11/20 at Baltimore: Was inactive...11/28 at Indianapolis: Played primarily as the Steelers' third-down back... finished with six yards on three carries... 12/4 vs. Cincinnati: Had three carries for two yards (0.7 avg.) and a long of eight...added two catches for nine yards and a long of five...was inactive for the final four regular-season games...AFC Wild Card Game 1/8 at Cincinnati: Was inactive...AFC Divisional Game 1/15 at Indianapolis: Was inactive...AFC Championship Game 1/22 at Denver: Was inactive... Super Bowl XL 2/5 vs. Seattle: Dressed but did not play.

[10-10/2-0]: Got off to a quick start, running for 707 yards in the first seven games...a hamstring injury limited him to three appearances in the final nine games...finished the season with 830 yards on 192 carries [4.3 avg.] and a touchdown...9/12 vs. Oakland: Was impressive in his Steelers' debut, rushing for 91 yards on 24 carries [3.8 avg.]...also had a recep-

STAFF

FOOTBALL

PITTSBURGH Steelers

DUCE STALEY

tion for three yards...9/12 at Baltimore: Totaled 57 yards on 16 carries for a 3.6 yards...9/26 at Miami: Recorded his first 100-yard game as a Steeler-the 14th of his career...finished with 101 yards on 22 carries for a 4.6-yard average,..had a long run of 38 yards...10/3 vs. Cincinnati: Became the first Steeler to rush for more than 100 yards in back-to-back games since 2002...finished with 123 yards on 25 carries, a 4.9-yard average, and a long of 16 yards... 10/10 vs. Cleveland: Recorded his third straight 100-yard rushing performance for the first time in his career, the first time by a Steelers halfback in two years...also scored his first TD as a Steeler on a 25-yard run...played on an extremely sore toe after having a toenail on his right big toe removed because of an infection...finished with 117 yards on 21 carries and a long of 25 yards... 10/17 at Dallas: Nearly recorded his fourth straight 100-yard game, only to have a holding call nullify a big gain that would have put him over 100 yards...finished with 93 yards on 18 carries [5.2 avg.], including a long of 24 yards...also had two receptions for 13 yards...10/31 vs. New England: Reached the 100-yard rushing mark for the fourth time this season-one short of his career high-gaining 125 yards on 25 carries...11/7 vs. Philadelphia: Was inactive due to a hamstring injury...12/5 at Jacksonville: Returned to the starting lineup and led the team with 51 yards on 17 carries, including a long of eight yards...12/12 vs. N.Y. Jets: Finished with 51 yards on 16 carries...also had two receptions for 30 yards, including a long 21-yard gain on a screen pass...12/18 at N.Y. Giants: Was inactive because of a hamstring injury...1/2 at Buffalo: Looked strong in his limited action...finished with 21 yards on eight carries...AFC Divisional Playoff Game 1/15 vs. N.Y. Jets: Seemingly regained his form prior to suffering his hamstring injury...finished with 54 yards on 11 carries, including 28 yards on the final game-winning field-goal drive in overtime...AFC Championship Game 1/23 vs. New England: Averaged just 2.6 yards (26 total) on 10 carries, including a long of six yards.

three-man running back attack in 2003....concluded the season with career highs in rushing average (4.8) and receiving average [10.6], and ranked first in the NFL in yards per touch (6.4)...9/14 vs. New England: Recorded the Eagles' first touchdown at Lincoln Financial Field on a one-yard run...10/12 at Dallas: Had a career long 52-yard TD reception...11/10 at Green Bay: Made key back-to-back 11-yard gains on a draw play

and a dump pass to put the Eagles in position to score the game-winning TD...11/16 vs. N.Y. Giants: Had a 38-yard catch and run down the sidelines that set up a TD reception one play later...11/30 at Carolina: Scored his third rushing TD of the season on a two-uard run...12/7 vs. Dallas: Posted his second receiving TD of the season on a shovel pass from McNabb...12/21 vs. San Francisco: Scored two rushing TDs and moved into sixth place on the Eagles' all-time rushing TD list... NFC Divisional Playoff Game 1/11 vs. Green Bay: Caught a seven-yard shovel pass for a TD from McNabb... NFC Championship Game 1/18 vs. Carolina: Recorded a career playoff high 79 rushing yards on 13 carries (6.1 avg.) ... set the franchise playoff record for career receptions [35] and finished second in rushing yards (384).

2002 (16-16/2-2): Voted by his teammates as the offensive MVP...recorded his third 1,000-yard rushing season (only Wilbert Montgomery and Ricky Watters also have three 1,000-yard seasons in club history)... became the second Eagles' back to top 1,000 rushing yards (1,029) and 500 receiving yards (541) in a single season (Wilbert Montgomery had 1,402 yards rushing and 521 yards receiving in 1981]...produced four 100-yard rushing games, giving him 13 in his career to move past Ricky Watters (12) and into third on the team's all-time list (the Eagles were 10-3 in those games)...compiled a career-high 1,570 total yards from scrimmage...attained personal bests in rushing TDs (5) and receiving TDs (3) ... ranked sixth in the NFC in rushing, second among NFC backs in receiving yards, first among NFL backs in yards per catch (10.6) and sixth in the NFL in yards-per-touch (4.9 - min. 320 attempts)... 9/29 vs. Houston: Was named Monday Night Football "Horse Trailer" player of the game for his efforts... tied a career-high with two TD runs... 10/20 vs. Tampa Bay: Rushed for 152 yards, the second-best total of his career on 24 carries [6.3 avg.]... 10/28 vs. N.Y. Giants: Ran for 126 yards on 24 carries (5.3 avg.) and moved into fourth place on the Eagles all-time rushing list... 11/17 vs. Arizona: Totaled 217 yards of total offense, which included carrying three Cardinals over the goal line on a four-yard TD catch...rushed for 135 yards on a career-high 31 carries (4.4 avg.) and caught three balls for 82 yards, including a season-high 45-yard catch-and-run...NFC Championship Game 1/19 vs. Tampa Bay: Had a 20-yard rushing TD on the Eagles opening drive...finished with 58 yards on 13 carries (4.5 avg.) and caught six passes for 26 yards.

[1/27/02 at St. Louis]

[1/27/02 vs. St. Louis]

[1/12/02 vs. Tampa Bay]

PITTSBURGH Steelers

DUCE STALEY

2001 [13-10/3-3]: Ranked fourth among the NFL's starting running backs in yards per touch [5.4]...led all NFL backs with a 9.9 yards-per-catch average...11/11 vs. Minnesota: Recorded 231 yards of total offense, the second highest total of his career...rushed for 146 yards on 17 carries (8.6 avg.), the third best performance of his career...gained 85 yards on six receptions [14.2 avg.]...12/22 at San Francisco: Recorded a career-high 103 yards receiving on nine receptions... became the first Eagles back to gain more than 100 yards receiving in a game since James Joseph [6-109] at SF [1/3/94].

[2000] [5-5]: 9/3 at Dallas: Earned NFC offensive Player of the Week and Miller Lite NFL POW honors after rushing for 201 yards, marking only the second time in team history and the first time in more than 50 years that an Eagle rushed for over 200 yards [Steve Van Buren collected 205 yards vs. Pittsburgh on 11/27/49]... totaled 262 total yards from scrimmage eclipsing his previous high by more than 100 yards [151 at Carolina 11/7/99].

(16:16]: Compiled 1,273 yards to become the third Eagles running back to register back-to-back 1,000 rushing yard seasons (Wilbert Montgomery 1978-79, and Ricky Watters 1995-97)...accounted for an NFL-best 40.9 percent of his team's total offense and accounted for five 100-yard rushing games...was selected as the first alternate for the NFC Pro Bowl squad behind Marshall Faulk (starter), Stephen Davis, and Emmitt Smith...was named to the All-Madden team...posted back-to-back 100-yard rushing games for the first time in his career versus Dallas (10/10, 110 yards) and at Chicago (10/17, 101 yards).

1998 [16-13]: Led the Eagles in rushing [1,065] yards), receptions (57), total yards from scrimmage (1,497) and TDs (six) while playing the majority of the year with a painful hernia...became the first Eagles' draft pick to top the 1,000-yard rushing mark since Wilbert Montgomery (1981) and the first Eagle to lead the team in both rushing and receptions since Herschel Walker (1993)...originally entered 1998 training camp as the number-two running back...9/6 vs. Seattle: An ankle injury to Charlie Garner gave Staley his first NFL start in the season-opener...9/13 at Atlanta: Scored his first TD on a one-yard dive...9/27 vs. Kansas City: Had a career-high three TDs [2 rushing/1 receiving)...12/27 vs. N.Y. Giants: Capped the year with the longest run of his career, a 64-yard TD scamper that put him over the 1,000-yard mark.

1998 (16-0): Played well as a kickoff returner in his rookie season, ranking fifth in the NFC with a 24.2-yard average...finished with 47 kick returns for 1,137 yards and a long of 57...also had 15 special teams tackles.

COLLEGE One of the NCAA's best all-around running backs in 1996...ranked 13th in the country with 1,116 rushing yards en route to earning first-team All-Southeastern Conference (SEC) honors...finished his two-year career ranked 13th on South Carolina's all-time rushing list with 1,852 yards and 17 TDs on 345 carries [5.4 avg.]...an extremely versatile back, he also hauled in 59 receptions for 489 yards [8.3 avg.] and two TDs and returned 26 kickoffs for 566 yards...transferred to South Carolina from Itawamba (MS) J.C...majored in sociology.

Is single and has a daughter, Shakia (8), and a son, Damani Zihir [5]...is a native of Columbia, S.C., where he currently resides in the offseason...it may have been tough for Staley to spell "chrysanthemum" but it wasn't difficult for the selection panel of the American Advertising Federation to choose that NFL/United Way spot as a winner of a 2001 ADDY Award for creative advertising...was an all-state selection at Airport H.S. in Columbia...underwent. a grueling yet innovative rehabilitation period prior to the 2001 season to become the first successful return from a Lis Franc injury...annually holds The Duce Staley Football Camp at West Chester (PA) University, which benefits several charities, including Columbia, SC, First Steps Program in South Carolina, the Variety Club and Direct Care for Kids...Launched Catch 22 Foundation to help single mothers...donated \$25,000 to South Carolina Governor Jim Hodges' First Steps early childhood education program in 1999 [Dec. 23] to help improve education in the state...Full name: Duce Staley.

Staleu's Single Game Highs

100-yard Games

Yards Receiving

Longest Reception

Receptions

Yards Rushing	201	[9/3/00 at Dallas]
Rushing Attempts	31	[11/17/02 vs. Arizona]
Longest Run	64t	[12/27/98 vs. N.Y. Giants]
TDs Rushing	2 [3t	imes, Last: 12/21/03 vs. San Francisco
100-yard Games	17 (L	ast: 10/31/04 vs. New England
Receptions	11 ([wice, Last: 9/9/01 vs. St. Louis]
Yards Receiving	103	[12/21/01 at San Francisco]
Longest Reception	52t	[10/12/03 at Dallas]
POSTSEASON		
Yards Rushing	79	[1/18/03 vs. Carolina]
Rushing Attempts	18 [1/	11/03 vs. Atlanta, 1/19/02 at Chicago
Longest Run	22	[1/11/04 vs. Green Bay]
TDs Rushing	1 (1/1	9/03 vs. Tampa Bay, 1/27/02 at St. Louis

R

58

23:

DUCE STALEY

Section 4	y's 2005 Gan	ic-ng-	Callie Ju	Marie						_	
		RU	ISHING					RECEIVING			
Date	Opponent	No	Yds	Avg	Lg	TD	Att	Yds	Avg	Lg	TD
9/11	TENNESSEE					ACTIVE					
9/18	at Houston				1 N	ACTIVE					
3/25	NEW ENGLAND	0	0	0.0	-	0	0	0	0,0	-	0
	at San Diego					ACTIVE					
	JACKSONVILLE					ACTIVE					
	at Cincinnati					ACTIVE					
	BALTIMORE			18.4		ACTIVE					
11/6	at Green Bay	15	76	5.1	17	1	5	9	4.5	9	0
	CLEVELAND	17	64	3.8	11	0	2	16	8.0	9	0
	at Baltimore	-		2.0		ACTIVE			0.0		
	at Indianapolis	3	6	2.0		0	0	0	0.0		0
	CINCINNATI	3	2	0.7	8	0	2	9	4.5	5	0
	CHICAGO					ACTIVE					
	at Minnesota					ACTIVE					
	at Cleveland					ACTIVE					
1/1	DETROIT	20	212	2.0		ACTIVE					- 0
	N TOTALS	38	148	3.9	17	1	6	34	5.7	9	0
	SEASON				-						
1/8	at Cincinnati					ACTIVE					
1/15	at Indianapolis					ACTIVE					
1/23	at Denver					ACTIVE					
2/5	SEATTLE				DI	D NOT PLAY					
POSTSE	ASON TOTALS	- 9					3				
Stale	ey's 2004 Gan	ne-bu-	Game Sta	atistics							-
			JSHING		_			RECEIVING			
Date	Opponent	No	Yds	Aven	Lg	TD	Att	Yds		10	TD
9/12	DAKLAND	24	91	Avg 3.8	16	0	1	3	Avg 3.0	Lg 3	0
	at Baltimore	16	57			0					0
9/19				3.6	16	0	0	9	9.0	9	
9/26	at Miami	22	101	4.5	38 16	0	0	0	0.0	-	0
	CLEVELAND	21	117	5.6	25t	1	0	0	0.0	-	0
	at Dallas	18	93	5.2	24	0	2		0.0	7	
	NEW ENGLAND	25	125	5.0	11	0		13	6.5	7	0
11/7	PHILADELPHIA	25	125	5.0		ACTIVE	0	0	0.0	_	0
	at Cleveland										
	at Cincinnati					ACTIVE					
	WASHINGTON					ACTIVE					
		17	F.4	20		O	in.		0.0		
12/5	at Jacksonville	17	51 51	3.0	10	0	0	0	0.0	24	0
	N.Y. JETS	16	51	3.2		ACTIVE	2	30	15.0	21	0
	at N.Y. Giants BALTIMORE					ACTIVE					
1/2	at Buffalo	8	21	2.6	5	0	0	n.	0.0		0
	N TOTALS	192	830	4.3	38	1	6	55	9.2	21	0
	SEASON	192	030	4.3	30	1	0	22	9.2	21	U
		44	F 4	4.0	0	0	n	0	0.0		- 0
1/15	N.Y. JETS	11	54	4.9	9	0	0	0	0.0	-	0
1/23	NEW ENGLAND	10	26	2.6	6	0	0	0	0.0	-	0
PUSISI	EASON TOTALS	21	80	3.8	9	0	0	0	0.0	_	0
Stal	ey's 2003 Gan	ne-by-	Game Sta	atistics							
		RI	JSHING					RECEIVING			
Date	Opponent	No	Yds	Avg	Lg	TD	Att	Yds	Avg	Lg	TD
9/8	TAMPA BAY	7	14	2.0	4	0	7	46	6.6	11	0
9/14	NEW ENGLAND	5	17	3.4	9	1	3	16	5.3	8	0
9/28	at Buffalo	2	4	2.0	2	0	3		5.3	7	0
10/5	WASHINGTON	9	42	4.7	16	0	0	0	0.0	0	0
	at Dallas	7	28	4.0	16	0	3	66	22.0	52t	1
	at N.Y. Giants	1	5	5.0	5	D	1	4	4.0	4	0
	N.Y. JETS	9	47	5.2	18	0	0	0	0.0	0	0
11/2	at Atlanta	3	14	4.7	9	1	4	38	95	17	0
					12	0	2				0
	at Green Bay	10	53	5.3	1.0	U.		45	22.5	34	
	at Crear Day										





DUCE STALEY

Stale	y's 2003 Gam	e-by-	Game St	atistics	(Contin	ued)					
		R	USHING				1	RECEIVIN	5		
Date	Opponent	No	Yds	Avg	Lg	TD	Att	Yds	Avg	Lg	TE
11/23	NEW ORLEANS	8	77	9.6	16	0	2	26	13.0	13	0
57.57	at Carolina	8	24	3.0	6	1	1	8	8.0	8	0
	DALLAS	2	8	4.0	4	0	3	22	7.3	17	1
	at Miami	6	58	9.7	22	0	0	0	0	0	0
	SAN FRANCISCO	11	53	4.8	19	2	1	1	1.0	1	0
	at Washington	96	463	1.4	5 22	0	5	56	11.2	24	0
	TOTALS	30	463	4.8	22	5	36	382	10.6	52t	2
	GREEN BAY	5	45	9.0	22	0	3	26	8.7	15	1
	CAROLINA	13	79	6.1	18	0	4	33	8.3	19	0
	ASON TOTALS	18	124	6.9	22	0	7	59	8.4	19	1
			-	-				33	0.4	20	
Stale	y's 2002 Gam	ie-by-	Game St	atistics	11						
		R	USHING					RECEIVING	3		
Date	Opponent	No	Yds	Avg	Lg	TD	Att	Yds	Avg	Lg	TD
	at Tennessee	7	18	2.6	6	0	5	47	9.4	16	1
	at Washington	15	55	3.7	9	0	7	57	8.1	22	0
	DALLAS	11	41	3.7	8	0	3	24	8.0	9	0
	HOUSTON	12	33	2.8	16	2	3	39	13.0	15	0
	at Jacksonville	13	82	6.3	14	0	6	35	5.8	15	0
	TAMPA BAY	24	152	6.3	57	0	2	12	6.0	6	0
	N.Y. GIANTS	24	126 39	5.3	23	0	2	37	18.5	29	0
	at Chicago INDIANAPOLIS	6	15	2.5	11	0	2	19 39	9.5 9.8	15	0
	ARIZONA	31	135	4.4	13	0	3	82	27.3	45	1
	at San Francisco	16	55	3.4	11	0	2	12	6.0	7	0
	ST. LOUIS	14	32	2.3	11	0	3	22	7.3	8	0
	at Seattle	21	100	4.8	21t	1	1	6	6.0	6	0
	WASHINGTON	20	62	3.1	30	1	2	44	22.0	38t	1
12/21	at Dallas	19	56	2.9	7	1	3	27	9.0	16	0
12/28	at N.Y. Giants	17	28	1.6	9	0	3	39	13.0	35	0
SEASON	TOTALS	269	1,029	3.8	57	5	51	541	10.6	45	3
POSTS	EASON										
1/11	ATLANTA	18	63	3.5	9	0	5	39	7.8	19	0
	TAMPA BAY	13	58	4.5	20t	1	6	26	4.3	12	
POSTSE	ASON TOTALS	31	121	3.9	20t	1	11	65	5.9	19	0
Stale	y's 2001 Gam	e-by-	Game St	atistics							
		D	USHING					RECEIVIN	2		
Date	Opponent	No	Yds	Avg	Lg	TD	Att	Yds	Avg	Lg	TD
	ST. LOUIS	9	9	1.0	7	0	11	81	7.4	15	0
	at Seattle	3	12	4.0	10	0	1	2	2.0	2	0
9/30	DALLAS				IN	ACTIVE					
10/7	ARIZONA				IN	ACTIVE					
	at N.Y. Giants	3	55	7.3	16	0	4	23	5.8	9	0
	OAKLAND	3	19	6.3	17	1	2	35	17.5	29	0
	at Arizona	12	49	4.1	18	0	0	0	0.0	0	0
	MINNESOTA	17	146	8.6	44t	1	6	85	14.2	20	0
	at Dallas	26	102	3.9	18	0	4 7	31	7.8	14	0
	WASHINGTON at Kansas City	15 25	80	3.3	17	0	4	40 66	5.7 16.5	8 46t	1
	SAN DIEGO	15	21	1.4	6	0	5	88	17.6	37	1
	at Washington	15	36	2.4	7	0	8	73	9.1	22	0
	at San Francisco	15	35	2.3	10	0	9	103	11.4	46	0
	N.Y. GIANTS	8	23	2.9	8	0	2	-1	-0.5	3	0
1/6	at Tampa Bay						INACTIVE				
SEASON	TOTALS	166	604	3.6	44t	2	63	626	9.9	46t	2
	EASON										
	TAMPA BAY	15	34	2.3	10	0	2	27	13.5	23t	1
	at Chicago	18	66	3.7	13	0	7	54	7.7	14	1
1/27	at St. Louis	11	39 139	3.5	20	1 1	8 17	139	7.3	10	0
POSTSE									8.2	23t	

STEELERS MISTORY

PITTSBURGH Steelers

DUCE STALEY

Stale	y's 2000 Gan	ne-by-	Game St	atistics							
	77.7	R	USHING				B	ECEIVING			
Date	Opponent	No	Yds	Avg	Lg	TD	Att	Yds	Avg	Lg	T
	at Dallas	26	201	7.7	60	1	4	61	15.3	26	
	N.Y. GIANTS	7	11	1.6	4	0	7	58	8.3	14	
	at Green Bay	17	60	3.5	16	0	8	62	7.8	20	
	at New Orleans	18	44	2.4	12	0	3	16	5.3	9	
	ATLANTA	11	28	2.5	6	0	3	4	1.3	5	
	WASHINGTON		20	6.9		ACTIVE	3		4.5	3	
	at Arizona					SERVE/INJURED					
	CHICAGO					SERVE/INJURED					
	at N.Y. Giants					SERVE/INJURED					
	DALLAS					SERVE/INJURED					
	at Pittsburgh					SERVE/INJURED					
	ARIZONA					SERVE/INJURED					
	at Washington					SERVE/INJURED					
						SERVE/INJURED					
	TENNESSEE					SERVE/INJURED					
	at Cleveland										
	CINCINNATI		2.1	4.1		SERVE/INJURED				-	
EASUN	TOTALS	79	344	4.4	60	1	25	201	8.0	26	
Stale	y's 1999 Gan	ne-by-	Game St	atistics							
		р	USHING				E	ECEIVING			
Date	Opponent	No	Yds	Avg	Lg	TD	Att	Yds	Avg	Lg	В
	ARIZONA	21	111	5.3	24t	1	3	19	6.3	8	
	TAMPA BAY		42	3.2	12	0	2	22	11.0	13	
	at Buffalo	13	6	0.6	3	0	4	19	4.8	7	
					9	0		0		0	
10/3	at N.Y. Giants	21	62	3.0 5.0	19	0	0		0.0 4.8	9	
	DALLAS	22	110					19			
	at Chicago	53	101	4.4	26	0	4	37	9.3	16	
	at Miami	19	73	3.8	9	0	2	1	0.5	6	
	N.Y. GIANTS	56	97	3.7	21t	1	3	32	10.7	16	
	at Carolina	17	140	8.2	29	1	2	11	5.5	13	
	WASHINGTON	28	122	4.4	20t	1	1	11	11.0	11	
	INDIANAPOLIS	16	78	4.9	14	0	2	17	8.5	10	
	at Washington	19	44	2.3	9	0	4	39	9.8	16	
	at Arizona	25	72	2.9	11	0	5	42	8.4	19	
12/12	at Dallas	18	78	4.3	15	0	3	11	3.7	6	
12/19	NEW ENGLAND	29	93	3.2	15	0	0	0	0.0	0	
1/2	ST. LOUIS	18	44	2.4	11	0	2	14	7.0	11	
SEASON	TOTALS	325	1,273	3.9	29	4	41	294	7.2	19	
Stale	y's 1998 Gar	ne-hu-	Game St	atistics						-	-
Jean	g 3 1330 Gal	_	APPENDING SEA	atistics	-					-	_
	102770		USHING					RECEIVING			
Date	Opponent	No	Yds	Avg	Lg	TD	Att	Yds	Avg	Lg	
9/6	SEATTLE	20	95	4.8	26	0	1	6	6.0	6	
9/13	at Atlanta	18	43	2.4	6	1	9	73	8.1	33	
9/20	at Arizona	17	67	3.9	18	0	5	24	4.8	12	
9/27	KANSAS CITY	16	73	4.6	14	5	2	53	11.5	171	
10/4	at Denver	6	-4	-0.7	5	0	2	6	3.0	5	
	WASHINGTON	12	47	3.9	9	0	1	4	4.0	4	
10/18	at San Diego	14	41	2.9	12	0	3	35	11.7	20	
11/2	DALLAS	5	56	11.2	46	0	2	26	13.0	22	
11/8	DETROIT	17	89	5.2	14	0	7	32	4.6	14	
	at Washington	12	42	3.5	19	0	1	4	4.0	4	
	at N.Y. Giants	14	52	3.7	9	0	4	49	12.3	16	
	at Green Bay	15	60	4.0	15	0	5	61	12.2	29	
	ST. LOUIS	28	99	3.5	24	0	5	23	4.6	14	
	ARIZONA	30	141	4.7	301	1	2	10	5.0	5	
	at Dallas	18	67	3.7	15	0	7	53	7.6	23	
	N.Y. GIANTS	16	97	6.1	64t	1	1	3	3.0	3	
	TOTALS	258	1,065	4.1	64t	5	57	432	7.6	33	



RECEIVING



DUCE STALEY

		RU	SHING				F	ECEIVIN	3		
Date	Opponent	No	Yds	Avg	Lg	TD	Att	Yds	Avg	Lg	TO
B/31	at N.Y. Giants	0	0	0.0	0	0	0	0	0.0	0	0
3/7	GREEN BAY	0	0	0.0	0	0	0	0	0.0	0	0
9/15	at Dallas	0	0	0.0	0	0	0	0	0.0	0	0
9/28	at Minnesota	0	0	0.0	0	0	0	0	0.0	0	- 0
10/5	WASHINGTON	0	0	0.0	0	0	0	0	0.0	0	(
10/12	at Jacksonville	1	-1	-1.0	-1	0	0	0	0.0	0	0
10/19	ARIZONA	0	0	0.0	0	0	0	0	0.0	0	0
10/26	DALLAS	0	0	0.0	0	0	0	0	0.0	0	
11/2	at Arizona	0	0	0.0	0	0	0	0	0.0	0	.0
11/10	SAN FRANCISCO	0	0	0.0	0	0	0	0	0.0	0	.0
11/16	at Baltimore	0	0	0.0	0	0	0	0	0.0	0	0
11/23	PITTSBURGH	0	0	0.0	0	0	0	0	0.0	0	0
11/30	CINCINNATI	0	0	0.0	0	0	0	0	0.0	0	0
12/7	N.Y. GIANTS	0	0	0.0	0	0	0	0	0.0	0	- 0
12/14	at Atlanta	0	0	0.0	0	0	0	0	0.0	0	.0
12/21	at Washington	6	30	5.0	12	0	2	22	11.0	22	0
SEASO	N TOTALS	7	29	4.1	12	0	2	22	11.0	22	0

RUSHING

Y	ear	Team	GP	GS	Att	Yds	Avg	Lg	TD	No	Yds	Avg	Lg	TD
1	997	Philadelphia	16	0	7	29	4.1	12	0	2	22	11.0	22	0
1	998	Philadelphia	16	13	258	1,065	4.1	64t	5	-57	432	7.6	33	1
1	999	Philadelphia	16	16	325	1,273	3.9	29	4	41	294	7.2	19	2
2	2000	Philadelphia	5	5	79	344	4.4	60	1	25	201	8.0	26	0
2	2001	Philadelphia	13	10	166	604	3.6	441	2	63	626	9.9	46t	2
2	2002	Philadelphia	16	16	269	1,029	3.8	57	5	51	541	10.6	45	3
2	2003	Philadelphia	16	4	96	463	4.8	22	5	36	382	10.6	52t	2
2	2004	Pittsburgh	10	10	192	830	4.3	38	1	6	55	9.2	21	0
2	2005	Pittsburgh	5	1	38	148	3.9	17	1	6	34	5.7	9	0
١	IFL To	tals	113	75	1,430	5,785	4.0	64t	24	287	2,587	9.0	52t	10
S	teele	rs Totals	15	11	230	978	4.3	38	2	12	89	7.4	21	0
			1	KICK	OFFR	ETURN				1	PUNT RETU	RN		
Y	ear	Team		No	Y	ds	Avg	Lg	TD	No	Yds	Avg	Lg	TD
1	997	Philadelphia		47	1,13	39	24.2	57	0	0	0	0.0	=	0
1	998	Philadelphia		1		19	19.0	19	0	0	0	0.0	-	0
1	999	Philadelphia		0		0	0.0	-	0	0	0	0.0	-	0
2	2000	Philadelphia		0		0	0.0	-	0	0	0	0.0	(-)	0
2	2001	Philadelphia		0		0	0.0	-	0	0	0	0.0	(-)	0
. 2	2002	Philadelphia		0		0	0.0	-	0	0	0	0.0	-	0
2	2003	Philadelphia		0		0	0.0	-	0	0	0	0.0	1-1	0
2	2004	Pittsburgh		0		0	0.0	-	0	0	0	0.0	-	0
2	2005	Pittsburgh		0		0	0.0	-	0	0	0	0.0	1-1	0
١	IFL To	tals		48	1,15	58	24.1	57	0	0	0	0.0		0

Additional statistics: Special Teams tackles [15]; 15 in 1997. Fumbles-Lost [22-11]; [0-0] in 1997, (2-0) in 1998, [5-4] in 1999, [3-2] in 2000, [3-1] in 2001, [3-0] in 2002, [2-2] in 2003, [3-2] in 2004, [1-0] in 2005.

	TE		
05			

			R	USHIN	IG				F	RECEIVING	3		
Year	Team	GP	GS	Att	Yds	Avg	Lg	TD	No	Yds	Avg	Lg	TD
2000	Philadelphia						RE	SERVE/INJURED					
2001	Philadelphia	3	3	44	139	3.2	20	1	17	139	8.2	23t	2
2002	Philadelphia	2	5	31	121	3.9	20t	1	11	65	5.9	19	0
2003	Philadelphia	2	2	18	124	6.8	22	0	7	59	8.4	23t	1
2004	Pittsburgh	2	0	21	80	3.8	9	0	0	0	0.0	_	0
2005	Pittsburgh	0	0	0	0	0.0	-	0	0	0	0.0	-	0
NFL To	tals	9	7	114	464	4.1	22	2	35	263	7.5	23t	3
Steele	rs Totals	2	0	21	80	3.8	9	0	0	0	0.0	-	0

DOTBALL STAFF

8

ECO





Max **Starks**

OFFENSIVE TACKLE

HEIGHT 6-8 • WEIGHT 337 • COLLEGE Florida • BIRTHDATE January 10, 1982
BIRTHPLACE Orlando, Fla. • HOW ACQUIRED 03-'04 (#75) • NFL EXPERIENCE 3rd Year

PRO (26-16/6-4): Is a mammoth offensive lineman who has great potential...was one of four 2004 draft picks to make the final 2004 roster...is the son of former Cincinnati Bengals defensive end Ross Browner...was one of three NFL players to embark on the USO Tour during the spring of 2006.

2005 [16-16/4-4]: Entered season as starter for the first time...started every game at right tackle... helped the Steelers rank third in the AFC and fifth in the NFL in rushing yards per game [138,9 avg.]...guided the way for first-year starter Willie Parker to eclipse the 1,000-yard rushing mark for the first time in his career...9/11 vs. Tennessee: Started at right tackle... helped Parker set a team record with 161 rushing yards in a season-opener...9/18 at Houston: Started at right tackle...helped team rush for 135 yards, including 111 by Parker...9/25 vs. New England: Started his third straight game at right tackle...10/10 at San Diego: Started at right tackle...helped team control possession for 33:23...10/16 vs. Jacksonville: Started his fifth straight game at right tackle...10/23 at Cincinnati: Started at right tackle and helped the offense compile 221 rushing yards and possess the ball for 35:29...10/31 vs. Baltimore: Started at right tackle...11/6 at Green Bay: Started at right tackle and helped team compile 154 rushing yards...11/13 vs. Cleveland: Started at RT...helped the team rush for 159 yards on 41 carries (3.9 avg.) and three touchdowns...also helped the offense possess the ball for 36:23...11/20 at Baltimore: Started at right tackle for the 10th time this season...11/28 at Indianapolis: Started at right tackle...12/4 vs. Cincinnati: Started for the 12th straight game at right tackle...12/11 vs. Chicago: Started at RT and helped team gain 190 yards rushing on 46 carries (4.1 avg.) and score two touchdowns...12/18 at Minnesota: Started at RT and helped the team compile 142 rushing yards and possess the ball for 36:48. 12/24 at Cleveland: Started at RT and helped the team rush for 209 yards on 35 carries (6.0 avg.)...1/1 vs. Detroit: Started at RT and helped team rush for four TDs and 199 yards on 44 attempts (4.5 avg.)...AFC Wild Card Game 1/8 at Cincinnati: Started at RT and helped team gain 346 total yards on offense...AFC Divisional Game 1/15 at Indianapolis: Started at RT and helped team gain 112 rushing yards and 295 total...AFC Championship Game 1/22 at Denver: Started at RT and helped team gain 358 total yards on offense...Super Bowl XL 2/5 vs. Seattle: Started at RT and helped team rush 33 times for 181 yards (5.5 avg.) and two touchdowns... threw a key block on the longest run from scrimmage in Super Bowl history [75-yard TD run].

2004 [10-0/2-0]: Was inactive for first six games... saw action as a reserve in final 10 regular-season games and both postseason contests...10/31 vs. New England: Made his first appearance as a pro.

Competed as a left offensive atackle and right guard as a senior after playing left tackle as a junior and right tackle during his sophomore campaign...was elected a University of Florida Student Senator during his freshman year. 2003: All-American third-team and All-Southeastern Conference first-team selection by The NFL Draft Report...added All-SEC first-team honors from the league's coaches...shared the team's Offensive Captain Award with tight end Ben Troupe...received the Bob Bryan Student-Athlete Award, 2002: All-SEC honorable mention...started every game at left tackle, 2001: Named the team's Most Improved Offensive Lineman...started every game at right offensive tackle. 2000; Was a backup at offensive tackle as a true freshman...played in seven games for 125 plays...majored in sociology.

PERSONAL Attended Lake Highland [Orthando, Fla.] Prep...was one of the state's top offensive linemen in 1999...named to Super Prep's, National Bluechips and Prep Star's All-American teams...was a USA Today honorable mention All-American...Super Prep ranked him among the state of Florida's top 20 players and top three offensive linemen...was a two-time All-Conference selection in basketball...was heavily involved in the community in college, including serving as a tutor and working with Kids Against Drugs, Alcohol and Tobacco...six relatives played in the National Football League, including his



MAX STARKS

father, Ross Browner, who was a first-round selection in the 1978 NFL Draft by Cincinnati...Browner was a two-time [1976, 1977] All-American defensive lineman at Notre Dame and won the Lombardi and Maxwell Awards...is the son of Ross Browner and Max and Elleanor Starks...Full name: Max W. Starks.





Ike Taylor

HEIGHT 6-1 • WEIGHT 191 • COLLEGE Louisiana-Lafayette • BIRTHDATE May 5, 1980
BIRTHPLACE New Orleans, La. • HOW ACQUIRED D4-'03 [#124] • NFL EXPERIENCE 4th Year

[45-17/6-4]: Is a talented, athletic cornerback...became a full-time starter in 2005...contributes on special teams and as a kick returner.

2005 [16-15/4-4]: Moved into the starting lineup and started 15 games and four playoff contests...finished with 96 tackles (72 solo), 25 passes defensed. one interception and two forced fumbles...also had an interception in the AFC Championship Game at Denver and in Super Bowl XL...9/11 vs. Tennessee: Started at cornerback...played 51 defensive snaps and led team with 10 tackles (eight solo)...recovered one fumble and defensed one pass...9/18 at Houston: Started at cornerback and logged 61 plays on defense...led all defensive backs with eight tackles (five solo) ... returned one kickoff for 19 yards...9/25 vs. New England: Did not start because the Patriots opened the game in a threetight end formation...played 69 defensive snaps and recorded career highs in solo tackles (10) and total tackles [12]...also had a pass defense and two solo special teams tackles... 10/10 at San Diego: Started for the third time in four games...recorded five solo tackles and defensed three passes in 61 snaps... 10/16 vs. Jacksonville: Logged 71 snaps and finished the game with five tackles (four solo) and two pass defenses...started at left corner for the fourth time this season and covered five-time Pro Bowler receiver Jimmy Smith after Deshea Townsend was injured...limited Smith to three catches for 32 yards...made a game-saving pass defense when he deflected a Byron Leftwich pass intended for Smith in the end zone with 31 seconds remaining in the game... 10/23 at Cincinnati: Started for the fifth time this season...covered Pro Bowl receiver Chad Johnson all game and held him out of the end zone ... logged 57 snaps and recorded four tackles (three solo]...also recorded a quarterback hurry/pressure and a solo special teams tackle...10/31 vs. Baltimore:

Finished with nine tackles (six solo) and his first interception of the season (second of career)...also had one fumble recovery...added one pass defense and also posted a special teams tackle...logged 75 plays...11/6 at Green Bay: Logged 66 snaps and recorded eight tackles [four solo]...11/13 vs. Cleveland: Recorded four tackles (three solo) on 55 plays...also had one solo special teams tackle...11/20 at Baltimore: Tied for a team high with nine solo tackles while logging 81 plays...also had two passes defensed and two special teams tackles...11/28 at Indianapolis: Finished with four tackles (two solo) and two passes defensed... 12/4 vs. Cincinnati: Shadowed Pro Bowl receiver Chad Johnson and held him to just five catches for 54 yards and no touchdowns...logged 64 plays and recorded three solo tackles and two passes defensed ... also had one solo special teams tackle...12/11 vs. Chicago: Logged 55 plays and recorded five tackles (two solo) and two passes defensed...alertly returned one punt (off a fake field goal try) for 19 yards...12/18 at Minnesota: Recorded a game high five passes defensed and recorded three tackles (two solo)... logged 52 plays...prevented a Minnesota touchdown by knocking down a pass to Koren Robinson in the end zone...12/24 at Cleveland: Logged 51 plays and registered three tackles (two solo) and three passes defensed... 1/1 vs. Detroit: Recorded four solo tackles and his team-leading 25th pass defense...logged 59 defensive snaps...also had one special teams tackle... AFC Wild Card Game 1/8 at Cincinnati: Recorded three solo tackles and tied for the team lead with two passes defensed...replaced Quincy Morgan (injured right ankle) on kickoff returns and returned one kick for 36 yards...36-yard return was a career long in the postseason...AFC Divisional Game 1/15 at Indianapolis: Recorded nine tackles (seven solo) and held Pro Bowl receiver Marvin Harrison to three catches for 52

IKE TAYLOR

yards...returned two kickoffs for 33 yards with a long of 18...also had two special teams solo tackles...AFC Championship Game 1/22 at Denver: Recorded one solo tackle...registered his first career postseason interception at the end of the second quarter to set up a TD...returned interception one yard...returned two kickoffs for 42 yards...had a long return of 22 yards...Super Bowl XL 2/5 vs. Seattle: Recorded team highs in tackles [7] and solo tackles [6] and added two passes defensed...snuffed out a Seahawks' drive with an interception at the Steelers five-yard line with the team leading 14-10...returned the interception 24 yards to set up a Steelers scoring drive.

2004 [13-1/2-0]: Recorded 11 tackles (six solo). one interception and defensed four passes...9/26 at Miami: Dressed for the first time... 10/3 vs. Cincinnati: Was credited with one special teams assist...10/17 at Dallas: Returned two kickoffs for 28 yards, a 14-yard average, when Ricardo Colclough left the game due to dehydration...logged 17 defensive plays... 10/31 vs. New England: Recorded his first career interception...also was credited with one tackle and two special teams tackles (one solo)... logged 18 defensive plays... 11/7 vs. Philadelphia: Was credited with one solo tackle...played seven defensive snaps...11/14 at Cleveland: Registered two solo tackles,...also was credited with a pass defense... played 13 defensive snaps...11/21 at Cincinnati: Recorded one special teams assist...played nine defensive snaps...11/28 vs. Washington: Returned one kickoff for 21 yards...finished with one assist and two special teams tackles [one solo]...played six defensive snaps...12/5 at Jacksonville: Finished with one assist and two passes defensed ... returned one kickoff for 19 yards...was credited with one solo special teams tackle...played nine defensive snaps...12/12 vs. N.Y. Jets: Had one kickoff return for 12 yards...12/18 at N.Y. Giants: Returned three kickoffs for 60 yards and a long of 22...played five defensive snaps... 12/26 vs. Baltimore: Returned one kickoff for 10 yards, played 14 defensive snaps., 1/2 at Buffalo: Led the team with five total tackles (three solo)...made several key plays on special teams, including recovering the Bills' on-side kick near the end of the game...forced a fumble on the Bills' first punt return that led to the Steelers' first score...finished with two special teams assists....was credited with one pass defense ... returned two kickoffs for 34 yards...AFC Divisional Playoff Game 1/15 vs. N.Y. Jets: Returned three kickoffs for 58 yards, including one of 30 and one of 28 yards...also was credited with one solo special teams tackle... AFC Championship Game 1/23 vs. New England: Registered one solo special teams tackle...also returned three kickoffs for 29 yards, including a long of 17-

2009 [16-1]: Led the team with 831 yards on 37 kickoff returns for a 22.5-yard average...finished with 18 solo tackles and 18 special teams tackles [11 solo]...9/7 vs. Baltimore: Played 12 defensive snaps in his pro debut and was credited with one pass defense,..also had one special teams tackle...returned two kickoffs for 29 yards. 9/14 at Kansas City: Had a solid day on special teams...led the team in special teams tackles (two solo)...returned two kickoffs for 43 yards...9/21 at Cincinnati: Nearly broke the opening kickoff for a TD, returning it 40 yards...9/28 vs. Tennessee: Returned two kickoffs for 28 yards... led the team with three special teams tackles (two solo]...10/5 Cleveland: Nearly broke two kickoff returns for touchdowns-one for a career-long 53 yards and another for 38 yards...averaged 31 yards on four returns...also downed a Josh Miller punt at the one-yard line... 10/26 vs. St. Louis: Had another solid day as a kick returner, averaged 24.2 yards on six returns (145 yards total)...played one defensive snap...was credited with two special teams tackles [one solo]...11/9 vs. Arizona: Accumulated his most playing time from scrimmage season...returned three kickoffs for 56 yards [18.7 avg.], including a long of 20 yards...finished with one solo tackle...was credited with a solo special teams tackle...played 44 defensive snaps...11/23 at Cleveland: Made his first career start as the Steelers lined up in their dime defense...returned one kickoff for 23 yards,..accumulated his most playing time from scrimmage...finished with three tackles...also was credited with one pass defense and two special teams tackles (one solo)...logged 54 defensive plays...12/7 vs. Oakland: Recorded a season-high four solo tackles... 12/21 vs. San Diego: Registered three solo tackles and a pass defense.

COLLEGE Made the transition from offense to the defensive backfield as a senior...only played two seasons of collegiate football but managed to record 49 tackles (37 solo) with eight passes defensed and two forced fumbles...added 323 yards and three touchdowns on 70 carries (4.6 avg) and 125 yards on 18 receptions (6.9 avg) on offense and gained 490 yards on 27 kickoff returns (18.1 avg.). 2002: Was a Super Sleeper Team and All-Sun Belt Conference second-team selection by The NFL Draft Report as a senior...moved into the starting lineup at right cornerback...recorded 46 tackles (34 solo) with eight

IKE TAYLOR

pass defenses and two forced fumbles...did not allow an opponent to catch a pass in four games...returned nine kickoffs for 210 yards (23.3 avg.). 2001: Played in every game on special teams and saw action as a tailback in nine contests...joined the team as a walk-on, earning a scholarship prior to the 2001 season...had 70 carries for 323 yards (4.6 avg) and three touchdowns... caught 18 passes for 125 yards (6.9 avg) and returned 18 kickoffs for 280 yards (15.6 avg)...recorded three solo tackles. 2000: Did not play football. 1999: Did not play football...majored in psychology.

Taylor's 2005 Game-by-Game Statistics

PERSONAL Attended Abramson (La.) High...was an All-District 9-5A first-team selection as a junior and senior...played running back, defensive end, cornerback and placekicker during his three-year career...led the team to the state playoffs in each of his three seasons with the varsity... lettered three times as a guard and small forward on the basketball team...earned All-District 9-5A basketball honors as a senior, as the team compiled a 25-6 record in 1998...lives in New Orleans, Louisiana...Full name: Ivan Taylor.

Date	Opponent		Ť	AT	1	тот	YDS	Sack/INT	PD		FF	FR
9/11	TENNESSEE		8	2		10	0.0/0	0/0	1		0	1
9/18	at Houston		5	3		8	0.0/0	0/0	0		0	0
9/25	NEW ENGLAND	1	10	2		12	0.0/0	0/0	1		0	0
41.00	at San Diego		5	0		5	0.0/0	0/0	3		0	0
	JACKSONVILLE		4	1		5	0.0/0	0/0	2		0	0
10/23	at Cincinnati		3	î		4	0.0/0	0/0	0		0	0
10/31	BALTIMORE		6	3		9	0.0/0	1/0	1		0	1
11/6	at Green Bay		4	4		8	0.0/0	0/0	0		0	Ó
11/13	-		3	1		4	0.0/0	0/0	0		0	t
	at Baltimore		9	0		9	0.0/0	0/0	2		0	
11/28	at Indianapolis		5	2		4	0.0/0	0/0	2		0	ī
12/4	CINCINNATI		3	0		3	0.0/0	0/0	2		0	
	CHICAGO		2	3		5	0.0/0	0/0	2		0	C
	Section 12 and 15 and 1			1			0.0/0	0/0	5		0	0
12/18	at Minnesota at Cleveland		2	1		3	0.0/0	0/0	3		0	0
			4	0		4	0.0/0	0/0	1		0	0
1/1	DETROIT										-	2
	N TOTALS		72	24		96	0.0/0	1/0	25		0	6
	SEASON		-			•	0.0.0	n is				
1/8	at Cincinnati		3	0		3	0.0/0	0/0	2		0	0
1/15	at Indianapolis		7	2		9	0.0/0	0/0	0		0	0
1/22	at Denver		1	0		1	0.0/0	1/1	1		0	
2/5	SEATTLE		6	1		7	0.0/0	1/24	2		0	(
POSTS	EASON TOTALS		17	3		20	0.0/0	2/25	5		0	0
			F RETU						NT RETUR			
Year	Team	No	Yds	Avg	Lg	TD		No	Yds	Avg	Lg	TD
9/11	TENNESSEE	5	40	20.0	24	0		0	0	0.0	-	0
9/18	at Houston	1	19	19.0	19	0		0	0	0.0	-	0
9/25	NEW ENGLAND	0	0	0.0	-	0		0	0	0.0	-	.0
10/10	at San Diego	0	0	0.0	-	0		0	0	0.0	-	0
10/16	JACKSONVILLE	0	0	0.0	-	0		0	0	0.0	-	0
10/23	at Cincinnati	0	0	0.0	-	0		0	0	0.0	-	0
10/31	BALTIMORE	0	0	0.0	-	0		0	0	0.0	-	0
11/6	at Green Bay	0	0	0.0	-	0		0	0	0.0	-	.0
11/13	CLEVELAND	0	0	0.0	-	0		0	0	0.0	-	0
11/20	at Baltimore	0	0	0.0	-	D		0	0	0.0	-	0
11/28	at Indianapolis	0	0	0.0	-	0		0	0	0.0	-	0
12/4	CINCINNATI	0	0	0.0	200	0		1	19	19.0	19	0
12/11	CHICAGO	0	0	0.0	-	0		0	0	0.0	-	0
12/18	at Minnesota	0	0	0.0	-	0		0	0	0.0	-	0
12/24	at Cleveland	0	0	0.0	-	0		0	0	0.0	-	0
1/1	DETROIT	0	0	0.0	-	0		0	0	0.0	-	0
SEASO	N TOTALS	3	59	19.7	24	0		1	19	19.0	19	C
POST	SEASON											
1/8	at Cincinnati	1	36	36.0	36	0		0	0	0.0	-	0
	at Indianapolis	2	33	16.5	18	0		0	0	0.0	_	C
1/15		2	42	21.0	22	0		0	0	0.0	_	C
	at Denver							-	7.5			
1/15 1/22 2/5	at Denver SEATTLE	0	0	0.0	-	0		0	.0	0.0	-	.0

FOOTBALL STAFF

STEELERS HISTORY

IKE TAYLOR

PITTSBURGH Steelers

Dati	Ossesses		T	47		OT	YDS	Cook /INT	PD		FF	FF
Date 9/12	Opponent DAKLAND		T	AT	1		INACTIVE	Sack/INT	PU		FF	-
9/19	at Baltimore						INACTIVE					
9/26	at Miami		0	0		0	0.0/0	0/0	0		0	(
10/3	CINCINNATI		0	0		0	0.0/0	0/0	0		D	1
	CLEVELAND		21				INACTIVE					-
	at Dallas		0	0		0	0.0/0	0/0	0		0	(
	NEW ENGLAND		0	1		1	0.0/0	1/0	0		0	1
11/7	PHILADELPHIA		1	0		1	0.0/0	0/0	0		0	1
	at Cleveland		2	0		2	0.0/0	0/0	1		0	1
11/21	at Cincinnati		0	0		0	0.0/0	0/0	0		0	- 0
	WASHINGTON		0	1		1	0.0/0	0/0	0		0	- 0
12/5	at Jacksonville		0	1		1	0.0/0	0/0	2		0	19
	N.Y. JETS		0	0		0	0.0/0	0/0	0		0	- 6
	at N.Y. Giants		0	0		0	0.0/0	0/0	0		0	19
	BALTIMORE		0	0		0	0.0/0	0/0	0		0	1
1/2	at Buffalo		3	2		5	0.0/0	0/0	1		0	
	NTOTALS		6	5		11	0.0/0	1/0	4		0	
	SEASON							2.5				
1/15	N.Y. JETS		0	0		0	0.0/0	0/0	0		0	
1/23	NEW ENGLAND		0	0		0	0.0/0	0/0	0		0	
	ASON TOTALS		0	0		0	0.0/0	0/0	0		0	
03131		KICKO	FF RETU				0.070		NT RETUR			
Year	Team	No	Yds	Avg	Lg	TD		No	Yds	Avg	Lg	TI
9/12	DAKLAND	140	ius	MAR		ACTIVE		140	ius	WAR	rg	
9/19	at Baltimore					ACTIVE						
9/26	at Miami	0	0	0.0	1.11	0		0	0	0.0		
10/3	CINCINNATI	0	0	0.0		0		0	0	0.0	_	
	CLEVELAND	U	U	0.0	110	ACTIVE		0	0	0.0		
	at Dallas	2	28	14.0	18	0		0	0	0.0		
	NEW ENGLAND	0	0	0.0	10	0		0	0	0.0		
11/7	PHILADELPHIA	0	0	0.0		0		0	0	0.0		
	at Cleveland	0	0	0.0		0		0	0	0.0		
	at Cincinnati	0	0	0.0		0		0	0	0.0		
	WASHINGTON	1	21	21.0	21	0		0	0	0.0		
12/5	at Jacksonville	1	19	19.0	19	0		0	0	0.0	-	
	N.Y. JETS	1	12	12.0	12	0		0	0	0.0		
	at N.Y. Giants	3	60	20.0	22	0		0	0	0.0	_	
	BALTIMORE	1	10	10.0	10	0			0	0.0		
1/2		2	34		18	0		0				1
	at Buffalo N TOTALS	11	184	17.0	22	0		0	0	0.0		
		11	104	10.7	22	U		U	U	0.0		M
	SEASON		w.o.	10.0	20				-	0.0		
1/15	N.Y. JETS	3	58	19.3	30	0		0	0	0,0		- 1
1/23	NEW ENGLAND	3	29	9.7	17	0		0	0	0,0		
	EASON TOTALS	6	87	14.5	30	0		0	0	0.0	_	
Tayl	or's 2003 Gam	e-by-C	Game St	atistics								
Date	Opponent		T	AT	Ť	OT	YDS	Sack/INT	PD		FF	F
9/7	BALTIMORE		0	0	,	0	0.0/0	0/0	1		0	
9/14	at Kansas City		0	0		0	0.0/0	0/0	0		0	
9/21			0	0		0	0.0/0	0/0	0		0	
9/28	at Cincinnati TENNESSEE		0	0		0			0		0	
			0	0		0	0.0/0	0/0				
10/5	CLEVELAND		0	0			0.0/0	0/0	0		0	
10/12	at Denver		-	_		0	0.0/0	0/0	0		0	
	ST. LOUIS		0	0		0	0.0/0	0/0	0		0	
11/2			0	0		0	0.0/0	0/0	.0		0	
11/9	ARIZONA		1	0		1	0.0/0	0/0	0		0	
	at San Francisco		2	0		2	0.0/0	0/0	0		0	
	at Cleveland		3	0		3	0.0/0	0/0	1		0	
	CINCINNATI		2	0		2	0.0/0	0/0	0		0	
	OAKLAND		4	0		4	0.0/0	0/0	0		0	
	at N.Y. Jets		2	0		5	0.0/0	0/0	0		0	
17/71	SAN DIEGO		3	0		3	0.0/0	0/0	1		0	



IKE TAYLOR

Date	Opponent		7	T	AT	T	OT	Y	os	Sack/INT	PD		FF	FF
	at Baltimore			1	0		1	0.0		0/0	0		0	1
	N TOTALS			18	0		18	0,0		0/0	3		0	10
		1	CICKO	F RETUR	N						TRETUE			
ear	Team		No	Yds	Avg	Lg	TD			No	Yds	Avg	Lg	TI
1/7	BALTIMORE		2	29	14.5	16	0			0	0	0.0	-	10
/14	at Kansas Ci	ty	2	43	21.5	27	0			0	0	0.0	=	()
/21	at Cincinnati		1	40	40.0	40	0			0	0	0.0	=	10
/28	TENNESSEE		2	28	14.0	17	0			0	0	0.0	-	- 0
0/5	CLEVELAND		4	124	31.0	53	0			0	0	0.0	100	
	at Denver		0	0	0.0	=	0			0	0	0.0	-	
	ST. LOUIS		6	145	24.2	42	0			0	0	0.0	100	
1/2	at Seattle		4	77	19.3	22	0			0	0	0.0	-	
1/9	ARIZONA		3	56	18.7	20	0			0	0	0.0	_	
	at San Franc	isco	3	71	23.7	36	0			0	0	0.0	_	1
	at Cleveland		1	23	23.0	23	0			0	0	0.0	_	11
	CINCINNATI		4	93	23.3	28	0			0	0	0.0	-	1
2/7	OAKLAND		1	23	23.0	23	0			0	0	0.0	_	1
	at N.Y. Jets		2	34	17.0	19	0			0	0	0.0		
	SAN DIEGO at Baltimore		0	0 45	0.0	23	0			0	0	0.0		
	N TOTALS		37	831	22.5	53	0			0	0	0.0	=	
	182875				22.3	33	0			0	0	0.0		
Tayl	or's Career	Stat	istics				_							
REGU	LAR SEASO	N												
ACKL														
ear	Team		GP		SS	Solo		Ast	Tot	SpT	Sac	ks	FF	F
	Pittsburgh		16		1	18		0	18			0.0	0	
004			13		1	6		5	11	8		0.0	0	
	Pittsburgh		16	1	15	72		24	96			0.0	0	
IFL To			45	. 19	17	96		29	125	34	(0.0	0	13
NTER	CEPTIONS													
ear	Team	No	Yds	Avg	LG	TD	PD							
2003	Pittsburgh	0	0	0	-	0	3							
004	Pittsburgh	1	0	0.0	0	0	4							
005	Pittsburgh	1	0	0.0	0	0	25							
NFL To		2	0	0.0	0	0	32							
dditio	nal Statistics					rn in 2004	1.							
		1	CICKOI	F RETUR	N					PUN	TRETUE	RN		
ear	Team		No	Yds	Avg	Lg	TD			No	Yds	Avg	Lg	TI
	Pittsburgh		37	831	22.5	53	0			0	0	0.0	-	1
2004	Pittsburgh		11	184	16.7	22	0			0	0	0.0	_	J.
	Pittsburgh		3	59	19.7	24	0			1	19	19.0	19	1
IFL To			51	1,074	21.1	53	0			1	19	19.0	19	1
	SEASON													
ACKL													72	-
ear	Team		GP	.(SS	Solo		Ast	Tot		Sac		FF	F
	Pittsburgh		2		0	6		5	11			0.0	0	1
2005			4		4	17		3	20			0.0	0	11
IFL To			6		4	23		8	31	3	(0.0	0	Į.
	CEPTIONS	0	100				0.0							
ear	Team	No	Yds	Avg	LG	TD	PD							
	Pittsburgh	0	0	0.0	24	0	0							
005 FL To		2	25	12.5	24	0	5							
LL 10	idis			FF RETUR		U	2			Ditte	TRETUE	PM .		
ear	Team		No	Yds		1-	TD			No	Yds		La	T
004			6	87	Avg 14.5	Lg 30	0			0	0	Avg 0.0	Lg	n
005	Pittsburgh		5	111	22.2	36	0			0	0	0.0	Ξ	
IFL To			11	198	18.0	36	0			0	0	0.0	=	

STAFF

FOOTBALL

HISTORY

ERS

TEEL!







Deshea **Townsend**

CORNERBACK

HEIGHT 5-10 • WEIGHT 190 • COLLEGE Alabama • BIRTHDATE September 8, 1975
BIRTHPLACE Batesville, Miss. • HOW ACQUIRED D4a-98 (#117) • NFL EXPERIENCE 9th Year

PRO [123-46/10-7]: Has developed into one of the team's top cornerbacks...provides veteran leadership in the secondary...entered the 2004 season as a starter for the first time in his career and has started 30 regular-season games the past two years...signed a four-year contract during the 2006 offseason...holds the longest tenure of any Steelers defender...has played in 123 games, making 46 starts.

2005 [16-15/4-4]: Finished with 55 tackles [43 solo), which was the second-highest total in his eightyear career...had 13 pass breakups to rank second behind only lke Taylor on the team...totaled three sacks... also posted a sack in the Super Bowl and finished the postseason with 17 tackles...9/11 vs. Tennessee: Started at cornerback and played 47 defensive snaps... made six tackles (four solo)...9/18 at Houston: Played 58 defensive snaps and recorded five tackles [three solo] and one sack ... 9/25 vs. New England: Started at cornerback and played 72 snaps...finished with two solo tackles... 10/10 at San Diego: Started and played 61 snaps...defensed two passes...10/16 vs. Jacksonville: Started at right corner before leaving the game with a hamstring injury...had two solo tackles in 24 snaps... 10/23 at Cincinnati: Saw limited play due to a hamstring injury...logged 25 snaps and recorded three tackles (two solo) and a pass defense... 10/31 vs. Baltimore: Totaled two tackles (one solo) and forced a fumble on the Ravens' Jamal Lewis deep in Baltimore's territory, which led to a field goal by K Jeff Reed...registered 75 plays...11/6 at Green Bay: Played 66 snaps and recorded five tackles (four solo) and a pass defense...11/13 vs. Cleveland: Logged 55 snaps and recorded four tackles (three solo) and two passes defensed...11/20 at Baltimore: Had his biggest game of the season...had his first interception of the season and returned it 26 yards...recovered a fumble and defensed two passes...finished with three tackles (two solo) on 81 snaps. 11/28 at Indianapolis: Posted his second sack of the season and finished with four tackles on 62 snaps...12/4 vs. Cincinnati: Recorded a season-high seven tackles (six solo) on 64 snaps...12/11 vs. Chicago: Logged 30 snaps and recorded two solo tackles and a game high three passes defensed in the first half...left the game late in the second guarter with a neck injury...12/18 at Minnesota: Started at RCB and recorded two solo tackles and two passes defensed...logged 50 defensive snaps...had a key interception in the end zone to prevent a Vikings' score at the end of the first half... 12/24 at Cleveland: Recorded three solo tackles, had one sack for a loss of 12 yards...logged 48 plays...1/1 vs. Detroit: Started at RCB and played 59 snaps...recorded five tackles (three solo)...AFC Wild Card Game 1/8 at Cincinnati: Recorded six tackles (five solo) and defensed two passes...AFC Divisional Game 1/15 at Indianapolis: Recorded two solo tackles...AFC Championship Game 1/22 at Denver: Started at RCB and recorded three tackles (two solo)...Super Bowl XL 2/5 vs. Seattle: Started at RCB and recorded six tackles (five solo]...also recorded his first career postseason sack of Seahawks' quarterback Matt Hasselbeck for a loss of five yards to end a late Seattle drive.

2004 (15-15/2-2): Recorded 59 tackles (47 solo), four sacks, four interceptions and 14 passes defensed... forced and recovered a fumble...his four interceptions were a career high while his 15 passes defensed led the team...9/12 vs. Oakland: Finished with four total tackles (two solo), recorded his first interception of the season and the ninth of his pro career...also was credited with one pass defense...played 64 defensive snaps...9/19 at Baltimore: Played all 64 defensive snaps...recorded his first sack of the season...finished with seven total tackles (five solo)...9/26 at Miami: Recorded his second interception of the season, the 10th of his career...finished with five total tackles (four solo) and his second sack of the season...also was credited with two passes defensed...played all 61 defensive snaps...10/3 vs. Cincinnati: Finished with five total tackles-all solo...also was credited with two passes defensed...logged 66 defensive plaus...10/10 vs. Cleveland: Led the team with three passes defensed...finished with three solo tackles...was credited with one quarterback hurry/pressure...played 58 defensive snaps... 10/17 at Dallas: Finished with six total tackles (four solo)...also registered his third sack

DESHEA TOWNSEND

of the season...played all 63 defensive snaps...10/31 vs. New England: Recorded his team leading third interception of the season and returned it 39 yards for his second career TD., finished with two total tackles (one solo)...also was credited with three passes defensed....played 54 defensive snaps...11/7 vs. Philadelphia: Finished with two solo tackles...logged 37 defensive plays...11/14 at Cleveland: Registered his fourth sack of the season., finished with four total tackles (three solo) and caused a fumble...also recovered a fumble (forced by James Farrior) 11/21 at Cincinnati: Finished with three solo tackles and one quarterback hurry/pressure...logged all 46 defensive plays...11/28 vs. Washington: Recorded his fourth interception of the season, matching a career high... finished with four total tackles (three solo)...also was credited with two passes defensed...12/5 at Jacksonville: Finished with seven total tackles (six solo)... played 65 defensive snaps...12/12 vs. N.Y. Jets: Registered two solo tackles and one pass defense...12/18 at N.Y. Giants: Finished with one solo tackle...played 45 defensive snaps...12/26 vs. Baltimore: Registered four total tackles (three solo)...suffered a broken hand late in the fourth quarter...logged 49 defensive snaps...1/2 at Buffalo: Missed his first game of the season because of a broken hand...AFC Divisional Plauoff Game 1/15 vs. N.Y. Jets: Returned to action despite his broken hand and made his second postseason start [2002]...finished with four total tackles (two solo)...AFC Championship Game 1/23 vs. New England: Finished with two solo tackles...also led the team with two passes defensed and a forced fumble.

2003 [16-8]: Ended the season as the team's starting right corner and performed superbly...moved to left corner when Chad Scott was placed on the reserved/injured list...started the final eight games (four at each corner)...finished the season with 42 total tackles [36 solo] and a team-high 12 passes defensed...established a new career mark with three interceptions, all in the last two games...also was credited with a sack, one forced fumble, a fumble recovery and five special teams tackles (two solo)...11/9 vs. Arizona: Earned his first start of the season-the ninth of his career...had his first sack of the season...registered his first forced fumble on a sack that was recovered by Kimo von Oelhoffen and led to a Steelers TD ... finished with five total tackles-all solo...also was credited with a quarterback hurry/pressure and one pass defense...12/14 at N.Y. Jets: Was credited with four total tackles (all solo)...played all 62 defensive snaps... led the team with three passes defensed...12/21 vs. San Diego: Produced the best day of his pro career...
led the team with nine total tackles (eight solo) and accounted for three turnovers—two interceptions and a fumble recovery...returned his second interception of the game 25 yards for his first career TD...played all 66 defensive snaps...12/28 at Baltimore: Collected his third interception in two games in season finale...finished with two solo tackles and two passes defensed... played all 63 defensive snaps.

2002 (16-3/2-1): Had another solid season for the Steelers...finished with 31 total tackles (26 solo)...also had three interceptions...collected the first postseason interception of his career...also registered 15 special teams tackles [11 solo] and had eight passes defensed...9/9 at New England: Had one solo tackle in season-opener...9/15 vs. Oakland: Played 46 defensive snaps...finished with three solo tackles and one pass defense...was credited with one special teams tackle...9/29 vs. Cleveland: Played 31 defensive snaps...finished with two solo tackles...also had one pass defense... 10/6 at New Orleans: Logged 19 defensive plays...finished with one solo tackle...also was credited with one pass defense... 10/13 at Cincinnati: Collected his first interception of the season... played 44 defensive snaps...finished with one defensive tackle and two solo special teams tackles...10/21 vs. Indianapolis: Finished with five solo tackles... also was credited with a quarterback hurry/pressure and one special teams assist... 10/27 at Baltimore: Collected his second interception of the season... finished with one tackle...also was credited with two quarterback hurries/pressures and two passes defensed...11/3 at Cleveland: Finished with two solo tackles...also was credited with a quarterback hurry/ pressure and one solo special teams tackle...11/10 vs. Atlanta: Registered three total tackles (one solo)... nailed Michael Vick for a 14-yard loss...logged 39 defensive plays...11/17 at Tennessee: Finished with one tackle...was credited with two quarterback hurries/pressures...11/24 vs. Cincinnati: Recorded two solo tackles...played 36 defensive snaps...12/1 at Jacksonville: Had one quarterback hurry/pressure... played 26 defensive snaps...12/23 at Tampa Bay: Had increased playing time due to the injury to Chad Scott...finished with three solo tackles...also was credited with one pass defense...12/29 vs. Baltimore: Earned his first start of the season and responded admirably...recorded a big interception in end zone during the first quarter to thwart a potential Baltimore scoring drive...finished with four total tackles (three solo) and one pass defense...AFC Wild Card Game 1/5 vs.

DESHEA TOWNSEND

Cleveland: Earned his first start in the postseason, finished with seven total tackles (six solo)...also was credited with two passes defensed...AFC Divisional Playoff Game 1/11 at Tennessee: Collected his first career postseason interception...finished with three solo tackles.

[16-1/2-0]: Had one of the best games of his pro career in the last game of the season when he collected the first two interceptions of his career, finished with 21 total tackles [19 solo]...also recorded two sacks and nine passes defensed .. 9/9 at Jacksonville: Started the fifth game of his NFL career for the injured Chad Scott in season opener...logged 53 defensive plays...finished with three solo tackles, one pass defense, and a quarterback hurry/pressure...10/14 at Kansas City: Logged 21 defensive plays...had one tackle...10/21 at Tampa Bay: Registered his first sack of the season...logged 35 defensive plays... finished with one solo tackle... 10/29 vs. Tennessee: Logged 21 plays...finished with one solo tackle... also was credited with one pass defense...11/4 vs. Baltimore: Played eight defensive snaps...was credited with two tackles, including his second sack of the season, which forced a fumble...11/11 at Cleveland: Logged 19 defensive plays...finished with one tackle... was credited with one quarterback hurry/pressure and one pass defense...11/18 vs. Jacksonville: Played 24 defensive snaps...was credited with one tackle, one quarterback hurry/pressure and two passes defensed... 1/6 vs. Cleveland: Collected the first two interceptions of his career...also registered four total tackles (three solo)...AFC Divisional Playoff Game 1/20 vs. Baltimore: Finished with one solo tackle... AFC Championship Game 1/27 vs. New England: Recorded one solo tackle...also was credited with one special teams tackle.

(16-0): Finished the season with 20 total tackles, including 18 solo stops...also recorded a then career high 3.5 sacks...was credited with nine pass defenses and 14 special teams tackles...9/3 vs. Baltimore: Logged 10 defensive plays...was credited with a special teams assist...10/1 at Jacksonville: Logged a season-high 51 defensive snaps...finished with three solo tackles...also was credited with his first career sack...10/8 at N.Y. Jets: Logged 25 defensive snaps...was credited with four solo tackles and two pass defenses...10/15 vs. Cincinnati: Had a particularly strong game on special teams... led the team with three special teams tackles [two solo]...logged 22 defensive plays...registered one tackle and one pass defense...11/26 at Cincinnati:

Logged 17 plays...was credited with a sack for seven yards...12/3 vs. Oakland: Played 24 defensive snaps...finished with one tackle...was credited with one quarterback hurry/pressure, one pass defense and two special teams tackles...12/24 vs. Washington: Played 18 defensive snaps...finished with one tackle...12/24 at San Diego: Logged 20 defensive plays...recorded 1.5 sacks.

[16-4]: Started four games for the Steelers. in place of the injured Chad Scott...finished the season with 31 total tackles, including 23 solo tackles...also had nine passes defensed and a forced fumble...was a solld special teams player, contributing nine special teams tackles...was a key component in the nickel and dime defenses...9/12 at Cleveland: Played mostly in passing situations and special teams in the seasonopener...was credited with one pass defense... 9/19 at Baltimore: Played in the Steelers nickel and dime defenses...tipped a pass that was intercepted by Dewayne Washington on the Ravens' initial drive of the game... finished with one total tackle, a pass defense and one special teams tackle...9/26 vs. Seattle: Played on 18 snaps...credited with one solo tackle...11/14 vs. Cleveland: Was forced into active duty when Scott suffered a right knee injury...suffered a concussion a few plays after Scott's injury that forced him from the game...finished with two solo tackles...11/21 at Tennessee: Made his first career start at left corner for the injured Scott...played on every defensive snap but one...finished with four total tackles (three solo) and one pass defense... 11/28 vs. Cincinnati: Started his second straight game...finished with six total tackles, including three solo tackles...12/2 at Jacksonville: Finished with seven total tackles, including five solo tackles...also downed a punt at the Jacksonville oneyard line...12/12 vs. Baltimore: Started his fourth straight game but was replaced by Scott after suffering a mild ankle sprain.

[12-0]: Played in 12 games as a rookie and recorded 12 tackles (10 solo) and four passes defensed. 9/6 at Baltimore: Looked good early in his rookie debut in the season-opener, but a sprained knee ligament forced him out of action for the game...10/18 vs. Baltimore: Returned to active duty for the first time since the season-opener...played 21 snaps, registering two tackles and a pass defense...nearly intercepted an Eric Zeier pass on the Ravens' final series of the game...11/1 vs. Tennessee: Registered two solo tackles, while seeing his most action of the season due to an ankle injury to Carnell Lake (33 plays)...11/9 vs. Green Bay: Played solidly in some key situations to

DESHEA TOWNSEND

help contain Green Bay's explosive passing attack... was credited with one pass defense...also had one tackle...11/15 at Tennessee: Registered one assist in his limited playing time...11/22 vs. Jacksonville: Was credited with one solo tackle and one special teams stop...12/6 vs. New England: Took 11 defensive snaps...12/20 vs. Cincinnati: Had two solo tackles...played on 19 defensive downs...12/26 at Jacksonville: Registered one solo tackle and a special teams and the state of the solo tackle and a special teams.



Started since his freshman year in college, 1997: Recorded 34 tackles and one sack during his senior season, 1996: Recorded 39 tackles, one sack, two interceptions and 14 passes defensed as a junior...named first-team All-Southeast Conference by the Associated Press and The Birmingham News...was voted second-team All-SEC in coaches' poll...returned six punts for 25 yards. 1995: Recorded 25 tackles and four interceptions as a sophomore...returned 13 punts for 75 yards...was a second-team All-SEC selection by the Associated Press... returned a blocked field goal 90 yards for a touchdown vs. Georgia. 1994: Started every game during his freshman year...had 31 solo tackles [39 total], one sack and one interception...returned 12 punts for 151 yards...majored in business management.

PERSONAL Played both offense and defense in high school...accounted for 1,800 yards of offense and 18 touchdowns as a senior quarterback while leading South Panola High School to the 5A state championship in 1992...is the son of Willie and Lena Townsend...Full name: Trevor Deshea Townsend.

Date	Opponent	T	AT	TOT	YDS	Sack/INT	PD	FF	FR
9/11	TENNESSEE	4	2	6	0.0/0	0/0	0	0	0
9/18	at Houston	3	2	5	1.0/13	0/0	0	0	0
9/25	NEW ENGLAND	2	0	2	0.0/0	0/0	0	0	0
10/10	at San Diego	0	0	0	0.0/0	0/0	2	0	0
10/16	JACKSONVILLE	2	0	2	0.0/0	0/0	0	0	0
10/23	at Cincinnati	.2	1	3	0.0/0	0/0	1	0	0
10/31	BALTIMORE	1	1	2	0.0/0	0/0	0	1	0
11/6	at Green Bay	4	1	5	0.0/0	0/0	1	0	0
11/13	CLEVELAND	3	1	4	0.0/0	0/0	2	0	0
11/20	at Baltimore	2	1	3	0.0/0	1/26	2	0	1
11/28	at Indianapolis	4	0	4	1.0/3	0/0	0	0	0
12/4	CINCINNATI	6	1	7	0.0/0	0/0	0	0	0
12/11	CHICAGO	2	0	2	0.0/0	0/0	3	0	0
12/18	at Minnesota	2	0	2	0.0/0	1/0	2	0	0
12/24	at Cleveland	3	0	3	1.0/12	0/0	0	0	0
1/1	DETROIT	3	2	5	0.0/0	0/0	0	0	0
SEASO	N TOTALS	43	12	55	3.0/28	2/26	13	1	1
POST	SEASON								
1/8	at Cincinnati	5	1	6	0.0/0	0/0	2	0	0
1/15	at Indianapolis	2	0	2	0.0/0	0/0	0	0	0
1/22	at Denver	2	1	3	0,0/0	0/0	0	0	0
2/5	SEATTLE	5	1	6	1.0/5	0/0	0	0	0
POSTS	EASON TOTALS	14	3	17	1.0/5	0/0	2	0	0
Tow	nsend's 2004 Ga	me-by-Gar	ne Statistic	s					
Date	Opponent	T	AT	TOT	YDS	Sack/INT	PD	FF	FR
9/12	DAKLAND	2	2	4	0.0/0	1/0	1	0	0
9/19	at Baltimore	5	2	7	1.0/8	0/0	0	0	0
9/26	at Miami	4	1	5	1.0/6	1/0	2	0	0
10/3	CINCINNATI	5	0	5	0.0/0	0/0	2	0	0
10/10	CLEVELAND	3	0	3	0.0/0	0/0	3	0	0
10/17	at Dallas	4	2	6	1.0/8	0/0	0	0	0
10/31	NEW ENGLAND	1	1	2	0.0/0	1/39t	3	0	0

FOOTBALL STAFF

DESHEA TOWNSEND

PITTSBURGH Steelers

	nsend's 2004 Gar	ne-by-Gan	ne Statistic	s (Continu	ied)				
Date	Opponent	T	AT	TOT	YDS	Sack/INT	PD	FF	FF
11/7	PHILADELPHIA	2	0	2	0.0/0	0/0	0	0	(
	at Cleveland	3	1	4	1.0/2	0/0	0	1	
	at Cincinnati	3	0	3	0.0/0	0/0	0	0	(
	WASHINGTON	3	1	4	0.0/0	1/15	2	0	- (
12/5	at Jacksonville	6	1	7	0.0/0	0/0	0	0	1
	N.Y. JETS	2	0	2	0.0/0	0/0	1	0	1
		1	0	1	0.0/0	0/0	0	0	
		3	1	4	0.0/0	0/0	0	0	1
1/2	at Buffalo	5	32	160	INACTIVE		2.0	4	
	N TOTALS	47	12	59	4.0/24	4/54	14	1	3
	SEASON								
/15	N.Y. JETS	2	2	4	0.0/0	0/0	0	0	(
/23	NEW ENGLAND	2	0	2	0.0/0	0/0	2	1	(
OSTS	EASON	4	2	6	0,0/0	0/0	2	1	(
Tow	nsend's 2003 Gar	ne-by-Gar	ne Statistic	S					
ate	Opponent	T	AT	TOT	YDS	Sack/INT	PD	FF	FF
1/7	BALTIMORE	1	0	1	0.0/0	0/0	1	0	(
9/14	at Kansas City	0	0	0	0.0/0	0/0	0	0	1
/21	at Cincinnati	2	0	5	0.0/0	0/0	0	0	1
1/28	TENNESSEE	0	2	2	0.0/0	0/0	0	0	
0/5	CLEVELAND	2	0	2	0.0/0	0/0	0	0	(
0/12	at Denver	0	0	0	0.0/0	0/0	0	0	(
10/26	ST. LOUIS	2	0	2	0.0/0	0/0	0	0	
1/2	at Seattle	1	0	1	0.0/0	0/0	0	0	
1/9	ARIZONA	5	0	5	1.0/8	0/0	1	1	-
	at San Francisco	3	0	3	0.0/0	0/0	0	0	
	at Cleveland	2	0	2	0.0/0	0/0	4	D	-
	CINCINNATI	3	0	3	0.0/0	0/0	0	0	(
2/7	DAKLAND	1	3	4	0.0/0	0/0	1	0	
	at N.Y. Jets	4	0	4	0.0/0	0/0	3	0	
	SAN DIEGO	8	1	9	0,0/0	2/24	0	0	
	at Baltimore	2	0	2	0.0/0	1/0	2	0	1
_	N TOTALS	36	6	42	1.0/8	3/24	12	1	_
-	nsend's 2002 Ga	THE REAL PROPERTY.	eresta presenta						
Date	Opponent	T	AT	TOT	YDS	Sack/INT	PD	FF	FF
9/9	at New England	1	0	1	0.0/0	0/0	0	0	(
9/15	DAKLAND	3	0	3	0.0/0	0/0	1	0	1
9/29	CLEVELAND	2	0	2	0.0/0	0/0	1	0	(1
10/6	at New Orleans	1	0	1	0.0/0	0/0	1	0	1
10/13		1	0	1	0.0/0	1/0	1	0	
10/21		5	0	5	0.0/0	0/2	0	0	
	at Baltimore	1	0	1	0.0/0	1/1	2	0	
11/3	at Cleveland	2	0	2	0.0/0	0/0	0	0	
	ATLANTA	1 0	2	3	0.0/0	0/0	0	0	
11/17	at Tennessee CINCINNATI	2	0	2	0.0/0	0/0	0	0	
12/1	at Jacksonville	0	.0	0	0.0/0	0/0	0	0	
12/8	HOUSTON	0	0	0	0.0/0	0/0	0	0	
	CAROLINA	1	1	2	0.0/0	0/0	0	0	
	at Tampa Bay	3	o o	3	0.0/0	0/0	1	0	
	BALTIMORE	3	1	4	0.0/0	1/0	1	0	
	IN TOTALS	26	5	31	0.0/0	3/3	8	0	
SEASO	SEASON								
				-	0.0/0	0/0	2		-
	CLEVELAND	6	1	7	0.0/0	U/U	2	0	1
POST		6 3 9	0	3	0.0/0 0.0/0 0.0/0	1/0	1 3	0	1



DESHEA TOWNSEND

IOWN	send's 2001 Ga	ue-py-bar	ne Statistic	S					
	Opponent	T	AT	TOT	YDS	Sack/INT	PD	FF	F
	at Jacksonville	3	0	3	0.0/0	0/0	1	0	
	at Buffalo	0	0	0	0.0/0	0/0	0	0	
	CINCINNATI	0	0	0	0.0/0	0/0	2	0	
	at Kansas City	1	0	1	0.0/0	0/0	0	0	
	at Tampa Bay	1	0	1	1.0/9	0/0	0	0	
	TENNESSEE	1	0	1	0.0/0	0/0	1	0	
	BALTIMORE	1	1	2	1.0/4	0/0	0	1	- 1
	at Cleveland	1	0	1	0.0/0	0/0	1	0	
	JACKSONVILLE	1	0	1	0.0/0	0/0	2	0	
	at Tennessee	1	0	1	0.0/0	0/0	1	0	
	MINNESOTA	3	0	3	0.0/0	0/0	0	0	
	N.Y. JETS	2	0	2	0.0/0	0/0	0	0	
	at Baltimore	1	0	1	0.0/0	0/0	1	0	
	DETROIT	0	0	0	0.0/0	0/0	0	0	
	at Cincinnati	0	0	0	0.0/0	0/0	0	0	
	CLEVELAND	3	1	4	0.0/0	2/7	0	0	
	TOTALS	19	2	21	2.0/13	2/7	9	1	
	EASON				0.040	0.0			
	BALTIMORE	1	0	1	0.0/0	0/0	0	0	
	NEW ENGLAND	1	0	1	0.0/0	0/0	0	0	
	ASON TOTALS	2	0	2	0.0/0	0/0	0	0	
Town	send's 2000 Ga	ne-by-Gan	ne Statistic	S					
ate	Opponent	T	AT	TOT	YDS	Sack/INT	PD	FF	F
/3	BALTIMORE	0	0	0	0.0/0	0	0	0	
/17	at Cleveland	2	0	2	0.0/0	0	0	0	
/24	TENNESSEE	1	0	1	0.0/0	0	0	0	
0/1	at Jacksonville	3	0	3	1.0/6	0	2	0	
0/8	at N.Y. Jets	4	0	4	0.0/0	0	2	0	
	CINCINNATI	0	1	1	0.0/0	0	1	0	
0/22	CLEVELAND	1	0	1	0.0/0	0	1	0	
0/29	at Baltimore	1	0	1	0.0/0	0	0	0	
1/5	at Tennessee	0	0	0	0.0/0	0	2	0	
1/12	PHILADELPHIA	3	0	3	0.0/0	0	0	0	
1/19	JACKSONVILLE	0	1	1	0.0/0	0	0	0	
1/26	at Cincinnati	1	0	1	1.0/7	0	0	0	
	DAKLAND	1	0	1	0.0/0	0	1	0	
2/10	at N.Y. Giants	0	0	0	0.0/0	0	0	0	
	WASHINGTON	1	0	1	0.0/0	0	0	0	
	at San Diego	0	0	0	1.5/9	0	0	0	
EASON	TOTALS	18	2	20	3.5/22	0	9	0	
Town	send's 1999 Gar	ne-by-Gan	ne Statistic	s					
ate	Opponent	T	AT	TOT	YDS	Sack/INT	PD	FF	F
/12	at Cleveland	0	0	0	0.0/0	0/0	1	0	
/19	at Baltimore	1	0	1	0.0/0	0/0	1	0	
	SEATTLE	1	0	1	0.0/0	0/0	0	0	
0/3	JACKSONVILLE	0	0	0	0.0/0	0/0	0	0	
0/10	at Buffalo	1	0	1	0.0/0	0/0	0	0	
0/17	at Cincinnati	1	1	2	0.0/0	0/0	2	1	
0/25	ATLANTA	3	0	3	0.0/0	0/0	0	0	
1/7	at San Francisco	0	0	0	0.0/0	0/0	0	0	
1/14	CLEVELAND	2	0	2	0.0/0	0/0	0	0	
1/21	at Tennessee	3	1	4	0.0/0	0/0	1	0	
1/28	CINCINNATI	3	3	6	0.0/0	0/0	0	0	
2/2	at Jacksonville	5	2	7	0.0/0	0/0	0	0	
2/12	BALTIMORE	0	0	0	0.0/0	0/0	2	0	
2/18	at Kansas City	1	0	1	0.0/0	0/0	0	0	
2/6	CAROLINA	2	0	2	0.0/0	0/0	2	0	
/2	TENNESSEE	2	1	3	0.0/0	0/0	0	0	
	TOTALS	25	8	33	0.0/0	0/0	9	1	

2006 PLAYERS



DESHEA TOWNSEND

			ame-by				-		_				_
Date	Opponent		T		AT	T	OT		DS	Sack/INT	PD	FF	F
9/6	at Baltimore		0		0		0	0.0		0/0	0	0	1
9/13	CHICAGO							INCATI					
9/20	at Miami							INACTI					
9/27	SEATTLE							INACTI					
	at Cincinnat	ti						INACTI		-			
	BALTIMORE		2		0		2	0.0		0/0	1	0	1
	at Kansas C	ity	0		0		0	0.0		0/0	1	0	
11/1	TENNESSEE		5		0		2	0.0		0/0	1	0	1
11/9	GREEN BAY		1		0		1	0.0		0/0	1	0	- (
	at Tennesse		0		1		1	0.0		0/0	0	0	1
	JACKSONVII	LLE	1 0		0		0	0.0		0/0	0	0	(
	at Detroit	ND	1		1		2	0.0		0/0	0	0	
12/6	NEW ENGLA		0		0		0	0.0		0/0	0	0	
	at Tampa Ba	y	2		0		5			0/0	0	0	
	CINCINNATI at Jackson	ille	1		0		1	0.0		0/0	0	0	(
	N TOTALS	ille	10		2		12	0.0		0/0	4	0	C
		Sec. 20	-		-		**	0.0	,,,	0/0	-	0	
Tow	nsend's Ca	reer	Statisti	cs	_			-		_		_	-
	JLAR SEAS	ON											
TACK! Year	Team		GP	6	is	Solo		Ast	Tot	SpT	Sacks	FF	FF
1998			12		0	10		2	12		0.0	0	0
1999	Pittsburgh		16		4	25		8	33		0.0	0	C
2000	Pittsburgh		16		0	18		2	20		3.5	0	0
2001	Pittsburgh		16		1	19		2	21		2.0	0	0
2002	Pittsburgh		16		3	26		5	31		0.0	0	C
2003	Pittsburgh		16		8	36		6	42		1.0	1	1
2004			15		5	47		12	59		4.0	1	1
2005			16		5	43		12	55		3.0	1	1
NFL To			123		6	224		49	273		13.5	3	3
	RCEPTIONS		200			200			-0.75		20.0		
Year	Team	No	Yds	Avg	LG	TD	PD						
1998	Pittsburgh	0	0	0.0	_	0	4						
1999	Pittsburgh	0	0	0.0	_	0	9						
2000	Pittsburgh	0	0	0.0		0	9						
2001	Pittsburgh	2	7	3.5	7	0	9						
2002	Pittsburgh	3	3	0.0	0	0	8						
2003	Pittsburgh	3	24	8.0	25t	1	12						
2004	9	4	54	13.5	39t	1	14						
2005	Pittsburgh	2	26	13.0	26	0	13						
NFL To		14	114	8.1	39t	2	78						
POST	SEASON												
TACK			1.55							245	5-12-1	1.5.	
Year	Team		GP		S	Solo		Ast	Tot		Sacks	FF	FF
2001			2		0	2		0	2		0.0	0	(
2002	Pittsburgh		2		1	9		1	10		0.0	0	(
2004	Pittsburgh		2		2	4		2	6		0,0	1	
2005	Pittsburgh		4		4	14		3	17		1.0	0	(
NFL To			10		7	29		6	35	0	1.0	1	(
	RCEPTIONS					**							
Year	Team	No	Yds	Avg	LG	TD	PD						
2001	Pittsburgh	0	0	0.0	-	0	0						
2002	Pittsburgh	1	0	0.0	0	0	3						
2004		0	0	0.0	~	0	5						
2005		0	0	0.0	0	0	2						
NEL To				0.0									

2005 IN REVIE





Jerame **Tuman**

(pronounced Jeremy-T00-man)

TIGHT END

HEIGHT 6-4 • WEIGHT 253 • COLLEGE Michigan • BIRTHDATE March 24, 1975
BIRTHPLACE Liberal, Kan. • HOW ACQUIRED D5-'99 [#136] • NFL EXPERIENCE 8th Year

PRO [99-51/10-6]: Has developed into a quality tight end...has caught 35 passes for 418 yards and five TDs in seven NFL seasons...signed a multi-year contract during the 2006 offseason...has started 51 games in his career.

2005 [15-9/4-0]: Started nine games...caught three passes for 57 yards...had two catches in the postseason for 28 yards...9/11 vs. Tennessee: Started at tight end and caught one pass for 27 yards...9/18 at Houston: Started at tight end and caught one pass for four yards...9/25 vs. New England: Started the game at tight end...10/10 at San Diego: Started at tight end but did not catch a pass...also saw time on special teams...10/16 vs. Jacksonville: Started for the fifth straight time this season...did not catch a pass...10/23 at Cincinnati: Started at tight end but did not make a catch...10/31 vs. Baltimore: Started for seventh time as the team opened with a two-tight end formation...did not make a catch...11/6 at Green Bay: Saw action at tight end...11/13 vs. Cleveland: Was inactive due to ankle injury...11/20 at Baltimore: Saw action as a reserve tight end...11/28 at Indianapolis: Started at tight end as the Steelers opened with a two-tight end formation...12/4 vs. Cincinnati: Played at TE and caught one pass for 26 yards...12/11 vs. Chicago: Played at tight end...12/18 at Minnesota: Played at TE but did not catch a pass...12/24 at Cleveland: Started at TE but did not catch a pass...1/1 vs. Detroit: Played at TE but did not catch a pass...AFC Wild Card Game 1/8 at Cincinnati: Caught one pass for nine yards...saw action on special teams...AFC Divisional Game 1/15 at Indianapolis: Caught one pass for a career long 19 yards... teamed with Ben Roethlisberger to tackle Nick Harper after he recovered a fumble and returned it to the 42yard line...AFC Championship Game 1/22 at Denver: Saw action as a reserve TE and on special teams...did not catch a pass...Super Bowl XL 2/5 vs. Seattle: Played as a reserve TE and on special teams...helped team rush 33 times for 181 yards (5.5 avg.) and two TDs.

2004 (16-16/2-2): Caught nine passes for 89 yards (9.9 avg.) and three TDs...9/12 vs. Dakland: Caught one pass for six yards...10/17 at Dallas: Had one of

his best days as a pro, including a six-yard TD reception...caught a career-high four passes for 21 yards [5.3 avg.], including a long of nine yards...also had a big block on Jerome Bettis' game-winning two-yard TD run...11/21 at Cincinnati: Had a huge 26-yard reception from a scrambling Ben Roethlisberger to set up the Steelers' eventual game winning TD...12/12 vs. N.Y. Jets: Caught his second TD pass of the season from running back Jerome Bettis for the second time in three years (Oct. 21, 2001 at Tampa Bay)...finished with one reception for 10 yards...12/26 vs. Baltimore: Scored his career-high third TD of the season... finished with two receptions for 26 yards, including a long of 24 yards...AFC Championship Game 1/23 vs. New England: Caught one pass for eight yards.

2003 [16-11]: Started in 11-of-16 games...led all Steeler tight ends with 12 catches for 113 yards [9.4 avg.]...9/21 at Cincinnati: Was on the receiving end of the biggest play of the game...caught a pass from quarterback Tommy Maddox on a fake field-goal play for a 23-yard gain...finished with two receptions for 28 yards...10/5 vs. Cleveland: Started for the injured Jay Riemersma...had one catch for five yards...10/26 vs. St. Louis: Had one reception for 26 yards.

2002 (13-7/2-2): Started seven of the 13 games in which he played...finished with four receptions for 63 yards and one TD...also scored a TD in the postseason...11/10 vs. Atlanta: Was active for the first time in four weeks ... returned in a big way and caught his first pass in a regular-season contest since the Dec. 16, 2001, game at Baltimore...scored his second career TD on an 18-yard pass from Tommy Maddox...12/1 at Jacksonville: Caught a big 27-yard pass from Kordell Stewart... 12/15 vs. Carolina: Started in place of Mark Bruener...had one reception for six yards...12/29 vs. Baltimore: Caught one pass for 12 yards...also helped pave the way for Amos Zereoue's third 100-yard rushing performance of the season...AFC Wild Card Game 1/5 vs. Cleveland: Had three catches for 18 yards and a TD (the first postseason touchdown of his career)...AFC Divisional Playoff Game 1/11 at Tennessee: Was held without a reception.

JERAME TUMAN

2001 [16-7/2-2]: Started in seven games for the Steelers...finished with seven receptions for 96 yards and one TD... 10/14 at Kansas City: Made his first pro reception, a key 23-yarder...10/21 at Tampa Bay: Caught his second career pass for his first touchdown in spectacular fashion on the receiving end of a pass from Jerome Bettis that resulted in a 32-yard TD... 11/18 vs. Jacksonville: Filled in admirably for Mark Bruener, who missed the entire second half with a shoulder injury...caught one pass for 12 yards...11/25 at Tennessee: Made his second pro start for the injured Mark Bruener...caught one pass for two yards...12/2 vs. Minnesota: Started his second consecutive game for Bruener...had one reception for 12 yards...12/9 N.Y. Jets: Had one reception for nine yards...12/16 at Baltimore: Had one catch for six yards...AFC Divisional Playoff Game 1/20 vs. Baltimore: Started his first playoff game...AFC Championship Game 1/27 vs. New England: Caught one pass for three yards.

[16-1]: 9/3 vs. Baltimore: Played in the season-opener...10/1 at Jacksonville: Saw considerably more action because of the injury to Mark Bruener...10/22 vs. Cleveland: Registered one special teams tackle.

(7-0): Played in seven games...9/12 at Cleveland: Played on special teams and in some short-yardage situations in season opener...10/3 vs. Jacksonville: Saw some time from scrimmage...10/25 vs. Atlanta: Suffered a season-ending torn (right) anterior cruciate ligament in the first half of the Monday Night game...was placed on the injured reserve list Oct. 27.

Finished career ranked 11th on the school's all-time receiving list with 98 catches and 13th in yardage with 1,279 yards and 13 touchdowns,...caught at least one pass in 33 of his last 35 games...earned consensus All-Big Ten firstteam honors. 1998: Started 12 games and caught 27 passes for 247 yards (9.1 avg.) and two touchdowns as a senior, 1997: Was a first-team Football News All-America, and a third-team selection by The Sporting News as a junior...voted a consensus first-team All-Big Ten choice...started 10-of-11 games...caught 29 passes for 437 yards and five touchdowns. 1996: Was a first-team All-Big Ten selection in 1996...caught a career-high 33 passes for 524 yards [15.9 avg.] and five touchdowns, 1995: Appeared in three games and started three as a freshman...majored in movement science.

PERSONAL Was a Prep Football Report All-America and All-Midlands selection as a defensive end and tight end at Liberal (Kansas) High...rated the fifth-best tight end prospect in the nation by Blue Chip Illustrated...had 71 receptions for 1,441 yards and 19 touchdowns, while collecting 26 sacks with 11 interceptions during his three-year career...was a two-time All-Area and All-Conference pick in basketball...averaged 17.5 points and 14.6 rebounds as a senior...lettered in track, competing in the discus, triple jump and sprint relays...born in Liberal, Kansas...is married, Molly, and has four children...has one son, Canyon, and three daughters, Avery, Makenna and Mia...Full name: Jerame Dean Tuman.

RECE	IVING					
Date	Opponent	No	Yds	Avg	LG	TD
9/11	TENNESSEE	1	27	27.0	27	0
9/18	at Houston	1	4	4.0	4	0
9/25	NEW ENGLAND	0	0	0.0	-	1
10/10	at San Diego	0	0	0.0	-	0
10/16	JACKSONVILLE	0	0	0.0	-	I
10/23	at Cincinnati	0	0	0.0	-	0
10/31	BALTIMORE	0	0	0.0	-	0
11/6	at Green Bay	0	0	0.0	-	0
11/13	CLEVELAND	0	0	0.0	-	
11/20	at Baltimore	0	0	0.0	_	
11/28	at Indianapolis	0	0	0.0	-	(
12/4	CINCINNATI	1	26	26.0	26	(
12/11	CHICAGO	0	0	0.0	-	(
12/18	at Minnesota	0	0	0.0		(
12/24	CLEVELAND	0	0	0.0	-	0
1/1	DETROIT	0	0	0.0	-	(
SEASO	N TOTALS	3	57	19.0	27	(
POST	SEASON					
1/8	at Cincinnati	1	9	9.0	9	
1/15	at Indianapolis	1	19	19.0	19	ī

	Tum	an's 2005 Game	-by-Gar	ne Stat	istics	(Continu	ied)
	RECE	VING					
	Date	Opponent	No	Yds	Avg	LG	TD
ĺ	1/22	at Denver	0	0	0.0	=	0
	2/5	SEATTLE	0	0	0.0	-	0
ĺ	POSTS	EASON TOTALS	2	28	14.0	19	0
	Tum	an's 2004 Gam	e-by-Ga	me Sta	tistics		
	RECEI	VING					_
	Date	Opponent	No	Yds	Avg	LG	TO
	9/12	DAKLAND	1	Б	6.0	6	0
	9/19	at Baltimore	0	D	0.0	-	0
ſ.	9/26	at Miami	0	0	0.0	-	0
	10/3	CINCINNATI	0	0	0.0	-	Ó
	10/10	CLEVELAND	0	0	0.0	-	0
	10/17	at Dallas	4	21	5.3	9	1
	10/31	NEW ENGLAND	0	0	0.0	-	0
	11/7	PHILADELPHIA	0	0	0.0	-	0
	11/14	at Cleveland	0	0	0.0	-	0
E	11/21	at Cincinnati	1	26	26.0	26	0
	11/28	WASHINGTON	0	0	0.0	-	0
	12/5	at Jacksonville	0	0	0.0	-	0
	12/12	N.Y. JETS	1	10	10.0	10t	1



JERAME TUMAN

										5.	JAR	_ 101	MAN
Tum	<mark>an's 2004</mark> Game	-by-Gar	ne Stat	istics (Contin	ued)	Tum	<mark>an's</mark> 2001 Game	-by-Gan	ne Stat	istics (Continu	ued)
RECEI	VING						RECE	VING					
Date	Opponent	No	Yds	Avg	LG	TD	Date	Opponent	No	Yds	Avg	LG	TD
12/18	at N.Y. Giants	0	0	0.0	-	0		at Kansas City	1	23	23.0	23	0
12/26	BALTIMORE	2	26	13.0	24	1	10/21	at Tampa Bay	1	32	32.0	32t	1
1/2	at Buffalo	0	0	0.0	-	0	10/29	TENNESSEE	0	0	0.0	-	0
	N TOTALS	9	89	9.9	26	3	11/4	BALTIMORE	0	0	0	-	0
	SEASON							at Cleveland	0	0	0	-	0
1/15	N.Y. JETS	0	0	0.0	-	0	11/18	JACKSONVILLE	1	12	12.0	12	0
1/23	NEW ENGLAND	1	8	8.0	8	0	11/25	at Tennessee	1	2	2.0	2	0
POSTSI	EASON TOTALS	1	8	8.0	8	0	12/2	MINNESOTA	1	12	12.0	12	0
Tum	an's 2003 Gam	e-bu-Ga	me Sta	tistics				N.Y. JETS at Baltimore	1	6	6.0	6	0
nkani	unio.						12/23		0	0	0.0	О	0
RECEI	1			· 1				at Cincinnati	0	0	0.0		0
Date 9/7	Opponent BALTIMORE	No 1	Yds 3	Avg 3.0	LG 3	TD O	1/6	CLEVELAND	0	0	0.0		0
9/14		0	0	0.0	3	0		N TOTALS	7	96	13.7	32t	1
9/21	at Kansas City at Cincinnati	2	28	14.0	23	0		SEASON					-
9/28	TENNESSEE	0	0	0.0	23	0	1/20	BALTIMORE	0	0	0.0		0
10/5	CLEVELAND	1	5	5.0	5	0	1/27	NEW ENGLAND	1	3	3.0	3	0
	at Denver	Ō	0	0.0	-	0		EASON TOTALS	1	3	3.0	3	0
	ST. LOUIS	1	21	21.0	21	0			_	_	-	_	
11/2	at Seattle	2	22	11.0	16	0	Tum	an's 2000 Gam	e-by-Ga	me Sta	tistics		
11/9	ARIZONA	0	0	0.0	-	0	RECEI	VING					
11/17	at San Francisco	1	10	10.0	10	0	Date	Opponent	No	Yds	Avg	LG	TD
11/23	at Cleveland	1	6	6.0	6	0	9/3	BALTIMORE	0	0	0.0	_	0
11/30	CINCINNATI	1	6	6.0	6	0	9/17	at Cleveland	0	0	0.0	-	0
12/7	DAKLAND	0	0	0.0	-	0	9/24	TENNESSEE	0	0	0.0	-	0
12/14	at N.Y. Jets	0	0	0.0	-	0	10/1	at Jacksonville	0	0	0.0	-	0
12/21	SAN DIEGO	0	0	0.0	-	0	10/8	at N. Y. Jets	0	0	0.0	-	0
12/28	at Baltimore	2	12	6.0	8	D	10/15	CINCINNATI	D	0	0.0	_	0
SEASO	N TOTALS	12	113	9.4	23	0	10/22	CLEVELAND	0	0	0.0	-	0
Tum	an's 2002 Game	a-bu-Ga	mo Sta	tictics			10/29	at Baltimore	0	0	0.0	-	0
		- bg ou	ine see	HEMICE			11/5	at Tennessee	0	0	0.0	_	0
RECEI							11/12	PHILADELPHIA	0	0	0.0	-	0
Date	Opponent	No	Yds	Avg	LG	TD	11/19	JACKSONVILLE	0	0	0.0	_	0
9/9	at New England	0	0	0.0	-	0	400	at Cincinnati	0	0	0.0	_	0
9/15	DAKLAND	0	0	0.0	_	0	12/3	DAKLAND at N. V. Cinnta	0	0	0.0	_	0
9/29	CLEVELAND	0	0	0.0	-	0	12/16	at N. Y. Giants WASHINGTON	0	0	0.0	-	0
10/6	at New Orleans at Cincinnati	0	0	0.0	_	0		at San Diego	0	0	0.0		0
	INDIANAPOLIS	U	-	NACTIV		U		N TOTALS	0	0	0.0	-	0
10/27				NACTIV				The state of the s		_		-	
11/3	at Cleveland			NACTIV			Tum	an's 1999 Gam	e-by-Ga	me Sta	tistics		
	ATLANTA	1	18	18.0	18t	1	RECEI	VING					
11/17	at Tennessee	Ô	0	0.0	-	o	Date	Opponent	No	Yds	Avg	LG	TD
	CINCINNATI	0	0	0.0	-	0	9/12	at Cleveland	0	0	0.0		0
12/1	at Jacksonville	1	27	27.0	27	0	9/19	at Baltimore	0	0.	0.0	_	0
12/8	HOUSTON	0	0	0.0	-	0	9/26	SEATTLE	0	0	0.0	-	0
12/15		1	6	6.0	6	0	10/3	JACKSONVILLE	0	0	0.0	_	0
12/23	at Tampa Bay	0	0	0.0	-	0	10/10	at Buffalo	0	0	0.0	_	0
	BALTIMORE	1	12	12.0	12	0	10/17	at Cincinnati	0	0	0.0	-	0
SEASO	N TOTALS	4	63	15.8	27	1	10/25	ATLANTA	0	0	0.0	_	0
POST	SEASON						11/7	at San Francisco	RES	SERVE/	INJURE	D	
1/5	CLEVELAND	3	18	6.0	9	1	11/14	CLEVELAND	RES	SERVE/	INJURE	D	
1/11	at Tennessee	0	0	0.0	-	0	11/21	at Tennessee	RES	SERVE/	INJURE	D	
POSTSI	EASON TOTALS	3	18	6.0	9	1	11/28	CINCINNATI	RES	SERVE/	INJURE	D	
-		hu C	and a second	-			12/2	at Jacksonville		SERVE/		-	
lum	an's 2001 Gam	e-ny-6a	inte Sta	HEHIOS			12/12	BALTIMORE		SERVE/			
RECEI	IVING						12/18	at Kansas City		SERVE/			
Date	Opponent	No	Yds	Avg	LG	TD	12/26	CAROLINA		SERVE/			
9/9	at Jacksonville	0	0	0.0	-	0	1/2	TENNESSEE		SERVE/		D	
9/30	at Buffalo	0	0	0.0	-	0	SEASO	N TOTALS	0	0	0.0	-	0
400.00	CHICARITIE	0	-	0.0									

10/7 CINCINNATI 0 0 0.0 -

FOOTBALL STAFF



JERAME THMAN

DECILI AD CEACON

Tuman's Career Statistics


A Principal Prin	A PROPERTY OF THE PARTY OF THE							
RECE	IVING							
Year	Team	GP	GS	No	Yds	Avg	Lg	TD
1999	Pittsburgh	7	0	0	0	0.0	2	0
2000	Pittsburgh	16	1	0	0	0.0	_	0
2001	Pittsburgh	16	7	7	96	13.7	321	1
2002	Pittsburgh	13	7	4	63	15.8	27	1
2003	Pittsburgh	16	11	12	113	9.4	23	0
2004	Pittsburgh	16	16	9	89	9.9	26	3
2005	Pittsburgh	15	9	3	57	19.0	27	0

99 Additional statistics: Returned one kickoff for a loss of one yard in 2000.

POSTSEASON

NFL Totals

RECE	IVING							
Year	Team	GP	GS	No	Yds	Avg	Lg	TD
2001	Pittsburgh	2	2	1	3	3.0	3	0
2002	Pittsburgh	2	2	3	18	6.0	9	1
2004	Pittsburgh	2	2	1	8	8.0	8	0
2005	Pittsburgh	4	0	2	28	14.0	19	0
NFL To		10	6	7	57	8.1	19	1
		10	6	7	57	8.1	19	





51

Rian Wallace

LINEBACKER

418

11.9

32t

HEIGHT 6-3 • WEIGHT 243 • COLLEGE Temple • BIRTHDATE May 24, 1982 BIRTHPLACE Pottstown, Pa. . HOW ACQUIRED D5-'05 (#166) . NFL EXPERIENCE 2nd Year

[4-0/2-0]: Drafted in the fifth round [166th overall] by the Steelers in the 2005 NFL Draft...served as a backup linebacker and also saw action on special teams in his

2005 [4-0/2-0]: Played in four regular-season and two postseason games...had one special teams tackle on the year...was inactive for the first five games of the season... 10/23 at Cincinnati: Made NFL debut on special teams...10/31 vs. Baltimore: Was inactive...11/6 at Green Bay: Was inactive...11/13 vs. Cleveland: Played on special teams and recorded one solo tackle...11/20 at Baltimore: Saw action on special teams...11/28 at Indianapolis: Saw action on special teams...12/4 vs. Cincinnati: Was inactive...12/11 vs. Chicago: Was inactive...12/18 at Minnesota: Was inactive...12/24 at Cleveland: Was inactive...1/1 vs. Detroit: Was inactive...AFC Wild Card Game 1/8 at Cincinnati: Was inactive...AFC Divisional Game 1/15 at Indianapolis: Played on special teams but did not record a tackle...AFC Championship Game 1/22 at Denver: Saw action on special teams...Super Bowl XL 2/5 vs. Seattle: Was inactive.

Played weak-side linebacker and became the first Owl since Lance Johnstone [1991] to earn All-Big East honors in his sophomore year...started 29-of-34 games he played in with the Owls...collected 325 tackles (192 solo) with two sacks for minus-11 yards, 31.5 stops for losses of 83 yards and five quarterback pressures...also recovered five fumbles, caused two others, intercepted two passes and had nine pass deflections. 2004: Earned All-Big East honors...posted 101 tackles (44 solo) with 5.5 stops for losses, an interception and two fumble recoveries in 10 games on the weak side. 2003: Had the sixth-best single-season tackle output in Temple history, posting a career-high 148 tackles [97 solo] while also registering 19.5 TFLs...ranked second in the BIG EAST and sixth nationally in total tackles [12.3] per game), first in the conference and eighth nationally in solo tackles (eight per game), and tied for first in the league and tied for 11th nationally in TFLs [1.6 per game)...registered one sack, two fumble recoveries, one quarterback hurry and six plays broken up... posted double-digit tackle totals in 10 games...became the third Temple freshman or sophomore (Lance John-

RIAN WALLACE

stone, Tré Johnson) to earn All-Big East honors since 1991. 2002: Played in all 12 games, making seven starts...started the final seven games at WLB...ranked third on the team with 76 tackles (51 solo)...also made 6.5 TFLs, one sack, one INT, three PBUs, four QBHs and one FF...led all Big East freshman LBs and was second among all conference freshmen with an average of 6.3 tackles per game. 2001: Redshirted as a true freshman...cited on the Athletic Director's Honor Roll...majored in Sports and Recreation Management.

PERSONAL Attended Pottstown (Pa.) High School...named Pennsylvania Athletic Conference Player of the Year and the Pott-

Wallace's 2005 Game-bu-Game Statistics

Wallace's Career Statistics

stown Mercury Player of the Year...first-team PAC choice as a fullback and linebacker...first-team all-area pick at both positions...played in the Classic Big 33 game... logged 368 tackles and rushed 201 times for 1,500 yards and 34 touchdowns in his three-year varsity career...posted 153 tackles (80 solo), 12 stops for losses, three fumble recoveries and made two interceptions as a senior...rushed 101 times for 800 yards and 20 touchdowns...son of Cynthia Wallace...nickname "Goo" which was given to him as an infant by his older brother, Darnell...has a son, Nasir, born June 7, 2003...cousin of former Temple DB (1998-01) Chonn Lacey...Resides in Pottstown, Pa...Full Name: Rian Wallace.

Date	Opponent	T	AT	TOT	YDS	Sack/INT	PD	FF	FR
9/11	TENNESSEE		-		INACTIVE				
9/18	at Houston				INACTIVE				
9/25	NEW ENGLAND				INACTIVE				
10/10	at San Diego				INACTIVE				
10/16	JACKSONVILLE				INACTIVE				
10/23	at Cincinnati	0	0	0	0.0/0	0/0	0	0	0
10/31	BALTIMORE				INACTIVE				
11/6	at Green Bay				INACTIVE				
11/13	CLEVELAND	0	0	0	0.0/0	0/0	0	0	0
11/20	at Baltimore	0	0	0	0.0/0	0/0	0	0	0
11/28	at Indianapolis	0	0	0	0.0/0	0/0	0	0	0
12/4	CINCINNATI				INACTIVE				
12/11	CHICAGO				INACTIVE				
12/18	at Minnesota				INACTIVE				
12/24	at Cleveland				INACTIVE				
1/1	DETROIT				INACTIVE				
SEASO	IN TOTALS	0	0	0	0.0/0	0/0	0	0	0
POST	SEASON								
1/8	at Cincinnati				INACTIVE				
1/15	at Indianapolis	0	0	0	0.0/0	0/0	0	0	0
1/22	at Denver	0	0	0	0.0/0	0/0	0	0	0
2/5	SEATTLE				INACTIVE				
POSTS	EASON TOTALS	0	0	0	0.0/0	0/0	0	0	0

	U1 34	MOME				_						
LAR SEAS	N											
LES												
Team		GP	G	S	Solo		Ast	Tot	SpT	Sacks	FF	FR
Pittsburgh		4)	0		0	0	1	0.0	0	0
		4	Q	0			0	D	1	0.0	0	0
Team	No	Yds	Avg	LG	TD	PD						
Pittsburgh	0	0	0.0	_	0	0						
	0	0	0.0	1-3	0	0						
SEASON												
LES												
Team		GP	G	S	Solo		Ast	Tot	SpT	Sacks	FF	FR
Pittsburgh		2	1	0	0		0	0	0	0.0	0	0
		2		0	0		0	0	0	0.0	0	0
Team	No	Yds	Avg	LG	TD	PD						
Pittsburgh	0	D	0.0	8	0	0						
tals	0	0	0.0		0	0						
	LAR SEASI LES Team Pittsburgh tals (CEPTIONS Team Pittsburgh tals SEASON LES Team Pittsburgh tals (CEPTIONS Team	LAR SEASON LES Team Pittsburgh tals (CEPTIONS Team No Pittsburgh O tals O SEASON LES Team Pittsburgh tals (CEPTIONS Team No Pittsburgh tals (CEPTIONS Team No Pittsburgh O	Team GP	LAR SEASON LES Team GP GP GP GP GP GP GP G	LAR SEASON LES Team	LAR SEASON LES Team	LAR SEASON	LAR SEASON LES Team GP GS Solo Ast	LAR SEASON LES Team	LAR SEASON LES Team GP GS Solo Ast Tot Sp T	LAR SEASON LES Team GP GS Solo Ast Tot Sp T Sacks Pittsburgh 4 0 0 0 0 0 1 0.0 0 0 1 0.0 0 0 1 0.0 0 0 0 0 0 0 0 0	LAR SEASON LES Team GP GS Solo Ast Tot Sp T Sacks FF Pittsburgh

FOOTBALL STAFF







Hines **Ward**

WIDE RECEIVER

HEIGHT 6-0 • WEIGHT 205 • COLLEGE Georgia • BIRTHDATE March 8, 1976
BIRTHPLACE Forest Park, Ga. • HOW ACQUIRED D3-'98 (#92) • NFL EXPERIENCE 9th Year

[127-108/10-10]: Is one of the top receivers in the NFL...is a four-time Pro Bowl selection (2002-'05) ... is currently second on the Steelers' all-time career receptions leader (574)...is only the second Steeler to reach 7,000 receiving yards in team history and currently is second on the team's all-time receiving yardage list [7,030] yards)...became the only receiver in Steelers history to surpass 1,000 receiving uards for four straight seasons (2001-'04)...has team record for receptions in a season [112] which he set in 2002...has 52 career TD catches, second best in Steelers' history...scored 12 TD receptions in 2003 to tie Louis Lipps (1985) and Buddy Dial's (1961) team record...drafted by Pittsburgh in the third round (92nd overall) of the 1998 NFL Draft... signed a contract extension in 2001 with one year remaining on his existing contract...signed a second contract extension prior to the start of the 2005 season...named Associated Press All-Pro second team in both 2003 and 2004...was named the Steelers co-MVP in 2005 (along with Casey Hampton) and outright in 2003...earned Super Bowl XL MVP honors after finishing with a game high 123 receiving yards on five receptions with one touchdown...has led the Steelers in receiving the past seven years (tied with Troy Edwards in 1999]...has caught a pass in a team-record 119 games entering the 2006 season, which is fourth among active players (Marvin Harrison, Keyshawn Johnson, Terrell Owens).

Casey Hampton) after leading the team in receptions [69], receiving yards [975] and touchdowns [11]...finished the season with three multi-touchdown and four 100-yard receiving games...his 14.1 receiving average was his highest since 2000...ranked second [tied] in the AFC and third [tied] in the NFL with his 11 touchdown receptions...named Super Bowl XL MVP after finishing with 123 receiving yards on five receptions with one touchdown...9/11 vs. Tennessee: Started and caught two passes for 25 yards...9/18 at Houston: Started and caught a pass in team-record 106th consecutive game...led team with six receptions, 84 receiving yards [14.0 avg.] and two IDs...caught two

touchdowns in a single game for the seventh time in his career...9/25 vs. New England: Started at wide receiver and caught four passes for 110 yards (27.5 avg.]...caught two touchdowns in a game for the second straight week and eighth time in his career...stretched his streak of consecutive games with a reception to 107...his first touchdown catch went for a career long 85 yards...caught his second TD with 1:21 remaining to tie the score at 20-20...10/10 at San Diego: Led all Steelers with six receptions for 83 yards [13.8 avg.], including a long of 33 yards... 108th consecutive game with a reception... 10/16 vs. Jacksonville: Missed the first game in his career with a hamstring injury, snapping his consecutive games played [116] and games started (83) streak... 10/23 at Cincinnati: Returned after missing the first game of his career...caught three passes for 35 yards (11.7 avg.), with a long of 18 and a four-yard touchdown...also had one rush for four yards... 10/31 vs. Baltimore: Finished with eight catches for 75 yards... 11/6 at Green Bay: Started his 100th career game and caught one pass for 12 yards... threw a key block to spring Antwaan Randle El on a 43yard rush on the team's first play from scrimmage... extended his streak of consecutive games with a reception to 111 and moved to within three receptions of breaking John Stallworth's career record for catches [537]...11/13 vs. Cleveland: Made Steelers' history with a 15-yard reception late in the second quarter to break John Stallworth's reception record [537]... finished with eight catches to give him 543 for his career...his eight catches went for 124 yards [15.5 avg.], including a 51-yard touchdown reception on a throw from Antwaan Randle El...earned AFC Player of the Week honors...could have had two more touchdowns but one was reversed after an official's review, and on the other he was ruled down at the one-yard line...11/20 at Baltimore: Caught a team-high six passes for 81 yards (13.5 avg.) and a long of 32 ... extended his streak of games with a reception to 113...11/28 at Indianapolis: Caught three passes for 28 yards (9.3 avg.), including a 12-yard touchdown reception from QB Ben Roethlisberger in the first quarter for the only Steelers' score of the game...12/4 vs. Cincinnati: Extended his

streak to 115 straight games with at least one reception...had season-highs in catches (9) and yards (135) for a 15.0 average yards per catch...caught a long of 31 and had two touchdowns, marking the third time this season he had multiple touchdown catches in a game, ninth multiple touchdown game in his career...also rushed once for seven yards...was the 13th game in his career to have over 100-yards receiving...his second touchdown, a six-yard catch, was the 50th touchdown reception in his career...12/11 vs. Chicago: Caught three passes for 27 yards (9.0 avg.)...his longest catch went for a 14-uard touchdown in which he broke a few tackles and dove into the end zone ... tied Lynn Swann for the second place in Steelers' history for receiving touchdowns with 51...12/18 at Minnesota: Caught two passes for 11 yards and a long of 11...threw a key block on Heath Miller's 50-yard reception...extended his streak to 117 straight games with at least one reception...12/24 at Cleveland: Caught seven passes for 105 yards (15.0) and one touchdown with a long of 32...tied a career high with his fourth 100-yard receiving game of the season...surpassed Lynn Swann for second place in Steelers' history with 52 TD receptions...1/1 vs. Detroit: Caught one pass for 40 yards to extend his streak of consecutive games with at least one reception to 119...surpassed the 7,000-yard career receiving mark, becoming only the second Steeler to accomplish the feat [John Stallworth] ... AFC Wild Card Game 1/8 at Cincinnati: Caught two passes for 10 yards, including a 5-yard TD reception...extended streak to five consecutive postseason games with at least one TD catch...JD was his sixth career TD reception...AFC Divisional Game 1/15 at Indianapolis: Caught three passes for 68 (22.7 avg.) and a long of 45...had a reception for the eight straight game in the postseason...AFC Championship Game 1/22 at Denver: Caught five passes for 59 yards [11.8 avg.] and one TD...had a long reception of 21 yards...rushed one time for four yards...Super Bowl XL 2/5 vs. Seattle: Caught five passes for 123 yards [24.6 avg.] and a 43-yard touchdown...was named Super Bowl XL MVP... also rushed once for 18 yards...caught a 37 yard pass from Ben Roethlisberger down to the Seahawk's threeyard line on third and 28...marked the 10th straight postseason game with a reception.

(16-16/2-2): Selected to the 2005 Pro Bowl, his fourth straight trip...also earned Associated Press second-team All-Pro honors for the second consecutive season...led the team for the fifth straight season (tied for lead in 1999) with 80 receptions for 1,004 yards, his fourth consecutive 1,000-yard season...led the team in

the postseason with consecutive 100-yard receiving games...finished the postseason with an impressive 15 receptions for 214 yards and two TDs...caught four TD passes and scored first career rushing TD...9/12 vs. Oakland: Led the team with seven receptions for 99 yards [14.1 avg.], including a long of 39 yards...9/19 at Baltimore: Had one of the best games of his career, catching six passes for 151 yards, his second-highest receiving yardage total...recorded his ninth 100-yard receiving game...produced his then second-highest per-catch average (25.2)...9/26 at Miami: Led the team for the third straight game and just fell short of another 100-yard receiving performance...made a spectacular catch for the only TD of the game when he went low for a pass from Ben Roethlisberger and held on... finished with a season-high nine catches for 96 yards [10.7 avg.], including a long of 24 yards...10/3 vs. Cincinnati: Led the team for the fourth-straight game with six receptions for 48 yards...also had one carry for 10 yards...10/10 vs. Cleveland: Tied Plaxico Burress for team honors with six receptions for 61 yards [10.2 avg.]...10/17 at Dallas: Led the team for the fifth time in six games with nine receptions for 76 yards...averaged 8.4 yards a reception...10/31 vs. New England: Tied Antwaan Randle El for a team-high with six receptions for 58 yards...had one rush for 11 yards...11/7 vs. Philadelphia: Scored his first TD since the Sept. 26 Miami game...finished with two TDs-one rushing and one on a reception...moved into fourth place on the Steelers' all-time list for TD receptions (40), passing Louis Lipps...had two receptions for 32 yards, including a long of 20...also had one rushing attempt for 16 yards and the first rushing TD of his career...11/14 at Cleveland: Finished with three receptions for 42 yards, including a long of 22...threw a crunching block on defensive end Orpheus Roye on a run by Ben Roethlisberger...11/21 at Cincinnati: Caught three passes for 15 yards...11/28 vs. Washington: Extended his string of consecutive games with a reception to 99 and led the team in receptions for the seventh time... finished with three receptions for 42 yards, including a long of 17 yards...12/5 at Jacksonville: Extended his streak of consecutive games with a reception to 100...opened the scoring with a 37-yard TD reception from Roethlisberger...finished with four catches for 80 yards...also had one carry for no gain...12/12 vs. N.Y Jets: Caught two passes for 38 yards, including a long of 26 to increase his streak of consecutive games with a reception to 101...12/18 at N.Y. Giants: Led the team with nine receptions for 134 yards, his 10th career 100-yard performance...became only the third receiver to surpass the 6,000-yard mark...also reached

🔑 РІТТЅВИКБН Steelers

HINES WARD

500 receptions for his career, only the second receiver to reach that mark in Steelers history...12/26 vs. Baltimore: Tied Plaxico Burress and Antwaan Randle El with a team-high three receptions for 21 yards...1/2 at Buffalo: Had two receptions for 11 yards in his limited playing time...topped the 1,000-yard receiving mark for the fourth straight season...AFC Divisional Playoff Game 1/15 vs. N.Y. Jets: Led the team with 10 receptions for 105 yards and the second 100-yard receiving performance of his career...AFC Championship Game 1/23 vs. New England: Produced his second straight 100-yard receiving game and led the team with five receptions for 109 yards, including a 30-yard TD reception...also was credited with a tackle.

2003 [16-16]; Selected to the 2004 Pro Bowl, his third straight trip...was named the team MVP for the second straight year (shared the award with Joey Porter in 2002],,also earned Associated Press 2003 second-team All-Pro honors...led the team in receiving for the fifth straight season...surpassed 1,000 receiving yards for the third straight season to become the only receiver in Steelers history to achieve that mark... finished with 1,163 yards and 10 TDs on 95 receptions...also rushed for 61 yards on 11 carries...9/7 vs. Baltimore: Was the team's leading receiver in season opener, had a team high nine receptions for 91 yards and two TDs...surpassed Lynn Swann's 336 career receptions for third place on the Steelers' all-time career receptions list...9/14 at Kansas City: Led the team for the second straight week with nine receptions for a team-high 146 yards, including a 50-yard reception on the first play from scrimmage... 9/21 at Cincinnati: Finished with four receptions for 48 yards and one TD ... fought for extra yardage on his TD when he appeared to be stopped at the Bengals' two-yard line, but with the help of Dan Kreider, managed to plunge forward for the score...9/28 vs. Tennessee: Led the team for the third time in the season with nine receptions for 76 yards... 10/5 vs. Cleveland: Was held to two receptions for 55 yards, including a long of 30 yards...10/12 at Denver: Led the team for the fourth game this season...had eight receptions for 81 yards, including a long of 19 yards...also had two runs for a total of nine yards, including a long of 12 yards. 10/26 vs. St. Louis: Led the team for the fifth time this season with five receptions for 90 yards and two TDs...had a long of 45 yards ... rushed once for three yards ... 11/2 at Seattle: Had a team-high eight receptions for 66 yards and one TD to lead the team in receptions for the sixth time...also had three rushes for 14 yards, including a long of 11 yards... 11/9 vs. Arizona: Led the team for the seventh time in nine games with six receptions for 64 yards and two TDs... 11/17 at San Francisco: Finished with four receptions for 44 yards...suffered a neck injury on a long pass play in the third quarter in which he landed head-first on the turf...returned to action in the fourth quarter... 11/23 at Cleveland: Had his lowest reception total of the season, catching one pass for 13 yards...11/30 vs. Cincinnati: Caught a career-high 13 passes for 149 yards and one TD...13 catches are the second most in a single game in Steelers' history (14, Courtney Hawkins, 11/1/98 vs. Tennessee)...made five catches during the Steelers' final 11-play scoring drive, including the final two...12/7 vs. Oakland: Led the team for the eighth time with four receptions for 67 yards, including a long of 38 yards...12/14 N.Y. Jets: Surpassed 1,000 receiving yards for the third-consecutive season and became the only Steelers' player to reach 1,000 yards for threestraight seasons... is only the second receiver to reach 1,000 yards three times (John Stallworth)...led the team in receptions for the ninth time with five catches for 68 yards, including a long of 25 ... 12/21 vs. San Diego: Became only the fifth receiver in Steelers' history to reach 5,000 receiving yards,...led the team for the 10th time with six receptions for 94 yards and one TD... also had three rushing attempts for 32 yards, including a long of 25 yards...12/28 at Baltimore: Caught two passes for 11 yards, with a long of seven.

2002 [16-16/2-2]: Selected to the 2003 Pro Bowl. his second straight trip...was also selected to the Associated Press second-team All-Pro squad...led the team in receptions for the third consecutive year and eclipsed his own team record with 112 receptions... also finished four yards ahead of Plaxico Burress for team-high passing yardage honors (1,329), just 69 shy of Yancey Thigpen's team-record 1,398 yards (1997)...scored 12 receiving TDs to tie Louis Lipps' (1985) and Buddy Dial's [1961] team record...became the first non-kicker to lead the team in scoring since 1977 (Franco Harris)...was named the 2002 recipient of The Chief Award, presented annually by the Pittsburgh Chapter of the Pro Football Writers of America to the player who best exemplifies the spirit of cooperation with the media established by the late founder, Arthur J. Rooney, Sr., eclipsed the 1,000 yard mark for the second-straight year, joining Plaxico Burress as the first receiving tandem in team history to both surpass 1,000 receiving yards for two-straight seasons...led the team with 18 receptions for 186 yards and three TDs in the postseason...9/9 at New England: Began the season strongly in the opener, leading the team with

eight receptions for 90 yards and a TD...9/15 vs. Oakland: Led the team for the second-consecutive week with seven catches for 92 yards, including a 34-yard TD strike from Kordell Stewart...scored two TDs for his first multiple-touchdown performance of his career...9/29 vs. Cleveland: Led the team for the third-straight game with nine catches for 104 yards, his first 100yard game of the year and the third of his career... 10/6 at New Orleans: Tied Antwaan Randle El for the team high with five receptions for 45 yards, including a long of 21...scored his team-leading fourth touchdown of the season when he dived to hit the pulon after stretching for a pass from Tommy Maddox...had one run for 11 yards...10/13 at Cincinnati: Had four receptions for 24 yards...also ran once for 20 yards...moved passed Charles Johnson into sixth place on the Steelers' alltime career receiving list... 10/21 vs. Indianapolis: Scored two TDs on five receptions...totaled 76 yards receiving...also had one carry for eight yards...10/27 at Baltimore: Led the team with eight receptions for 97 yards, including a long of 20 yards... 11/3 at Cleveland: Led the team in receptions for the fifth time this season (tied once)...finished with nine receptions for 79 yards and a TD...also gained eight yards on one rushing attempt...11/10 vs. Atlanta: Had a 35-yard pass to Plaxico Burress nullified by a holding penalty...finished with a team-leading 11 receptions for 139 yards and one TD...led the team in receptions for the sixth time during the season...also had a 29-yard run...11/17 at Tennessee: Led the team for the seventh time during the season...had 10 receptions for a career-high 168 yards and two TDs, including the 72yard TD on the game's initial play... 11/24 vs. Cincinnati: Had another monster game, tying for the team lead with five receptions for 125 yards and one TD ... surpassed 1,000 receiving yards for the second consecutive season (1,039), becoming the first Steeler since Roy Jefferson in 1968 and 1969 to achieve that milestone...also rushed for a career long 39 yards on his only attempt...12/1 at Jacksonville: Produced another big game...led the team for the eighth time with eight catches for 51 yards...also ran two times for 19 yards...12/8 vs. Houston: Led the team for the ninth time during the season with nine receptions for 76 yards...eclipsed his own team record of 94 receptions...added seven yards on two rushes...12/15 vs. Carolina: Had another productive day despite playing with a nagging hamstring injury...finished with three receptions for 39 yards, including a long of 27...also had one carry for two yards...became the first receiver in Steelers' history to record 100 receptions in a season... 12/23 at Tampa Bay: Led the

team for the 10th time during the season, catching six passes for 78 yards [13.0 avg]...12/29 vs. Baltimore: Finished with a team-high five receptions for 46 yards to lead the team in receptions for the 11th time during the regular season...also had a 23-yard TD reception from Tommy Maddox...AFC Wild Card Game 1/5 vs. Cleveland: Joined Plaxico Burress as the only Steelers receiving tandem to each compile 100 or more receiving yards in a postseason game since John Stallworth and Lynn Swann in Super Bowl XIII...finished with 11 receptions [tying Franco Harris' team record for most catches in a postseason game) for 104 yards and one TD...also ran once for 14 yards... AFC Divisional Playoff Game 1/11 at Tennessee: Led the team for the 13th time during the season with seven receptions for 82 yards and two TDs, including a 21-yard TD catch...also completed a pass to Plaxico Burress for a two-point conversion.

2001 (16-16/2-2): Eclipsed the 1,000 yard mark for the first time in his career, joining Plaxico Burress as the only receiving tandem in team history to both surpass 1,000 receiving yards for a season...made his first Pro Bowl appearance, led the team with a careerhigh 94 receptions, which also set a Steelers singleseason record (85, Yancey Thigpen in 1995)...9/9 at Jacksonville: Led the team with seven catches for 82 yards in season opener, including a long of 34...9/30 at Buffalo: Had a then career high nine receptions 79 yards...converted three first downs... 10/7 vs. Cincinnati: Led the team for the fourth straight game with eight receptions for 68 yards, including a key 24-yard gain on a third-and-long that helped lead to the Steelers' game-clinching field goal...10/14 at Kansas City: Had four receptions for 38 yards and the team's first receiving TD...led the team in receptions for the fourth straight week,...also had a crushing block on the Steelers' third-down attempt at the end of the game to clinch the victory... 10/21 at Tampa Bay: Tied for team lead with three receptions for 44 yards...also had one run for nine yards out of the shotgun formation from the quarterback position...10/29 vs. Tennessee: Displayed his versatility, catching, running and even throwing his first pass of the season...finished with two receptions for 20 yards and a TD...took a direct snap from the shotgun formation and raced 36 yards on his only carry... 11/4 vs. Baltimore: Tied a then career high with nine receptions for a then career-high 97 yards...11/11 at Cleveland: Finished with eight receptions for 55 yards, including a long of 15 yards... was sacked once for three yards...11/18 vs. Jacksonville: Recorded the first 100-yard receiving game

HINES WARD

of his career, finished with nine receptions for 112 yards, including a 28-yard TD on a screen pass...11/25 at Tennessee: Finished with seven receptions for 99 yards, just missing his second consecutive 100-yard game,..eclipsed his then season career high with his third reception...also established a new career high for receiving yardage in a season...12/2 vs. Minnesota: Finished with three receptions for 37 yards, including a long of 19 yards...12/9 vs. N.Y. Jets: Recorded then single-game career highs for receptions [10] and receiving yards (124), his second 100-yard game of the season...also ran three times for 14 yards...accounted for four third-down conversions (three on receptions and one running)...moved into 12th on the Steelers alltime receptions list with 203 career receptions...12/16 at Baltimore: Was held to his lowest reception total of the season...had just one catch for seven yards...ran once for six yards...12/23 vs. Detroit: Had seven receptions for 67 yards and one TD to eclipse Yancey Thigpen's Steelers' single-season receptions record [85]...12/30 at Cincinnati: Caught three passes for 42 yards with a long of 30...also ran once off a direct snap for 14 yards... 1/6 vs. Cleveland: Had four catches for 30 yards...AFC Divisional Playoff game 1/20 vs. Baltimore: Caught three passes for 37 yards ... also had six rushing yards on one carry...AFC Championship Game 1/27 vs. New England: Had another solid performance...led the team with six receptions for 64 yards, including a long of 24.

2000 [16-15]: Had another solid season, leading the team in receptions for the second straight year... finished with 48 receptions for 672 yards and four TDs...also rushed for 53 yards on four carries...9/3 vs. Baltimore: Finished with two receptions for 20 yards...also returned one kickoff for 23 yards...9/17 at Cleveland: Made his first start of the season for the injured Troy Edwards...had a productive day, leading the team with five receptions for 75 yards, including a 31-yard catch...also nearly broke a kickoff return for a TD, recording a 57-yard return...9/24 vs. Tennessee: Earned his second start of the season and responded with a very productive day...led the team with five receptions for 59 yards...also returned three kickoffs for 69 yards, including a long of 31 yards...was credited with one solo special teams tackle... 10/1 at Jacksonville: Caught two passes for 23 yards, including a long of 15 yards...also had one special teams tackle...10/8 at N.Y. Jets: Had two receptions for 18 yards...also was credited with one solo stop ... 10/15 vs. Cincinnati: Made a spectacular catch and run for a 77-yard TD on the second play of the game, a play that was the lon-

gest pass play by the Steelers since the 1994 season... finished with two catches for 91 yards... 10/22 vs. Cleveland: Caught one pass for five yards...was credited with one tackle on special teams... 10/29 at Baltimore: Had another big game for the Steelers, including an outstanding 45-yard TD reception on which he leaped over a Ravens defender and wrestled away the ball as he stepped into the end zone...finished with two receptions for 55 yards...11/5 at Tennessee: Caught one pass for seven yards...made a bruising tackle on Derrick Mason on a kick return when it appeared Mason might go the distance...11/12 vs. Philadelphia: Finished with two catches for 22 yards...also had one special teams assist 11/19 vs. Jacksonville: Caught a Kordell Stewart pass and raced 22 yards for a 32yard TD reception, his third TD of the season...finished with three receptions for 60 yards...also returned two kickoffs for 47 yards, including a 26 yarder...11/26 at Cincinnati: Led the team with four receptions for 70 yards, including a 34-yard TD...also had two carries for 38 yards, including a 23-yard reverse...threw a key block on Mark Bruener's TD catch... 12/3 vs. Dakland: Led the team for the second consecutive week with four receptions for 36 yards...also had one run for three yards... 12/10 at N.Y. Giants: Tied Bobby Shaw with a team high six receptions for 64 yards...had a long of 23...12/16 vs. Washington: Tied Bobby Shaw with a team-high three receptions...totaled 31 yards... also rushed for 12 yards on a reverse ... was credited with one special teams assist...12/24 at San Diego: Caught four passes 36 yards.

[16-14]: Tied for the team lead with Troy Edwards with 61 receptions for 638 yards...averaged 10.5 yards a reception and scored a team high seven TD receptions...also had one punt return for two yards and one kickoff return for 24 yards...also served as a valuable member of the special teams...started in 14of-16 games...led the team with a 16.4-yardS-per-reception average...9/12 at Cleveland: Displayed his big-play capabilities in season opener...had the longest reception in the game, connecting with Kordell Stewart on a 42-yard gain that led to Steelers second TD., finished the game with three catches for 51 yards and a TD...scored on a one-yard pass from Mike Tomczak for the Steelers final TD in the fourth guarter, Ward's first career TD. 9/19 at Baltimore: Started his second straight game at wide receiver...finished with two receptions for 31 yards, a team-high 15.5 yards a catch... also had his first run of the season, a three-yard gain on a reverse...9/26 vs. Seattle: Finished with two catches for 18 yards...also was credited with a special teams

2005

PITTSBURGH Steelers 🐳

tackle and a tackle on an interception... 10/3 vs. Jacksonville: Caught two passes for 19 yards...10/10 at Buffalo: Finished with a team high six receptions for 67 yards and a TD...scored the team's first offensive TD in two games...10/17 at Cincinnati: Had three receptions for 18 yards... 10/25 vs. Atlanta: Tied two other players-Courtney Hawkins and Will Blackwell-for team lead with three receptions in Monday Night game...totaled 28 receiving yards...11/7 at San Francisco: Finished with four catches for 31 yards... leaped over a defender to score a 13-yard TD...11/14 vs. Cleveland: collected a team-high four receptions for 39 yards...11/21 at Tennessee: Finished with three catches for 20 yards...also registered one special teams tackle...11/28 vs. Cincinnati: Set then career single-game highs for receptions and receiving yardage...caught seven passes, tying Troy Edwards for team honors, for a team-high 89 yards...scored his fourth TD reception of the season to lead the team in that category...also made a possible touchdown-saving tackle on a kickoff return by Tremain Mack...12/2 at Jacksonville: Tied Bobby Shaw for team honors with four receptions for 35 yards, including a long of 25 yards...12/12 vs. Baltimore: Caught three passes for 43 yards, including a 21-yard TD pass from Jerome Bettis...averaged 14.3 yards per reception...12/18 at Kansas Citu: Finished with four receptions for 41 yards, including a long of 17...reached the 50-reception mark for the season...12/26 vs. Carolina: Led the team with five receptions for 40 yards and a touchdown...also had one punt return for two yards...1/2 vs. Tennessee: Finished with six catches for 68 yards and one TD despite suffering a fracture in his lower back in the first half...returned one kickoff for 24 yards.

1998 [16-0]: Finished the season with 15 catches for 246 yards...averaged a team-high 16.4 yards a reception...also had one carry for 13 yards and completed a pass to Kordell Stewart for 17 yards...registered 28 total special teams tackles, which ranked second on the team (one shy of leader John Fiala's 29) ... was credited with four downed punts inside the 10-yard line and two saved punts inside the 20 (one at the oneuard line]...9/6 at Baltimore: Had the first reception of his career in the season opener, a 12-yard pass from Kordell Stewart...9/13 vs. Chicago: Shined on special teams, registering three solo tackles...did not have any receptions...9/20 at Miami: Produced one of the few offensive bright spots with a nifty pass-and-catch for 18 yards...had one special teams tackle...9/27 vs. Seattle: Was brilliant on special teams and tied Donta Jones with a team-high two solo special teams tackles...10/11 at Cincinnati: Produced another strong special teams performance...was credited with two special teams tackles...also made an excellent play by downing a fourth-quarter Josh Miller punt at the Cincinnati one-yard line that ultimately led to a Steelers' goahead field goal late in the game... 10/26 at Kansas City: Displayed a glimpse of his vast talents, throwing a pass to Kordell Stewart for a 17-yard gain and a first down that eventually led to a field goal...also registered one solo special teams tackle...lined up on several four-receiver sets... 11/9 vs. Green Bay: Had the best day at that point of his rookie season on offense, catching two passes for 56 yards...had a spectacular catchand-run covering 45 yards late in the second guarter that led to a touchdown...made a key block on Kordell Stewart's 30-yard run in the first quarter that set up a Steelers' touchdown...also had five special teams tackles (three solo) ... 11/15 at Tennessee: Had a productive day as a receiver and on the special teams...caught two passes for 21 yards...registered two special teams tackles...nailed Tennessee punter Craig Hentrich for a one-yard loss on a fake punt attempt...11/22 vs. Jacksonville: Finished with two catches for 26 yards...also was credited with one special teams tackle...11/26 at Detroit: Played well on special teams and as a receiver...led the team with four total special teams tackles, including two solo tackles...also had two receptions for 35 yards, including a long play of 25 yards... 12/6 vs. New England: Collected two receptions for 19 yards had another strong game on special teams, finishing with three special teams tackles [two solo]...12/13 at Tampa Bay: Had an outstanding leaping catch, his only one of the game, for 18 yards... 12/20 vs. Cincinnati: Had one reception for 17 yards,...ran one reverse for 13 yards, his first carry of the season...made a sensational play on a punt, keeping the ball out of the end zone in the second quarter and downing it at the two-yard line that helped lead to a Steelers' touchdown when Carnell Lake returned an interception 27 yards. for the score...12/28 at Jacksonville: Had one catch for 24 yards in the season finale.

COLLEGE Finished his career ranked second in school history with 144 receptions...had 1,965 career receiving yards to rank third in team history...gained 3,870 all-purpose yards, second only to Herschel Walker (5,749)...was a 1997 All-American choice by The Poor Man's Guide to the NFL Draft. 1997: Earned All-Southeastern Conference (SEC) honors as a senior...led team with 55 receptions for 715 yards and six touchdowns...had 12 receptions for 154 yards against Wisconsin in the Dutback Bowl. 1996:



Was an Academic All-SEC pick...caught 52 passes for 900 yards (17.3 avg.) and five touchdowns...gained 170 yards on 26 carries, returned five punts for 47 yards and 13 kickoffs for 234 yards...named SEC Offensive Player of the Week after catching nine passes for 175 yards and a score. 1995: Started first two games at flanker before moving to tailback for the third game, to quarterback for the fourth game, back to tailback for the seventh game, and then returned to quarterback for the final three games. 1994: Selected to the All-SEC Freshman team by the Knoxville News-Sentinel... earned bachelor's degree in consumer economics.

Earned All-American honors from SuperPrep, Blue Chip Illustrated & USA Today, and added All-State & Super Southern Top 100 honors at Forest Park (Ga.) High...was a twotime Clayton County Offensive Player of the Year...rushed for 1,111 yards and 14 touchdowns and completed 122-of-204 passes for 1,575 yards and 14 scores as a quarterback during his senior season...threw for 3,581 yards and 38 scores and rushed for 2,500 yards and 29 touchdowns during his three-year career...lives in Forest Park, Georgia...Full name: Hines Ward Jr.



Date Op	ponent	No	Yds	Avg	LG	TO
9/15/2002	DAKLAND	7	92	13,1	341	2
10/21/200	2 INDIANAPOLIS	5	76	15.2	31	2
11/17/200	2 at Tennessee	10	168	16.8	72 t	- 2
1/11/2003	* at Tennessee	7	82	11.7	21 t	2
9/7/2003	BALTIMORE	9	91	10.1	28 t	i
10/26/200	3 ST. LOUIS	5	90	18.0	45	2
11/9/2003	ARIZONA	6	64	10.7	155	2
11/7/2004	PHILADELPHIA	2	32	16.0	20 t	- 2
9/18/2009	at Houston	6	84	14.0	21	i
9/25/2009	NEW ENGLAND	4	110	27.5	85 t	- 2
12/4/2009	CINCINNATI	9	135	15.0	31	- 7
* avertime						

Ward's Single Game Highs

MEGULAN SEASON		
Receptions	13	[11/30/03 vs. Cincinnati]
Yards Receiving	168	[11/17/02 at Tennessee]
Longest Reception	85t	[9/25/05 vs. New England]
TDs Receiving	2	(Several times, Last: 12/4/05 vs Cincinnati)
100-yards Receiving	14	[Last: 12/24/05 at Cleveland]
Longest KO Return	57	[9/17/00 at Cleveland]
POSTSEASON		
Receptions	11	[1/5/03 vs. Cleveland]
Yards Receiving	123	[2/5/06 vs. Seattle*]
Longest Reception	45	[2/5/06 vs. Seattle*]

[1/11/03 at Tennessee]

100-yards Receiving 4 (Last: 2/5/06 vs. Seattle*) Game played in Detroit at Super Bowl XL

Ward's Top Five

TDs Receiving

REC	EIVING YARDS	
68	at Tennessee, 11/17/02	(10 rec., 2 TDs)
51	at Baltimore, 9/19/04	(6 rec., 1 TD)
49	Cincinnati, 11/30/03	[13 rec., 1 TD]
45	at Kansas City, 9/14/03	[9 rec., 0 TDs]
39	Atlanta, 11/10/02	[11 rec., 1 TD]
REC	EPTIONS	
3	Cincinnati, 11/30/03	(149 yds., 1 TD)
1	Atlanta 11/10/02	[139 yds., 1 TD]
10	at Tennessee, 11/17/02	(168 yds., 2 TDs)
10	N.Y. Jets, 12/9/01	(124 yds., 0 TDs)
3	at Buffalo, 9/30/01	[79 yds., 0 TDs]
9	Baltimore, 11/4/01	(97 yds., 0 TDs)
9	Jacksonville, 11/18/01	[112 yds., 1 TD]
3	Cleveland, 9/29/02	[104 yds., 0 TOs]
}	at Cleveland, 11/3/02	[79 yds., 1 TD]
3	Houston, 12/8/02	(76 yds., 0 TDs)
3	Baltimore, 9/7/03	(91 yds., 2 TDs)
}	at Kansas City, 9/14/03	(146 yds., 0 TDs)
9	at Miami, 9/26/04	[96 yds., 1 TD]
9	at Dallas, 10/17/04	(76 yds., 0 TDs)
3	at N.Y. Giants, 12/18/04	[134 yds., 0 TDs]
3	Cincinnati, 12/4/05	[135 yds., 2 TDs]
DN	GEST RECEPTIONS	
35t	New England, 9/25/05	
77t	Cincinnati, 10/15/00	
2t	at Tennessee, 11/17/02	
4t	Cincinnati, 11/24/02	
58	at Baltimore, 9/19/04	

RECEIVING YARDS	
123 vs. Seattle, 2/5/06	[5 rec., 1 TD]
109 New England, 1/23/05	[5 rec., 1 TD]
105 N.Y. Jets, 1/15/05	[10 rec., 1 TD]

11 Cleveland, 1/5/03 [104 yds., 1 TD] 10 N.Y. Jets, 1/15/05 105 yds., 1 TD) at Tennessee, 1/11/03 (82 yds., 2 TDs)

LONGEST RECEPTIONS at Indianapolis, 1/15/06

vs. Seattle, 2/5/06 30t New England, 1/23/05





									HIN	ES W	ARL
War	's 2005 Game	-hu-f	Same Sta	tictics							
Weit	S 2003 Game	- 5		7 5 5 7 1 5				_			
	E			CEIVING					JSHING	-	
Date	Opponent	No	Yds	Avg	Lg	TD	Att	Yds	Avg	Lg	TO
9/11	TENNESSEE	5	25	12.5	15	0	1	-1	-1.0	-1	.0
3/18	at Houston	6	84	14.0	21	2	0	0	0.0	-	C
1/25	NEW ENGLAND	4	110	27.5	85t	2	0	0	0.0	_	
10/10	at San Diego	6	83	13.8	33	0	0	0	0.0	_	(
10/16	JACKSONVILLE						IN	ACTIVE			
10/23	at Cincinnati	3	35	11.7	18	1	1	4	4.0	4	(
0/31	BALTIMORE	8	75	9.4	15	0	0	0	0.0	-	
1/6	at Green Bay	1	12	12.0	12	0	0	0	0.0	-	
1/13	CLEVELAND	8	124	15.5	51t	1	0	0	0.0	-	(
1/20	at Baltimore	6	81	13.5	32	0	0	0	0.0	_	1
1/28	at Indianapolis	3	28	9.3	12t	1	0	0	0.0	_	1
2/4	CINCINNATI	9	135	15.0	31	2	1	7	7.0	7	C
	CHICAGO	3	27	9.0	14t	1	0	0	0.0		0
		2	11	5.5		0	0	0	0.0	=	
	at Minnesota				11					_	0
2/24	at Cleveland	7	105	15.0	32	1	.0	D	0.0	-	
/1	DETROIT	1	40	40.0	40	0	0	0	0.0	-	C
EASO	NTOTALS	69	975	14.1	85t	11	3	10	3.3	7	(
OST	SEASON										
/8	at Cincinnati	2	10	5.0	5t	1	0	0	0.0		0
/15	at Indianapolis	3	68	22.7	45	0	0	0	0.0	-	(
/23	at Denver	5	59	11.8	21	1	1	4	4.0	4	Ċ
/5	SEATTLE	5	123	24.6	43t	1	1	18	18.0	18	(
	ASON TOTALS	15	260	17.3	45	3	2	22		18	(
03135	ASUN IUIALS	13	200	11.3	45	3	4	22	11.0	16	
Ward	's 2004 Game	-by-C	Same Sta	tistics							
			RE	CEIVING				RI	JSHING		
ate	Opponent	No	Yds	Avg	Lg	TD	Att	Yds	Avg	Lg	TD
/12	DAKLAND	7	99	14.1	39	0	0	0	0.0	-6	0
/19	at Baltimore	6	151	25.2	58	1	0	0	0.0		0
		9									
/26	at Miami		96	10.7	24	1	0	0	0.0	-	(
0/3	CINCINNATI	6	48	8.0	10	0	1	10	10.0	10	(
0/10		6	61	10.2	16	0	0	0	0.0	-	0
0/17	at Dallas	9	76	8.4	15	0	0	0	0.0	-	0
0/31	NEW ENGLAND	6	58	9.7	21	0	1	11	11.0	11	0
1/7	PHILADELPHIA	2	32	16.0	20t	1	1	15	16.0	15t	1
1/14	at Cleveland	3	42	14.0	22	0	2	-7	-3.5	0	0
1/21	at Cincinnati	3	15	5.0	6	0	0	0	0.0	_	0
1/28	WASHINGTON	3	42	14.0	17	0	0	0	0.0	-	0
2/5	at Jacksonville	4	80	20.0	37t	1	1	0	0.0		0
	N.Y. JETS	2	38	19.0	26	0	0	0	0.0		0
										-	
2/18	at N.Y. Giants	9	134	14.9	40	0	0	0	0.0	-	0
2/26	BALTIMORE	3	21	7.0	8	0	1	-5	-5.0	-5	0
/2	at Buffalo	2	11	5.5	6	0	0	0	0.0	-	.0
EASO	N TOTALS	80	1,004	12.6	58	4	7	25	3.6	16t	1
DST	SEASON										
/15	N.Y. JETS	10	105	10.5	18	1	0	0	0.0	-	0
/23	NEW ENGLAND	5	109	21.8	30t	1	0	0	0.0	_	0
	ASON TOTALS	15	214	14.3	30t	2	0	0	0.0		C
		_		_	301	-	U	Ü	0.0		U
Ward	's 2003 Game	-by-C	Same Sta	tistics				-			
			RE	CEIVING				RI	JSHING		
ate	Opponent	No	Yds	Avg	Lg	TD	Att	Yds	Avg	Lg	TD
17	BALTIMORE	9	91	10.1	28t	2	0	0	0.0	0	0
14	at Kansas City	9	146	16.2	50	0	1	5	5.0	5	0
/21	at Cincinnati	4	48	12.0	23	1	0	0	0.0	-	0
28	TENNESSEE	9	76		24	0	0	0			0
				8.4					0.0	-	
0/5	CLEVELAND	2	55	27.5	30	0	0	0	0.0	-	
	at Denver	8	81	10.1	19	0	-2	9	4.5	12	0
		5	90	18.0	45	2	1	3	3.0	3	(
0/26											
0/26	at Seattle	8	66	8.3	14	1	3	14	4.7	11	
10/26 11/2 11/9			66 64	8.3 10.7	14 22t	1 2	3	0	0.0	11	0

HINES WARD

			RE	CEIVING				RU	ISHING		
ate	Opponent	No	Yds	Avg	Lg	TD	Att	Yds	Avg	Lg	
1/23	at Cleveland	1	13	13.0	13	0	0	0	0,0	-	
	CINCINNATI	13	149	11.5	55	1	0	0	0.0	-	
2/7	DAKLAND	4	67	16.8	38	0	0	0	0.0	-	
	at N.Y. Jets	5	68	13.6	25	0	0	0	0.0	-	
	SAN DIEGO	6	94	15.7	28	1	3	32	10.7	25	
	at Baltimore N TOTALS	95	1,163	5.5 12.2	50	10	0 11	61	5.5	25	
	1,10,10,10	-	_	NATION AND DESCRIPTION AND DES	Su	10	11	91	5.5	25	-
Ward	d's 2002 Game	-by-G							C LOUIS DE L'ONS		
	2.1.1.2			CEIVING			***		ISHING		
)ate	Opponent	No	Yds	Avg	Lg 17	TD 1	Att	Yds 0	Avg	Lg	
9/9	at New England OAKLAND	8 7	90	11.3	17 34t	2	0	-1	-1.0	-1	
9/15	CLEVELAND	9	104	11.6	29	0	0	0	0.0	14	
10/6	at New Orleans	5	45	9.0	29	1	1	11	11.0	11	
10/6		4	24	6.0	12	0	1	20	20.0	20	
10/13		5	76	15.2	31	5	1	8	8.0	8	
10/27		8	97	12.1	20	0	0	0	0.0	_	
11/3	at Cleveland	9	79	8.8	12	1	1	8	8.0	8	
	ATLANTA	11	139	12.6	30	1	1	29	29.0	29	
1/17		10	168	16.8	72t	2	0	0	0.0	-	
	CINCINNATI	5	125	25.0	64t	1	1	39	39.0	39	
2/1	at Jacksonville	8	51	6.4	12	0	2	19	9.5	15	
2/8	HOUSTON	9	76	8.4	17	0	2	7	3.5	7	
	CAROLINA	3	39	13.0	27	0	1	2	2.0	2	
	at Tampa Bay	6	78	13.0	22	D	0	0	0.0	-	
12/29	BALTIMORE	5	46	9.2	23t	1	0	0	0.0	-	
	N TOTALS	112	1,329	11.9	72t	12	12	142	11.8	39	
	SEASON										
1/5	CLEVELAND	11	104	9.5	19	1	1	4	4.0	4	
1/11	at Tennessee	7	82	11.7	21t	2	2	1	0.5	1	
	EASON TOTALS	18	186	10.3	21t	3	3	5	1.7	4	_
War	<mark>d's</mark> 2001 Game	e-by-6	Same Sta	tistics							
				CEIVING					USHING		
Date	Opponent	No	Yds	Avg	Lg	TD	Att	Yds	Avg	Lg	
9/9	at Jacksonville	7	82	11.7	34	0	1	1	1.0	1	
9/30	at Buffalo	9	79	8.8	17	0	1	0	0.0	0	
10/7	CINCINNATI	8	68	8.5	24	0	0	0	0.0	-	
	at Kansas City	4	38	9.5	14	1	0	0	0.0	-	
10/21		3	44	14.7	22	0	1	9	9.0	9	
10/29		9	20 97	10.0	17	0	1	36	36.0	36	
	BALTIMORE	8	55	6.9	19	0	0	0	0.0		
77		0			28t	1	1	3	3.0	3	
11/11	at Cleveland		112	124		1	-	-	0.0	-	
11/11 11/18	JACKSONVILLE	9	112	12.4		n	0	П	U.W	-	
11/11 11/18 11/25	JACKSONVILLE at Tennessee	9 7	99	14.1	23	0	0	0	0.0	-	
11/18 11/25 12/2	JACKSONVILLE	9 7 3	99 37			0	0 0 3	0 0 14	0.0 4.7	10	
11/11 11/18 11/25 12/2 12/9	JACKSONVILLE at Tennessee MINNESOTA	9 7	99	14.1 12.3	23 19	0	0	0		10 6	
11/11 11/18 11/25 12/2 12/9 12/16	JACKSONVILLE at Tennessee MINNESOTA N.Y. JETS	9 7 3 10	99 37 124	14.1 12.3 12.4	23 19 29	0	0	0 14	4.7		
11/11 11/18 11/25 12/2 12/9 12/16 12/23	JACKSONVILLE at Tennessee MINNESOTA N.Y. JETS at Baltimore	9 7 3 10 1	99 37 124 7	14.1 12.3 12.4 7.0	23 19 29 7	0 0 0	0 3 1	0 14 6	4.7 6.0		
11/11 11/18 11/25 12/2 12/9 12/16 12/23 12/30	JACKSONVILLE at Tennessee MINNESOTA N.Y. JETS at Baltimore DETROIT	9 7 3 10 1 7	99 37 124 7 67	14.1 12.3 12.4 7.0 9.6	23 19 29 7 25	0 0 0	0 3 1	0 14 6 0	4.7 6.0 0.0	6	
11/11 11/18 11/25 12/2 12/9 12/16 12/23 12/30 1/6	JACKSONVILLE at Tennessee MINNESOTA N.Y. JETS at Baltimore DETROIT at Cincinnati	9 7 3 10 1 7 3	99 37 124 7 67 42	14.1 12.3 12.4 7.0 9.6 14.0	23 19 29 7 25 30	0 0 0 1	0 3 1 0	0 14 6 0 14	4.7 6.0 0.0 14.0	6	
11/11 11/18 11/25 12/2 12/9 12/16 12/23 12/30 1/6 SEASO	JACKSONVILLE at Tennessee MINNESOTA N.Y. JETS at Baltimore DETROIT at Cincinnati CLEVELAND	9 7 3 10 1 7 3 4	99 37 124 7 67 42 32	14.1 12.3 12.4 7.0 9.6 14.0 8.0	23 19 29 7 25 30 12	0 0 0 1 0	0 3 1 0 1	0 14 6 0 14	4.7 6.0 0.0 14.0 0.0	6 - 14	
11/11 11/18 11/25 12/2 12/9 12/16 12/23 12/30 1/6 SEASO	JACKSONVILLE at Tennessee MINNESOTA N.Y. JETS at Baltimore DETROIT at Cincinnati CLEVELAND IN TOTALS	9 7 3 10 1 7 3 4	99 37 124 7 67 42 32	14.1 12.3 12.4 7.0 9.6 14.0 8.0	23 19 29 7 25 30 12	0 0 0 1 0	0 3 1 0 1	0 14 6 0 14	4.7 6.0 0.0 14.0 0.0	6 - 14	
11/11 11/18 11/25 12/2 12/9 12/16 12/23 12/30 1/6 SEASO POST 1/20	JACKSONVILLE at Tennessee MINNESOTA N.Y. JETS at Baltimore DETROIT at Cincinnati CLEVELAND IN TOTALS SEASON	9 7 3 10 1 7 3 4	99 37 124 7 67 42 32 1,003	14.1 12.3 12.4 7.0 9.6 14.0 8.0 10.7	23 19 29 7 25 30 12 34	0 0 0 1 0 0	0 3 1 0 1 0 10	0 14 6 0 14 0 83	4.7 6.0 0.0 14.0 0.0 8.3	6 - 14 - 36	
11/11 11/18 11/25 12/2 12/9 12/16 12/23 12/30 1/6 SEASO POST 1/20 1/27	JACKSONVILLE at Tennessee MINNESOTA N.Y. JETS tat Baltimore DETROIT at Cincinnati CLEVELAND IN TOTALS SEASON BALTIMORE	9 7 3 10 1 7 3 4 94 3	99 37 124 7 67 42 32 1,003	14.1 12.3 12.4 7.0 9.6 14.0 8.0 10.7	23 19 29 7 25 30 12 34	0 0 0 1 0 0 4	0 3 1 0 1 0 10	0 14 6 0 14 0 83	4.7 6.0 0.0 14.0 0.0 8.3	6 14 36	



HINES WARD

Ward's 20	00 Game-	by-Ga	ime Sta	tistics							
			RE	CEIVING				RI	ISHING		
Date Oppon		No	Yds	Avg	Lg	TD	Att	Yds	Avg	Lg	TE
BALTIM		2	20	10.0	13	0	0	0	0.0	-	
9/17 at Clev		5	75	15.0	31	0	0	0	0.0	0-0	1
9/24 TENNE		5	59	11.8	17	0	0	0	0.0	30-0	- 11
	ksonville	2	23	11.5	15	0	0	0	0.0	-	- 1
10/8 at N.Y.		2	18	9.0	15	0	0	0	0.0	-	(
LO/15 CINCIN		5	91	45.5	77t	1	0	0	0.0	_	- 0
TO/SS CLEAN	LAND	1	5	5.0	5	0	0	0	0.0	-	(
LO/29 at Balt	imore	2	55	27.5	45t	1	0	0	0.0	_	(
11/5 at Tenr	nessee	1	7	7.0	7	0	0	0	0.0	-	(
11/12 PHILAI	DELPHIA	2	22	11.0	14	0	0	0	0.0	-	. (
11/19 JACKS	ONVILLE	3	60	20.0	32t	1	0	0	0.0	-	(
1/26 at Cinc	innati	4	70	17.5	34t	1	2	38	19.0	23	(
12/3 DAKLA	ND	4	36	9.0	16	0	1	3	3.0	3	(
2/10 at N.Y.	Giants	6	64	10.7	23	0	0	0	0.0	-	(
2/16 WASHI	NGTON	3	31	10.3	13	0	1	12	12.0	12	(
2/24 at San	Diego	4	36	9.0	12	0	0	0	0.0		
EASON TOTAL	S	48	672	14.0	77t	4	4	53	13.3	23	(
		KIC	KOFFR	ETURNS				PU	NT RETUR	NS	
ate Oppon	ent	No	Yds	Avg	Lg	TD	No	Yds	Avg	Lg	TE
3/3 BALTIM		1	23	23.0	23	0	0	0	0.0	-	(
3/17 at Clev		1	57	57.0	57	0	0	0	0.0	-	(
3/24 TENNE	SSEE	3	69	23.0	31	0	0	0	0.0	-	(
	ssonville	0	0	0.0	-	0	0	0	0.0	-	(
0/8 at N.Y.		0	0	0.0	-	0	0	0	0.0	_	1
10/15 CINCIN		0	0	0.0	-	0	0	0	0.0	=	C
10/22 CLEVE		0	0	0.0	-	0	0	0	0.0	_	t
0/29 at Balt		0	0	0.0	Ξ	0	0	0	0.0		(
1/5 at Tenr		0	-10	-10.0	-10	0	0	0	0.0	=	i
	DELPHIA	0	0	0.0	-10	0	0	0	0.0		
	ONVILLE	2	47	23.5	26	0	0	0	0.0	=	
Ter annual land	an interes	0			20	100			0.0	_	
11/26 at Cinc		0	0	0.0	5	0	0	0		=	
12/3 DAKLA		0	0	0.0	-	0		0	0.0	_	
12/10 at N. Y.				0.0	_		0	0		_	(
12/16 WASHI		0	0	0.0	-	0	0	0	0.0	_	0
2/24 at San	-	0	0	0.0		0	0	0	0.0	-	(
EASON TOTAL	5	7	186	26.6	57	0	0	0	0.0	=	0
Ward's 19	99 Game-	by-Ga	ame Sta	tistics							
			RE	CEIVING				RI	JSHING		
ate Oppon	ent	No	Yds	Avg	Lg	TD	Att	Yds	Avg	Lg	TE
3/12 at Clev	eland	3	51	17.0	42	1	0	0	0.0	-	(
9/19 at Balt	imore	2	31	15.5	22	0	1	3	3.0	3	. (
3/26 SEATTL	E	2	18	9.0	10	0	0	0	0.0	-	
	ONVILLE	2	19	9.5	11	0	0	0	0.0	-	(
0/10 at Buff	alo	6	67	11.2	24	1	1	-5	-5.0	-5	
0/17 at Cinc		3	18	6.0	13	0	0	0	0.0	_	(
10/25 ATLAN	TA.	3	28	9.3	15	0	0	0	0.0	-	(
	Francisco	4	31	7.8	13t	1	0	0	0.0	_	(
1/14 CLEVE		4	39	9.8	13	0	0	0	0.0	9	
	nessee	3	20	6.7	9	0	0	0	0.0	_	ĺ
1/28 CINCIN		7	89	12.7	34t	1	0	0	0.0	-	(
	ksonville	4	35	8.8	25	ō	0	0	0.0	-	
2/12 BALTIM	78.2711111	3	43	14.3	21t	1	0	0	0.0	_	ı
2/18 at Kan		4	41	10.3	17	0	0	0	0.0	_	(
2/26 CAROL		5	40	8.0	12	1	0	0	0.0	_	ĺ
/2 TENNE		6	68	11.3	15t	1	0	0	0.0		(
EASON TOTAS		61	638	10.5	42	7	2	-2	-1.0	3	i
				ETURNS	74	1	-		NT RETUR		,
	ent	No	Yds	Avg	Lg	TD	No	Yds	Avg	Lg	TI
late Onnon		0	0	0.0	r.g	0	0	0	0.0	-8	(
Date Oppon		U				0	0	0	0.0		(
9/12 at Clev		n	0				0				
9/12 at Clev 9/19 at Balt	imore	0	0	0.0							
9/12 at Clev 9/19 at Balt 9/26 SEATTL	imore	0	0	0.0 0.0 0.0	=	0	0	0	0.0	-	0

HINES WARD

		KI	CKOFFR	ETURNS				PU	NT RETUR	NS	
Date	Opponent	No	Yds	Avg	Lg	TD	No	Yds	Avg	Lg	TD
10/10	at Buffalo	0	0	0.0	_	0	0	0	0.0	_	0
10/17	at Cincinnati	0	0	0.0	-	0	0	0	0.0	-	0
10/25	ATLANTA	0	0	0.0	-	0	0	0	0.0	-	0
11/7	at San Francisco	0	0	0.0	-	0	0	0	0.0	-	0
1/14	CLEVELAND	0	0	0.0	-	0	0	0	0.0	_	0
11/21	at Tennessee	0	0	0.0	-	0	0	0	0.0	_	0
1/28	CINCINNATI	0	0	0.0	-	0	0	0	0.0	_	0
12/2	at Jacksonville	0	0	0.0	-	0	0	0	0.0	_	0
12/12	BALTIMORE	0	0	0.0	-	0	0	0	0.0	-	0
12/18	at Kansas City	0	0	0.0	-	0	0	0	0.0	_	0
12/26	CAROLINA	0	0	0.0	-	0	1	2	2.0	2	0
1/2	TENNESSEE	1	24	24.0	24	0	0	0	0.0	_	0
SEASO	IN TOTALS	1	24	24.0	24	0	1	2	2.0	2	0
war	d's 1998 Game	-by-6		CEIVING				RI	JSHING		
Date	Opponent	No	Yds	Avg	Lg	TD	Att	Yds	Avg	Lg	TD
9/6	at Baltimore	1	12	12.0	12	0	0	0	0.0	-	0
9/13	CHICAGO	0	0	0.0	0	0	0	0	0.0	-	0
9/20	at Miami	1	18	18.0	18	0	0	0	0.0	-	D
9/27	SEATTLE	0	0	0.0	0	0	0	0	0.0	_	0
10/11	at Cincinnati	0	0	0.0	0	0	0	0	0.0	-	0
10/18	BALTIMORE	0	0	0.0	0	0	0	0	0.0	-	0
10/26	at Kansas City	0	0	0.0	0	0	0	0	0.0	-	0
11/1	TENNESSEE	0	0	0.0	0	0	0	0	0.0	-	0
11/9	GREEN BAY	2	56	28.0	45	0	0	0	0.0	-	0
11/15	at Tennessee	2	21	10.5	11	0	0	0	0.0	-	0
1/22	JACKSONVILLE	2	26	13.0	19	0	0	0	0.0	-	0
11/26	at Detroit	2	35	17.5	25	0	0	0	0.0	-	0
11/20	NEW ENGLAND	2	19	9.5	10	0	0	0	0.0	-	0
	HELL FILDENIED			17.40.00	200			-			-
12/6	11011 1011 - 01111	1	18	18.0	18	0	0	0	0.0	-	0
12/6	at Tampa Bay	1	17	17.0	17	0	1	13	13.0	13	0
12/6 12/13 12/20	at Tampa Bay	-				-		-		13	

Ward's Career Statistics

REGU	LAR SEAS	ON													
					RECE	IVING				RUSHING					
Year	Team	GP	GS	No	Yds	Avg	Lg	TD	Att	Yds	Avg	Lg	TD		
1998	Pittsburgh	16	0	15	246	16.4	45	0	1	13	13.0	13	0		
1999	Pittsburgh	16	14	61	638	10.5	42	7	2	-2	-1.0	3	0		
2000	Pittsburgh	16	15	48	672	14.5	77t	4	4	53	13.3	23	0		
2001	Pittsburgh	16	16	94	1,003	10.7	34	4	10	83	8.3	36	0		
2002	Pittsburgh	16	16	112	1,329	11.9	72t	12	12	142	11.8	39	0		
2003	Pittsburgh	16	16	95	1,163	12.2	50	10	11	61	5.5	25	0		
2004	Pittsburgh	16	16	80	1,004	12.6	58	4	7	25	3.6	16t	1		
2005	Pittsburgh	15	15	69	975	14.1	85t	11	3	10	3.3	7	0		
NFL To	tals	127	108	574	7,030	12.2	85t	52	50	385	7.7	39	1		
			K	ICKO	FF RET	URNS				PL	INT RETUR	RNS			
Year	Team		No	Y	ds	Avg	Lg	TD	No	Yds	Avg	Lg	TD		
1999	Pittsburgh		1	1	24	24.0	24	0	1	2	2.0	2	0		
2000	Pittsburgh		7	1	86	26.6	57	0	0	0	0.0	-	0		
NFL To	tals		8	2	10	26.3	57	0	1	2	2.0	2	0		

Additional statistics: Threw one pass and completed it for 17 yards in 1999. Threw one incomplete pass and was sacked once for three yards in 2001, Fumbles – Lost (7-3): 0-0 in 1998, 1-0 in 1999, 2-0 in 2000, 1-1 in 2001, 1-1 in 2002, 0-0 in 2003, 1-0 in 2004, 1-1 in 2005. Special Teams Tackles (42):28 in 1998, 5 in 1999, 9 in 2000.

JERSON				RECEI	VING		RUSHING						
Team	GP	GS	No	Yds	Avg	Lg	TD	Att	Yds	Avg	Lg	TD	
Pittsburgh	2	2	9	101	11.2	24	0	2	4	2.0	6	0	
Pittsburgh	2	2	18	186	10.3	21t	3	3	5	1.7	4	0	
Pittsburgh	2	2	15	214	14.3	30t	2	0	0	0.0	-	0	
Pittsburgh	4	4	15	260	17.3	45	3	2	22	11.0	18	0	
tals	10	10	57	761	13.4	45	8	7	31	4.4	18	0	
	Pittsburgh Pittsburgh Pittsburgh Pittsburgh	Pittsburgh 2 Pittsburgh 2 Pittsburgh 2 Pittsburgh 4	Pittsburgh 2 2 Pittsburgh 2 2 Pittsburgh 2 2 Pittsburgh 4 4	Pittsburgh 2 2 9 Pittsburgh 2 2 18 Pittsburgh 2 2 15 Pittsburgh 4 4 15	Team GP GS No Yds Pittsburgh 2 2 9 101 Pittsburgh 2 2 18 186 Pittsburgh 2 2 15 214 Pittsburgh 4 4 15 260	Pittsburgh 2 2 9 101 11.2 Pittsburgh 2 2 18 186 10.3 Pittsburgh 2 2 15 214 14.3 Pittsburgh 4 4 15 260 17.3	Team GP GS No Yds Avg Lg Pittsburgh 2 2 9 101 11.2 24 Pittsburgh 2 2 18 186 10.3 21t Pittsburgh 2 2 15 214 14.3 30t Pittsburgh 4 4 15 260 17.3 45	Team GP GS No Yds Avg Lg TD Pittsburgh 2 2 9 101 11.2 24 0 Pittsburgh 2 2 18 186 10.3 21t 3 Pittsburgh 2 2 15 214 14.3 30t 2 Pittsburgh 4 4 15 260 17.3 45 3	Team GP GS No Yds Avg Lg TD Att Pittsburgh 2 2 9 101 11.2 24 0 2 Pittsburgh 2 2 18 186 10.3 21 3 3 Pittsburgh 2 2 15 214 14.3 30t 2 0 Pittsburgh 4 4 15 260 17.3 45 3 2	Team GP GS No Yds Avg Lg TD Att Yds Pittsburgh 2 2 9 101 11.2 24 0 2 4 5 Pittsburgh 2 2 18 186 10.3 21 3 3 5 0 0 Pittsburgh 2 2 15 214 14.3 30t 2 0 0 0 Pittsburgh 4 4 15 260 17.3 45 3 2 2 22	Team GP GS No Yds Avg Lg TD Att Yds Avg Pittsburgh 2 2 9 101 11.2 24 0 2 4 2.0 Pittsburgh 2 2 18 186 10.3 21 3 3 5 1.7 Pittsburgh 2 2 15 214 14.3 30t 2 0 0 0.0 Pittsburgh 4 4 15 260 17.3 45 3 2 22 21.0	Team GP GS No Yds Avg Lg TD Att Yds Avg Lg Pittsburgh 2 2 9 101 11.2 24 0 2 4 2.0 6 Pittsburgh 2 18 186 10.3 21 3 3 5 1.7 4 Pittsburgh 2 2 15 214 14.3 30t 2 0 0 0.0 — Pittsburgh 4 4 15 260 17.3 45 3 2 22 11.0 18	





Greg **Warren**

LONG SNAPPER

HEIGHT 6-3 • WEIGHT 252 • COLLEGE North Carolina • BIRTHDATE October 18, 1981
BIRTHPLACE Mount Olive, NC • HOW ACQUIRED FA-'05 • NFL EXPERIENCE 2nd Year

PRO (16-0/4-0): Signed as a free agent long snapper by the Steelers in 2005...entered training camp and made the active roster after the team released veteran long snapper Mike Schneck in the preseason.


2005 [16-0/4-0]: Served as the team's long snapper in his first season...played in all 16 regular-season games and also all four postseason games...special teams unit did not have a muffed punt or snap the entire season...9/11 vs. Tennessee: Played as team's long snapper...9/18 at Houston: Played as team's long snapper...9/25 vs. New England: Played as team's long snapper...recorded a special teams assist...10/10 at San Diego: Played as the team's long snapper, 10/16 vs. Jacksonville: Plaued as the team's long snapper and recorded a special teams assisted tackle... 10/23 at Cincinnati: Played as the team's long snapper... 10/31 vs. Baltimore: Served as the team's long snapper...11/6 at Green Bay: Played as the team's long snapper and recorded one special teams solo tackle...11/13 vs. Cleveland: Played as the team's long snapper...11/20 at Baltimore: Played as team's long snapper...11/28 at Indianapolis: Served as the team's long snapper and recorded one special teams solo tackle...12/4 vs. Cincinnati: Played as the team's long snapper...12/11 vs. Chicago: Served as the team's long snapper...recorded one solo special teams tackle...12/18 at Minnesota: Played as team's long snapper...12/24 at Cleveland: Served as team's long snapper...1/1 vs. Detroit: Played as team's long snapper...AFC Wild Card Game 1/8 at Cincinnati: Played as team's long snapper...AFC Divisional

Game 1/15 at Indianapolis: Played as team's long snapper...AFC Championship Game 1/22 at Denver: Played as team's long snapper...Super Bowl XL 2/5 vs. Seattle: Served as team's long snapper.

Joined the team as a walk-on in 2000, but was awarded a scholarship in 2003...holds the UNC long jump [9'-3.5"], squat (500 lbs.), power clean (364) and bench press (360) records for specialists...earned "Elite Ram" status in the weight room...team co-captain. 2004: Played in every game and did not have a bad snap all season...won the Athletic Director's Scholar-Athlete Award. 2003: Handled all the deep snapping duties for the third consecutive season, played in all 12 games, played on 108 snaps...had four tackles on special teams. 2002: Handled all deep snapping duties...played in all 12 games... played 95 snaps...made three special teams tackles. 2001: Handled all deep snapping duties...played in all 13 games, including the Peach Bowl...played 119 snaps...majored in exercise and sports science.

PERSONAL Played four years of football and three years of track and field at Southern Wayne High School in Dudley, N.C... started for two years at center and deep snapper...competed in the shot put in track and field...All-Conference honorable mention in football as a senior...All-Conference honorable mention in the shot put...National Honor Society member...is the son of Bob and Debra Warren...has one younger brother, Michael...Full name: Gregory Robert Warren.

Additional statistics: Special teams tackles: 4 in 2005.





Nate **Washington**

WIDE RECEIVER

HEIGHT 6-1 • WEIGHT 185 • COLLEGE TIffin • BIRTHDATE Augujst 28, 1983
BIRTHPLACE Toledo, OH • HOW ACQUIRED FA-'05 • NFL EXPERIENCE 2nd Year

[1-0/3-0]: Made the team as an undrafted rookie free agent...contributed in the playoffs...made his first NFL catch for 13 yards for a crucial third-down conversion against Denver in the AFC Championship Game. 9/11 vs. Tennessee: Was inactive versus Tennessee...was released by team on Sept. 13 and signed to Steelers' practice squad on Sept. 14. 9/25 vs. New England: Dressed for game but did not play. 10/10 at San Diego: Was inactive. 10/16 vs. Jacksonville: Played in the first game of his career but did not catch a pass. 10/23 at Cincinnati: Was inactive. 10/31 vs. Baltimore: Was inactive. 11/6 at Green Bau: Was inactive. 11/13 vs. Cleveland: Was inactive. 11/20 at Baltimore: Was inactive. 11/28 at Indianapolis: Was inactive, 12/4 vs. Cincinnati: Was inactive. 12/11 vs. Chicago: Was inactive. 12/18 at Minnesota: Was inactive, 12/24 at Cleveland: Was inactive. 1/1/06 vs. Detroit: Was inactive. AFC Wild Card Game 1/8/06 at Cincinnati: Was inactive. AFC Divisional Game 1/15/06 at Indianapolis: Played in first postseason game on special teams. AFC Championship Game 1/22/06 at Denver: Caught the first pass of his career for 13 yards and a crucial third-down conversion. Super Bowl XL 2/5/06 vs. Seattle: Played on special teams and as a reserve wide receiver but did not catch a pass.

COLLEGE Holds eight individual Tiffin receiving records, including records for receptions in a game (13), yards in a game (299), receptions in a season (70), yards in a season (1,428),

touchdowns in a season (16), receptions in a career [212], yards in a career [4,214], and touchdown receptions [47]...was a Don Hansen's Football Gazette Mention All-American...D2Football.com Second Team All-American...Dopke.com Second Team All-American...Independent Football Alliance Offensive Player of the Year...Independent Football Alliance First Team player...299 yards receiving with 3 touchdowns in 50-39 loss to Gannon...124 yards receiving with 3 touchdowns in 49-3 win over Butler... 139 yards receiving with a touchdown against Edinboro...115 yards receiving with 3 touchdowns in 59-21 win over Alma College...197 yards receiving with 2 touchdowns in close loss to Nebraska Omaha...176 yards receiving with 3 touchdowns in 56-14 win over Ohio Dominican. 2004: Finished the season with 1,428 yards receiving on 69 receptions over 11 games...averaged 129.8 yards receiving and 6,3 receptions per game...2003: Dopke.com Division II Second Team All-American...Independent Football Alliance First Team player. 2002: D2Football.com Honorable Mention All-Northeast Division player...Independent Football Alliance First Team honoree...majored in Information System.

PERSONAL Is the son of Lisa Washington and Fred Powell...has a brother Kenny Powell and two sisters, Tamika and Andrea Powell...was First team All City, First team All District, and Honorable Mention All-State at Scott High School in Toledo, Ohio...Full name: Nate Washington.

shington's 2005 Game-by-Game Statistics RECEIVING RUSHING Date Opponent 9/11 TENNESSEE INACTIVE 9/18 at Houston NEW ENGLAND DID NOT PLAY 10/10 at San Diego 10/16 JACKSONVILLE 0 10/23 at Cincinnati INACTIVE 10/31 BALTIMORE INACTIVE 11/6 at Green Bay INACTIVE 11/13 CLEVELAND INACTIVE 11/20 at Baltimore 11/28 at Indianapolis INACTIVE

NATE WASHINGTON

was	hington's	1005	Gam	ie-by-	agimte	Statist	ics (L	ontinu	30 J					
					RECE	IVING					RU	SHING		
Date	Opponent		No	Yds		Avg	Lg	TD		Att	Yds	Avg	Lg	T
12/4								ACTIVE						
	CHICAGO							ACTIVE						
	at Minnesot							ACTIVE						
	at Cleveland	i					7.77	ACTIVE						
1/1	DETROIT						INA	ACTIVE						
SEASO	N TOTALS		0	0		0.0	$\overline{}$	0		0	0	0.0	-	(
POST.	SEASON													
1/8	at Cincinnat						INA	CTIVE						
1/15	at Indianapo	olis	0	0		0.0	-	0		0	0	0.0	_	- (
1/23	at Denver		1	13		13.0	13	0		D	0	0.0	_	(
2/5	SEATTLE		0	0		0.0		0		0	0	0.0	_	(
POSTSI	EASON TOTAL	S	1	13		13.0	13	0		0	0	0.0	-	
- I - O - I	20,717,07		-		KICK	RETURN				10.5		NT RETUR		-
Date	Opponent		No	Yds		Avg	Lg	TD		Att	Yds	Avg	Lg	T
9/11	TENNESSEE						INA	CTIVE						
9/18	at Houston			-						1.8	9.0			
9/25	NEW ENGLA							NOTP	LAY					
	at San Diego					20	INA	CTIVE				-		
	JACKSONVIL		0	0		0.0	-	0		0	0	0.0	_	(
	at Cincinnat	ı						CTIVE						
	BALTIMORE							CTIVE						
11/6	at Green Ba	y.						CTIVE						
	CLEVELAND							CTIVE						
	at Baltimore							CTIVE						
-	at Indianapo	olis						12.00						
12/4	CINCINNATI							CTIVE						
	at Minnesot							CTIVE						
		7						CTIVE						
1/1	at Cleveland DETROIT							CTIVE						
	N TOTALS		0	0		0.0	INA	0		0	0	0.0		(
			U	U		U.U		U		U	.0	0.0	-	
1/8	SEASON at Cincinnat				_			CTIVE						_
			0			0.0	INA	0		ó		0.0		,
1/15	at Indianapo	DIIS	0	0		0.0		0		0	0	0.0	-	(
2/5	at Denver		0	0		California .		0		0	0	-		
	SEATTLE EASON TOTALS		0	0		0.0		0		0	0	0.0		
455	37000		- 0	_		0.0		U		U	U	0.0		
Was	hington's	are	er Sta	tistics										
REGU	LAR SEAS	N.												
, LOU	EAIT OFFICE	-			RECE	IVING					RI	SHING	_	_
Vear	Team	GP	GS	No	Yds	Avg	Lg	TD		Att	Yds	Avg	Lg	TE
Pittsbu		1	0	0	0	0.0	-8	0		0	0	0.0	-6	(
NFL To		1	0	0	0	0.0	_	0		0	0	0.0		i
2,0	/-			-		RETURN					-	NT RETUR	RN	,
Year	Team		No	Yds		Avg	Lg	TD		No	Yds	Avg	Lg	TI
	Pittsburgh		0	0		0.0	-6	0		0	0	0.0	-6	
NFL To			0	0		0.0		0		0	0	0.0	_	(
	SEASON			-		0.0		-			-	0.0		
031	JERJUN	_	_		RECE	IVING					DI	SHING		_
Year	Team	GP	GS	No	Yds	Avg	Lg	TD		Att	Yds	Avg	Lg	TE
	Pittsburgh	3	0	1	13	13.0	13	0		0	0	0.0	rg	
NFL To		3	0	1	13	13.0	13	0		0	0	0.0		í
	1413	3	U			RETURN	13			· ·		NT RETUR	en -	
				Yds	HIGH		1-	TD		No	Yds	Avg		TI
	Team		No											
Year	Team Pittsburgh		No	0		Avg 0.0	Lg	0		0	0	0.0	Lg	

STAFF

FOOTBALL







Cedrick **Wilson**

WIDE RECEIVER

HEIGHT 5-10 • WEIGHT 183 • COLLEGE Tennessee • BIRTHDATE December 17, 1978

BIRTHPLACE Memphis, Tenn. • HOW ACQUIRED FA-'05 [3/8/05 from San Francisco] • NFL EXPERIENCE 6th Year

[69-20/6-0]: Signed with the Steelers on March 8, 2005, as a free agent... adds threat of a big play to the receiving corps...makes up for lack of size with great quickness... uses hands well to avoid being tied up at the line and has the speed and quickness to separate...originally drafted in the sixth round (162nd overall) in the 2001 NFL Draft by the San Francisco 49ers.

2005 [16-1/4-0]: Finished fourth on the team in receptions (26) and receiving yards (451)...had nine catches for 216 yards (24.0 avg.) with two touchdowns in the postseason...was the Steelers' third receiver...also had three kick returns for 53 yards [17.7 avg.]...9/11 vs. Tennessee: Caught two passes for 26 yards...9/18 at Houston: Caught two passes for 76 yards (38.0 avg.)...9/25 vs. New England: Hauled in two passes for 16 yards and had one rush for no yards... 10/10 at San Diego: Had one catch for 22 yards...returned two kickoffs for 45 yards, including a long of 29 that set up the Steelers game winning drive...10/16 vs. Jacksonville: Started for the first time as a Steeler in place of injured Hines Ward...had one catch for 11 yards...10/23 at Cincinnati: Saw action as a reserve despite having an injured wrist... did not catch a pass...had a 14-yard run called back on a holding penalty... 10/31 vs. Baltimore: Saw action as a backup but did not catch a pass...11/6 at Green Bay: Caught one pass for 10 yards... 11/13 vs. Cleveland: Caught three passes for 48 yards (16.0 avg.) and a long of 43...also fielded an onside kick attempt, which he returned for eight yards...11/20 at Baltimore: Had one reception for 25 yards...11/28 at Indianapolis: Finished with three catches for 44 yards (14.7 avg.), including a 35-yarder...12/4 vs. Cincinnati: Caught a season-high four passes for 65 yards (16.3 avg.) and a team-long of 41 yards...12/11 vs. Chicago: Caught two passes for 29 yards and a long of 17...12/18 at Minnesota: Caught two passes for 16 yards with a long of 12...12/24 at Cleveland: Caught two passes for 63 yards and a career long of 46 yards...1/1 vs. Detroit: Played but did not catch a pass...AFC Wild Card Game 1/8 at Cincinnati: Led team with three catches for 104 yards [34.7 avg.] and one TD...recorded both his first 100-yard game and first TD as a Steeler...caught 54-yard reception and 43-yard TD reception...TD catch came on a gadget play when WR Antwaan Randle El took the direct snap from center, ran right and then threw backwards across the field to QB Ben Roethlisberger who completed a 43-yard scoring strike to Wilson...AFC Divisional Game 1/15 at Indianapolis: Played at WR but did not catch a pass... AFC Championship Game 1/22 at Denver: Led the team with five receptions and 92 receiving yards [18.4 avg.]...caught a 12-yard TD early in the second quarter to give the Steelers a 10-0 lead...Super Bowl XL 2/5 vs. Seattle: Had one reception for 20 yards.

2004 [15-15]: Set career highs with 47 receptions for 641 yards (13.6 avg.) and three TDs for the 49ers...9/12 vs. Atlanta: Caught seven passes for 94 yards, including one touchdown...9/26 at Seattle: Led team with six receptions for 57 yards... 10/3 vs. St. Louis: Caught three passes for 29 yards...10/10 vs. Arizona: Caught four passes for 45 yards and returned four kickoffs for 49 yards... 10/17 at N.Y. Jets: Caught three passes for 56 yards, including a long of 29...10/31 at Chicago: Started at wide receiver...11/7 vs. Seattle: Recorded three receptions for 44 yards...11/14 vs. Carolina: Led team with 101 yards on five receptions (20.2 avg.), including long of 39... marked the first 100-yard game of his career...11/21 at Tampa Bay: Recorded one reception for eight yards...11/28 vs. Miami: Tallied five receptions for 59 yards (11.8 avg.)...12/5 at St. Louis: Recorded one rush for six yards...12/12 at Arizona: Caught five passes for 83 yards with career high two touchdown receptions...12/18 vs. Washington: Recorded three catches for 40 yards...also returned four kickoffs for 102 yards and a punt 13 yards...12/26 vs. Buffalo: Recorded one reception for 18 yards and returned one kickoff for 15 yards...1/2 at New England: Caught one pass for seven yards and returned one kickoff for 30 yards before leaving the game with a broken leg.

2003 [16-4]: Served as primary kick returner...finished with 35 receptions for 396 yard and two touchdowns...had 37 kickoff returns for 836 yards and one

PITTSBURGH Steelers 🛶

CEDRICK WILSON

touchdown and one punt return for 12 yards...9/14 at St. Louis: Caught four passes for 57 yards [14.3 avg.], including a long of 29, and completed one pass for six yards...9/21 vs. Cleveland: Tallied two catches for 12 yards and returned three kickoffs for 56 yards...9/28 at Minnesota: Recorded four receptions for 41 yards and returned five kickoffs for 96 yards, including a long of 28...10/12 at Seattle: Caught four passes for 35 yards (8.8 avg.), including a long of 16...10/26 at Arizona: Started at wide receiver and returned one kickoff for 32 yards...11/2 vs. St. Louis: Returned two kickoffs for 115 yards (57.5 avg.), including a career high 95-yard touchdown return on first play of the game... kickoff return for touchdown was first for 49ers since 1997 and first opening kickoff returned for touchdown since 1985...also caught two passes for 31 yards [15.5 avg.]...named NFC Special Teams Player of the Week for efforts...11/23 at Green Bay: Caught three passes for 43 yards (14.3 avg.), including a long of 20...returned three kickoffs for 69 yards, including long of 29...12/7 vs. Arizona: Caught two passes for 38 yards, including a 27-yard touchdown reception...returned one kickoff for 27 yards...12/14 at Cincinnati: Registered two receptions for 30 yards...set career highs with seven kickoffs and 150 yards, including long of 30 yards...12/21 at Philadelphia: Returned three kickoffs for 58 yard...12/27 vs. Seattle: Registered five receptions for 50 yards and one touchdown...returned

[16-0/2-0]: Finished season with 15 receptions for 166 yards and one touchdown...returned 10 kickoffs for 195 yards and eight punts for 59 yards....10/14 at Seattle: Caught two passes for 18 yards and returned two kickoffs for 40 yards....11/3 at Dakland: Caught one pass for 11 yards, including first career touchdown....11/10 vs. Kansas City: Had two receptions for eight yards....12/8 at Dallas: Returned two punts for 20 yards....12/21 at Arizona: Caught four passes for 56 yards, including long of 22... returned three kickoffs for 79 yards, including long of 37...12/30 at St. Louis: Caught two passes for 31

yards...returned five punts for 33 yards and two kickoffs for 32 yards...NFC Wild Card Game 1/5 vs. N.Y. Giants: Caught one pass for 18 yards...also returned one punt for no yards...NFC Divisional Playoff Game 1/12 at Tampa Bay: Had one reception for 22 yards.

yards...9/9 vs. Atlanta: Saw action from scrimmage...9/23 vs. St. Louis: returned one kickoff for a season long 34 yards...10/7 vs. Carolina: Designated as third quarterback...10/14 at Atlanta: Was designated as third quarterback...10/28 at Chicago: Returned two punts for four yards and five kickoffs for 93 yards [18.6 avg.]...1/6 at New Orleans: Saw action from scrimmage...NFC Wild Card Game 1/13 at Green Bay: Was inactive.

Accounted for 2,137 yards and 24 touchdowns on 159 receptions during career at Tennessee...2,137 yards ranked fourth on the school's all-time list...returned 12 kickoffs for 234 yards in career, 2000: All-SEC second-team selection by Associated Press as a senior...led team with 62 receptions for 681 yards and 12 touchdowns. 1999: All-SEC second-team selection by Associated Press as junior...led team with 57 catches for 827 yards and four touchdowns...his 827 yards ranked ninth on school's single-season record list...gained more than 100 yards receiving in three games, 1998: Appeared in every game, recording nine starts as sophomore...finished second on team with 33 catches for 558 yards and six touchdowns. 1997: Saw action in every game at split end as freshman...caught seven passes for 71 yards and two touchdowns ... returned four kickoffs for 88

PERSONAL Attended Melrose (Memphis, TN) High...listed as state's best quarterback by Memphis Commercial Appeal and second-best player in state by Knoxville News-Sentinel...earned Schutt Sports All-America honors...competed in Tennessee-Kentucky All-Star game...MVP of state championship...single... lives in Memphis, TN...Full name: Cedrick Wilson.

Wils	on's 2005 Gar	ne-by-	Game S	tatistics							
			RE	CEIVING				RU	SHING		
Date	Opponent	No	Yds	Avg	Lg	TD	Att	Yds	Avg	Lg	TD
9/11	TENNESSEE	.2	26	13.0	14	.0	0	0	0.0	2	0
9/18	at Houston	2	76	38.0	40	0	0	0	0.0	-	0
9/25	NEW ENGLAND	2	16	8.0	10	0	1	0	0.0	0	0
10/10	at San Diego	1	22	0.55	22	0	0	0	0.0	-	D
10/16	JACKSONVILLE	1	11	11.0	11	0	D	0	0.0	-	0
10/23	at Cincinnati	0	0	0.0	100	0	0	0	0.0	_	0
10/31	BALTIMORE	0	0	0.0	-	0	0	0	0.0	=	0
11/6	at Green Bay	1	10	10.0	10	0	0	0	0.0	_	D
11/13	CLEVELAND	3	48	16.0	43	0	0	0	0.0	=	0

PITTSBURGH Steelers

CEDRICK WILSON

Wilson'	s 2005 Gam	re-by-	Game St	atistics (Contin	uedj					
			RE	CEIVING				RU	SHING		
Date Op	ponent	No	Yds	Avg	Lg	TD	Att	Yds	Avg	Lg	1
1/20 at	Baltimore	1	25	25.0	25	0	0	0	0.0	-	
	Indianapolis	3	44	14.7	35	0	0	0	0.0	-	
	NCINNATI	4	65	16.3	41	0	0	0	0.0	-	
2/11 CH		5	29	14.5	17	0	0	0	0.0	-	
	Minnesota	2	16	8.0	12	0	0	0	0.0	-	
	Cleveland	2	63	31.5	46	0	0	0	0.0	-	
	TROIT	0	0	0.0	-	0	0	0	0.0	-	
EASON TO		26	451	17.3	46	0	1	0	0.0	-	
OSTSE/	Cincinnati	3	104	34.7	54	1	0	0	0.0		_
	Indianapolis	0	0	0.0	24	0	0	0	0.0		
	Denver	5	92	18.4	30	1	0	0	0.0	-	
7	ATTLE	1	20	20.0	20	0	0	0	0.0	-	
OSTSEAS		9	216	24.0	54	2	0	0	0.0	-	
		KI	CKOFFR	ETURNS				PU	NT RETUR	NS	
ate Op	ponent	No	Yds	Avg	Lg	TD	No	Yds	Avg	Lg	
	NNESSEE	0	0	0.0	-	0	0	0	0.0	-	
/18 at	Houston	0	0	0.0	-	0	0	0	0.0	(m)	
	W ENGLAND	0	0	0.0	-	0	0	0	0.0	-	
	San Diego	2	45	22.5	29	0	0	0	0.0	-	
	CKSONVILLE	0	0	0.0	-	0	0	0	0.0	-	
	Cincinnati	0	0	0.0	-	0	0	0	0.0	-	
	LTIMORE	0	0	0.0	-	0	0	0	0.0	=	
	Green Bay	0	0	0.0	-	0	0	0	0.0	=	
	EVELAND	1	8	8.0	8	0	0	0	0.0	=	
	Baltimore	0	0	0.0		0	0	0	0.0	-	
	Indianapolis	0	0	0.0	-	0	0	0	0.0	-	
	NCINNATI	0	0	0.0	-	0	0	0	0.0	-	
2/11 CH		0	0	0.0		0	0	0	0.0	_	
	Minnesota	0	0	0.0		0	0	0	0.0	_	
	Cleveland TROIT	0	0	0.0		0	0	0	0.0		
EASON TO		3	53	17.7	29	0	0	0	0.0		
OSTSE			00	2111		1.5			0.0		
	Cincinnati	0	0	0.0	_	0	0	0	0.0	-	
/15 at	Indianapolis	0	0	0.0	-	0	0	0	0.0	-	
/22 at	Denver	0	0	0.0	$\overline{}$	0	0	0	0.0	-	
/5 SE	ATTLE	0	0	0.0	_	0	0	0	0.0	-	
OSTSEAS	ON	0	0	0.0	-	0	0	0	0.0	-	
Wilson	's 2004 Gan	ne-by-	Game S	tatistics							
			RE	CEIVING				RU	SHING		
	ponent	No	Yds	Avg	Lg	TD	Att	Yds	Avg	Lg	
	LANTA	7	94	13.4	27	1	0	0	0.0	-	
	New Orleans		-		11	ACTIVE			U.		
	Seattle	6	57	9.5	15	0	0	0	0.0	_	
	LOUIS	3	29	9.7	12	0	0	0	0.0	-	
0/10 AF		4	45 56	11.3	29	0	0	0	0.0	-	
	N.Y. Jets Chicago	0	0	0.0	59	0	0	0	0.0		
	ATTLE	3	44	14.7	16	0	0	0	0.0		
	ROLINA	5	101	20.2	39	0	0	0	0.0		
	Tampa Bay	1	8	8.0	8	0	0	0	0.0		
	IAMI	5	59	11.8	22	0	0	0	0.0		
	St. Louis	0	0	0.0	0	0	1	6	6.0	6	
	Arizona	5	83	16.6	27	2	0	0	0.0	_	
	ASHINGTON	3	40	13.3	18	0	0	0	0.0	_	
2/26 BI		1	18	18.0	18	0	0	0	0.0	_	
	New England	1	7	7.0	7	0	0	0	0.0	_	
	DTALS	47	641	13.6	39	3	1	6	6.0	6	

PITTSBURGH Steelers 😜



CEDRICK WILSON

	on's 2004 Gan		and the same	200	- Carrier						
			ICKOFF F	RETURNS				PU	NT RETUR	NS	
Date	Opponent	No	Yds	Avg	Lg	TD	No	Yds	Avg	Lg	TO
	ATLANTA	0	0	0.0	-	0	0	0	0.0	-	0
/19	at New Orleans				IN	ACTIVE					
/26	at Seattle	0	0	0.0	-	0	0	0	0.0	-	0
0/3	ST. LOUIS	0	0	0.0	-	0	0	0	0.0	-	0
0/10	ARIZONA	4	49	12.3	21	0	0	0	0.0	-	0
0/17	at N.Y. Jets	0	0	0.0	-	0	0	0	0.0	-	0
0/31	at Chicago	0	0	0.0	-	0	0	0	0.0	-	0
1/7	SEATTLE	D	0	0.0	-	0	0	0	0.0	_	0
1/14	CAROLINA	0	0	0.0	_	0	1	8	8.0	8	0
1/21	at Tampa Bay	0	0	0.0	_	0	0	0	0.0	_	0
1/28	MIAMI	0	0	0.0	_	0	0	0	0.0	-	0
2/5	at St. Louis	0	0	0.0	_	0	0	0	0.0	_	0
2/12	at Arizona	0	0	0.0	-	0	0	0	0.0	_	0
	WASHINGTON	4	102	25.5	25	0	1	13	13.0	13	0
	BUFFALO	1	15	15.0	15	0	0	0	0.0	-	0
12	at New England	1	30	30.0	30	0	0	0	0.0		0
	TOTALS	10	196	19.6	30	0	2	21	10.5	13	0
2777	ALL PLANTS OF THE PARTY OF THE	7.0	1777	1.10	30	Ü	2	21	10.5	13	U
Wilso	on's 2003 Gan	re-by-	Game St	tatistics							
			RE	CEIVING				RU	ISHING		
ate	Opponent	No	Yds	Avg	Lg	TD	Att	Yds	Avg	Lg	TD
/3	CHICAGO	2	8	4.0	5	0	0	0	0.0		0
/14	at St. Louis	4	57	14.3	29	0	0	0	0.0	-	0
21	CLEVELAND	2	12	6.0	7	0	0	0	0.0	-	0
/28	at Minnesota	4	41	10.3	19	0	0	0	0.0	_	0
	DETROIT	0	0	0.0		0	0	0	0.0	_	0
	at Seattle	4	35	8.8	16	0	0	0	0.0	_	0
	TAMPA BAY	2	13	6.5	8	0	0	0	0.0	_	0
	at Arizona	0	0	0.0	0	0	0	0	0.0		0
		2	31		20	0		0	0.0		0
1/2	ST. LOUIS			15.5			0				0
	PITTSBURGH	1	9	9.0	9	0	0	0	0.0	_	
	at Green Bay	3	43	14.3	20	0	0	0	0.0	-	0
	at Baltimore	1	8	8.0	8	0	0	0	0.0	-	0
	ARIZONA	2	38	19.0	27t	1	0	0	0.0	-	0
2/14	at Cincinnati	2	30	15.0	20	0.	0	0	0.0	_	0
2/21	at Philadelphia	1	21	21.0	21	0	1	-4	-4.0	-4	0
2/27	SEATTLE	5	50	10.0	14t	1	0	0	0.0	-	.0
EASON	TOTALS	35	396	11.3	29	2	1	-4	-4.0	-4	0
		KI	CKOFF R	ETURNS				PU	NT RETUR	NS	
ate	Opponent	No	Yds	Avg	Lg	TD	No	Yds	Avg	Lg	TD
17	CHICAGO	0	0	0.0	-	0	0	0	0.0	_	0
/14	at St. Louis	0	0	0.0	-	0	0	0	0.0	_	0
	CLEVELAND	3	56	18.7	24	0	0	0	0.0	-	0
/28	at Minnesota	5	96	19.2	28	0	0	0	0.0	-	0
0/5	DETROIT	0	0	0.0	-	0	0	0	0.0	-	0
	at Seattle	0	0	0.0	-	0	0	0	0.0	-	C
	TAMPA BAY	0	0	0.0	-	0	0	0	0.0	-	C
27.	at Arizona	1	32	32.0	32	0	0	0	0.0	-	0
1/2	ST. LOUIS	2	115	57.5	95t	1	0	0	0.0		0
	PITTSBURGH	1	14	14.0	14	0	0	0	0.0		0
	at Green Bay	3	69	23.0	29	0	0	0	0.0		0
					35	0					0
	at Baltimore	6	135	22.5			0	0	0.0		
2/7	ARIZONA	1	27	27.0	27	0	0	0	0.0	-	0
	at Cincinnati	7	150	21.4	30	0	0	0	0.0	_	0
	at Philadelphia	3	58	19.3	26	0	0	0	0.0	=	0
	Seattle	5	84	16.8	21	0	1	12	12.0	12	0
	TOTALS	37	836	22.6	95t	1	1	12	12.0	12	0

CEDRICK WILSON

PITTSBURGH Steelers

	on's 2002 Gam		Danie 3	atiotics							
			RE	CEIVING				RU	SHING		
Date	Opponent	No	Yds	Avg	Lg	TD	Att	Yds	Avg	Lg	TI
9/5	at N.Y. Giants	0	0	0.0	-	0	0	0	0.0	_	(
9/15	DENVER	0	0	0.0	-	0	0	0	0.0	-	(
9/22	WASHINGTON	0	0	0.0	-	0	0	0	0.0	-	(
10/6	ST. LOUIS	0	0	0.0	-	0	0	0	0.0	-	. (
	at Seattle	2	18	9.0	9	0	0	0	0.0	-	(
10/20	at New Orleans	1	12	12.0	12	0	0	0	0.0	-	(
	ARIZONA	1	7	7.0	7	1	0	0	0.0	-	1
11/3	at Dakland KANSAS CITY	2	11	4.0	7	0	0	0	0.0	-	i
11/17	at San Diego	1	14	14.0	14	0	0	0	0.0		(
	PHILADELPHIA	1	9	9.0	9	0	0	0	0.0	-	(
12/1	SEATTLE	0	0	0.0	_	0	0	0	0.0		
12/8	at Dallas	0	0	0.0	-	0	0	0	0.0	_	1
	GREEN BAY	0	0	0.0	_	0	0	0	0.0	_	(
	at Arizona	4	56	14.0	22	0	0	0	0.0	-	(
	at St. Louis	2	31	15.5	18	0	0	0	0.0	-	0
	N TOTALS	15	166	11.1	22	1	0	0	0.0	-	C
	SEASON	46.	75%	5516	75			13			
1/5	N.Y. GIANTS	1	18	18.0	18	0	0	0	0.0	-	(
1/12	at Tampa Bay	1	22	22.0	22	0	0	0	0.0	-	C
	ASON TOTALS	2	40	20.0	22	0	0	0	0.0	_	Č
. 00101	insoli tolnes		CKOFF R						NT RETUR	NS	
Date	Opponent	No	Yds	Avg	Lg	TD	No	Yds	Avg	Lg	TE
	t N.Y. Giants	0	0	0.0	-8	0	0	0	0.0	-6	(
	DENVER	0	0	0.0	_	0	0	0	0.0		(
-	WASHINGTON	1	18	18.0	18	0	0	0	0.0		(
	ST. LOUIS	1	5	5.0	5	0	0	0	0.0	_	(
	at Seattle	2	40	20.0	20	0	0	0	0.0	-	(
10/20	at New Orleans	0	0	0.0	_	0	0	0	0.0	-	0
	ARIZONA	0	0	0.0	-	0	0	0	0.0	_	0
11/3	at Oakland	0	0	0.0	-	0	0	0	0.0	-	0
11/10	KANSAS CITY	0	0	0.0	-	0	0	0	0.0	_	
11/17	at San Diego	0	0	0.0	-	0	0	0	0.0	-	(
11/25	PHILADELPHIA	0	0	0.0	-	0	0	0	0.0	_	(
12/1	SEATTLE	0	0	0.0	_	0	0	0	0.0	_	(
12/8	at Dallas	0	0	0.0	-	0	2	20	10.0	10	(
12/15	GREEN BAY	1	21	21.0	21	0	0	0	0.0	_	
12/21	at Arizona	3	79	26.3	37	0	1	6	6.0	6	1
12/30	at St. Louis	2	32	16.0	17	0	5	33	6.6	13	(
SEASO	N TOTALS	10	195	19.5	37	0	8	59	7.4	13	(
POST	SEASON										
1/1	N.Y. GIANTS	0	0	0.0	_	0	1	0	0.0	0	(
1/12	at Tampa Bay	0	0	0.0	-	0	0	0	0.0	_	(
POSTS	EASON TOTALS	0	0	0.0	-	0	1	0	0.0	0	(
Mett.	2004 C-	- Pro-	CC	- Aleston			-				
WIIS	<mark>on's</mark> 2001 Gan	ne-by-	Game 5	tatistics					- 4	-	-
			RE	CEIVING				RU	ISHING		
Date	Opponent	No	Yds	Avg	Lg	TD	Att	Yds	Avg	Lg	TE
9/9	ATLANTA	0	0	0.0	-	0	0	0	0.0	-	(
9/23	ST. LOUIS	0	0	0.0	-	0	0	0	0.0	_	(
10/1	at N.Y. Jets				1 N	ACTIVE					
10/7	CAROLINA					ACTIVE					
	at Atlanta				IN	ACTIVE					
	at Chicago	0	0	0.0	-	0	0	0	0.0	-	- 9
	DETROIT					ACTIVE					
	NEW ORLEANS					ACTIVE					
	at Carolina					ACTIVE					
	at Indianapolis					ACTIVE					
	BUFFALO					ACTIVE					
12/9						ACTIVE					
12/16	MIAMI	0	0	0.0	-	0	0	0	0.0	-	(
	PHILADELPHIA	0	0	0.0		0		0	0.0		0

PITTSBURGH Steelers 🐳

CEDRICK WILSON

			9		-	tistics (- 1,-0			
				20.0		IVING	100	***				SHING		-
late	Opponent		Vo.	Yd	S	Avg	Lg	TD	A	tt	Yds	Avg	Lg	TO
2/30 /6			0		0	0.0	IN	ACTIVE		0	0	0.0		0
-	at New Orlean	s	0		-	0.0	-	0			0		_	
EASU	IN TOTALS		7		0	0.0	-	0		0	-	0.0	-	0
	0					TURNS	1	70				NT RETUR		70
late 1/9	Opponent	9	10	Yd	0	Avg	Lg	TD O		0	Yds	Avg	Lg	TO
1/23	ST. LOUIS		0	3	7	0.0	-	0		0	0	0.0	-	(
0/1	at N.Y. Jets		1	3	4.	34.0	34	ACTIVE		U	U	0.0	_	
7	and the state of t							ACTIVE						
0/7	CAROLINA at Atlanta							ACTIVE						
0/28			5	9	2	18.6	24	0		2	4	2.0	3	(
1/4	DETROIT		3	9	3	10.0		ACTIVE		2	4	2,0	3	,
1/11								ACTIVE						
1/18)						ACTIVE						
1/25								ACTIVE						
2/2	BUFFALO	5						ACTIVE						
2/9	at St. Louis							ACTIVE						
2/15			0		0	0.0		0		0	0	0.0		(
2/22			0		0	0.0		0		0	0	0.0		
	at Dallas		U		U	u.u	· ·	ACTIVE		U	Ü	0.0		
1/6	at New Orleans		0		0	0.0	1.6	0		0	0	0.0		Ċ
	IN TOTALS	2	6	12	7	21.2	34	0		2	4	2.0	3	Ċ
Wils	on's Career !	Stati	stic	S				-						
REGU	LAR SEASON	1												
						EIVING						SHING		
			GS	No	Yds	Avg	Lg	TD	A	tt	Yds	Avg	Lg	
2001	San Francisco	6	0	0	Yds 0	Avg 0.0	-	0	A	0	Yds 0	Avg 0.0	Lg —	0
2001	San Francisco San Francisco	6	0	0 15	Yds 0 166	0.0 11.1	22	0	A	0	Yds 0 0	Avg 0.0 0.0	=	(
2001	San Francisco San Francisco San Francisco	6 16 16	0 0 4	0 15 35	Yds 0 166 396	0.0 11.1 11.3	22 29	0 1 2	A	0 0 1	Yds 0 0 .4	Avg 0.0 0.0 -4.0	-4	0
ear 2001 2002 2003 2004	San Francisco San Francisco San Francisco San Francisco	6 16 16	0 0 4	0 15 35 47	7ds 0 166 396 641	0.0 11.1 11.3 13.6	22 29 39	0 1 2 3	A	0 0 1	Yds 0 0 -4 6	0.0 0.0 0.0 -4.0 6.0	 -4 -6	0
2001 2002 2003 2004 2005	San Francisco San Francisco San Francisco San Francisco Pittsburgh	6 16 16 15	0 0 4 15	0 15 35 47 26	Yds 0 166 396 641 451	Avg 0.0 11.1 11.3 13.6 17.3	22 29 39 46	0 1 2 3 0	A	0 0 1 1	Yds 0 0 -4 6	Avg 0.0 0.0 -4.0 6.0 0.0	-4 6 0	0
2001 2002 2003 2004 2005 4FL To	San Francisco San Francisco San Francisco San Francisco Pittsburgh otals	6 16 16 15 16	0 0 4 15 1	0 15 35 47 26 123	Yds 0 166 396 641 451 1,654	Avg 0.0 11.1 11.3 13.6 17.3 13.4	22 29 39 46 46	0 1 2 3 0 6	A	0 0 1 1 1	Yds 0 0 -4 6 0	Avg 0.0 0.0 -4.0 6.0 0.0	-4 6 0 6	
2001 2002 2003 2004 2005 4FL To	San Francisco San Francisco San Francisco San Francisco Pittsburgh otals	6 16 16 15	0 0 4 15 1 20	0 15 35 47 26 123 26	Yds 0 166 396 641 451 1,654 451	Avg 0.0 11.1 11.3 13.6 17.3 13.4 17.3	22 29 39 46	0 1 2 3 0	A	0 0 1 1	Yds 0 0 -4 6 0 2	Avg 0.0 0.0 -4.0 6.0 0.0 0.7	-4 6 0 6	
2001 2002 2003 2004 2005 4FL To	San Francisco San Francisco San Francisco San Francisco Pittsburgh otals	6 16 16 15 16 69 16	0 0 4 15 1 20 1	0 15 35 47 26 123 26 ICKO	Yds 0 166 396 641 451 1,654 451 FF RE	Avg 0.0 11.1 11.3 13.6 17.3 13.4 17.3	22 29 39 45 46 46	0 1 2 3 0 6		0 0 1 1 1 1 3 1 1	Yds 0 0 -4 6 0 2 0	Avg 0.0 0.0 -4.0 6.0 0.0 0.7 0.0	-4 6 0 6	0
2001 2002 2003 2004 2005 IFL To	San Francisco San Francisco San Francisco San Francisco Pittsburgh stals rs Totals Team	6 16 16 15 16 69 16	0 0 4 15 1 20 1 Ki	0 15 35 47 26 123 26 ICKO	Yds 0 166 396 641 451 1,654 451 FF RE	Avg 0.0 11.1 11.3 13.6 17.3 13.4 17.3 TURNS Avg	22 29 39 46 46 46	0 1 2 3 0 6 0		0 0 1 1 1 1 1 1 3 1	Yds 0 0 -4 6 0 2 0 PUI	Avg 0.0 0.0 -4.0 6.0 0.7 0.0 NT RETUR Avg	.4 6 0 6 0	C C C C C C C C C C C C C C C C C C C
2001 2002 2003 2004 2005 IFL To steele	San Francisco San Francisco San Francisco San Francisco Pittsburgh stals Irs Totals Team San Francisco	6 16 16 15 16 69 16	0 4 15 1 20 1 Ki	0 15 35 47 26 123 26 ICKO Yd	Yds 0 166 396 641 451 1,654 451 FF RE	Avg 0.0 11.1 11.3 13.6 17.3 13.4 17.3 TURNS Avg 21.2	22 29 39 46 46 46 46	0 1 2 3 0 6 0		0 0 1 1 1 1 1 1 1 1 1 1 1 1 1 1 1 1 1 1	Yds 0 0 0 4 6 0 2 0 PUI Yds 4	Avg 0.0 0.0 -4.0 6.0 0.7 0.0 NT RETUR Avg 2.0	-4 6 0 6 0 NS Lg	0 0 0 0 0 0
2001 2002 2003 2004 2005 4FL To steele	San Francisco San Francisco San Francisco San Francisco Pittsburgh stals Team San Francisco San Francisco San Francisco San Francisco	6 16 16 15 16 69 16	0 0 4 15 1 20 1 Ki	0 15 35 47 26 123 26 ICKO Yd 12	Yds 0 166 396 641 451 1,654 451 FF RE	Avg 0.0 11.1 11.3 13.6 17.3 13.4 17.3 FURNS Avg 21.2 19.5	22 29 39 46 46 46 46 Lg 34 37	0 1 2 3 0 6 0		0 0 1 1 1 3 1	Yds 0 0 0 4 6 0 2 0 PUI Yds 4 59	Avg 0.0 0.0 -4.0 6.0 0.7 0.0 NT RETUR Avg 2.0 7.4	-4 6 0 6 0 NS Lg 4)))))))
2001 2002 2003 2004 2005 4FL To teele 2001 2002 2003	San Francisco San Francisco San Francisco San Francisco San Francisco Pittsburgh Itals Irs Totals Team San Francisco San Francisco San Francisco	6 16 16 15 16 69 16	0 0 4 15 1 20 1 Ki	0 15 35 47 26 123 26 1CKO Yd 12 19 83	Yds 0 166 396 641 451 1,654 451 FF RETS 5	Avg 0.0 11.1 11.3 13.6 17.3 13.4 17.3 FURNS Avg 21.2 19.5 22.6	22 29 39 46 46 46 46 48 34 37 95t	0 1 2 3 0 6 0		0 0 1 1 1 3 1	Yds 0 0 -4 6 0 2 0 PUI Yds 4 59 12	Avg 0.0 0.0 0.0 -4.0 6.0 0.7 0.0 0.7 0.0 NT RETUR Avg 2.0 7.4	-4 6 0 6 0 0 NS Lg 4 13	C C C C C C C C C C C C C C C C C C C
2001 2002 2003 2004 2005 IFL To teele 2001 2002 2003 2004	San Francisco San Francisco San Francisco San Francisco Pittsburgh stals Team San Francisco San Francisco San Francisco San Francisco San Francisco	6 16 16 15 16 69 16	0 0 4 15 1 20 1 Ki	0 15 35 47 26 123 26 ICKO Yd 12 19 83	Yds 0 166 396 641 451 1,654 451 FF RE 5 7	Avg 0.0 11.1 11.3 13.6 17.3 13.4 17.3 FURNS Avg 21.2 19.5 22.6 19.6	22 29 39 46 46 46 46 34 37 95t 30	0 1 2 3 0 6 0		0 0 1 1 1 3 1	Yds 0 0 -4 6 0 2 0 PUI Yds 4 59 12 21	Avg 0.0 0.0 -4.0 6.0 0.0 0.7 0.0 NT RETUR Avg 2.0 7.4 12.0 10.5	-4 6 0 6 0 NS Lg 4	C C C C C C C C C C C C C C C C C C C
2001 2002 2003 2004 2005 FL To steele 2001 2002 2003 2004 2005	San Francisco San Francisco San Francisco San Francisco Pittsburgh stals rs Totals Team San Francisco San Francisco San Francisco San Francisco Pittsburgh	6 16 16 15 16 69 16	0 0 4 15 1 1 20 1 1 Ki	0 15 35 47 26 123 26 1CKO Yd 12 19 83 19	Yds 0 166 396 641 451 1,654 451 FF RE 5 7 5 6 6 6 3	Avg 0.0 11.1 11.3 13.6 17.3 13.4 17.3 FURNS Avg 21.2 19.5 22.6 19.6 17.7	22 29 39 46 46 46 46 Lg 34 37 95t 30 29	0 1 2 3 0 6 0 TD 0 0		0 0 1 1 1 3 1 1 2 8 1 2	Yds 0 0 -4 6 0 2 0 PUI Yds 4 59 12 21	Avg 0.0 0.0 -4.0 6.0 0.7 0.0 0.7 0.0 NT RETUR Avg 2.0 7.4 12.0 10.5		C C C C C C C C C C C C C C C C C C C
2001 2002 2003 2004 2005 4FL To Steele 2001 2002 2003 2004 2005 4FL To	San Francisco San Francisco San Francisco San Francisco Pittsburgh San Francisco San Francisco San Francisco San Francisco San Francisco San Francisco Pittsburgh San Francisco San Francisco Pittsburgh	6 16 16 15 16 69 16	0 0 4 115 1 1220 1 Killo 6 10 37 10 33 37	0 15 35 47 26 123 26 1CKO Yd 12 19 83 19 5 21.	Yds 0 166 396 641 451 1,654 451 FF RE 5 6 6 6 3 3 3	Avg 0.0 11.1 11.3 13.6 17.3 13.4 17.3 FURNS Avg 21.2 19.5 22.6 19.6 17.7 95t	22 29 39 46 46 46 46 Lg 34 37 95t 30 29	0 1 2 3 0 6 0 TD 0 0	9	0 0 1 1 1 1 3 1 1 2 8 1 2 0 6	Yds 0 0 0 -4 6 0 2 0 PUI Yds 4 59 12 21 0 7.4	Avg 0.0 0.0 0.0 0.0 0.7 0.0 0.7 0.0 NT RETUR Avg 2.0 7.4 12.0 10.5 0.0 13	-4 6 0 6 0 NS Lg 4 13 12 13	TE C
2001 2002 2003 2004 2005 NFL Te Steele 2001 2002 2004 2004 2005 Steele	San Francisco San Francisco San Francisco San Francisco San Francisco San Francisco Team San Francisco	6 16 16 15 16 69 16	0 0 4 15 1 1 20 1 1 Ki	0 15 35 47 26 123 26 1CKO Yd 12 19 83 19	Yds 0 166 396 641 451 1,654 451 FF RE 5 6 6 6 3 3 3	Avg 0.0 11.1 11.3 13.6 17.3 13.4 17.3 FURNS Avg 21.2 19.5 22.6 19.6 17.7	22 29 39 46 46 46 46 Lg 34 37 95t 30 29	0 1 2 3 0 6 0 TD 0 0	9	0 0 1 1 1 3 1 1 2 8 1 2	Yds 0 0 -4 6 0 2 0 PUI Yds 4 59 12 21	Avg 0.0 0.0 -4.0 6.0 0.7 0.0 0.7 0.0 NT RETUR Avg 2.0 7.4 12.0 10.5		TE C
2001 2002 2003 2004 2005 WFL To 2005 2001 2002 2003 2004 2005 WFL To 3004 2005	San Francisco San Francisco San Francisco San Francisco Pittsburgh San Francisco San Francisco San Francisco San Francisco San Francisco San Francisco Pittsburgh San Francisco San Francisco Pittsburgh	6 16 16 15 16 69 16	0 0 4 115 1 1220 1 Killo 6 10 37 10 33 37	0 15 35 47 26 123 26 1CKO Yd 12 19 83 19 5 21.	Yds 0 166 396 641 451 1,654 451 FF RET 5 6 6 6 3 3 3	Avg 0.0 11.1 11.3 13.6 17.3 13.4 17.3 17.2 17.2 19.5 22.6 19.6 17.7 95t 17.7	22 29 39 46 46 46 46 Lg 34 37 95t 30 29	0 1 2 3 0 6 0 TD 0 0	9	0 0 1 1 1 1 3 1 1 2 8 1 2 0 6	Yds 0 0 -4 6 0 2 0 PUI Yds 4 59 12 21 0 7.4 0	Avg 0.0 0.0 0.0 6.0 0.7 0.0 NT RETUR Avg 2.0 7.4 12.0 10.5 0.0 13 0.0	-4 6 0 6 0 NS Lg 4 13 12 13	TO C C C C C C C C C C C C C C C C C C C
0001 0002 0003 0004 0005 IFL To teele ear 0001 0002 0003 0004 0005 IFL To	San Francisco San Francisco San Francisco San Francisco Pittsburgh stals Team San Francisco San Fran	6 116 116 115 116 669 116	0 0 4 4 115 1 220 1 1 1 1 1 1 1 1 1 3 7 1 1 1 3 7 1 1 1 1	0 15 35 47 26 123 26 10CKO Yd 12 19 83 19 5 21.	Yds 0 1666 3966 641 451 1,654 451 1,654 451 55 66 66 33 33 3 RECCE	Avg 0.0 11.1 11.3 13.6 17.3 13.4 17.3 17.4 17.3 17.4 17.3 17.4 17.3 17.7 17.5 17.7 17.7 17.7 17.7 17.7 17.7	22 29 39 46 46 46 46 34 37 95t 30 29 1	0 1 2 3 0 6 0 0 TD 0 0 0 1 0 0	9	0 0 1 1 1 1 1 3 3 1 1 0 2 2 8 8 1 1 2 0 0 0 0 0 0 0 0 0	Yds 0 0 -4 6 0 2 0 PUI Yds 4 59 12 21 0 7.4 0	Avg 0.0 0.0 0.0 0.0 0.0 0.0 0.0 0.0 0.0 0.	.4 6 0 6 0 0 NS Lg 4 13 12 13 - 0 -	10
0001 0002 0003 0004 0005 IFL To teele ear 0001 0002 0003 0004 0005 IFL To teele	San Francisco San Francisco San Francisco San Francisco San Francisco Pittsburgh Itals Team San Francisco San Francisco San Francisco San Francisco San Francisco Pittsburgh Itals SEASON Team	6 116 116 115 116 669 116 116 116 116	0 0 4 4 115 1 1220 1 1 1 1 1 1 1 1 1 1 1 1 1 1 1 1	0 15 35 47 26 123 26 10CKO Yd 12 19 83 19 5 21. 5	Yds 0 1666 396 641 451 1,654 451 1,654 451 FF RE'S 5 5 66 66 66 33 33 33 RECEYds	Avg 0.0 11.1 11.3 13.6 17.3 13.4 17.3 17.4 17.3 17.5 22.6 19.6 17.7 95t 17.7 EIVING Avg Avg	22 29 39 46 46 46 46 Lg 34 37 95t 30 29 1 29	0 1 2 3 0 6 0 TD 0 0 1 1 0	9	0 0 1 1 1 1 1 2 2 8 8 1 1 2 0 0 6 0	Yds 0 0 0 4 6 0 2 0 PUI Yds 4 59 12 21 0 7.4 0 RU	Avg 0.0 0.0 0.0 0.0 0.0 0.7 0.7 0.7 0.0 13 0.0 13 0.0 SHING Avg	-4 6 0 6 0 NS Lg 4 13 12 13	10 0 0 0 0 0 0 0 0 0 0 0 0 0 0 0 0 0 0
0001 0002 0003 0004 0005 IFL To teele ear 0001 0002 0003 0004 0005 IFL To teele	San Francisco San Francisco San Francisco San Francisco San Francisco Pittsburgh Itals Team San Francisco San Francisco San Francisco San Francisco San Francisco Pittsburgh Itals SEASON Team San Francisco	6 116 116 115 116 116 116 116 116 116 11	0 0 4 4 115 1 1220 1 1 1 1 1 1 1 1 1 1 1 1 1 1 1 1	0 15 35 47 26 123 26 ICKO Yd 12 19 83 19 5 21. 5	Yds 0 1666 396 641 451 1,654 451 1,654 451 FF RE' 1 5 5 6 6 6 6 6 3 3 3 3 3 RECE Yds 40	Avg 0.0 11.1 11.3 13.4 17.3 13.4 17.3 17.5 Avg 21.2 19.5 22.6 17.7 95t 17.7 EIVING Avg 20.0	22 29 39 46 46 46 46 1 29 1 29 1 29	0 1 2 3 0 6 0 TD 0 0 1 1 0	9	0 0 1 1 1 1 1 2 2 8 8 1 1 2 0 0 0	Yds 0 0 0 4 6 0 2 0 PUI Yds 4 59 12 21 0 7.4 0 RU	Avg 0.0 0.0 0.0 0.0 0.0 0.0 0.0 0.0 0.0 0.	.4 6 0 6 0 0 NS Lg 4 13 12 13 - 0 -	
0001 0002 0003 0004 0005 IFL To teele ear 0001 0002 0003 0004 0005 IFL To teele 0003 0004 0005 0006 0007 0007 0007 0008 0009 0009 0009 0009	San Francisco San Francisco San Francisco San Francisco Pittsburgh Itals Team San Francisco Pittsburgh Team San Francisco Pittsburgh	6 116 116 115 116 116 116 116 116 116 11	0 0 4 115 1 1 1220 1 1 KI 16 6 10 137 13 3 137 13 137 13 137 13 137 13 137 13 137 13 137 13 137 13 137 13 137 13 137 13 137 13 13 13 13 13 13 13 13 13 13 13 13 13	0 15 35 47 26 123 26 CKO Yd 12 19 83 19 5 21. 5	Yds 0 166 396 641 4511 1,654 451 75 66 6 6 3 3 3 3 8 RECE Yds 40 216	Avg 0.0 11.1 11.3 13.6 17.3 13.4 17.3 13.4 17.3 17.2 17.2 17.2 17.2 17.2 17.2 17.2 17.2	22 29 39 46 46 46 46 Lg 34 37 95t 30 29 1 29 Lg 22 54	0 1 2 3 0 6 0 0 TD 0 0 1 1 0 0 1 1 0	9	0 0 1 1 1 1 1 1 3 3 1 1 2 8 8 1 1 2 0 0 0 0 0	Yds 0 0 0 4 6 0 2 0 PUI Yds 4 59 12 21 0 7.4 0 RU	Avg 0.0 0.0 0.0 0.0 0.0 0.0 0.0 0.0 0.0 0.	.4 6 0 6 0 0 NS Lg 4 13 12 13 - 0 -	10
0001 0002 0003 0004 0005 001 0002 0003 0004 0005 001 0005 0005 0002	San Francisco San Francisco San Francisco San Francisco Pittsburgh Itals Team San Francisco San Francisco San Francisco San Francisco San Francisco San Francisco Pittsburgh Itals SEASON Team San Francisco Pittsburgh Itals Season	6 116 116 115 116 669 116 116 117 118 119 119 119 119 119 119 119 119 119	0 0 4 115 1 1220 1 1 100 100 100 100 100 100 100	0 15 35 47 26 123 26 CKO Yd 12 19 83 19 5 21. 5	Yds 0 1666 3966 641 1,654 451 1,654 451 1,755 66 66 66 66 66 33 33 3 8 RECEI 2166 2266 2266 2266	Avg 0.0 11.1 11.3 13.6 17.3 13.4 17.3 17.2 17.5 17.7 17.7 17.7 17.7 17.7 17.7 17.7	22 29 39 46 46 46 46 46 29 11 29 12 29 12 29	0 1 2 3 0 6 0 TD 0 0 1 1 0 0 1 3 0 0 5	9	0 0 0 1 1 1 1 1 1 1 1 2 2 8 8 1 1 0 0 0 0 0 0 0 0 0 0 0 0 0 0 0 0	Yds 0 0 0 4 6 0 2 0 PUI Yds 4 59 12 21 0 7.4 0 PUI Yds 0 0 0 0 0 0	Avg 0.0 0.0 0.0 0.0 0.0 0.0 0.0 0.0 0.0 0.	.4 6 0 6 0 0 NS Lg 4 13 12 13 - 0 -	10 10 10 10 10 10 10 10 10 10 10 10 10 1
0001 0002 0003 0004 0005 FL To teele ear 0002 0003 0004 0005 FFL To	San Francisco San Francisco San Francisco San Francisco Pittsburgh Itals Team San Francisco Pittsburgh Team San Francisco Pittsburgh	6 116 116 115 116 116 116 116 116 116 11	0 0 4 115 1 1 1 1 1 1 1 1 1 1 1 1 1 1 1 1 1	0 15 35 47 26 123 26 CKO Yd 12 19 83 19 5 21. 5	Yds 0 166 396 641 451 1,654 451 1,654 451 3 3 3 3 8 RECE 7 7 8 40 216 256 216	Avg 0.0 11.1 11.3 13.6 17.3 13.4 17.3 13.4 17.3 17.2 17.2 17.2 17.2 17.2 17.2 17.2 17.2	22 29 39 46 46 46 46 Lg 34 37 95t 30 29 1 29 Lg 22 54	0 1 2 3 0 6 0 0 TD 0 0 1 1 0 0 1 1 0	9	0 0 1 1 1 1 1 1 3 3 1 1 2 8 8 1 1 2 0 0 0 0 0	Yds 0 0 0 4 6 0 2 0 PUI Yds 4 59 12 21 0 7.4 0 0 0 0 0 0	Avg 0.0 0.0 0.0 0.0 0.0 0.0 0.0 0.0 0.0 0.	-4 6 0 6 0 NS Lg 4 13 12 13 - 0 -	10 10 10 10 10 10 10 10 10 10 10 10 10 1
0001 0002 0003 0004 0005 IFL To 0002 0003 0004 0005 IFL To iteele 0002 0003 IFL To iteele 0002 0003 IFL To iteele	San Francisco San Francisco San Francisco San Francisco Pittsburgh Itals Team San Francisco San Francisco San Francisco San Francisco San Francisco San Francisco Pittsburgh Itals SEASON Team San Francisco Pittsburgh Itals Season	6 116 116 115 116 116 116 116 116 116 11	0 0 4 115 1 1 1220 1 KI 16 6 10 0 7 3 3 0 7 3 3 0 0 0 0 KI	0 15 35 47 26 123 26 12 19 83 19 5 21. 5	Yds 0 166 396 641 451 1,654 451 1,654 451 75 5 66 66 33 3 3 RECCE Yds 40 216 256 256 216 256 FF RE	Avg 0.0 11.1 11.3 13.6 17.3 13.4 17.3 17.4 17.3 17.5 17.5 17.5 17.5 17.5 17.7 17.5 17.7 17.7	22 29 39 46 46 46 46 Lg 34 37 95t 30 29 Lg 22 54 54 54	0 1 2 3 0 6 0 0 TD 0 0 1 1 0 0 0 1 3 0	9	0 0 1 1 1 1 1 1 1 2 2 8 8 1 1 2 0 0 0 0 0 0	Yds 0 0 0 4 6 0 0 2 0 PUII Yds 4 5 9 12 21 0 7.4 0 0 0 0 0 PUII Yds 0 0 0 0 PUII Yds 0 0 0 0 0 0 0 0 0 0 0 0 0 0 0 0 0 0 0	Avg 0.0 0.0 0.0 0.0 0.0 0.0 0.0 0.0 13 0.0 0.0 13 0.0 0.0 0.0 0.0 0.0 0.0 0.0 0.0 0.0 0.	.4 6 0 6 0 NS Lg 4 13 12 13 0 -	TI
0001 0002 0003 0004 0005 IFL To 0002 0003 0004 0005 IFL To iteele 0002 0003 IFL To iteele 0002 0003 IFL To iteele	San Francisco San Francisco San Francisco San Francisco Pittsburgh Itals Team San Francisco Pittsburgh Itals SEASON Team San Francisco Pittsburgh Itals It	6 116 116 115 116 116 116 116 116 116 11	0 0 4 115 1 1 1 1 1 1 1 1 1 1 1 1 1 1 1 1 1	0 15 35 47 26 123 26 12 19 83 19 5 5 21. 5	Yds 0 166 396 641 451 1,654 451 1,654 451 75 5 66 66 33 3 3 RECCE Yds 40 216 256 256 216 256 FF RE	Avg 0.0 11.1 11.3 13.6 17.3 13.4 17.3 17.2 19.5 17.7 95t 17.7 95t 17.7 20.0 24.0 23.3 24.0	22 29 39 46 46 46 46 46 29 11 29 12 29 12 29	0 1 2 3 0 6 0 TD 0 0 1 1 0 0 1 3 0 0 5	9	0 0 0 1 1 1 1 1 1 1 1 2 2 8 8 1 1 0 0 0 0 0 0 0 0 0 0 0 0 0 0 0 0	Yds 0 0 0 4 6 0 2 0 PUI Yds 4 59 12 21 0 7.4 0 0 0 0 0 0	Avg 0.0 0.0 0.0 0.0 0.0 0.7 4.0 6.0 0.0 0.7 4.0 6.0 0.0 0.7 4.0 12.0 10.5 0.0 13 0.0 0.0 0.0 0.0 0.0 0.0 0.0 0.0 0.0 0.	-4 6 0 6 0 NS Lg 4 13 12 13 - 0 -	TI () () () () () () () () () (
2001 2002 2003 2004 2005 3004 2005 2003 2004 2005 3004 2005 3004 2005 3004 2005 3004 3006 3006 3006 3006 3006 3006 3006	San Francisco San Francisco San Francisco San Francisco San Francisco Pittsburgh Itals Team San Francisco San Francisco San Francisco San Francisco San Francisco Pittsburgh Itals SEASON Team San Francisco Pittsburgh Itals Team San Francisco Pittsburgh Itals Team San Francisco San Francisco San Francisco Pittsburgh Itals Team San Francisco San Francisco Pittsburgh San Francisco	6 116 116 115 116 116 116 116 116 116 11	0 0 4 4 115 1 1 220 1 KI	0 15 35 47 26 123 26 123 26 123 26 123 19 83 19 5 21. 5	Yds 0 166 396 6411 451 1,654 451 451 1,654 451 75 5 6 6 6 3 3 3 3 3 8 RECE Yds 40 216 256 6 256 6 5 FF RE'	Avg 0.0 11.1.1 11.3 13.6 17.3 13.4 17.3 13.4 17.3 17.2 17.2 17.2 19.5 22.6 19.6 17.7 95t 17.7 17.7 95t 17.7 24.0 23.3 24.0 23.3 24.0 17.7 17.8 17.8 17.8 17.8 17.8 17.8 17.8	22 29 39 46 46 46 46 Lg 34 37 95t 30 29 Lg 22 54 54 54	0 1 2 3 0 6 0 0 TD 0 0 1 1 0 0 1 1 0 0	9	0 0 1 1 1 1 1 1 1 2 2 8 8 1 1 2 0 0 0 0 0 0	Yds 0 0 0 4 6 0 2 0 0 PU! Yds 4 59 12 21 0 7.4 0 0 0 0 PU! Yds 0 0 0 PU! Yds 1 2 1 0 0 0 0 0 0 0 0 0 0 0 0 0 0 0 0 0	Avg 0.0 0.0 0.0 0.0 0.0 0.0 0.0 0.0 0.0 0.	.4 6 0 6 0 NS Lg 4 13 12 13 0 -	10 10 10 10 10 10 10 10 10 10 10 10 10 1
2001 2002 2003 2004 2005 NFL To 5teele 2002 2004 2005 NFL To 5teele POST	San Francisco San Francisco San Francisco San Francisco San Francisco Pittsburgh Itals Team San Francisco San Francisco San Francisco San Francisco Pittsburgh Itals Feam San Francisco Pittsburgh Itals SEASON Team San Francisco Pittsburgh Itals San Francisco Pittsburgh Itals I	6 116 116 115 116 116 116 116 116 116 11	0 0 4 4 115 1 1 220 1 KI	0 15 35 47 26 123 26 123 26 123 26 12 19 83 19 5 21. 5	Yds 0 166 396 641 451 1,654 451 1,654 451 75 5 6 6 6 3 3 3 3 3 8 RECE 256 216 256 216 5 8 0 0	Avg 0.0 11.1 11.3 13.6 17.3 13.4 17.3 17.2 19.5 22.6 19.6 17.7 95t 17.7 24.0 23.3 24.0 FURNS Avg 0.0 0.0	22 29 39 46 46 46 46 Lg 34 37 95t 30 29 Lg 22 54 54 54	0 1 2 3 0 6 0 0 1 0 0 0 13 0	9	0 0 1 1 1 1 1 1 1 1 2 2 8 1 1 0 0 0 0 0 0	Yds 0 0 0 4 6 0 0 2 0 0 PUI Yds 4 59 12 21 0 7.4 0 0 0 0 0 PUI Yds 0 0 0 PUI Yds 0 0 0 PUI Yds 0 0 0 0 0 0 0 0 0 0 0 0 0 0 0 0 0 0 0	Avg 0.0 0.0 0.0 0.0 0.0 0.0 0.0 0.0 0.0 0.	.4 6 0 6 0 NS Lg 4 13 12 13 0 -	10 0 0 0 0 0 0 0 0 0 0 0 0 0 0 0 0 0 0

FOOTBALL STAFF







Walter **Young**

WIDE RECEIVER

HEIGHT 6-4 • WEIGHT 220 • COLLEGE Illinois • BIRTHDATE December 7, 1979
BIRTHPLACE Park Forest, IL • HOW ACQUIRED FA-'06 • NFL EXPERIENCE 2nd Year

[7-0]: Signed with Steelers on Feb.
17, 2006, and allocated to NFL Europe
after spending the last two seasons on
Pittsburgh's practice squad.

2005 (0-0): Spent the season on the Steelers' practice squad.

(0-0): Was signed as a free agent on Sept. 6, 2004, and was placed on the team's practice squad... spent rest of the season on practice squad.

[7-0/0-0]: Was originally selected by Carolina in the seventh round [226th overall] of the 2003 NFL Draft with a choice aquired through Miami...played in seven games and was inactive for seven others after being placed on reserve/injured list (December 20, 2003) with a wrist injury. 9/14 at Tampa Bay: saw first NFL action, contributing on special teams...recorded two special teams tackles. 10/26 vs. New Orleans: received extensive action at WR in place of injured Muhsin Muhammad, who was out with a concussion.

COLLEGE Ended his Illinois career ranked sixth in school history with 147 catches, third with 2,382 receiving yards and tied for third with 15

touchdown catches...chosen All-Big Ten honorable mention by coaches. 2002: Started all 12 games and ranked second on the team with 56 catches for 822 yards and six touchdowns. 2001: Started 11-of-12 games and finished second on the team with 50 catches for 890 yards and eight TDs...became the first Illini athlete to play football and basketball in the same season since 1973. 2000: Started in 7-of-11 games after moving from quarterback to wide receiver midway through season... finished with 27 receptions for 403 yards, including a 127 receiving-yard performance on six catches at Penn State. 1999: Served as a reserve quarterback and saw action at wide receiver as a redshirt freshman...had 14 catches for 267 yards and a touchdown. 1998: Recruited as a quarterback...redshirted...majored in leisure studies/sports management.

PERSONAL Was an All-State and all-area quarterback at Rich East [Park Forest, IL] High...complete 108-of-180 passes for 2,032 yards and 20 TDs with just two INTs in his senior year in 1997...lettered three years in football and basketball...averaged 17 points and 11 rebounds as a junior...Full name: Walter Lee Young, Jr.

			RE	CEIVING					RU	SHING		
Date	Opponent	No	Yds	Avg	Lg	TD		Att	Yds	Avg	Lg	T
9/11	TENNESSEE				PR	ACTICE SQUAR)					
9/18	at Houston				PR	ACTICE SQUAR)					
9/25	NEW ENGLAND				PR	ACTICE SQUAT)					
10/10	at San Diego				PR	ACTICE SQUAL)					
10/16	JACKSONVILLE				PR	ACTICE SQUAL)					
10/23	at Cincinnati				PR	ACTICE SQUAR)					
10/31	BALTIMORE				PR	ACTICE SQUAL)					
11/6	at Green Bay				PR	ACTICE SQUAT)					
11/13	CLEVELAND				PR	ACTICE SQUAT)					
11/20	at Baltimore				PR	ACTICE SQUAI)					
11/28	at Indianapolis				PR	ACTICE SQUAI)					
12/4	CINCINNATI				PR	ACTICE SQUAR)					
12/11	CHICAGO				PR	ACTICE SQUAT						
12/18	at Minnesota				PF	ACTICE SQUAR	3					
12/24	at Cleveland				PR	ACTICE SQUAL						
1/1	DETROIT				PR	ACTICE SQUAL	3					
SEASO	N TOTALS	14	4	- 1	40			19.	-			
POST	SEASON											
1/8	at Cincinnati				PF	ACTICE SQUAI)					
1/15	at Indianapolis				PF	ACTICE SQUAR)					
1/23	at Denver				PF	ACTICE SOUAT	3					
2/5	SEATTLE				PF	ACTICE SOUAL)					
POSTS	EASON TOTALS	1.5							4	1.4	- 4	



WALTER YOUNG

			RE	CEIVING					RU	SHING		
Date	Opponent	No	Yds	Avg	Lg	TD		Att	Yds	Avg	Lg	TD
9/12	DAKLAND				PR	ACTICE	SQUAD			100	10.00	
9/19	at Baltimore				PR	ACTICE	SOUAD					
9/26	at Miami				PR	ACTICE	SOUAD					
10/3	CINCINNATI				PR	ACTICE	SOUAD					
10/10	CLEVELAND				PR	ACTICE	SQUAD					
10/17	at Dallas				PR	ACTICE	SQUAD					
10/31	NEW ENGLAND				PR	ACTICE	SOUAD					
11/7	PHILADELPHIA				PR	ACTICE	SQUAD					
11/14	at Cleveland				PR	ACTICE	SOUAD					
11/21	at Cincinnati				PR	ACTICE	SQUAD					
11/28	WASHINGTON				PR	ACTICE	SQUAD					
12/5	at Jacksonville				PR	ACTICE	SQUAD					
12/12	N.Y. JETS				PR	ACTICE	SOUAD					
12/18	at N.Y. Giants				PR	ACTICE	SOUAD					
12/26	BALTIMORE				PR	ACTICE	SOUAD					
1/2	at Buffalo				PR	ACTICE	SQUAD					
SEASO	N TOTALS										-	
POST	SEASON											
1/15	N.Y. JETS				PR	ACTICE	SQUAD					
1/23	NEW ENGLAND				PR	ACTICE	SQUAD					
POSTS	EASON TOTALS	(4)			-			-			2	

			RE	CEIVING				RU	SHING		
Date	Opponent	No	Yds	Avg	Lg	TD	Att	Yds	Avg	Lg	TD
9/7	JACKSONVILLE				IN	ACTIVE					
9/14	at Tampa Bay	0	0	0.0	-	0	0	0	0.0	_	0
9/28	ATLANTA	0	0	0.0	-	0	0	0	0.0	-	0
10/5	NEW DRLEANS				IN	ACTIVE					
10/12	at Indianapolis				IN	ACTIVE					
10/19	TENNESSEE				IN	ACTIVE					
10/26	at New Orleans	0	0	0.0	-	0	0	0	0.0	-	0
11/2	at Houston	0	0	0.0	-	.0	0	0	0.0	_	0
11/9	TAMPA BAY	0	0	0.0	-	0	0	0	0.0	-	0
11/16	WASHINGTON				111	ACTIVE					
11/23	at Dallas	0	0	0.0	-	0	0	0	0.0	-	0
11/30	PHILADELPHIA	D	0	0.0	-	0	0	0	0.0	-	0
12/7	at Atlanta				11	ACTIVE					
12/14	at Arizona				IN	ACTIVE					
12/21	DETROIT				RE	SERVE/INJURED					
12/28	at N.Y. Giants				RE	SERVE/INJURED					
SEASO	N TOTALS	0	0	0.0	-	0	0	0	0.0	-	0
POST	SEASON										
1/3	DALLAS				RE	SERVE/INJURED					
1/10	at St. Louis				RE	SERVE/INJURED					
1/18	at Philadelphia				RE	SERVE/INJURED					
2/1	New England				RE	SERVE/INJURED					
POSTS	EASON TOTALS		+			*	-	+	4.1	+	

Young's Career Statistics REGULAR SEASON

					RECEI			RL	ISHING				
Year	Team	GP	GS	No	Yds	Avg	Lg	TD	Att	Yds	Avg	Lg	TD
2003	Carolina	7	0	0	0	0.0	-	0	0	0	0.0	-	0
2004	Pittsburgh						PR	ACTICE SOUAD					
2005	Pittsburgh						PR	ACTICE SQUAD					
NFL To	tals	7	0	0	0	0.0	-	0	0	0	0.0	-	0
	onal statistic SEASON	s: Spe	cial Te	ams Ta	ickles (2):2 in 20	03.						

					R	ECEIVIN	G		RUSHING				
Year	Team	GP	GS	No	Yds	Avg	Lg	TD	Att	Yds	Avg	Lg	TD
2003	Carolina						RE	SERVED/INJU	RED				
2004	Pittsburgh						PR	ACTICE SQUAD	1				
2005	Pittsburgh						PR	ACTICE SQUAD					
NFL To	tals			-	(*)	-					-		-

PITTSBURGH Steelers

Steelers First-Year Free Agents





Kyle **Andrews**

LONG SNAPPER

HEIGHT 6-0 • WEIGHT 245 • COLLEGE Ohio State • BIRTHDATE September 10, 1981
BIRTHPLACE Middletown, Ohio • HOW ACQUIRED FA-'06 [2/17/06] • NFL EXPERIENCE 1st Year

PRO Signed by the Steelers on Feb. 17, 2006, and allocated to NFL Europe with Rhein Fire.

COLLEGE Played as Ohio State's long snapper and helped the Buckeyes win the national title in 2002 after making the team as a walk-on in an open tryout. 2004: Played season as team's long snapper. 2003: Played as the team's long snapper. 2002: Played in his first full season with the Buckeyes...helped the team win the national title over Miami (FL). 2001: First game of the 2001 season was in the Outback Bowl vs. South Carolina. 2000: Walked on in an open tryout and earned a place on the roster.

PERSONAL Attended Middletown (Ohio) High School...born in Middletown, Ohio.





Mike Barr

PUNTER

HEIGHT 6-2 • WEIGHT 230 • COLLEGE Rutgers • BIRTHDATE December 8, 1978

BIRTHPLACE Lynchburg, Va. • HOW ACQUIRED FA'06 (2/17/06) • NFL EXPERIENCE 1st Year

PRO Signed with Pittsburgh on Feb. 17, 2006, and was allocated to NFL Europe with the Frankfurt Galaxy.

2005 (0-0): Signed with the Steelers on Feb. 1, 2005, and was allocated to NFL Europe...was in training camp with the Steelers but was released during the preseason.

(0-0): Signed with Pittsburgh on Jan. 15, 2004, and was allocated to the Frankfurt Galaxy of the NFL Europe League...punted 35 times for an average of 37.9...in training camp with the Steelers but was released prior to regular season (Sept. 3, 2005).

(0-0): Was in training camp with the Washington Redskins and N.Y. Jets, but was released both times.

COLLEGE Finished career as one of the top punters in Rutgers history...finished as the all-time leader with 40.2 yards per punt... was second in school history with 251 career punts... Rutgers' all-time leader with 10,096 yards...ranked

fourth all-time in career punts in the Big East. 2002: Led Big East conference with 92 punts and 3,707 yards...had a long kick of 60 yards and dropped 29 kicks inside the 20-yard line...received Scarlet Knights' "12th Man Award." 2001: Set school records for punting average (42.0), total punts (84) and total punting yards (3,526)...was named Most Valuable Special Teams Player....hit a career-long 63 yarder and had 23 punts of 50+ yards...dropped 19 punts inside the 20-yard line. 2000: Punted 58 times for 2,192 yards (37.8 avg.)...dropped 13 punts inside the 20-yard line. 1999: Redshirted. 1998: Saw action as a true freshman when he was pressed into service vs. Boston College...punted 17 times for a 39.5 average.

PERSONAL Averaged 43 yards per punt for 12-2 Brookeville (Va.) High School in 1996 and earned second team All-State honors by Associated Press Coaches Association...also played offensive line and linebacker...had two INTs and scored two defensive TDs...Full name: Mike Barr.





Ulish **Booker**

OFFENSIVE TACKLE

HEIGHT 6-6 • WEIGHT 319 • COLLEGE Michigan State • BIRTHDATE August 14, 1979
BIRTHPLACE West Haven, Conn. • HOW ACQUIRED FA-05 [2/17/06] • NFL EXPERIENCE 1st Year

PRO (0-0): Re-signed with Pittsburgh on Feb.

2005 (0-0): Signed with the Steelers Feb. 1, 2005...
Came to training camp and was released before the beginning of the season...signed to the team's practice squad on Nov. 15 and spent the rest of the season there.

2004 (0-0): Allocated to the NFL Europe League where he started all 10 games at left tackle for the Amsterdam Admirals...helped Amsterdam win World Bowl XIII with a 27-21 victory over the Berlin Thunder on June 11.

2003 (0-0): Signed with the Atlanta Falcons on April 27, 2003, as an undrafted rookie free agent, but was released during training camp...did not play in 2003. COLLEGE Was a two-year starter at left tackle. 2002: Won the Amp Campbell/President's Award as the team's outstanding senior lineman... started first nine games at left tackle and graded over 90 percent for blocking consistency in seven of his starts. 2001: Shared Outstanding Underclass Lineman Award with right tackle Steve Stewart...started all 12 games at left tackle...graded at 90 percent or better in 10 of 12 games... twice received Offensive Player of the Week honors...registered 63 knockdowns. 2000: Earned his first letter after playing in six games and making two starts at left tackle... majored in Family Community Services.

PERSONAL Attended West Haven [Conn.]
High where he was a PrepStar AllAmerican and was named to Super Prep's All-Northeast,
Tom Lemming's Prep Football Report All-East and PrepStar's All-Eastern teams. Full name: Ulish K. Booker.





Shane **Boyd**

QUARTERBACK

HEIGHT 6-1 • WEIGHT 232 • COLLEGE Kentucky • BIRTHDATE November 17, 1982
BIRTHPLACE Lexington, Ky. • HOW ACQUIRED FA'06 [2/17/06] • NFL EXPERIENCE 1st Year

PRO (0-0): Was signed by Pittsburgh on Feb. 17, 2006, and allocated to NFL Europe with the Cologne Centurions.

2005 (0-0): Signed as an undrafted free agent on April 29, 2005, with the Tennessee Titans...was released prior to the regular season.

COLLEGE Played in 36 games while starting 16 at Kentucky...also played receiver and running back during his Wildcats career...finished career with 2,484 passing yards and 13 touchdowns... gained 845 rushing yards on 191 carries (4.2 avg.) and 13 TDs. 2004: Completed 138 passes for 1,328 yards and seven touchdowns...rushed for 297 yards and five TDs.

2003: Became first player in Wildcat history to record a touchdown by rushing, receiving and passing...named to SEC Academic Honor Roll...majored in kinesiology.

PERSONAL Attended Henry Clay (Lexington) High School...named Kentucky Player of the Year by USA Today, Louisville Courier-Journal All-State, Second Team All-State by Associated Press, All-Southeast Region team by PrepStar and received Frank Camp and Roy Kidd Award for top player in Kentucky...four-year letterman in basketball and three-year letterman in baseball...drafted in the 13th round by Minnesota Twins in MLB June 2000 draft....born in Fort Huachuca, AZ...Full name: Shane Anthony Boyd.





Tim **Brown**

CENTER

MEIGHT 6-5 • WEIGHT 313 • COLLEGE West Virginia • BIRTHDATE May 12, 1980
BIRTHPLACE Harrisburg, Pa. • HOW ACQUIRED FA-'06 (2/17/06) • NFL EXPERIENCE 1st Year


PRO (0-0) Re-igned with Pittsburgh on Feb. 17, 2006.

(0-0) Signed by the Houston Texans as an undrafted free agent on April 28...was released and signed to Pittsburgh's practice squad on Oct. 19...finished the season on Pittsburgh's practice squad.

COLLEGE Three-year starter at right tackle for the Mountaineers before moving to center as a senior. 2004: Won All-Big East Conference honors, starting all 12 games. 2003: Gained a sixth season of eligibility after rupturing his Achilles' tendon three days before the season opener. 2002: Started all 13 games at right tackle as a junior. 2001: Played some guard during the preseason before moving to right tackle and starting all 11 games there during

his sophomore campaign. 2000: Played primarily as a backup center as a redshirt freshman. 1999: Broke his left foot early in the season as a true freshman, requiring surgery that forced him to miss the remaining eight games...graduated with a degree in athletic coaching education and is working towards a master's degree.

PERSONAL Attended Harrisburg (Pa.) High School, where he was one of five finalists for the Pennsylvania High School Lineman of the Year award as a senior...named a USA Today honorable mention All-American...named a team captain as a senior...earned letters in basketball, baseball, track, tennis, wrestling and soccer...born in Harrisburg, PA... Full name: Timothy David Brown.





Arnold **Harrison**

LINEBACKER

HEIGHT 6-3 • WEIGHT 241 • COLLEGE Georgia • BIRTHDATE September 20, 1982
BIRTHPLACE Augusta, Ga. • HOW ACQUIRED FA-05 [4/26/06] • NFL EXPERIENCE 1st Year

PRO (0-0/0-0): Re-signed with the Steelers on April 26, 2006.

2005 [0-0/0-0]: Signed as an undrafted free agent but was released prior to the regular season... re-signed to the team's practice squad on Sept. 28... signed onto the team's 53-man roster on Jan. 24 but was inactive for Super Bowl XL.

Was part of team that posted 42-10 record from 2001-04 (sixth best in the country), three straight seasons of 10 or more wins, three straight bowl victories, and three consecutive national top six finishes. 2004: Was named to pre-season All-SEC third team by the SEC Coaches...appeared in nine games, making six starts...missed two games due to a shoulder injury... made 32 tackles, including 20 solo...caused a fumble, recovered another, and recorded a sack...best games vs. Georgia Southern [11 tackles] and Auburn (seven tackles)...recipient of Hickey Endowed Football Scholarship...invited to play in the East-West Shrine and Villages Gridiron Classic post-season all-star games. 2003: Listed as number two SLB at conclusion of spring drills...played in all 14 games including 10 starts...best games vs. South Carolina (seven tackles) and the SEC Championship Game vs. LSU [eight tackles]. 2002: Earned award as the Biggest Defensive Surprise of the Spring...listed as number two MLB at conclusion of spring drills...recipient of J.E. and W.S. Hickey Endowed Football Scholarship... played in nine games but was hampered by shoulder injury much of the second half of the season. 2001: Listed as number three Rush end at conclusion of spring drills...played in nine games, mostly seeing action on special teams...made four tackles and added a quarterback pressure. 2000: Redshirted... majored in economics.

PERSONAL Atlanta Journal-Constitution Class AAA All-State Honorable Mention...Georgia Sports Writers Association AAA All-State Honorable Mention...1998 and '99 Best Defensive Player at Josey High School...four-year letterman, three-year starter...as a senior recorded 77 tackles, 12 sacks, three fumble recoveries, one caused fumble and eight pass beak-ups...as a junior recorded 74 tackles, seven sacks, one interception and five pass break-ups...as a sophomore recorded 70 tackles, four sacks, two caused fumbles and four pass break-ups...also played basketball, golf and track and field...Full name: Arnold Harrison.





Branden Joe FULLBACK

HEIGHT 6-0 • WEIGHT-242 • COLLEGE Ohio State • BIRTHDATE October 12, 1981
BIRTHPLACE Westerville, Ohio • HOW ACQUIRED FA'06 [3/15/06] • NFL EXPERIENCE 1st Year

PRO (0-0): Was signed by the Steelers on March 15, 2006...sat out the 2005 season with a knee injury and did not participate in an NFL camp.

COLLEGE 2004: Lead fullback thrust into a starting halfback position as a senior...rushed 50 times for 162 yards and one touch-down...also had three receptions for 27 yards. 2003: Expected to start at fullback but tore his pectoral muscle while lifting weights in the summer and played only five minutes in the first seven games...carried 27 times for 99 yards [3.7 avg.]...rushed 11 times for 46 yards against Kansas State in the Tostitos Fiesta Bowl. 2002: Played in 13 games and started six times...helped pave the way for the top rated rushing attack that led to the

Buckeyes winning the national championship over Miami (Fla.)...made his first career start against Washington State and had his first carry against Cincinnati. 2001: Played in 12 games, mostly on special teams. 2000: Switched from tailback to fullback...redshirted due to a shoulder injury.

PERSONAL Standout linebacker and running back at Westerville South (Ohio) High...won first-team All-Ohio as a senior...was a USA Today honorable mention All-American...is the son of Vicki Joe and Marvin and Ramona Joe...has an older sister, Brandi, and a younger brother, Blake...Full name: Branden E. Joe.







John Kuhn

FULLBACK

HEIGHT 6-0 . WEIGHT 255 . COLLEGE Shippensburg . BIRTHDATE September 9, 1982 BIRTHPLACE York, Pa. . HOW ACQUIRED FA-'05 [2/17/06] . NFL EXPERIENCE 1st Year

[0-0]: Re-signed with the team on Februaru 17, 2006 after spending part of the 2005 season on the team's practice squad.

2005 [0-0]: Was released by Pittsburgh prior to the start of the season...was signed to team's practice squad on Nov. 30.

Holds 27 school records and four Pennsulvania State Athletic Conference [PSAC] records...he finished his career with 4,685 yards rushing, 910 carries, 53 touchdowns, 5,300 all-purpose yards and 26 games with at least 100 yards rushing, all school records...a three-time First-Team All-PSAC Western Division selection...was a First-Team ESPN The Magazine/College Sports Information Directors of America (CoSIDA) Academic All-American in both 2003 and 2004...was named First-Team Academic All-District II three-straight years...led the team in rushing for the third-straight season as a senior...only player in Shippensburg history to total over 1,000 yards rushing in three-straight seasons, 2004: Totaled 1,487 yards rushing and 14 touchdowns on 293 carries, averaged 5.1 yards per carry and 123.9 yards rushing per game...led the team in scoring with 84 points...totaled 1,641 all-purpose yards, and averaged 136.8 yards per game...chosen as a First-Team American Football Coaches Association (AFCA) All-American,...named Third-Team Associated Press (AP) Little All-American...led Shippensburg to its first PSAC Western Division Championship since 1988 and first appearance in the NCAA Division II Football Championship since 1991, 2003: Named 2003 PSAC Western Division Offensive Player of the Year and First-Team All-PSAC Western Division...totaled 294 carries for 1,500 yards and 21 touchdowns...caught 15 passes

for 187 yards and one score...his 22 total touchdowns made him the NCAA Division II co-leader for scoring and broke the Shippensburg single-season record...also set school records for carries and rushing yardage... named Second-Team All-American by both D2Football. com and Football Gazette...11 consecutive games with at least 100 yards rushing, starting with the last eight games of 2002 and including the first three games of 2003...carried the ball 244-straight times without a fumble to set another record...led the PSAC in scoring, was third in rushing and second in all-purpose yards. 2002: Named First-Team All-PSAC Western Division... led the conference in scoring with 100 points, becoming the first Shippensburg player to reach that mark... tied the school record for touchdowns with 16...set a new school record for rushing uards in a single-season, totaling 1,368 yards, breaking the old record by more than 200 yards...averaged 5.6 yards per carry... in the season finale at California (Pa.), he rushed for 230 yards and broke the PSAC single-game record for rushing touchdowns with six...added 13 catches for 117 yards in receiving, 2001: Earned his first letter as a reserve in 2001...had 80 carries for 330 yards and one touchdown...averaged 4.1 yards per carry...also had four catches for 98 yards receiving for an average of 24.5 yards per catch. 2000: Redshirted ... graduated with a 3.293 grade point average with a degree in Chemistry from Shippensburg in December 2004.

Is the son of Patty Duffy... worked for the Pennsylvania Department of Environmental Protection as a lab technician for two years as a junior and senior...also worked for Johnson & Johnson...Full name: John Kuhn.







Rod **Rutherford**

QUARTERBACK

HEIGHT 6-2 • WEIGHT 223 • COLLEGE Pittsburgh • BIRTHDATE December 12, 1980
BIRTHPLACE Pittsburgh, Pa. • HOW ACQUIRED FA-'05 (2/17/06) • NFL EXPERIENCE 1st Year

PRO (0-0/0-0): Signed by Pittsburgh on Feb. 17, 2006...originally signed with Carolina as an undrafted rookle free agent on April 30, 2004.

2005 (0-0/0-0): Signed to the Steelers practice squad on Oct. 11, 2005...was released on Oct. 25 and resigned to the practice squad on Nov. 7...placed on the reserve/injured list on Jan. 10 with a foot injury.

Panthers practice squad...1/2 vs. New Orleans: Was inactive...completed 6-of-11 passes for 108 yards and no touchdowns with no interceptions for a quarterback rating of 88.4 during the preseason and gained 30 yards on six rushing attempts.

Two-year starter ended career ranked second all-time in school history with 6,724 yards on 458-of-842 passing with 60 touchdowns and 30 interceptions...primary receiver was Larry Fitzgerald, 2004 first-round selection of the Arizona Cardinals...rushed for 880 yards and 12 touchdowns on 419 attempts...stands third all-time in school history with 7,604 yards of total offense. 2003: All-Big East first team choice as a senior after completing 247of-413 passes for 3,679 yards and 37 touchdowns with 14 interceptions...semifinalist for the Davey O'Brien National Quarterback Award...ranked fourth nationally in touchdown passes, eighth with a passing efficiency rating of 157.4, and tenth in total offense with an average of 294.5 yards...led conference in passing efficiency, touchdown passes, passing yards and total offense...37 touchdown passes tied Dan Marino's school record set in 1981...3,829 yards of total offense and 3,679 passing yards established school and Big East conference records. 2002: Second-team All-Big East choice as a junior after completing 192-of-367 passes for 2,783 yards and 22 touchdowns with 12 interceptions...3,181 yards of total offense...ranked second in conference for total offense and touchdown passes. trailing only Miami's Ken Dorsey. 2001: Completed 19-of-59 passes for 262 yards and one touchdown with four interceptions as a sophomore...served as primary reserve and team's short-yardage quarterback... tied for third on the team with six rushing touchdowns on 81 attempts for 255 yards. 2000: Contributed at quarterback, receiver and kick returner as a redshirt freshman...averaged 21.5 yards on 12 kickoff returns for 258 yards...rushed for 77 yards on 20 carries.

Attended Perru Traditional Academy in Pittsburgh, Pa.... three-year starter at quarterback...ended career with 3,852 yards on 220-of-444 passing as a quarterback and 19 interceptions as a defensive back...directed team to record of 33-6, consecutive City League championships as a junior in 1997 and senior in 1998 and a berth in the 1997 Class AAA state championship game...Pennsylvania Player of the Year as a senior after compiling 2,262 yards of total offense and 14 touchdowns...averaged 18.7 points a game in basketball... captured City League championships in the 200-meter individual and 400-meter relay...Single...has one daughter (Raja)...Full name: Roderick Rutherford.





Ronald **Stanley**

LINEBACKER

HEIGHT 6-0 • WEIGHT 244 • COLLEGE Michigan State • BIRTHDATE March 6, 1983
BIRTHPLACE Saginaw, Mich. • HOW ACQUIRED FA-05 [2/17/06] • NFL EXPERIENCE 1st Year

PRO (0-0): Re-signed with Pittsburgh on Feb. 17,

2005 (0-0): Was released by the team following training camp...signed to Pittsburgh's practice squad on Jan. 10, 2006.

Reached double figures in tackles 14 times during his four-year career. 2004: Led the Spartans in tackles (125 total) and ranked second in tackles for losses (9-for-33 yards)... reached the 100-tackle milestone each of the last two seasons (2003-04), with seven stops vs. Hawaii in the season finale, moved into sixth place on MSU's all-time list with 368 career tackles...recorded a career-best 20 tackles, including two for losses (four yards), in the season opener at Rutgers. 2003: Started 12 games at MIKE linebacker...suffered a hamstring injury vs. lowa and sat out the next game vs. Indiana...ranked third on the team in tackles [career-best 101: 55 solos, 46 assists)...recorded six tackles for losses (15 yards), four pass break-ups and caused three fumbles...produced double figures in tackles five times...led the Spartans in tackles on three occasions, moved from outside to middle linebacker during spring drills. 2002: Shared the Jim Adams Award, presented to the team's unsung hero, with tight end Jason Randall...started 11-of-12 games at WILL linebacker...more than doubled his 2001 production, ranking second on the Spartans in tackles with 99 (61 solos, 38 assists)...produced a team-best nine tackles for losses [21 yards]...recorded at least one tackle for loss in six games...played as well as anyone during the second half of the season, averaging 12 tackles per game during a four-game stretch.

2001: Named second-team Freshman All-American by The Sporting News and Football News...started 10 of 12 games as a true freshman at WILL linebacker...recorded 43 tackles [22 solos, 21 assists], including three for losses [6 yards]...produced a season-high seven stops vs. Purdue [2-5] and Notre Dame [4-3]...registered a tackle for loss in each of his last three regular-season games, including sacks in back-to-back games vs. Purdue and Penn State...forced two fumbles...majored in criminal justice.

PrepStar All-American...ranked among the Midwest's top 100 prospects by Tom Lemming (No. 74) and SuperPrep (No. 98) ... rated among the state's top 20 players by Midwest Football Recruiting News (No. 17), Detroit Free Press (No. 18) and The Detroit News (No. 20) ... earned first-team all-state and All-Saginaw Valley Conference honors as a senior...recorded 113 tackles in 2000, including 13 for losses with three sacks...rushed for 1,106 yards and 15 touchdowns as a senior while helping Saginaw [Mich.] High School to a 12-1 record and a trip to the state semifinals...member of the 2000 state champion 4x100 relay team...ran a personal-best 10.8 in the 100 meters...high school and college teammate of former Detroit Lions WR Charles Rogers...is the son of Ronald and Janet Stanley...Full name: Ronald Stanley.





Brandon **Torrey**

OFFENSIVE TACKLE

HEIGHT 6-4 • WEIGHT 295 • COLLEGE Howard • BIRTHDATE May 18, 1983
BIRTHPLACE Durham, N.C. • HOW ACQUIRED FA-'06 [2/17/06] • NFL EXPERIENCE 1st Year

PRO (0-0): Signed by Pittsburgh on Feb. 17, 2006, and allocated to NFL Europe with the Cologne Centurions.

COLLEGE 2005: Started in the HBCV All-Star game in 2005...did not sign with an NFL team. 2004: All-MEAC first-team selection... named the No. 6 guard in Division 1-AA by The Sports Network. 2003: All-MEAC first-team selection...named preseason All-American by The Sports Network...

awarded Metropolitan Player of the Year by the Pigskin Club of Washington, D.C. **2002:** All-MEAC second-team award winner...majored in sociology.

PERSONAL Attended Northern (Durham, NC) High School...lettered in football, basketball and ran cross-country...garnered the Blue and Gold Academic Award and George Watts Award. Full name: Brandon E. Torrey.





lssac **West**

WIDE RECEIVER

HEIGHT 6-0 • WEIGHT 187 • COLLEGE Furman • BIRTHDATE April 5, 1982
BIRTHPLACE Hampton, Va. • HOW ACQUIRED FA'06 (2/17/06) • NFL EXPERIENCE 1st Year

PRO (0-0): Signed by the Steelers on Feb. 17, 2006.

COLLEGE Finished career at Furman as the school's all-time leader in receptions (140) and yards (2,300) and fourth with 16 TDs...set school single season marks for receptions (60) and yards (1,006) as a senior...an all-conference selection...hauled in six TDs leading his team to the

Southern Conference championship and the Division 1-AA playoffs.

PERSONAL Earned all-state honors as a senior, playing eight positions [0B, RB, WR, DB, P, K PR, KR] at Butler (Augusta, GA) High...lettered in baseball, wrestling, tennis and track. Full name: Isaac West III.

MEDIA INFORMATION

Steelers 2006 Draft Picks





Santonio Holmes

WIDE RECEIVER

HEIGHT 5-11 . WEIGHT 189 . COLLEGE Ohio State . BIRTHDATE March 3, 1984 BIRTHPLACE Belle Glade, Fla. . HOW ACQUIRED D1-'06 (#25) . NFL EXPERIENCE Rookie

Was a consistent deep threat for the Buckeyes since stepping into the starting lineup during the later stages of his redshirt freshman season...is a fluid runner with the burst to get to top speed instantly...began his career as a flanker, but came into his own as a junior after shifting to split end...in 36 games at Ohio State, started 28 times... finished fifth in school history with 140 receptions for 2,295 yards and third with 25 touchdown grabs...returned 38 punts for 385 yards [10.1 avg] and a score, adding 19 kickoff returns for 425 yards [22.4 avg]... rushed three times for 18 yards and recorded three solo tackles...touched the ball 200 times during his career, gaining 3,123 all-purpose yards...gained 3,123 all-purpose yards, becoming the 12th Buckeye to gain over 3,000 yards in a career...had at least two receptions in 30 consecutive games. 2005: All-Big Ten Conference first-team selection...shifted to split end, starting every game...led the team with 53 receptions for 977 yards [18.4 avg] and 11 touchdowns...only David Boston (1,436 in 1998), Terry Glenn (1,411 in 1995), Cris Carter (1,127), Michael Jenkins (1,076) and Dee Miller [981 in 1997] gained more yards receiving in a season for the Buckeyes...11 scoring grabs are topped only by Boston (14 in 1997 and 13 in 1998) and Glenn (17 in 1995) on the school's season-record list...returned 11 punts for 141 yards [12.8 avg] and 11 kickoffs for 239 yards (21.7 avg)...scored 66 points and amassed 1,357 all-purpose yards...gained over 100 yards receiving in the Michigan State, Indiana and Notre Dame (Fiesta Bowl) contests...19 of his receptions were good for 20 yards or longer. 2004: Second-team All-Big Ten Conference choice...started all year at flanker. leading the team with a career-high 55 receptions for

769 yards [14.0 avg] and seven touchdowns...rushed twice for 19 yards and scored 48 points...returned 20 punts for 214 yards (10.7 avg) and a score...added 186 yards on eight kickoff returns [23.2 avg], finishing with 1,188 all-purpose yards...gained over 200 yards receiving vs. Marshall...eight of his receptions were for 20 yards or longer. 2003: Saw mop-up duty most of the season, but took over at flanker for the team's final four games when starter, Drew Carter, was lost for the season with a knee injury...finished with 32 receptions for 549 yards and a team-high 17.2-yard average...also scored seven touchdowns...carried once for a one-yard loss, recorded a solo tackle and returned seven punts for 30 yards...had nine catches for 20 yards or longer. 2002: Redshirted as a freshman, performing on the scout team...majored in general studies,

Attended Glades Central (Belle Glade, Fla.) High School ... three-year starter who helped Glades Central to state titles his sophomore and junior years and a 12-1 record his senior campaign...named the MVP of the Outback Steakhouse All-Star Game, after making five catches for 121 yards and a score, also played in the California-Florida All-Star Game...a three-sport star, Holmes also lettered in track and basketball...the track team won the state title his junior year and the basketball team was runner-up his senior season...his 4x400 meter relay team won the state title his junior and senior years...single and has two sons, Santonio III and Nicori, and one daughter (Saniya)...is the son of Patricia Brown and Santonio Holmes, Sr., second cousin of Jacksonville Jaguars All-Pro running back Fred Taylor...resides in Belle Glade, Fla. Full name: Santonio Holmes.

REVIEW

Z







Anthony **Smith**

SAFETY

HEIGHT 5-11 • WEIGHT 192 • COLLEGE Syracuse • BIRTHDATE September 20, 1983
BIRTHPLACE Hubbard, Ohio • HOW ACQUIRED D3a-'06 (#83) • NFL EXPERIENCE Rookie

Recorded 293 tackles during his career, the third-best total by a Syracuse defensive back behind Donovin Darius (379, 1994-97) and Quentin Harris [327, 1998-2001]...his 14 interceptions rank third in school history...holds the school career record with six blocked kicks, surpassing the previous mark of five ... started 35 times in 46 games at Syracuse...he ranks third in school history among defensive backs with 293 tackles [185 solo], adding three sacks for 17 yards and eight stops for losses of 24 yards...recovered five fumbles and caused four others...also ranks third in school annals with 14 interceptions for 171 yards in returns and a touchdown... deflected 17 passes and set a school career record with six blocked kicks, gaining 113 yards on returns with a pair of touchdowns. 2005: Was an All-Big East Conference first-team selection...started every game at free safety, coming up with 71 tackles [50 solo]. three sacks for 17 yards and five stops for losses of 19 yards...recovered three fumbles and caused two others...deflected eight passes and had six interceptions for 73 yards in returns...also blocked a punt, recovering the ball for a 22-yard return, 2004: Was an All-Big East Conference second-team selection...started all year at free safety, finishing third on the team with 85 tackles (49 solo)...had a stop for a two-yard loss and a forced fumble...deflected four passes and intercepted three others for 62 yards in returns, including a touchdown...

blocked three kicks for a total of 47 yards in returns, including a score. 2003: Moved into the starting lineup at free safety, ranking third on the team with a careerhigh 106 tackles (68 solo), the sixth-highest total in a season for a Syracuse defensive back...caused and recovered a fumble...ranked third in the Big East Conference with five interceptions for 37 yards in returns... deflected four passes and blocked two kicks, returning one for a score. 2002: Originally recruited as a running back...appeared in eight games as a reserve free safety for Syracuse...played in every game, leading the special teams coverage units with 31 tackles (18 solo) and two stops for losses of three yards...recovered a fumble and deflected a pass as a reserve free safety... majored in retail and consumer studies.

PERSONAL Attended Hubbard [Oh.] High School...All-Midwest Region selection by Prep Star, adding first-team NEO Island All-District, All-Trumbull County and The Herald 22 honors as a senior and junior...named the team's Best Offensive Back during his final two seasons...had six interceptions, rushed for 1,787 yards and scored 29 touchdowns for an 11-1 team as a senior...posted 45 tackles, six interceptions, ten pass break-ups and rushed for 1,475 yards and 26 touchdowns to garner All-State honors as a junior...is the son of Charlotte and Homer Smith...resides in Hubbard, Ohio...Full name: Anthony B. Smith.





Willie **Reid**

WIDE RECEIVER

HEIGHT 5-10 • WEIGHT 186 • COLLEGE Florida State • BIRTHDATE September 19, 1982 BIRTHPLACE Kathleen, Ga. • HOW ACQUIRED 03b-'06 (#95) • NFL EXPERIENCE Rookie

One of only a handful of Seminoles score touchdowns running, catching and returning the ball...gained 1,063 yards on 69 punt returns, joining Deion Sanders [1,429] yards, 1985-88) as the only players in school history to gain over 1,000 yards in a career...his 1,063 yards rank fourth in Atlantic Coast Conference annals...his punt return average of 15.4 yards broke the old school career record of 14.0 yards and placed him third in ACC annals...his three punt returns for touchdowns in 2005 tied the school season-record first set by Joe Wessel in 1984 and equals the FSU career-record held by Wessel, Deion Sanders and Terrell Buckley (1989-91)...broke the school season record with 522 yards on punt returns in 2004, topping the old mark of 503 yards by Sanders in 1988 and then broke his own season record by totaling 541 yards in 2005...his 541 yards rank second in ACC history behind Steve Suter of Maryland (771 in 2002)...is the only player in ACC annals that gained over 500 yards in punt returns twice in a career, his 180 yards on punt returns vs. Penn State in the 2006 Orange Bowl topped the previous ACC game-record of 167 yards by Don Kelley of Clemson vs. Maryland in 1970 and the old school mark of 159 yards by Leon Washington vs. Wake Forest in 2003. 2005: Member of The NFL Draft Report's All-American Dream Team as a multi-purpose back... started 11 games at split end...finished second on the team with 50 receptions for 634 yards (12.7 avg.) and a touchdown...gained five yards on a reverse and 145 yards on eight kickoff returns [18.1 avg.]...led the conference and ranked fourth in the nation with 31 punt returns for a school season-record 541 yards and a school record-tuing three touchdowns ... ranked second in the ACC with an average of 120.5 all-purpose yards per game...gained 100 yards receiving for the first time in his career vs. Virginia. 2004: Played in 11 games as a reserve receiver...gained 790 all-purpose yards as he

ranked sixth on the team with 15 catches for 186 yards [12.4 avg.], including a touchdown...added 15 yards on a rushing attempt and 67 yards on four kickoff returns [16.8 avg.]...ranked 19th in the nation with a 13.7-yard average on 38 punt returns for a school season-record 522 yards, topping the previous mark of 503 yards by Deion Sanders in 1988. 2003: Played in every game, earning a start at tailback vs. Virginia...began the year at receiver, but moved to tailback after Leon Washington and Lorenzo Booker were injured early in the season... also saw time as a kickoff returner...carried 34 times for 159 yards (4.7 avg.) and a pair of touchdowns...ranked fourth on the team with 20 receptions for 189 yards (9.4 avg.) and a score ... returned three kickoffs for 80 yards [26.7 avg.] and totaled 428 all-purpose yards on 57 touches (32.9 ypg.). 2002: Named the team's Most Improved Player by the coaching staff...spent the season as a running back and was the Seminoles' sixth. leading rusher with 130 yards on 27 carries (4.8 avg.) with a touchdown while appearing in 10 games...also caught six passes for 37 yards and returned one kickoff for 12 yards...suffered a shoulder injury vs. Georgia Tech that sidelined him for three games. 2001: Redshirted...arrived in Tallahassee as a tailback but was moved to receiver before breaking his leg and missing the entire season...was a social science major.

PERSONAL Attended Warner Robins (Ga.) High School...voted the Offensive Player of the Year in the state of Georgia as a senior...named to the All-Southern team by the Orlando Sentinel and earned a BorderWars.com top 100 selection...ran for 5,346 yards and scored 65 touchdowns during his outstanding prep career...gained 1,864 yards on the ground as a senior and rushed for over 2,000 yards and 20 touchdowns his junior season... was also a standout punt returner...resides in Kathleen, Ga...Full name: Willie Louis Reid.





Willie Colon


(pronounced Cologne)

OFFENSIVE TACKLE

HEIGHT 6-3 • WEIGHT 315 • COLLEGE Hofstra • BIRTHDATE April 9, 1983 BIRTHPLACE Bronx, N.Y. • HOW ACQUIRED D4a-'06 (#131) • NFL EXPERIENCE Rookie

COLLEGE 2005: Anchored a line for an of-fense that ranked second in the Atlantic 10 and 15th in I-AA with 429.8 upg...was named third-team All-American by Don Hansen's Football Gazette and also was an All-Atlantic 10 first-team selection, a first-team I-AA All-American as selected by both the Walter Camp Foundation and the American Football Coaches Association (AFCA), and a third-team Sports Network I-AA All-America pick...was also named to the Don Hansen's Football Gazette Northeast Regional First Team as well. 2004: Started all 11 games at right tackle...voted to the All-Atlantic 10 second team...received the Hofstra Hard Hat Award as the Offensive Lineman of the Year...recorded one tackle on an interception return against Rhode Island...received game balls in victories over Rhode Island and Richmond, 2003: Started all 12 games at offensive tackle. 2002: Played in one game (versus Rhode Island) at defensive tackle...Recorded one solo tackle. **2001**: Redshirted...majored in interdisciplinary studies.

PERSONAL Played four years of football, three years of basketball and was a member of the track team for one year at Cardinal Hayes High School in the Bronx, N.Y....played on the Cardinals CHSAA "A" championship team...received the Cardinal Hayes Outstanding Defensive Player Award as a senior...recorded 12 sacks as a senior and eight in each of his sophomore and junior seasons...was voted Most Valuable Player in the Catholic High School All-Star game...has one brother and one sister...is an active member of the Big Brothers Association...enjoys basketball and swimming in his spare time...aspires to have a career in television or radio ...Full name: Willie M. Colon.





Orien **Harris**

(pronounced Or-ee-in)

DEFENSIVE END

HEIGHT 6-3 • WEIGHT 302 • COLLEGE Miami [Fla.] • BIRTHDATE June 3, 1983
BIRTHPLACE Newark, Del. • HOW ACQUIRED D4b-'06 (#133) • NFL EXPERIENCE Rookie

COLLEGE Became the Hurricanes' dominant force in the middle of the defense as a sophomore...blessed with an incredible wingspan and large hands...started 34-of-48 games during his career...excels at pushing the pocket, registering 54 quarterback pressures during his career...21 of his 30 stops behind the line of scrimmage came during his final two seasons. 2005: Associated Press second-team All-American selection...earned All-Atlantic Coast Conference honorable mention...started every game at right defensive tackle...ranked sixth on the team with 40 tackles [18 solo]...produced 3.5 sacks for 15 yards

and 11 stops for losses of 34 yards...credited with nine quarterback pressures and also recovered a fumble... served as one of the team's four captains. 2004: All-ACC honorable mention...named the team's Defensive Lineman of the Year...started every game at right defensive tackle...recorded 44 tackles [17 solo] with 2.5 sacks for 11 yards and 10 stops for losses of 33 yards... credited with 13 quarterback pressures and deflected two passes. 2003: Appeared in 11 games, starting 10 contests [came off the bench vs. Rutgers] at right defensive tackle...collected 39 tackles [14 solo] with four sacks for 23 yards...had eight stops for losses of

PITTSBURGH Steelers 🐳

ORIEN HARRIS

34 yards and 18 quarterback pressures, 2002: Played in every game as a reserve defensive tackle...recorded 36 tackles (14 solo) with a seven-yard sack and 14 quarterback pressures, 2001: Redshirted as a freshman...was a criminology major.

PERSONAL Attended Newark (Del.) High school...rated the nation's top defensive line prospect and earned All-American honors from Football News and Super Prep as a senior... named Delaware's Gatorade Player of the Year, Lineman of the Year and Defensive Player of the Year and earned a National Top 100 selection by The Dallas Morning

News...Rivals.com rated Harris the third-best defensive lineman in the prep ranks...recorded 130 tackles [95 solo], 9.5 quarterback sacks and 70 stops for losses as a senior...he guided the team to a 12-0 record and the 2000 Division I State Championship...finished his career with 496 tackles (331 solo), 33 quarterback sacks and 252 stops behind the line of scrimmage [51 percent of his total]...also excelled in the classroom, graduating with a 3.3 grade-point average...brother, Kwame, was an All-American offensive tackle at Stanford who presently plays for the San Francisco 49ers... resides in Newark, Del....Full name: Orien J. Harris.





Omar **Jacobs**

QUARTERBACK

HEIGHT 6-4 • WEIGHT 224 • COLLEGE Bowling Green • BIRTHDATE March 3, 1984
BIRTHPLACE Delray Beach, Fla. • HOW ACQUIRED D5a-'06 (#164) • NFL EXPERIENCE Rookie

Possesses the quickness of a tailback and the strength and size of a linebacker...is an accurate long-range passer and also shows good touch on his short throws...in just 25 games with the Falcons, Jacobs ranks fifth in school annals with 523 pass completions...his 6,938 yards passing is surpassed only by Brian McClure (10,280) and Josh Harris (7,503) on the school's all-time record chart...his 71 touchdown passes broke the old Falcons career-record of 63 by McClure...completed 64.5 percent of his passes, the second-best career total in Mid-American Conference history behind Toledo's Bruce Gradkowski (71.2 percent, 2002-05) and broke the old school mark of 63.1 percent by McClure...holds the school record and tied the NCAA Division 1-A season-record in 2004 by attempting 224 consecutive passes without throwing an interception, matching a figure first set by Matt Blundin of Virginia in 1991... his four interceptions in 2004 are the lowest figure of any starting quarterback in Mid-American Conference history...his 2004 ratio of touchdowns-to-interceptions (41-to-4) established an NCAA Division 1-A season-record (previous record was held by Billy Volek of Fresno State, with 30 scores and three interceptions in 1999)...his 2004 total of 41 touchdown passes broke the old MAC season-record of 39 by Chad Pennington of Marshall in 1997...his 45 touchdowns that year also

set a conference season-record, surpassing the previous mark of 40, set by Pennington in 1997, Josh Harris of Bowling Green in 2003 and Ben Roethlisberger of Miami [OH] in 2003...ranks third in school annals with 7,389 yards in total offense, topped only by McClure [9,774] and Harris (9,976), 2005; All-Mid American Conference second-team selection...semi-finalist for the Davey O'Brien Award, given to the nation's top quarterback...ranked second in the nation in points responsible for (18.4 pg), 14th in total offense (294.7 ypg) and second in both passing efficiency [150.9] and pass completions per game [21.7 avg.]...completed 195-of-321 passes (60.7 percent) for 2,591 yards, 26 touchdowns and seven interceptions...his 26 scoring strikes rank third on the school's season-record list behind his 41 in 2004 and 27 by Josh Harris in 2003...added 62 yards and a score on 40 carries [1.5 avg.]...gained 2,653 yards in total offense...threw for over 300 yards in five games, twice gaining over 400 yards. 2004: All-American second-team choice by The NFL Draft Report, adding honorable mention from CNN/Sports Illustrated...first-team All-Mid American Conference first-team pick and named MAC Offensive Player of the Year, led the team to a 9-3 record as he led the nation and set school and conference seasonrecords with 41 touchdown passes, topping the old school mark of 27 by Josh Harris in 2003 and the MAC

🧎 ріттѕвиван Steelers

OMAR JACOBS

mark of 39 by Marshall's Chad Pennington in 1999,...his 41 touchdowns are surpassed by only seven players in the history of NCAA Division 1-A football...threw for 4,002 yards on 309-of-462 passes...his 4,002 yards set a school season-record, topping the previous mark of 3,813 yards by Josh Harris in 2003...also joined Byron Leftwich of Marshall [4,268 in 2002 and 4,132 in 2001) as the only players in Mid-American Conference history to throw for over 4,000 yards in a season...his pass completion percentage of 66.9 broke the previous Bowling Green record of 65.8 percent by Harris in 2003...ranked third in the nation with a 165.5 passing efficiency rating...only Pennington of Marshall (171.4 in 1999) and Roethlisberger of Miami of Ohio (165.8 in 2003) had a better passing efficiency rating in a season by a MAC guarterback...his 4,302 yards in total offense was the 17th-best season total in Division 1-A history and ranks third in MAC annals behind Harris (4,643 in 2003) and Roethlisberger [4,597 in 2003]...attempted 224 consecutive passes without an interception, tying the NCAA Division 1-A record first set by Matt Blundin of Virginia in 1991...his four interceptions thrown was the lowest season total by a starting quarterback in school annals...added 300 yards and four scores on 95 carries [3,2 avg.]...registered 218 of the team's 322 first downs for the season (200 passing, 18 rushing)... was sacked only 10 times...his average of 358,5 yards per game in total offense ranked second in the nation... threw for at least 300 yards in 10 games and had at least four touchdown passes in eight contests. 2003: Played in four games, serving as the back-up quarter-back to Josh Harris...completed 19-of-28 passes (67.9 percent) for 345 yards, four touchdowns and no interceptions...carried 18 times for 89 yards (4.9 avg.) and two scores...accounted for 14 first downs passing and six more rushing. 2002: Redshirted as a freshman... was a behavioral science major with an emphasis in physical therapy.

Attended Atlantic Commu-RSONAL Attended Atlantic Commu-nity (Delray Beach, Fla.) High School...standout quarterback who was named the Fort Lauderdale Sun-Sentinel and Boca News Offensive Player of the Year, adding Palm Beach County Amateur Athlete of the Year honors...second-team All-Florida pick, who also earned first-team All-Conference and All-County accolades...named to the "Super 11 Squad" after he threw for 2,670 yards, completed 63 percent of his passes and connected on 28 touchdowns as a senior...gained more than 1,000 yards passing during the playoffs that year, helping the team to a regional championship...also lettered in basketball and baseball... first-team All-County and All-Conference performer in baseball...also excelled academically, being named to the Vocational National Honor Society...named Rotary Student of the Month in 2001...is the son of Barbara Bean and Frank Jacobs...resides in Delray Beach, Fla.... Full name: Omar T. Jacobs.





Charles **Davis**

TIGHT END

HEIGHT 6-6 • WEIGHT 260 • COLLEGE Purdue • BIRTHDATE March 13, 1983
BIRTHPLACE Fraser, Mich. • HOW ACQUIRED D5b-'06 (#167) • NFL EXPERIENCE Rookie

COLLEGE Played in 49 career games for Purdue and made 33 starts...finished his career with 78 receptions for 865 yards [11.1 avg.] with four touchdowns...had most productive season as a junior, posting 34 catches for 416 yards with three touchdowns...also played on the Boilermakers' basketball team. 2005: Played in all 11 games for the Boilermakers, starting seven...finished the season third on the team in receptions with 26 catches for 311 yards [12.0 avg.]...had one touchdown on the season, a season-best 49-yard reception at Minnesota

on Sept. 24...was named to the John Mackey Award (nation's top tight end) Watch List prior to the season. 2004: Named second team All-Big Ten by media and honorable mention by coaches...Academic All-District V...Academic All-Big Ten...appeared in all 12 games, including eight starts...fourth on team with 34 receptions for 416 yards (12.2 average) and three touchdowns... caught first career touchdown pass from eight yards out vs. Wisconsin...finished with career highs of six receptions and 74 yards at Northwestern...had two catches for 68 yards, including career-long 61-yarder

PITTSBURGH Steelers 🐳



for a touchdown, vs. Indiana. 2003: Academic All-Big Ten...appeared in all 13 games, including seven starts... had six receptions for 36 yards (6.0 avg.)...caught season-high two passes for 10 yards at Michigan. 2002: Appeared in all 13 games, including 11 starts...had 12 receptions for 102 yards [8.5 avg.)...caught a season-high three passes for 29 yards at Notre Dame...equaled season high of three receptions for 27 yards vs. Indiana. 2001: Did not play...majored in organizational communication.

PERSONAL Ranked as No. 55 tight end nationally by Rivals.com...rup-

tured tendon in finger limited him to four games as senior...caught five passes for 75 yards (15.0 average)... team captain...caught 23 passes for 317 yards (13.8 avg.) with three touchdowns as a junior...played for two state championship teams...also played basketball... academic all-state...member of National Honor Society...played for Purdue men's basketball team upon return from 2004 Sun Bowl...averaged 2.9 points and 3.1 rebounds in 19 games off the bench...Full name: Charles Suonne Davis Jr.





Marvin **Philip**

CENTER


HEIGHT 6-1 • WEIGHT 307 • COLLEGE California • BIRTHDATE February 3, 1982
BIRTHPLACE Redwood City, Calif. • HOW ACQUIRED D6-'06 (#201) • NFL EXPERIENCE Rookie

Was the anchor of Cal's offen-L sive line the last two years and was largely responsible for the team producing a 2,000-yard rusher in 2004 [J.J. Arrington] and two 1,000-yard runners in 2005 (Marshawn Lynch, Justin Forsett)...was a welcomed addition to the team, having played with the Bears in 2000 before leaving for a Mormon Church mission that kept him away from the game of football for two years...led the team in key blocks/ knockdowns in each of his last two years, earning All-American recognition twice...was twice a finalist for the Rimington Trophy, given to the nation's premier center. 2005: All-American first-team selection by the Associated Press, earning third-team honors from The NFL Draft Report...All-Pac 10 Conference first-team choice... finalist for the Rimington Trophy, given to the best center in college football...named team MVP...started every game at center, helping the offense rank ninth in the nation in rushing, averaging 235.3 yards per game... rated the best center in college football by The Sporting News...posted a team-high 57 key blocks/knockdowns. 2004: Earned All-American honors from Sports Illustrated., All-Pac 10 Conference first-team choice... one of seven finalists for the Rimington Trophy...recipient of the Brick Muller Award as Cal's Most Valuable Offensive Lineman...led the team with 66 key blocks/ knockdowns, paving the way for a team that ranked fifth in the nation in total offense [492.4 ypg], sixth

in rushing (256.8 ypg) and seventh in scoring (36.75 ppg]. 2003: Received the Bob Tessier Award as the team's most improved offensive lineman...after serving as Nolan Bluntzer's understudy at center for the first nine games, reclaimed the starting job he held as a freshman before leaving on his mission, after Bluntzer suffered an ankle sprain, starting the final three contests, led all Cal linemen in pancake blocks and knockdowns during the season [47]. 2002: Served on a Mormon church mission. 2001: Served on a Mormon church mission. 2000: Started several games as a true freshman, gained his first starting assignment just three games into his career at Fresno State...also started vs. Arizona State...was sidelined late in the year by a knee injury, missing the final three contests...majored in American studies.

PERSONAL Attended Oak Ridge [Eldorado Hills, Cal.] High School...started on both sides of the ball, registering 60 tackles, including three sacks as a senior...earned Super Prep All-Far West honors as the No. 78 prospect in the region...also garnered first-team All-County recognition in 1999...superb rugby player who earned team MVP accolades... is the son of Luseane and John Philip...is the cousin of Baltimore Ravens defensive lineman Holoti Ngata... resides in Cameron Park, Calif. Full name: Marvin A. Philip.







Cedric **Humes**

[pronounced h-YOU-ms]

RUNNING BACK

HEIGHT 6-1 • WEIGHT 233 • COLLEGE Virginia Tech • BIRTHDATE August 7, 1983
BIRTHPLACE Virginia Beach, Va. • HOW ACQUIRED D7-'06 (#240) • NFL EXPERIENCE Rookie

Is a powerful runner who is hard to bring down...is effective in short yardage situations due to his leg drive, but has the quickness to turn the corner and gain positive yardage...gained 1,805 yards rushing during his career, ranking 17th on the school's all-time record list...his 21 touchdowns rank 16th on Tech's all-time record chart... gained 2,313 all-purpose yards for the Hokies, an average of 44.5 yards pergame. 2005: Played in 12 games, starting nine contests at tailback...sat out the Maryland game...led the team in rushing with a career-high 752 yards and 11 touchdowns on 162 carries [4.6 avg.]... his 11 scoring runs rank eighth on the school's season-record list...added 71 yards on 10 receptions and scored 66 points...participated in 172 plays, amassing 823 all-purpose yards...ran for over 100 yards in three of his final four contests...winner of the Super Iron Hokie Award for the second consecutive year, given for outstanding performances in the weight room. 2004: Played in every game, starting the first four contests at fullback...finished second on the team with 130 carries for 605 yards (4.7 avg.) and five touchdowns...caught eight passes for 46 yards (5.8 avg.) and recorded a solo tackle,..ran for over 100 yards twice...was a Super Iron Hokie Award winner. 2003: Played in every game as a reserve tailback...carried 65 times for 380 yards (5.8 avg.) and five touchdowns...had four receptions for 31 yards (7.8 avg.) and returned 16 kickoffs for 268 yards (16.8 avg.)...scored 30 points and totaled 679 all-pur-

pose yards. 2002: Performed at fullback during spring drills before moving back to tailback in the fall...ran 16 times for 68 yards [4.2 avg.] and caught seven passes for 76 yards [10.9 avg.], adding a 16-yard kickoff return in 14 games. 2001: Redshirted as a freshman... majored in residential properties/apparel, housing and resource management.

RSONAL Attended Princess Airlie (11). competed as a tailback and linebacker, earning Super Prep and Prep Star All-America honors after rushing for 1,640 yards and 22 touchdowns as a senior...on defense, Humes contributed 87 tackles his senior year with two sacks and eight fumble recoveries that year... ranked ninth overall among Virginia prospects by The Roanoke Times...rushed for 197 yards on just nine carries in one contest as a senior and had 200 yards on 18 attempts in another game...added All-Tidewater, All-District and All-Region honors as a tailback and was also named Conference Offensive Player of the Year that season...gained 1,300 yards and 18 touchdowns rushing and recorded 80 tackles with five interceptions, returning three for scores as a junior...his team posted a 19-5 record in his two years as a starter and made back-to-back appearances in the Group AAA playoffs...also lettered in basketball and track...is the son of Sheria and Alfred Humes...born in Virginia Beach, Va.... Full name: Cedric Akeem Humes.







Zach Baker

Steelers Rookie Free Agents

SAFETY

HEIGHT 6-2 • WEIGHT 212 • COLLEGE East Carolina • BIRTHDATE August 27, 1983 BIRTHPLACE Tucsan, Ariz. . HOW ACQUIRED FA-'06 . NFL EXPERIENCE Rookie

2005: Was ECU's third-leading tackler with 58 stops, 41 of those coming as solo hits...was also credited with two tackles for losses (4 yards), one pass breakup (Tulsa), one fumble recovery (Duke) and three interceptions (two vs. Duke, one vs. West Virginia for a return of 37 yards]... also rushed for 44 yards on a fake punt vs. UCF...recorded a career-high 11 tackles at Tulsa...made eight starts in 2005 and finished his career with 19 total starts [22 games)...opened the season with two interceptions against Mike Schneider against Duke...first pick came in ECU endzone to thwart a potential touchdown...also recorded three solo tackles and recovered a first-half fumble in Duke game...also intercepted Mountaineer quarterback Pat White in the first series of the third quarter, giving ECU field position at the WVU 44-yard line that set up a field goal...recorded his first career rushing attempt with a 44-yard gain in the fourth quarter on a fake punt against UCF...registered third double-digit tackle game of his career by matching a career-best with 11 stops [all solo) against Tulsa (10 vs. Wake Forest on 09/11/04, 11 vs. Southern Miss on 10/23/04]. 2004: Started all 11 games at the free safety position...stood second on unit with 76 tackles, 47 coming on solo hits to earn All-Conference USA honors (third-team)...topped Pirates with five interceptions (Wake Forest, Tulane, Army, Houston and N.C. State) ... credited with two sacks (WFU, Louisville) and five overall stops for lost yardage...had pass breakups against Southern Miss and Army...turned in two double-digit tackle performances, booking a season-best 11 hits vs. Southern Miss in Hattiesburg after picking up 10 stops vs. Wake Forest in home-opener... assisted on six tackles in first career collegiate I-A contest at West Virginia...late third quarter pick against Demon Deacons set up TD to help Pirates close to within seven points...recorded eight tackles vs. Cincinnati and collected four tackles and a sack versus Louisville...collected eight tackles and returned an interception for 27 yards in win over Army...picked off three passes in the last five games (four in last seven)...five interceptions ranked 12th nationally (most at ECU since 1998)... joined ECU program in January, 2004 (early signee) and participated in spring drills. Pima Junior College: A two-time All-Western States Football League selection [2002-03]...earned honorable mention NJCAA All-America honors...tallied 62 tackles and six interceptions as a sophomore (final season).

Starred at Sabino (Ariz.) High School, one of the Tucson area's top prep programs...named to all-city squad...helped lead team to the state title game and 13-1 record as a junior...recorded six interceptions and caught 12 touchdowns passes during senior campaign...son of William and Janet Baker...Full name: Zachary Samuel Baker.






Mark **Brubaker**

(pronounced brew-BAKER)

HEIGHT 6-0 • WEIGHT 189 • COLLEGE East Stroudsburg • BIRTHDATE February 11, 1984
BIRTHPLACE Stouchsburg, Pa. • HOW ACQUIRED FA-'06 • NFL EXPERIENCE Rookie

2005: Earned first-team PSAC honors...converted 14-of-19 field goals as East Stroudsburg made it to the Division II national semifinals before losing to Grand Valley State...kicking for one of the top offenses in the country, made 74-of-79 PATs for a total of 116 points on the year...was a perfect 10-of-10 in field goals inside of 40 yards...kicked a game-winning 42-yard field goal with five seconds remaining in a 23-21 victory over Edinboro...also kicked 36- and 38-yard field goals against the Fighting Scots... booted a 27-yard field goal as time expired against Bloomsburg to force overtime...connected on a careerlong 48-yard field goal against C.W. Post in the NCAA playoffs. 2004: Made 49 PAT's, a school record...made seven PAT's vs. Cheuney...converted all five chances against West Chester in NCAA playoffs...tied his career best with a 47-yard field goal at Mansfield...tallied 82 points. 2003: Earned his second All-PSAC East first-team honor...selected All-Northeast Region honorable mention by D2Football...booted 64 points for third most on the 2003 ESU team...made 6-of-8 field goals including a career-best 47-yarder in season finale at Kutztown...tied the single game Warriors record with nine extra points at Cheyney...connected on all eight PAT's vs. Lenoir-Rhyne. 2002: Made 57.1% of his field goals on 8-of-14 attempts...had a game-winning 38-yard field goal to upset Bloomsburg...kicked another 38-yarder in season-opening win at Mansfield...connected on two for two field goals against both Millersville and Kutztown...majored in sociology/criminal justice.

PERSONAL All-Berks County first team kicker at Conrad Weiser High School...Full name: Mark Anthony Brubaker.





Jon Dekker

TIGHT END

HEIGHT 6-5 • WEIGHT 250 • COLLEGE Princeton • BIRTHDATE May 15, 1983
BIRTHPLACE Greenfield, Wisc. • HOW ACQUIRED FA'06 • NFL EXPERIENCE Rookie

COLLEGE 2005: Started all 10 games at tight end and caught a team-best 32 passes for 367 yards (11.5 avg.)...hauled in four touch-down passes, a personal high, and averaged 36.7 receiving yards per game...tallied at least one reception in every game...had a two-yard touchdown reception and finished with five catches for 69 yards against San Diego...also had touchdown catches against Brown, Cornell and Penn (33-yard TD catch)...posted seven receptions for 71 yards against Harvard. 2004: Started all 10 games at tight end and caught 13 passes for 106 yards...matched a career high with five receptions

against Columbia, including three on the final drive of regulation that eventually forced overtime...caught at least one pass in eight of the final nine games of the season. 2003: Started all 10 games at tight end and caught 19 passes for 287 yards and a touchdown...in his first collegiate game, against Lehigh, caught three passes for 81 yards, including a career-best 39-yard reception...had a breakout performance at Harvard, catching five passes for 73 yards; each of his five receptions gave Princeton a first down, and two of them were fourth-down conversions...first career touchdown reception came against Cornell on a 16-yard pass in





JON DEKKER

the second quarter of a 28-6 win...had at least one reception in eight games and at least two receptions in six games.

Selected to the Wisconsin Footballall-stargame...earned all-state honors as a senior as well as all-area, all-suburban and all-region honors...two-time all-conference selection...two-time captain of his football and basketball team...played in the Wisconsin Basketball all-star game as a senior...conference basketball player of the year as a senior...two-time first-team all-conference selection...two-time recipient of the Milwaukee Journal Sentinal Student Achiever award...won the Brady Scholar Athlete award at his school...Army Reserve Scholar Athlete winner...earned Honor Roll distinction every year...son of Norman and Barbara Dekker...father is an accountant; mother is a clerical assistant...Full name: Jonathan Dekker.





Nick Hagema

(pronounced hag-A-minn)

OFFENSIVE TACKLE

HEIGHT 6-7 * WEIGHT 295 * COLLEGE South Dakota * BIRTHDATE September 9, 1982 BIRTHPLACE New Vienna, Iowa . HOW ACQUIRED FA-'06 . NFL EXPERIENCE Rookie

COLLEGE 2005: Started all 11 games at tack-le for the Coyotes...played a key role as the Coyote offense set numerous offensive records, including scoring a nation-high 49.7 points and a Division II-best 583.3 yards in total offense per game...led by Hagemann, the Coyotes led the NCC and was fourth nationally in rushing at 297.5 yards per game...he was also a member of an offensive line that permitted just 16 sacks and averaged a NCC-best 285,7 passing yards per game...USD scored 77 TDs, which also led NCAA Division II...blocked for All-American running back Stefan Logan, who had three-straight 1,000 yard seasons...earned the Jim Langer Award as the Offensive Lineman of the Game at the Cactus Bowl, the Division Il all-star game. 2004: Named Academic All-NCC ... started in all 11 games for the Coyotes' offensive line. 2003: Named honorable mention Academic All-NCC... received the Offensive Hustle award vs. Minn,-Duluth (Sept. 13), Neb.-Omaha (Sept. 27), and SDSU (Oct. 25). 2002: Starter at left offensive tackle in 11 games ... named honorable mention MVP vs. St. Joseph (Oct. 26)...had outstanding spring as member of USD track and field team...participated in hammer, shot put, and discus...set a school record with a toss of 173'10.50 in the hammer throw at Ron Masanz Invite in Moorhead, Minn...sixth in the shot put (46'07.25) and seventh in hammer throw (147'02) at 2003 NCC Outdoor Meet. 2001: Redshirted.

Earned first-team all-district, all-area, and all-state honors... recorded 52 tackles, 12 tackles for loss, and seven sacks for 81 yards in losses as a senior...helped lead his team to the state semifinal game...coached by Tom Kilburg...two-year starter in basketball and was a state qualifier in the discus in track and field...set the school discus record with a toss of 162'4...named to the Honor Roll six times...son of Jim and Deb Hagemann...Full name: Nicholas Francis Hagemann.

REVI







Mike **Kudla**

LINEBACKER

HEIGHT 6-3 • WEIGHT 265 • COLLEGE Ohio State • BIRTHDATE March 8, 1984
BIRTHPLACE Medina, Ohio • HOW ACQUIRED FA'06 • NFL EXPERIENCE Rookie

2005: Finished the season with a career-high 41 tackles (25 solo)... tied for the team lead with All-American A.J. Hawk in sacks with 9.5...posted a personal-best seven tackles against Illinois and Notre Dame (Fiesta Bowl)...in the bowl win over the Fighting Irish, had three sacks for minus-25 yards...finished the season with a total of 11.5 tackles for loss, which was second behind Hawk... forced his first career fumble in the season-opening victory over Miami (OH). 2004: Began the year penciled in as a starter, but was slowed by a pinched nerve... came off the bench the first half of the season, before taking over as a starter against Indiana in week seven... was a regular from that point on...finished the year with 28 tackles...credited with 6.5 tackles-for-loss and four sacks...had 18 tackles in the last four regular-season games, including a career-high six stops against both Penn State and Purdue...also forced a fumble at Purdue that led to an Ohio State touchdown...sacks came against Wisconsin, Indiana, Purdue and Oklahoma State...injured and did not play against North Carolina State, 2003: Finished the season with nine tackles, including his first collegiate sack against Northwestern... also had a fumble recovery in the end zone against Purdue that was Ohio State's lone touchdown of the day in a 16-13 overtime win over the Boilers...three tackles against Northwestern was his top statistical game... played in all 13 games. 2002: Played a total of 66 minutes and earned his first letter collected 12 tackles. five of which were solo...played a season-high 15 minutes against San Jose State after playing 13 minutes at Northwestern...had a tackle-for-loss in the Kent State game...four tackles against Kent State was his top statistical effort of the year...recovered a fumble against San Jose State in the second quarter and returned it 17 yards to set up an OSU touchdown...came down with a viral infection shortly after the Fiesta Bowl in 2002 and alarmingly lost 40 pounds in a short period of time... was able to make a full recovery, but still missed 2003 spring practice after injuring his shoulder during winter conditioning.

PERSONAL III Associated Press co-Defensive Player of the Year as a senior...also a first-team All-Ohio pick by the AP...recorded 210 tackles, including 27 tackles-for-loss and six sacks...also had an interception...finished his career with 495 total tackles, including 170 as a junior and 115 as a sophomore... played basketball for three years...is the son of Paul and Mary Fran Kudla...has two brothers, Brian and Eric and two sisters, Katie and Emily...Full name: Michael John Kudla.





Mike **Lorello**

SAFETY

HEIGHT 5-11 • WEIGHT 208 • COLLEGE West Virginia • BIRTHDATE October 15, 1984
BIRTHPLACE Powell, Ohio • HOW ACQUIRED FA-'06 • NFL EXPERIENCE Rookie

Three-year starting safety...voted team captain and MVP...first team All-Big East...ESPN.com all-conference...all-ECAC...ranks fifth in WVU career tackles for loss with 31.5...261 career tackles...earned his bachelor degree in December. 2005: Had 82 stops as a senior...forced a Syracuse fumble and had five tackles, two TFLs and a sack...five tackles against Wolford...team-best six tackles in Maryland win with a 10-yard sack...interception in endzone, nine tackles, nine-yard sack in win over East Carolina...five tackles vs. Virginia Tech...interception and six tackles at Rutgers...10 tackles, interception and two passes defensed in Louisville win and was named Big East Player of the Week for his efforts...leading tackler with eight in the Connecticut win and forced a Husky fumble...five tackles in win at Cincinnati...TFL and five tackles in the Pitt victory...leading tackler with eight stops in Sugar Bowl...was named to the Big East honor roll in the East Carolina and Connecticut games, 2004: Starting spur safety...second team All-Big East...third on team with 66 tackles...four tackles, one TFL in win over East Carolina...seven tackles against UCF...fumble recovery, four tackles and one TFL against Huskies ... blocked a Syracuse field goal and had seven tackles...three TFLs were part of eight solo stops against Rutgers...recovered a Scarlet Knights fumble and was named Big East Player of the Week...broke his left arm in Gator Bowl and still recorded six tackles, two TFLs and a sack against Florida State...was the special teams champion against Syracuse...received the Ideal

Mountaineer Man award from WVU coaches and the 2004 Iron Mountaineer Award as the top performer in the winter workout program. 2003: Started at bandit safety as a true sophomore and recorded 106 tackles and 13 TFLs...12 tackles against Wisconsin, including four for a loss of six yards...four TFL is third best on the WVU single-game record list...named Big East Defensive Player of the Week for his efforts...nine tackles, one for loss against East Carolina...13 tackles, 3 TFLs in the Cincinnati game...12 tackles, three passes defensed and a tackle for a loss at Miami...10 tackles, a tackle for a loss and an interception in a win over Rutgers...recovered a fumble that led to WU's first score along with seven tackles in a win over Virginia Tech...11 tackles in win over UCF...left the Syracuse game with a right foot sprain...five solo stops against the Orange...10 tackles and a 14-yard sack in the Gator Bowl. 2002: Played free Bandit as a true freshman and saw special teams action...started against Rutgers and made three tackles...two tackles and a tackle for a loss in the bowl game against Virginia...earned his bachelor's degree in December.

PERSONAL Product of Kilbourne High...was a semifinalist in all divisions of football for the Draddy Trophy and National Football Foundation Scholar-Athlete Awards with 3.17 GPA in finance...Athletic Director's Academic Honor Roll...four-year letterman. Full name: Michael Raymond Lorello.





Grayling **Love**

OFFENSIVE GUARD

HEIGHT 6-3 • WEIGHT 296 • COLLEGE Arizona State • BIRTHDATE September 30, 1983 BIRTHPLACE Lansing, Mich. • HOW ACQUIRED FA-'06 • NFL EXPERIENCE Rookie

Established himself as one of the most elite student-athletes in the nation...was versatile on the field, having played every offensive line position throughout his Sun Devil career, and was dominant in the classroom, having twice earned first-team Pac-10 All-Academic honors...earned All-Pac-10 honors in each of his final three seasons... earned multiple team, conference and national honors for excellence in academics, sportsmanship and humanitarianism...started 31-of-45 career games...did not miss a game until the eighth game of his senior season... ASU ranked in the top 20 in the nation in passing offense [ninth in 2002, 20th in 2003, fifth in 2004 and third in 2005) throughout his career. 2005: Despite missing the final five games of the season due to injury, he earned second team All-Pac-10 honors, his third consecutive all-conference selection...started at center in each of the seven games in which he played...was named first team Academic All-Pac-10 for the second straight year... was one of three players in the Pac-10 to be named to the all-conference and all-academic teams...was a finalist for the Draddy Trophy, which is regarded as the "Academic Heisman"...was named one of eight finalists for the 2005 ARA Sportsmanship Award...earned the Pat Tillman Valor Award, formerly the Sun Devil Valor Award at the team's year-end banquet...was also a co-winner of the Cecil Abono Co-Captain Award at the year-end banquet ... anchored an offensive line that helped ASU finish with the second-ranked total offense in the nation with 537.6 total yards per game...the Sun Devils also rushed for 18 touchdowns, after only six scores on the ground in 2004, earned his undergraduate degree in finance prior to the start of the season...was on the preseason watch list for the Rotary Lombardi Award, which is annually awarded to the nation's top lineman...was also one of 36 preseason candidates for the Outland Trophy, which is awarded to the nation's top interior lineman...was named a preseason second-team All-American and firstteam All-Pac-10 selection by Athlon Sports...was ranked as the third-best center in the nation by The Sporting News. 2004: Started all 12 games...started six games at left tackle and six at right guard...earned first-team All-Pac-10 honors, the second all-league selection of his career...named to the Rivals.com All-Pac-10 squad...was also a first-team Pac-10 All-Academic selection...was one of two players in the Pac-10 to be named to the all-conference and all-academic first teams...was the winner of ASU's Outstanding Offensive Lineman Award at the season-end banquet...key contributor on a passing offense that led the Pac-10 and ranked fifth in the nation at 317.3 yards per game...ASU also finished third in the league and 16th in the nation in total offense (435.4 upg) and fourth in the Pac-10 and 32nd in the country in scoring offense [29.3 ppg]. 2003: Played in all 12 games with 11 starts...earned second-team All-Pac-10 honors...won the inaugural Pac-10 Sportsmanship Award...winner of the team's Mike Bartholomew Most Improved Offensive Player award...became a fixture at right tackle...key contributor on an offensive line that ranked third in the Pac-10 in sacks allowed (24), 2002: Played in all 14 games, getting a starting nod against North Carolina...filled in at right tackle after most of his prior experience was at center...earned Academic All-Pac-10 Honorable Mention honors. 2001: Redshirted...majored in finance.

A 2001 graduate of Valley High ERSONAL A 2001 graduate of Valley High School in Sacramento, Calif.... listed as the No. 16 offensive lineman in the West bu PrepStar Magazine...CBS Sportsline Preseason All-American...2000 All-Delta League on defense...2000 Socramento Bee All-Metro First-Team Offense...2000 Student Sports Magazine all-state second team on offense for seniors...selected for the 2000 California-Florida All-Star game...two-time team captain in 1999 and 2000...helped Valley High to the 1999 Delta League Co-Championship... was an all-league selection on offense in 1999...Sacramento Bee second team on offense in 1999...1999 Cal-Hi Magazine All-State First-Team on offense for juniors... talented two-way player...selected to attend the 2001 National Student Leadership Conference...father is the late Grayling Love...mother is Catherine (teacher)...has a sister, Aubrey [25], and a brother, Jerome [16]...his sister, Aubrey, played softball (catcher) at Morgan State University and was a three-year team MVP...served as a referee, coach and player since 1995 for the Christian Youth Basketball League...Full name: Grayling Anthony Love.





Anthony **Madison**

CORNERBACK


HEIGHT 5-9 • WEIGHT 180 • COLLEGE Alabama • BIRTHDATE August 8, 1981
BIRTHPLACE Thomasville, Ala. • HOW ACQUIRED FA-'06 • NFL EXPERIENCE Rookie

Graduated in 2004 and was on the 2005 Rivals.com All-Bowl Team. 2005: By graduating prior to the season, earned his senior year of eligibility and he started every game for the Tide pushing his consecutive games started streak to 37...recorded 42 tackles on the season and five pass break-ups...played a total of 616 snaps, including a season-high 65 in the Cotton Bowl against Texas Tech...recorded nine tackles against LSU and six tackles against Ole Miss...helped anchor a defense that ranked first in the nation in scoring defense, second in total defense, fifth in pass defense, fifth in pass efficiency defense and ninth in rushing defense. 2004: A starter in every game, earned back his true senior year of play in 2005 by earning his degree in December...participated in 631 snaps on the season, closing the regular season with 21 tackles and a team-leading four interceptions for 22 yards...also had one stop behind the line of scrimmage for four yards and a team-best 10 pass break-ups...had interceptions against Western Carolina, South Carolina and Auburn and had a season-high four tackles against LSU...also blocked a punt against Kentucky...started 24 consecutive games. 2003: A 13-game starter for the Tide...played 793 snaps on the season...had 59 tackles, one stop behind the line (two yards), one interception for 29 yards and three pass break-ups...also had a fumble recovery and a blocked kick...his interception

came against Arkansas, his fumble recovery against Tennessee and the blocked kick was a field goal block against Hawaii...had eight tackles against Oklahoma and a career-high 11 against Auburn. 2002: Played in every game, earning starts against Georgia and Vanderbilt...had 11 tackles on the season, including one stop behind the line for one yard...had six pass break-ups... played 279 snaps on the season, including a high of 50 in the Arkansas game...had a career-high four tackles against Arkansas...following spring practice, Tide coaches named him winner of the "Jerry Duncan I Like to Practice" award. 2001: Did not see varsity action... marketing major.

PERSONAL During his high school career at Thomasville, played quarterback, wide receiver, running back, defensive back and returned kicks...was a two-time all-state pick and once had over 400 all-purpose yards in a game, scoring five touchdowns...his career stats include 14 interceptions and over 4,000 yards of offense...participated in the Alabama-Mississippi All-Star game... played basketball, where he also earned all-state honors and ran track...the son of Robert and Estelle Madison, Anthony has one brother and six sisters... Full name: Anthony David Madison.







Scott **Paxson**

DEFENSIVE TACKLE

HEIGHT 6-4 • WEIGHT 292 • COLLEGE Penn State • BIRTHDATE February 3, 1983
BIRTHPLACE Philadelphia, Pa. • HOW ACQUIRED FA-'06 • NFL EXPERIENCE Rookie

2005: Started 10 games at defensive tackle, including the Orange Bowl...posted 44 tackles (25 solo) on the year, including a season-high seven in the win over USF...added six tackles in the win over Florida State in the Orange Bowl...had three sacks and 10.5 tackles for loss...recovered one fumble and helped the Nittany Lions rank among the NCAA's best in total defense. 2004: Had a breakout campaign in which he led the nation with five blocked kicks, tied for the team lead with three sacks (minus-17 yards) and ranked third in tackles for loss (8.5 for minus-31 yards)...started in all 11 games and recorded 33 tackles (16 solo), three pass breakups and forced a fumble as he became a powerful force in the middle of the defensive line...was a big factor in Penn State ranking in the top 10 in total and scoring defense and emerging as the nation's only team to not allow more than 21 points in a game all season... was a disruptive force at Minnesota, getting his hands on two field goal attempts to go with three tackles, a tackle for loss and a pass breakup...blocked a field goal in the season-opening win over Akron, got his hands on a field goal at Ohio State and added another blocked field goal along with four tackles, a pass breakup and a tackle for loss against Northwestern...made at least one impact play (recording a TFL, sack or a blocked kick) in 10-of-11 games...posted a career-high five tackles and a sack against lowa and five tackles and two TFL at Indiana...was on the field for 506 plays on

defense and special teams, with a season-high 63 plays against the Hoosiers, 2003: In his first season at defensive tackle, Paxson played in the final 11 games and earned his first career start, against Purdue...made very good strides as the season progressed...made 13 tackles, including 2.5 for losses, with one sack... also blocked two kicks, a fourth-quarter field goal at Nebraska and a PAT attempt at lowa...made three stops against Boston College, including his first career sack, and two hits on four other occasions...was on the field for 306 snaps on defense and special teams, topped by 55 plays at Nebraska. 2002: In his first season on the field, Paxson made good progress, playing in the final nine games of the season...an outside linebacker, he saw action on special teams and defense, recording one solo tackle...was on the field for 70 plays. 2001: Redshirted...majored in crime, law and justice.

PERSONAL Was a three-year starter at Roman Catholic High School, playing tight end, defensive end and linebacker...as a senior, he recorded 76 stops [23 for loss], including 15 sacks, and recovered four fumbles...also made 34 catches for 386 yards and scored six touchdowns...earned first-team All-Catholic League and all-area honors from the Philadelphia Inquirer and Philadelphia Daily News...as a senior, Paxson was an Associated Press first-team big school all-state selection and also participated in the Big 33 Classic...Full name: Scott M. Paxson.

STEELERS

HISTOR





lssac Smolko

TIGHT END

HEIGHT 6-5 • WEIGHT 257 • COLLEGE Penn State • BIRTHDATE February 28, 1983
BIRTHPLACE Youngstown, Ohio • HOW ACQUIRED FA-'06 • NFL EXPERIENCE Rookie

2005: Started 11 games at tight end... caught 13 passes for 192 yards (14.8 avg.) on the year...had a season-best two catches for 24 yards against Michigan in the Nittany Lions' only loss of the season...hauled in two passes for 21 yards in the Orange Bowl victory over Florida State. 2004: Started every game and improved each week, providing consistently strong play for the inexperienced position...was third on the squad with 21 receptions for 192 yards [9.1 avg.] and two touchdowns...was on the field for 660 snaps, the second-highest total among offensive players, topped by 74 against UCF...made a touchdown catch at Minnesota and followed with a career-high seven grabs for 44 yards against Purdue...had four catches for 33 yards and a score against Northwestern and two receptions for 24 yards in the win at Indiana. 2003: Saw his role take on more urgency in the season's third game when Casey Williams suffered a season-ending injury...went on to play in every game, making a three-yard touchdown catch at Purdue, and improving throughout the season...was on the field for 117 snaps, led by 22 at Michigan State. 2002: Battled Andrew Richardson for the No. 3 spot at tight end for most of the season...was on the field for 23 plays, but did not have any receptions, **2001:** Redshirted.

Player-of-the-Year Smolko attended Springfield Local High School, where he was a standout on the football, basketball and baseball teams...became the school record-holder by starting 45 football games for the Tigers...caught 58 passes for 861 yards and nine touchdowns in his career...on defense, he accumulated 286 tackles, 30 sacks and one interception, with 105 tackles and 12 sacks coming in his senior season...following his senior year, was named the All-Ohio Defensive Player-of-the-Year and Northeast Ohio Defensive Player-of-the-Year as well as first-team all-state and all-league...as a junior, Smolko was named first-team All-Northeast Ohio and all-league...led the Tigers to their first undefeated regular-season in school history and two Inter-county League titles...was invited to play in the 2001 Big 33 Classic...has two older sisters, Lori and Carrie...his parents, Joseph and Marie, own and operate a farm...Full name: Isaac Joseph Smolko.





Lee Vickers

DEFENSIVE END

HEIGHT 6-6 • WEIGHT 270 • COLLEGE North Alabama • BIRTHDATE March 13, 1981
BIRTHPLACE Athens, Ala. • HOW ACQUIRED FA-'06 • NFL EXPERIENCE Rookie

COLLEGE 2005: Posted 28 tackles on the defensive line with 2.5 tackles for loss [17 yards]...had 1.5 sacks for 13 yards and added one pass break-up and forced one fumble. 2004: Made seven tackles as a defensive lineman. 2003: Played several defensive positions for the Lions in 2003 and finished with six tackles [five solo]. 2002: Played in nine games with eight starts as a defensive end for the Lions...recorded 26 tackles (nine solo)...also had three tackles for loss of three yards. Junior College:

Transferred to UNA from Calhoun Community College in Decatur, Alabama...majored in professional biology.

PERSONAL Played quarterback at Athens High School...helped lead the Golden Eagles to state playoffs in 1997, 1998 and 1999...was named all-county punter and all-area punter in 1999...son of Jim and Sheila Vickers...has three brothers...married, Delana, with one daughter, Jillian Grace...Full name: James Lee Vickers II.

2006 Steelers Alphabetical Roster

PITTSBURGH Steelers

No.	Name	Pos.	Ht.	Wt.	Birthdate	Exp.	College	Hometown	How Acquired 200	5GP/G
	Allen, Marvin	WR	5-10	185	3/5/83	1	n/a	London, England	NFLEL-06	0/0-
45	Andrews, Kyle	LS	5-11	254	9/10/81	1	Ohio State	Middletown, OH	FA-'06	0/0
93	Bailey, Rodney	DE	6-3	305	10/7/79	6	Ohio State	Cleveland, OH	FA-'06	8/
82	Baker, Eugene	WR	6-1	167	3/18/76	4	Kent State	Monroeville, PA	FA-'06	0/
28	Baker, Zach	S	6-2	212	7/27/83	R	East Carolina	Tucson, AZ	FA-'06	N/
		P	6-2							
6	Barr, Mike			230	12/8/78	1	Rutgers	Lynchburg, VA	FA-'06	0/0
16	Batch, Charlie	ÓВ	6-2	216	12/5/74	9	Eastern Michigan	Homestead, PA	FA-'02	4/
69	Booker, Ulish	10	6-6	319	8/14/79	1	Michigan State	West Haven, CT	FA-'05	0/
8	Boyd, Shane	QB	6-1	535	9/17/82	1	Kentucky	Lexington, KY	FA-'06	0/0
72	Brooks, Barrett	TO	6-5	325	5/5/72	12	Kansas State	St. Louis, MD	FA-'03	16/
65	Brown, Tim	C	6.5	313	5/12/80	1	West Virginia	Harrisburg, PA	FA-'05	0/
9	Brubaker, Mark	K	6.0	189	2/11/84	R	East Stroudsburg	Stouchsburg, PA	FA-'06	N/
23	Carter, Tyrone	S	5-8	195	3/31/76	7	Minnesota	Pompano Beach, F	L FA-'04	16/
25	Clark, Ryan	S	5-11	205	10/12/79	5	Louisiana State	Merraro, LA	UFA (Was)-'06	13/1
21	Colclough, Ricardo	CB	5-11	195	4/18/82	3	Tusculum	Sumter, SC	D2-'D4	14/
74	Colon, Willie	OT	6-3	315	4/9/83	R	Hofstra	Bronx, NY	D4a-'06	N/
				-						
87	Davis, Charles	TE	6-6	260	3/13/83	R	Purdue	Fraser, MI	D5b-'06	N/
88	Dekker, Jon	TE	6.5	250	5/15/83	R	Princeton	Greenfield, WI	FA-'06	N/
44	Easlick, Doug	FB	5-11	243	12/4/80	5	Virginia Tech	Marlton, NJ	FA-'06	0/
79	Essex, Trai	OT	6-4	324	12/5/82	2	Northwestern	Fort Wayne, IN	D3-'05	6/
66	Faneca, Alan	OG	6-5	307	12/7/76	9	Louisiana State	New Orleans, LA	D1-'98	16/1
51	Farrior, James	LB	6.2	243	1/6/75	10	Virginia	Ettrick, VA	UFA (NYJ)-'02	14/1
50	Foote, Larry	LB	6-1	239	6/12/80	5	Michigan	Detroit, MI	D4-'02	16/1
94	Frazier, Andre	LB	6-5	234	6/29/82	2	Cincinnati	Cincinnati, OH	FA-'05	11/0
17	Gardocki, Chris	P	6-1	192	2/7/70	16	Clemson	Stone Mountain, G		16/
53	A CONTRACTOR OF THE PARTY OF TH	LB	6-4	243	1/10/77	7	Colorado State			
	Haggans, Clark							Torrance, CA	05a-'00	13/1
67	Hagemann, Nick	OT	6-7	295	9/9/82	R	South Dakota	New Vienna, IA	FA-'06	N/
98	Hampton, Casey	DT	6-1	325	9/3/77	6	Texas	Galveston, TX	D1-'01	16/1
71	Harris, Orien	DE	6-3	305	6/3/83	R	Miami (Fla.)	Newark, DE	D4b-'06	N/
97	Harrison, Arnold	LB	6-3	241	9/20/82	1	Georgia	Augusta, GA	FA-'05	0/0
92	Harrison, James	LB	6-0	242	5/4/78	3	Kent State	Akron, OH	FA-'04	16/
64	Hartings, Jeff	C	6-3	295	9/7/72	11	Penn State	St. Henry, OH	UFA (Det)-'01	16/1
34	Haynes, Verron	RB	5-10	222	2/17/79	5	Georgia	Bronx, NY	05-'02	14/
30	Humes, Cedric	RB	6-1	233	8/7/83	R	Virginia Tech	Virginia Beach, VA	D7-'06	N/
76	Hoke, Chris	DT	6-2	305	4/6/76	6	Brigham Young	Long Beach, CA	FA-'02	15/
10	Holmes, Santonio	WR	5.11	189	3/3/84	R	Ohio State			
29				-			- Thirthe course	Belle Glade, FL	01-'06	N/
	Iwuoma, Chidi	CB	5-9	184	2/19/78	6	California	Pasadena, CA	FA-'02	15/
4	Jacobs, Omar	QB	6-4	224	3/3/84	R	Bowling Green	Delray Beach, FL	D5a-'06	N/
38	Joe, Branden	FB	6-0	242	10/12/81	1	Ohio State	Westerville, OH	FA-'06	0/
99	Keisel, Brett	DE	6-5	285	9/19/78	5	Brigham Young	Greybull, WY	D76-'02	16/
68	Kemoeatu, Chris	06	6-3	344	1/4/83	1	Utah	Kahuka, HI	06-'05	0/1
90	Kirschke, Travis	DE	6-3	298	9/6/74	10	UCLA	Highland Ranch, C	0 UFA (SF)-'04	16/
35	Kreider, Dan	FB	5-11	255	3/11/77	7	New Hampshire	Mount Joy, PA	FA-'00	16/
57	Kriewaldt, Clint	LB	6-1	248	3/16/76	8	Wisc-Stevens Point	Shiocton, WI	UFA (Det)-'03	16/
46	Kudla, Mike	LB	6.3	265	3/8/84	R	Ohio State	Medina, OH	FA-'06	N/
42	Kuhn, John	FB	6-0	255	11/9/82	-50		A STATE OF THE STA		
						1	Shippensburg	York, PA	FA-'05	0/
31	Logan, Mike	S	6-1	211	9/15/74	10	West Virginia	Pittsburgh, PA	UFA (Jax.)-'01	12/
45	Lorello, Mike	S	5-11	208	10/15/84	R	West Virginia	Powell, OH	FA-'06	N/
61	Love, Grayling	OG	6-3	296	9/30/83	R	Arizona State	Lansing, MI	FA-'06	N/
37	Madison, Anthony	CB	5-9	180	10/8/81	R	Alabama	Thomasville, AL	FA-'06	N/
89	Mays, Lee	WR	6-2	193	11/18/78	4	Texas-El Paso	Houston, TX	FA-'05	0/
20	McFadden, Bruant	CB	6-0	190	11/21/81	2	Florida State	Hollywood, FL	D2-'05	12/
83	Miller, Heath	TE	6-5	256	10/22/82	. 2	Virginia	Swords Creek, VA	D1-'05	16/1
81	Moreu, Sean	WR	5-11	200	2/26/76	5	Brown	Marshfield, MA	FA-'04	15/
11	Morgan, Quincy	WR	6-1	215	9/23/77	6	Kansas State	Dallas, TX	UFA (Dal)-'05	16/0
96	Nua, Shaun	DE	6-5	280	5/2/81	1				
							Brigham Young	Pago Pago, Am. Sa		0/
56	Okobi, Chukky	3	6-1	305	10/18/78	6	Purdue	Pittsburgh, PA	D5-'01	16/
39	Parker, Willie	RB	5-10	209	11/11/80	3	North Carolina	Clinton, NC	FA-'04	15/1
74	Paxson, Scott	DT	6-4	292	2/3/83	R	Penn State	Philadelphia, PA	FA-'06	N/
55	Philip, Marvin	E	6-1	307	2/3/82	R	California	Redwood City, CA	D6'-06	N/
43	Polamalu, Troy	S	5-10	207	4/19/81	4	Southern California	Tenmile, OR	D1-'03	16/1
55	Porter, Joey	LB	6-3	250	3/22/77	8	Colorado State	Bakersfield, CA	D3a-'99	16/1



2006 Steelers Alphabetical Roster

No.	Name	Pos.	Ht.	Wt.	Birthdate	Exp.	College	Hometown I	How Acquired 2	005GP/GS
3	Reed, Jeff	K	5-11	225	4/9/79	5	North Carolina	Charlotte, NC	FA-'02	16/0
15	Reid, Willie	WR	5-10	186	9/19/82	R	Florida State	Kathleen, GA	D3b-'06	N/A
7	Roethlisberger, Ben	QB	6-5	241	3/2/82	3	Miami (OH)	Findlay, OH	D1-'04	12/12
5	Rutherford, Rod	QB	6-2	223	12/12/80	1	Pittsburgh	Pittsburgh, PA	FA-'05	0/0
95	Seigler, Richard	LB	6-2	238	10/19/80	2	Oregon State	Las Vegas, NV	FA-'05	0/0
73	Simmons, Kendall	OG	6-3	315	3/11/79	5	Auburn	Ripley, MS	D1-'02	16/16
91	Smith, Aaron	DE	6-5	298	4/9/76	8	Northern Colorado	Colorado Springs, I	0 D4-'99	16/16
27	Smith, Anthony	S	5-11	192	9/20/83	R	Syracuse	Hubbard, OH	D3a-'06	N/A
77	Smith, Marvel	OT	6-5	321	8/6/78	7	Arizona State	Oakland, CA	D2-'00	12/12
48	Smolko, Isaac	TE	6-5	257	2/28/83	R	Penn State	Youngstown, OH	FA-'06	N/A
22	Staley, Duce	RB	5-11	242	2/27/75	10	South Carolina	Columbia, SC	UFA (Phi)-'0	4 5/1
47	Stanley, Ronald	LB	6-0	244	3/6/83	1	Michigan State	Saginaw, MI	FA-'05	0/0
78	Starks, Max	DT	6-8	337	1/10/82	3	Florida	Orlando, FL	D3-'04	16/16
24	Taylor, Ike	CB	6-1	191	5/5/80	4	LA-Lafayette	Gretna, LA	D4-'03	16/15
71	Torrey, Brandon	OT	6-6	277	5/18/83	1	Howard	Durham, NC	FA-'06	0/0+
26	Townsend, Deshea	CB	5-10	190	9/8/75	9	Alabama	Batesville, MS	D4a-'98	16-15
84	Tuman, Jerame	TE	6-4	253	3/24/76	8	Michigan	Liberal, KS	D5-'99	16/9
67	Vickers, Lee	DE	6-6	270	3/13/81	R	North Alabama	Athens, AL	FA-'06	N/A
54	Wallace, Rian	LB	6-3	243	5/24/82	2	Temple	Pottstown, PA	D5-'05	4/0
86	Ward, Hines	WR	6-0	205	3/8/76	9	Georgia	Forest Park, GA	D3b-'98	15/15
60	Warren, Greg	LS	6-3	252	10/18/81	2	North Carolina	Goldsboro, NC	FA-'05	16/0
85	Washington, Nate	WR	6-1	185	8/28/83	2	Tiffin	Toledo, Ohio	FA-'05	1/0
19	West, Isaac	WR	6-0	187	4/5/82	1	Furman	Hampton, VA	FA-'06	0/0+
80	Wilson, Cedrick	WR	5-10	183	12/17/78	6	Tennessee	Memphis, TN	UFA (SF)-'05	16/1
18	Young, Walter	WR	6-4	220	12/7/79	2	Illinois	Park Forest, IL	FA-'04	0/0+

COACHES: Bill Cowher, head coach; Dick LeBeau, defensive coordinator; Ken Whisenhunt, offensive coordinator; Russ Grimm, asst. head coach/offensive line coach; Bruce Arians, wide receivers; Keith Butler, linebackers coach; James Daniel, tight ends; Dick Hoak, running backs coach; Ray Horton, asst. defensive backs; John Mitchell, defensive line coach; Darren Perry, defensive backs; Matt Raich, offensive asst.; Lou Spanos, defensive asst.; Kevin Spencer, special teams coach; Mark Whipple, quarterbacks.

finished 2005 season on injured reserve

+ allocated to NFL Europe

2006 Pronunc	iation Guide				
Mark Brubaker	[brew-BAKER]	Orien Harris	(Or-ee-in)	Dan Kreider	[cry-der]
Ricardo Colclough	(COKE-lee)	Verron Haynes	(vuh-RON)	Clint Kriewaldt	[KREE-walt]
Willie Colon	(Cologne)	Cedric Humes	(h-YOU-ms)	Sean Morey	[more-ee]
Trai Essex	(TRAY)	Chidi Iwuoma	(CHEE-dee eye-WO-ma)	Chukky Okobi	[CHUCK-ee Ah-KO-bee]
Alan Faneca	(FAN-eh-ka)	Brett Keisel	[KEE-zull]	Troy Polamalu	(Pole-uh-MAH-lu)
Nick Haggeman	(hag-A-minn)	Chris Kemoeatu	(kay-moy-AH-too)	Ben Roethlisberger	[ROTH-lis-ber-ger]
Clark Haggans	(HAY-gins)	Travis Kirschke	(KERSH-key)	Jerame Tuman	(Jeremy T00-man)



FOOTBALL STAFF

PITTSBURGH Steelers

2006 Steelers Position Roster

No.	Name	Pos.	Ht.	Wt.	Birthdate	Exp.	College	Hometown	How Acquire
4	Omar Jacobs	OB	6-4	224	3/3/84	R	Bowling Green	Delray Beach, FL	DSa-'0
5	Rod Rutherford	OB	6-2	223	12/12/80	1	Pittsburgh	Pittsburgh, PA	FA-'D
7	Ben Roethlisberger	OB	6-5	241	3/2/82	3	Miami (OH)	Findlay, OH	01-'0
8	Shane Boyd	QB	6-1	232	9/17/82	1	Kentucky	Lexington, KY	FA-'0
16	Charlie Batch	QB	6-2	216	12/5/74	9	Eastern Michigan	Homestead, PA	FA-'0
2	006 Running Bac	ks (8)							
No.	Name	Pos.	Ht.	Wt.	Birthdate	Exp.	College	Hometown	How Acquire
22	Duce Staley	RB	5-11	242	2/27/75	10	South Carolina	Columbia, SC	UFA (Phi)-'0
30	Cedric Humes	RB	6-1	533	8/7/83	R	Virginia Tech	Virginia Beach, VA	07-'0
34	Verron Haynes	RB	5-10	555	2/17/79	5	Georgia	Bronx, NY	D5-'0
35	Dan Kreider	FB	5-11	255	3/11/77	7	New Hampshire	Mount Joy, PA	FA-'0
38	Branden Joe	FB	6-0	242	10/12/81	1	Ohio State	Westerville, DH	FA-'0
39	Willie Parker	RB	5-10	209	11/11/80	3	North Carolina	Clinton, NC	FA-'0
42	John Kuhn Doug Easlick	FB FB	6-0 5-11	255	11/9/82	1 2	Shippensburg Virginia Tech	York, PA Mariton, NJ	FA-'0 FA-'0
_		-		243	12/4/80		viiginia tech	mariton, NJ	PA- U
_	006 Wide Receiv			1.0				Water Annual Control	MAD S
No.	Name	Pos.	Ht.	Wt.	Birthdate	Exp.	College	Hometown	How Acquire
10	Santonio Holmes	WR	5-11	189	3/3/84	R 6	Ohio State	Belle Glade, FL	01-'0
11	Quincy Morgan	WR WR	6-1 5-10	215	9/23/77	R	Kansas State Florida State	Dallas, TX	UFA (Dal)-'0
15 18	Willie Reid Walter Young	WR	6-4	186	9/19/82	2	Illinois	Kathleen, GA Park Forest, IL	D3b-'0 FA-'0
19	Isaac West	WR	6-0	187	4/5/82	1	Furman	Hampton, VA	FA-'0
80	Cedrick Wilson	WR	5-10	183	12/17/78	6	Tennessee	Memphis, TN	UFA (SF)-'0
81	Sean Morey	WR	5-11	200	2/26/76	5	Brown	Marshfield, MA	FA-'O
82	Eugene Baker	WR	6-1	167	3/18/76	4	Kent State	Monroeville, PA	FA-'D
85	Nate Washington	WR	6-1	185	8/28/83	2	Tiffin	Toledo, Ohio	FA-'O
86	Hines Ward	WR	6-0	205	3/8/76	9	Georgia	Forest Park, GA	D3b-'9
89	Lee Mays	WR	6-2	193	11/18/78	4	Texas-El Paso	Houston, TX	FA-'O
	Allen, Marvin	WR	5-10	185	3/5/83	1	n/a	London, England	NFLEL-0
2	006 Tight Ends (5)					1 12		
No.	Name	Pos.	Ht.	Wt.	Birthdate	Exp.	College	Hometown	How Acquire
48	Isaac Smolko	TE	6-5	257	2/28/83	R	Penn State	Youngstown, OH	FA-'O
83	Heath Miller	TE	6-5	256	10/22/82	2	Virginia	Swords Creek, VA	D1-'0
84	Jerame Tuman	TE	6-4	253	3/24/76	8	Michigan	Liberal, KS	D5-'9
87	Charles Davis	TE	6-6	560	3/13/83	R	Purdue	Fraser, MI	D5b-'0
88	Jon Dekker	TE	6-5	250	5/15/83	R	Princeton	Greenfield, WI	FA-'0
2	006 Offensive Li	ne (16)			-5		A SHALL SHAL	
No.	Comme.	Pos.	Ht.	Wt.	Birthdate	Exp.	College	Hometown	How Acquire
56	Chukky Okobi	C	6-1	305	10/18/78	6	Purdue	Pittsburgh, PA	D5-'0
61	Grayling Love	OG	6-3	296	9/30/83	R	Arizona State	Lansing, MI	FA-'0
62 64	Marvin Philip	C	6-1	307	2/3/82	R 11	California	Redwood City, CA	D6'-0
65	Jeff Hartings Tim Brown	0	6-3 6-5	313	9/7/72 5/12/80	1	Penn State	St. Henry, DH	UFA (Det)-'0
66	Alan Faneca	DG	6.5	307	12/7/76	9	West Virginia Louisiana State	Harrisburg, PA	FA-'0
67	Nick Hagemann	DT	6-7	295	9/9/82	R	South Dakota	New Orleans, LA New Vienna, IA	D1-'9 FA-'0
68	Chris Kemoeatu	DG	6-3	344	1/4/83	1	Utah	Kahuka, HI	D6-'0
69	Ulish Booker	DT	6-6	319	8/14/79	1	Michigan State	West Haven, CT	FA-'0
71	Brandon Torrey	OT	6-6	277	5/18/83	1	Howard	Durham, NC	FA-'0
72	Barrett Brooks	OT	6-5	325	5/5/72	12	Kansas State	St. Louis, MO	FA-'0
73	Kendall Simmons	OG	6-3	315	3/11/79	5	Auburn	Ripley, MS	D1-'0
74	Willie Colon	DT	6-3	315	4/9/83	R	Hofstra	Bronx, NY	D4a-'0
77	Marvel Smith	DT	6-5	321	8/6/78	7	Arizona State	Dakland, CA	D2-'0
78	Max Starks	OT	6-8	337	1/10/82	3	Florida	Orlando, FL	D3-'0
		OT	6-4	324	12/5/82	2	Northwestern	Fort Wayne, IN	D3-'0

					20	006	Steelers	Position R	loste
2	006 Defensive L	ine (10)						
	Name	Pos.	Ht,	Wt.	Birthdate	Exp.	College	Hometown	How Acquired
67		DE	6-6	270	3/13/81	R	North Alabama	Athens, AL	FA-'DE
1	Orien Harris	DE	6-3	302	6/3/83	R	Miami (Fla.)	Newark, DE	D4b-'08
74	Scott Paxson	DT	6-4	292	2/3/83	R	Penn State	Philadelphia, PA	FA-'08
76	Chris Hoke	DT	6-2	305	4/6/76	6	Brigham Young	Long Beach, CA	FA-'02
90	Travis Kirschke	DE	6-3	298	9/6/74	10	UCLA	Highland Ranch, CO	UFA (SF)-'04
1	Aaron Smith	DE	6-5	298	4/9/76	8	Northern Colorado	Colorado Springs, CO	D4-'99
93	Rodney Bailey	DE	6-3	305	10/7/79	6	Ohio State	Cleveland, OH	FA-'08
36	Shaun Nua	DE	6-5	280	5/2/81	1	Brigham Young	Pago Pago, Am. Samos	D7a-'05
98	Casey Hampton	DT	6-1	325	9/3/77	6	Texas	Galveston, TX	D1-'01
99	Brett Keisel	DE	6-5	285	9/19/78	5	Brigham Young	Greybull, WY	D7b-'02
2	006 Linebackers	[12]							
Vo.	Name	Pos.	Ht.	Wt.	Birthdate	Exp.	College	Hometown	How Acquired
46	Mike Kudla	LB	6-3	265	3/8/84	R	Ohio State	Medina, OH	FA-'06
47	Ronald Stanley	LB	6-0	244	3/6/83	1	Michigan State	Saginaw, MI	FA-'05
50	Larry Foote	LB	6-1	239	6/12/80	5	Michigan	Detroit, MI	D4-'02
51	James Farrior	LB	6-2	243	1/6/75	10	Virginia	Ettrick, VA	UFA (NYJ)-'02
53	Clark Haggans	LB	6-4	243	1/10/77	7	Colorado State	Torrance, CA	D5a-'00
54	Rian Wallace	LB	6-3	243	5/24/82	2	Temple	Pottstown, PA	D5-'05
55	Joey Porter	LB	6-3	250	3/22/77	8	Colorado State	Bakersfield, CA	D3a-'99
57	Clint Kriewaldt	LB	6-1	248	3/16/76	8	Wisc-Stevens Point	Shiocton, WI	UFA (Det)-'03
32	James Harrison	LB	6-0	242	5/4/78	3	Kent State	Akron, OH	FA-'04
34	Andre Frazier	LB	6-5	234	6/29/82	2	Cincinnati	Cincinnati, OH	FA-'05
95	Richard Seigler	LB	6-2	238	10/19/80	2	Oregon State	Las Vegas, NV	FA-'05
97	Arnold Harrison	LB	6-3	241	9/20/82	1	Georgia	Augusta, GA	FA-'05
2	006 Secondary (13)							
۱o.	Name	Pos.	Ht.	Wt.	Birthdate	Exp.	College	Hometown	How Acquired
20	Bryant McFadden	CB	6-0	190	11/21/81	2	Florida State	Hollywood, FL	D2-'05
21	Ricardo Colclough	CB	5-11	195	4/18/82	3	Tusculum	Sumter, SC	D2-'04
23	Tyrone Carter	S	5-8	195	3/31/76	7	Minnesota	Pompano Beach, FL	FA-'04
24	lke Taylor	CB	6-1	191	5/5/80	4	LA-Lafayette	Gretna, LA	04-'03
25	Ryan Clark	5	5-11	205	10/12/79	5	Louisiana State	Merraro, LA	UFA (Was)-'DE
26	Deshea Townsend	CB	5-10	190	9/8/75	9	Alabama	Batesville, MS	D4a-'98
27	Anthony Smith	5	5-11	192	9/20/83	R	Syracuse	Hubbard, OH	D3a-'08
28	Zach Baker	5	6-2	212	7/27/83	R	East Carolina	Tucson, AZ	FA-'06
29	Chidi Iwuoma	CB	5-9	184	2/19/78	6	California	Pasadena, CA	FA-02
31	Mike Logan	S	6-1	211	9/15/74	10	West Virginia	Pittsburgh, PA	UFA (Jax.)-'01
37	Anthony Madison	CB	5-9	180	10/8/81	R	Alabama	Thomasville, AL	FA-'08
13	Troy Polamalu	S	5-10	207	4/19/81	4	Southern California	Tenmile, OR	D1-'03
15	Mike Lorello	S	5.11	208	10/15/84	R	West Virginia	Powell, OH	FA-'06
2	006 Specialists	(6)							
No.	Name	Pos.	Ht.	Wt.	Birthdate	Exp.	College	Hometown	How Acquired

No.	Name	Pos.	Ht.	Wt.	Birthdate	Exp.	College	Hometown	How Acquired
3	Jeff Reed	K	5-11	225	4/9/79	5	North Carolina	Charlotte, NC	FA-'02
6	Mike Barr	P	6-2	230	12/8/78	1	Rutgers	Lynchburg, VA	FA-'08
9	Mark Brubaker	K	6-0	189	2/11/84	R	East Stroudsburg	Stouchsburg, PA	FA-'06
17	Chris Gardocki	P	6-1	192	2/7/70	16	Clemson	Stone Mountain, GA	UFA-'04
45	Kyle Andrews	LS	5-11	254	9/10/81	1	Ohio State	Middletown, OH	FA-'08
60	Greg Warren	LS	6-3	252	10/18/81	2	North Carolina	Goldsboro, NC	FA-'05

2006 Steelers Training Camp Depth Chart

OFFENSE

FB 35 D. Kreider

44 D. Easlick 38 B. Joe

86 H. Ward 14 N. Washington

- 15 W. Reid
- 81 S. Morey 18 W. Young
- M. Allen



OB

7 B. Roethlisberger

- 16 C. Batch
- 4 0. Jacobs
- S. Boyd
- R. Rutherford



39 W. Parker

- 22 D. Staley
- 34 V. Haynes 30 C. Humes





- 83 H. Miller 84 J. Tuman
- 87 C. Davis 48 I. Smolko
- 88 J. Dekker



67 N. Hagemann 65 T. Brown

RG

- 73 K. Simmons 68 C. Kemoeatu
- - 64 J. Hartings 56 C. Okobi 62 Marvin Philip

LG

- 66 A. Faneca 74 B. Brooks **61** G. Love
- 77 M. Smith 79 T. Essex
- 10 S. Holmes 65 U. Booker 89 L. Mays
 - 19 I. West

80 C. Wilson

11 Q. Morgan















SE

DEFENSE





- 53 C. Haggans
- 45 A. Frazier 92 A. Harrison



24 I. Taylor 21 R. Colclough 37 A. Madison





50 J. Farrior

94 R. Wallace

46 R. Seigler



- NT
- 98 C. Hampton 76 C. Hoke 74 S. Paxson



RE

- 99 B. Keisel 90 T. Kirschke
- 71 0. Harris 67 L. Vickers





RILB 50 L. Foote

57 C. Kriewaldt 47 R. Stanley



55 J. Porter

95 J. Harrison



26 D. Townsend

20 B. McFadden

29 C. Iwuoma

LE

91 A. Smith

93 R. Bailey

43 T. Polamalu

31 M. Logan

45 M. Lorello 28 Zach Baker



25 R. Clark

23 T. Carter 27 A. Smith

SPECIALISTS



C. Gardocki 5 M. Barr

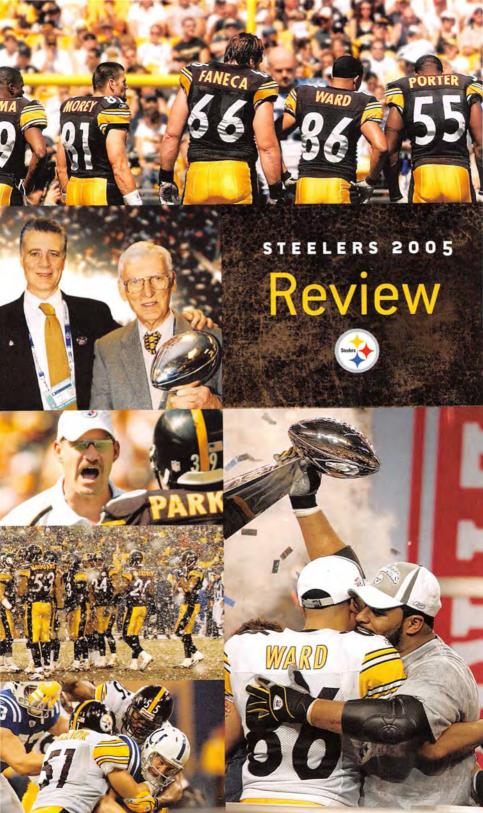


M. Brubaker



60 G. Warren 45 K. Andrews





T.Maddox

C.Batch

A.Randle El C.Gardocki



2005 Final Regular-Season Statistics (Won 11, Lost 5)

Date	W-L	Score	Opponent	Attendance
9/11	W	34-7	Tennessee	62,931
9/18	W	27-7	at Houston	70,742
9/25	L	23-20	New England	54,858
10/10	W	24-22	at San Diego	68,537
10/16	L	23-17(OT)	Jacksonville	63,891
10/23	W	27-13	at Cincinnati	66,104
10/31	W	20-19	Baltimore	64,178
11/6	W	20-10	at Green Bay	70,607
11/13	W	34-21	Cleveland	63,491
11/20	L	16-13(OT)	at Baltimore	70,601
11/28	L	26-7	at Indianapolis	57,442
12/4	L	38-31	Cincinnati	53,044
12/11	W	21.9	Chicago	51,237
12/18	W	18-3	at Minnesota	64,138
12/24	W	41-0	at Cleveland	73,138
1/1	W	35-21	Detroit	63,794

	Pittsburgh	Opponent
Total First Downs	297	275
Rushing	120	75
Passing	144	179
Penalty	33	21
3rd Down: Made/Att	68/192	92/232
3rd Down Pct.	35.4%	39.7%
4th Down: Made/Att	5/12	6/17
4th Down Pct.	41.7%	35.3%
Possession Avg.	31:16	28:44
Total Net Yards	5149	4544
Avg. Per Game	321.8	284.0
Total Plays	960	998
Avg. Per Play	5.4	4.6
Net Yards Rushing	2223	1376
Avg. Per Game	138.9	86.0
Total Rushes	549	402
Net Yards Passing	2926	3168
Avg. Per Game	182.9	198.0
Sacked/Yards Lost	32/178	47/312
Gross Yards	3104	3480
Attempts/Completions	379/228	549/315
Completion Pct.	60.2%	57.4%
Had Intercepted	14	15
Punts/Average	69/41.7	80/43.3
Net Punting Avg	34.5	34.7
Penalties/Yards	99/876	120/1031
Fumbles/Ball Lost	22/9	30/15
Touchdowns	45	27
Rushing	21	10
Passing	21	15
Returns	3	2

	01	02	03	04	OT	Pts
am	99	121	103	66	0	389
pponents	78	49	54	68	9	258

34

0

228

Att Cmp

568

36

379

	TD	Ru	Pa	Rt	PAT	FG	2Pt	Pts
Reed	0	0	0	0	45/45	24/29	0	117
Ward	11	0	11	0	0/0	0/0	0	66
Bettis	9	9	0	D	0/0	0/0	0	54
Miller	6	0	6	0	0/0	0/0	0	36
Parker	5	4	1	0	0/0	0/0	0	30
Randle El	3	0	1	2	0/0	0/0	0	18
Roethlisberg	er 3	3	0	0	0/0	0/0	0	18
Haynes	3	3	0	0	0/0	0/0	0	18
Morgan	2	0	2	0	0/0	0/0	0	12
Staleg	1	1	0	0	0/0	0/0	0	6
Polamalu	1	0	0	1	0/0	0/0	0	6
Batch	1	1	D	0	D/G	0/0	0	6
Foote	0	0	0	O	0/0	0/0	0	2
Team	45	21	21	3	45/45	24/29	0	389
Opponents	27	10	15	2	24/25	24/30	0	258

Polamalu 3.0, Townsend 3.0, Foote 3.0, Keisel 3.0, Harrison 3.0, Farrior 2.0, A.Smith 2.0, McFadden 1.0, Kirschke 1.0, Carter 1.0, Frazier 1.0, Colclough 1.0, Team: 42.0, Opponents: 32.0

2-Pt. Conversions: Team 0/0, Opponents: 0/1

Rushing					
	No.	Yds	Avg	Long	TD
Parker	255	1505	4.7	80t	4
Bettis	110	368	3.3	39	9
Haynes	74	274	3.7	20	3
Staley	38	148	3.9	17	1
Randle El	12	73	6.1	43	0
Roethlisberger	31	69	2.2	13	3
Batch	11	30	2.7	15	1
Maddox	8	26	3.3	16	0
Kreider	3	21	7.0	12	0
Ward	3	10	3,3	7	0
Herron	3	5.	0.7	1	0
Wilson	1	0	0.0	0	0
Team	549	2223	4.0	80t	21
Opponents	402	1376	3.4	36	10
Receiving	g				

Receivi	ng				
	No.	Yds	Avg	Long	TD
ard	69	975	14.1	85t	11
iller	39	459	11.8	50	6
andle El	35	558	15,9	63t	1
ritson	26	451	17.3	46	0
nrker	18	218	12.1	48	1
aynes	11	113	10,3	18	ō
organ	9	150	16.7	31t	2
reider	2	43	6.1	9	0
taley	6	34	5.7	9	0
ettis	4	40	10.0	16	0
ıman	3	57	19.0	27	0
ranchick	1	6	5.0	6	D
			400	Contract Con	-

9	258	ppunents	,	13 340	0 11.0 80	A 15
s	Cmp%	TD	Int	Long	Sack/Lost	Rating
5	62.7%	17	9	851	23/129	98.6
6	47.9%	2	4	32	8/43	51,7
6	63,9%	1	1	43	1/6	81.5
7	100.0%	1	0	511	0/0	158.3
0	0.0%	0	D	0	0/0	39.6
4	60.2%	21	14	85t	32/178	89.4
0	57.4%	15	15	801	47/312	74.0

	No.	Yds	Avg	Long	TD
Норе	3	50	20.0	55	0
Polamalu	2	42	21.0	36	0
Townsend	5	26	13,0	26	0
Porter	5	9	4.5	9	0
Harrison	1	25	25.0	25	0
Colclough	1	14.	14.0	14	.0
Carter	1	3	3.0	3	0
Smith	1	0	0.0	0	0
McFadden	1	0	0.0	0	.0
Taylor	1	0	0.0	0	0
Team	15	179	11.9	55	0
Opponents	14	194	13.9	41t	1

	No.	Yds	Avg	Net	TB	In	Lg	В
Gardocki	67	2803	41.8	34.7	7	22	65	0
Roethlisberge	1 2	72	36.0	26.0	1	1	39	0
Team	69	2875	41.7	34.5	8	23	65	0
Opponents	80	3463	43.3	34.7	11	19	58	0
Punt R	eti	irns						

	Ret	FC	Yds	Avg	Long	TD
Randle El	44	12	448	10.2	81t	2
Taylor	1	0	19	19.0	19	0
lwuoma	1	0	3	3.0	3	.0
Harrison	0	1	0	0	0	0
Team	46	13	470	10.2	811	2
Opponents	37	12	336	9.1	36	0

	No.	Yds	Avg	Long	TD
Morgan	23	583	25.3	74	0
Calclaugh	22	473	21.5	63	0
Taylor	3	59	19.7	24	0
Wilson	3	53	17.7	29	0
Keisel	2	23	11.5	12	0
Randle El	1	15	15.0	16	0
Kreider	1	3	3.0	3	0
Harrison.	1	-2	-2.0	-2	0
Team	56	1208	21.6	74	0
Opponents	77	1685	21.9	94	0

	1-19	20-29	30-39	40-49	50+
J.Reed	0/0	9/9	9/9	6/9	0/2
Team	0/0	9/9	9/9	5/9	0/2
Opponents	0/0	8/8	5/8	11/13	0/1
		in' dan!	(440, 21	G] (41N)	

2005 Steelers Final Regular-Season Statistics

					DEFE	NSE						SPECIA	LTEAM	S	
Player	U	A	Tot	Sack/Yds.	Int	TFL	PD	FF	FR	U	A	Tot	FF	FR	В
Foote	96	27	123	3.0/20.0	0	12	2	0	1	0	2	2	0	0	
Farrior	84	29	113	2.0/20.0	0	8	3	3	1	0	0.	0	0	0	
Polamalu	84	16	100	3.0/33.0	2	5	11	1	3	0	0	0	0	0	
Норе	70	27	97	0/0.0	3	2	7	1	1	0	0	0	0	0	
Taylor	72	24	96	0/0.0	1	2	25	0	2	6	4	10	0	0	
Porter	46	15	61	10.5/70.0	2	3	6	5	1	0	0	0	0	0	
Haggans	41	19	60	9.0/39.0	0	4	1	4	0	0	0	0	0	0	
A. Smith	45	10	55	2.0/9.0	1	7	2	1	1	0	0	0	0	0	
Townsend	43	12	55	3.0/28.0	2	2	13	1	1	0	0	0	0	0	
Hampton	24	19	43	0/0.0	0	4	0	2	0	0	0	0	0	0	
von Oelhoffen	27	13	40	3,5/15.0	0	3.	4	0	0	0	0	0	0	0	
Harrison	21	9	30	3.0/19.0	1	7	2	0	0	10	8	18	D	0	
McFadden	15	1	16	1.0/11.0	1	1	9	1	1	0	3	3	0	0	
Logan	13	3	16	0/0.0	0	0	1	0	0	4	6	10	0	0	
Colclough	13	3	16	1.0/2.0	1	0	5	0	0	11	3	14	0	0	
Kriewaldt	12	4	16	0/0.0	0	0	0	0	0	13	5	18	0	0	
Keisel	12	1	13	3.0/20.0	0	0	2	1	0	16	7	23	0	1	
Kirschke	7	4	11	1.0/9.0	0	0	0	0	0	1	0	1	0	0	
Carter	9	1	10	1.0/9.0	1	0	3	0	0	10	8	18	1	1	
Williams	6	3	9	0/0.0	0	1	1	0	0	0	0	0	0	.0	
Hoke	3	2	5	0/0.0	0	1	0	0	0	2	0	2	0	0	
Frazier	2	0	2	1.0/5.0	0	0	D	1	D	5	3	8	D	0	
lwuoma	D	0	0	0/0.0	0	0	0	0	0	14	5	19	1	1	
Morey	0	0	0	0/0.0	0	0	0	0	0	11	7	18	0	1	
Haynes	0	0	0	0/0.0	0	0	.0	0	0	4	1	5	0	0	
Warren	0	0	0	0/0.0	0	0	0	0	0	2	2	4	0	0	
Stuvaints	0	0	0	0/0.0	0	0	0	0	0	3	0	3	0	0	
Kranchick	0	0	0	0/0.0	0	0	0	0	0	1	1	2	0	0	
Gardocki	0	0	0	0/0.0	0	0	0	0	0	1	1	2	0	0	
Wallace	0	0	0	0/0.0	0	0	0	0	0	1	0	1	0	0	
Herron	0	0	0	0/0.0	0	0	0	0	0	1	0	1	0	0	
Reed	0	0	0	0/0.0	0	0	D	0	0	1	0	1	0	0	
Totals	743	244	987	47/312	15	62	94	20	12	117	66	183	2	4	
Opponents	635	319	954	26/144	14	57	52	8	5	89	30	119	2	6	

THE STEELERS FINISHED THE REGULAR-SEASON WITH 2,223 RUSHING YARDS ON 549 ATTEMPTS.





Game 1 🏵 Pittsburgh 34, 📆 Tennessee 7

September 11, 2005 Heinz Field 62.931



PITTSBURGH — Sparked by a career day from running back Willie Parker, Pittsburgh opened its 2005 season in style with a commanding 34-7 victory over the Tennessee Titans at Heinz Field. The Steelers won their third straight season opener and 15th consecutive regular-season game, dating back to 2004.

Parker, making his first career start in place of the injured Duce Staley and Jerome Bettis, rushed for a career-high 161 yards on 22 carries [7.3 avg.] with one touchdown, marking the most rushing yards by a Steeler in a season opener. It also established a Heinz Field record and was the 12th-highest rushing performance in team history.

Also highlighting the season-opening victory was the play of quarterback **Ben Roethlisberger**, who became the 32nd quarterback in NFL history to finish with a perfect passer-rating of 158.3. Improving to 14-0 as a starter in his two seasons, he finished 9-of-11 for 218 yards and two touchdowns.

After falling behind 7-0 in the first quarter, the Steelers responded with a nine-play, 77-yard drive that ended with a Roethlisberger three-yard touchdown pass to 2005 No. 1 pick, TE Heath Miller, tying the score at 7-7.

Pittsburgh's defense clamped down while the offense continued to roll. Linebacker James Farrior, who finished with six tackles, caused a fumble in the second quarter that led to a K Jeff Reed 44-yard field goal, giving the Steelers a 10-7 advantage.

Following a Titans' missed field goal, Roethlisberger connected with wide receiver Antwaan Randle El for a 63-yard touchdown on the first play to give Pittsburgh a 10-point lead.

Reed then tied a team record with his 19th-consecutive field goal attempt in the regular season, a 27yarder to put the Steelers ahead 20-7 at halftime. Reed matched Gary Anderson's mark of 19 set in 1994.

In the second half, Pittsburgh used an 11-yard touchdown run by Parker and a five-yard scoring rush from RB Verron Haynes to seal the victory.

Cornerback Ike Taylor, making a start in place of the injured Willie Williams, responded with a team-high 10 tackles and a fumble recovery. Fellow defensive back Chris Hope added seven and a fumble recovery.

Pittsburgh outgained the Titans 424-303 in total offense.

Gam	e Sur	nmary							
		1	2	3	4		F		
Titans	[0-1]	7	0	0	0		7		
STEELE	RS [1	-0) 7	13	14	0	3	4		
TEAM	Q	TIME	PLAY					DRIVE	SCORE
TEN	1	8:28	Troupe 1	pass from N	AcNair (Bir	onas k	ick]	11-61; 6:37	0-7
PIT	1	2:42	Miller 3 p	ass from Ro	ethlisberg	ger (Re	ed kick]	9-77; 5:41	7-7
PIT	2	10:50	Reed 44	FG				7-14; 3:16	10.7
PIT	2	8:49	Randle E	163 pass fro	m Roethli	sberge	er (Reed kick)	1-63; 0:10	17-7
PIT	5	0:25	Reed 27	FG				10-80; 5:32	20-7
PIT	-3	11:37	Parker 1:	run [Reed	kick)			6-74; 3:23	27-7
PIT	3	2:03	Haynes!	5 run [Reed	kick)			9-80; 4:59	34-7

Team Statistics		
	Titans	Steelers
1st Downs	16 (3-13-0)	18 (9-8-1)
3rd Downs	3-8 (38%)	5.10 (50%)
4th Downs	0-0 (0%)	0.0 (0%)
Total Net Yards	303	424
Plays-Avg.	53-5,7	52-8.2
Rushing Yards	97	206
Rush AttAvg.	23-4.2	41-5.0
Passing Yards	219	218
Sacks	0.0	3-13
AttCompInt.	27-18-2	11-9-0
Punts-Avg.	2-46.0	3-45.7
Penalties	7-49	3-27
Fumbles-Lost	4-2	0-0
Time of Poss.	29:10	30:50

Individual Statistics

RUSHING: Tenn. – Brown 11-63; Henry 10-35; McNair 2-[-1].

Pit. – Parker 22-161, 1TD; Haynes 11-33, 1TD; Randle El 1-6;
Roethlisberger 3-5; Herron 3-2; Ward 1-[-1].

PASSING: Tenn. — McNair 26-18-1, 219, 1 TD; Volek 1-0-0, 0. Pit. — Roethlisberger 11-9-0, 218, 2 TDs.

RECEIVING: Tenn. — Kinney 5-58; Troupe 4-28, 1 TD; Bennett 3-79; Jones 2-30; Scaife 2-22; Calico 2-2 Pit. — Randle EI 2-89, 1 TD; Wilson 2-26; Ward 2-25; Parker 1-48; Tuman 1-27; Miller 1-3, 1 TD.

Game 2 🏵 Pittsburgh 27, 🤛 Houston 7



HOUSTON — Pittsburgh used a solid all-around performance from its offense, defense and special teams in a 27-7 victory over the Houston Texans at Reliant Stadium. The Steelers improved to 2-0 for the first time since 1999 while the Texans dropped to 0-2.

Pittsburgh gained 388 yards of total offense, led by RB Willie Parker's second-straight 100-yard rushing output. He finished with 111 rushing yards on 25 carries (4.4 avg.). OB Ben Roethlisberger finished with a passer-rating of 139.8 while completing 14-of-21 passes for 254 yards and two touchdowns with no interceptions. WR Hines Ward added six catches for 84 yards and two touchdowns.

The Pittsburgh defense continued its dominance by allowing just 221 yards of offense (108 passing, 113 rushing). It also recorded eight sacks and forced a fumble. S Troy Polamalu had a career day, finishing with three sacks and six tackles. His three sacks tied an NFL record for sacks in a game by a safety.

K Jeff Reed broke the Steelers' team record for consecutive field goals made with a 37-yarder to open the scoring in the first quarter. He broke Gary Anderson's old record of 19 straight field goals made and finished the game a perfect 2-for-2 and also made all three PATs.

Following Reed's field goal in the first quarter, Roethlisberger connected with Ward for a 16-yard touchdown to up the lead to 10-0. The duo would again hook up on the first play of the second quarter, a 14-yarder, to give Pittsburgh a 17-0 lead. Reed's 35-yard field goal with 3:58 remaining in the half gave the Steelers a 20-0 lead at intermission.

Houston cut the lead to 20-7 on a David Carr touchdown pass to Domanick Davis, but Pittsburgh came right back on the ensuing possession and scored on a 10-yard run by Parker, capping off a six-play, 63-yard drive that took 3:14.

Prior to Carr's touchdown pass, the Steelers had scored 54 straight points against its opponents, dating back to the season opener against Tennessee.

With the win, Pittsburgh extended its team-record regular-season 16-game winning streak, which tied for the second-longest in NFL history. It also won its eighth straight road game, one short of the team record.

Gam	e Sun	mary		-					
100		1	2	3	4	F			
STEELE	RS (2-	0) 10	10	7	0	27			
Texans	[0.2]	0	0	7	0	7			
TEAM	0	TIME	PLAY					DRIVE	SCORE
PIT	1	10:07	Reed 37 I	FG.				11-61; 4:53	3.0
PIT	1	8:04	Ward 16	ass from R	oethlisber	ger (Ree	kick)	2-22; 0:35	10-0
PIT	5	14:55	Ward 14	ass from R	oethlisber	ger (Ree	kick)	9-92; 4:21	17-0
PIT	2	3:58	Reed 35 I	FG				3-9; 4:20	20-0
HDU	3	7:05	Davis 3 p	ass from Ca	rr (Brown	kick)		14-78; 7:55	20-7
PIT	3	3:51	Parker 10	run (Reed	kick)			6-63; 3:14	27-7

	Steelers	Texans
1st Downs	18 [6-11-1]	16 [5-11-0]
3rd Downs	4-11 [36%]	8-15 (53%)
4th Downs	1-2 (50%)	0-1 (0%)
Total Net Yards	388	221
Plays-Avg.	54-7.2	59-3.7
Rushing Yards	135	113
Rush AttAvg.	32-4.2	25-4.5
Passing Yards	253	108
Sacks	8-59	1-1
AttCompInt.	21-14-0	26-16-0
Punts-Avg.	1-39.0	4-40.3
Penalties	5-40	7-58
Fumbles-Lost	0.0	1-1
Time of Poss.	29:06	30:54

Individual Statistics

RUSHING: Pit. – Parker 25-111, 1 TD; Haynes 7-24. Hou. – Davis 15-59; Carr 7-46; Wells 3-8.

PASSING: Pit. — Roethlisberger 21-14-0, 254, 2 TDs. Hou. — Carr 26-16-0, 167, 1 TD.

RECEIVING: Pit. – Ward 6-84, 2 TDs; Randle El 3-75; Wilson 2-75; Haynes 1-8; Kreider 1-7; Tuman 1-4, Hou. – Davis 4-33, 1 TD; Johnson 4-20; Bradford 2-49; Armstrong 2-42; Gaffney 2-7; Murphy 1-12; Wells 1-4.



Game 3 🤏 New England 23, 🕏 Pittsburgh 20

er 25, 2005 Heinz Field 64,868

- Pittsburgh's 16-game regular-season winning streak was snapped by the visiting Patriots as the Steelers suffered a 23-20 decision at Heinz Field. The loss also snapped an 11-game home winning streak for Pittsburgh.

The Steelers trailed 20-13 with under four minutes remaining but engineered what appeared to be a drive that would force overtime. Pittsburgh used a nine-play, 51-yard scoring drive that resulted in a game-tying touchdown with 1:21 remaining in the game, tying the score at 20-20. QB Ben Roethlisberger found WR Hines Ward open in the back of the end zone for a fouryard scoring strike.

However, the Patriots came right back and K Adam Vinatieri booted a game-winning 43-yard field goal with one second left to lift New England to their second straight victory at Heinz Field, following it's victory in the 2004 AFC Championship Game.

New England jumped out to a 7-0 lead on its first drive of the game as Corey Dillon rushed in from four yards out. The lead was short-lived, though, as Roethlisberger connected with Ward for an 85-yard touchdown on the first play of the next series, knotting the score at 7-7. The 85-yard touchdown pass was the longest in Heinz Field history and the ninth-longest in team history.

K Jeff Reed, who hit his team-record 22nd straight field goal, gave Pittsburgh a 10-7 lead with 4:42 remaining in the first quarter. However, a pair of miscues by Pittsburgh (fumble, missed FG) and by New England (fumble, INT) kept the score the same until Reed connected on a 24yard field goal with 6:08 to go in the third.

The Patriots would score 13 unanswered points, highlighted by a pair of Vinatieri field goals, to take a 20-13 lead late into the fourth before the dramatic final two minutes of the contest played out.

Ward finished with four catches for 110 yards and two TDs, while WR Antwaan Randle El added two receptions for 56 yards. Roethlisberger was 12-of-28 for 216 yards and two TDs.

LB James Farrior led Pittsburgh with 13 tackles while LBs Clark Haggans and Larry Foote along with S Chris Hope all posted 10 tackles a piece.

		1	2	3	4	F			
Patriots	s [2-1]	7	0	3	13	23			
STEELE	RS [2-1]	10	0	3	7	20			
TEAM	0	TIME	PLAY					DRIVE	SCORE
NE	1	9:47	Dillon 4 ru	in (Vinatier	i kick)	7-46; 3:33	0.7		
PIT	1	9:32	Ward 85 p	ass from F	dethlisber	1-85; 0:15	7-7		
PIT	1	4:42	Reed 33 F	Reed 33 FG					10-7
PIT	3	E:08	Reed 24 F	G				6-22; 2:56	13-7
NE	3	0:14	Vinatieri 4	18 FG				4-0; 0:51	13-10
NE	4	10:37	Dillon 7 ru	in (Vinatie	ri kick)			7-86; 3:42	13-17
NE	4	3:19	Vinatieri 3	35 FG				7-59; 4:08	13-20
PIT	4	1:21	Ward 4 pa	ss from Ro	ethlisberg	er (Reed)	ick)	9-51; 1:58	20-20
NE	4	0:01	Vinatieri 4	13 FG				5-37; 1:20	20-23

	Patriots	Steelers
1st Downs	24 (5-19-0)	14 (4-7-3)
3rd Downs	8-16 (50%)	3-13 (23%)
4th Downs	0-0 (0%)	0.0 (0%)
Total Net Yards	425	269
Plays-Avg.	74-5.7	55-4.9
Rushing Yards	79	79
Rush AttAvg.	30-2.6	23-3.4
Passing Yards	346	190
Sacks	4-26	3-26
AttCompInt.	41-31-1	28-12-0
Punts-Avg.	4-45.0	6-44.2
Penalties	10-118	5-35
Fumbles-Lost	3-2	1-1
Time of Poss.	35:23	24:37

RUSHING: N.E. - Dillon 22-61, 2 TDs; Faulk 7-13; Pass 1-5, Pit, - Parker 17-55; Roethlisberger 3-17; Haynes 2-7; Wilson 1-0.

PASSING: N.E. - Brady 41-31-1, 372, 0 TDs. Pit. - Roethlisberger 28-12-0, 216, 2 TDs.

RECEIVING: N.E. - Givens 9-130; Faulk 7-71; Branch 6-78; Brown 4-43; Dillon 2-23; Pass 1-14; Watson 1-10; Johnson 1-3. Pit. - Ward 4-110, 2 TDs, Randle El 2-56; Wilson 2-16; Haynes 1-18; Miller 1-13; Morgan 1-9; Parker 1-[-6]

SCORE



Game 4 🏵 Pittsburgh 24, 🦳 San Diego 22



SAN DIEGO — K Jeff Reed booted a game-winning 40-yard field goal with six seconds remaining to give Pittsburgh a 24-22 victory over the San Diego Chargers at Qualcomm Stadium. The win was the Steelers team-record-tuing ninth straight road victoru.

After trailing 22-21 with under five minutes remaining, Pittsburgh used an 11-play, 40-yard drive that ended with Reed's game-winner, the third of his career. Unfortunately for the Steelers, QB Ben Roethlisberger suffered a knee injury on the final drive and did not return.

Pittsburgh opened up a 14-0 lead in the second quarter thanks to a pair of touchdowns, a seven-yard score by Roethlisberger and a one-yard scoring plunge from RB Jerome Bettis, who was playing for the first time in 2005 after missing the first three games with a calf injury. Bettis finished with 54 yards on 17 carries.

However, San Diego came right back and cut the lead to 14-7 at the half on an 11-yard pass from Drew Brees to Antonio Gates late in the second quarter. The Chargers used three Nate Kaeding field goals to take a 16-14 lead early in the fourth quarter, but Pittsburgh responded with a three-play, 62-yard drive in just 1:11 to regain the lead, 21-16. TE Heath Miller caught a 16-yard pass from Roethlisberger for the score.

San Diego once again grabbed the lead on a LaDanian Tomlinson two-yard touchdown run, giving it a 22-21 lead after failing on the two-point conversion before Reed connected on the game-winning kick four minutes later.

Before leaving with the injury, Roethlisberger was 17of-26 for 225 yards and one touchdown.

WR Hines Ward finished with a team-best six catches for 83 yards, while Miller added four receptions for 36 yards and a touchdown.

S Troy Polamalu led the defense with nine tackles, while LB James Harrison posted his first career interception. S Tyrone Carter recovered a fumble on the last play of the game.

Pittsburgh's defense limited the Chargers to just 66 yards rushing.

DRIVE

Game Summary												
		1	2	3	4	F						
STEELE	RS (3-	1) 0	14	0	10	24						
Charge	rs (2-3) 0	7	6	9	22						
TEAM	0	TIME	PLAY									
PIT 2		9.14	Rnethlish	orpor 7 run	(Rood kirk	1						

1 005.21.2		111.10	1,501	Ditte	SECTION
PIT	2	9:14	Roethlisberger 7 run (Reed kick)	9-84; 5:33	7-0
PIT	2	1:37	Bettis 1 run (Reed kick)	7-41; 2:56	14-0
SD	2	0:34	Gates 11 pass from Brees (Kaeding kick)	4-47; 1:03	14-7
SD	3	9:42	Kaeding 34 FG	7-47; 2:13	14-10
SD	3	3:54	Kaeding 32 FG	8-45; 2:53	14-13
SD	4	11:41	Kaeding 41 FG	6-62; 3:50	14-16
PIT	4	10:30	Miller 16 pass from Roethlisberger (Reed kick)	3-62; 1:11	21-16
SD	4	4:42	Tomlinson 2 run (run failed)	11-62; 5:48	21-22
PIT	4	0:06	Reed 40 FG	11-40; 4:36	24-22

	Steelers	Chargers
1st Downs	25 (9-11-5)	20 (4-12-4)
3rd Downs	4-10 (40%)	5-12 [42%]
4th Downs	0.0 (0%)	0.0 (0%)
Total Net Yards	311	279
Plays-Avg.	61-5.1	57-4.9
Rushing Yards	104	66
Rush AttAvg.	32-3.3	21-3,1
Passing Yards	207	213
Sacks	1-6	3-18
AttCompInt.	26-17-0	35-20-1
Punts-Avg.	5-42.7	4-48.3
Penalties	11-104	9-100
Fumbles-Lost	1-1	1-1
Time of Poss.	33:23	26:37

Individual Statistics

RUSHING: Pit. – Bettis 17-54, 1TD; Parker 10-26; Roethlisberger 2-15, 1TD; Randle El 2-7; Kreider 1-2, S.D. – Tomlinson 18-62, 1TD; Brees 2-3; Neal 1-1.

PASSING: Pit. – Roethlisberger 26-17-0, 225, 1 TD. S.D. – Brees 35-20-1, 219, 1 TD.

RECEIVING: Pit. — Ward 6-83; Miller 4-36, 1 TD; Randle El 3-50; Wilson 1-22; Bettis 1-16; Parker 1-14; Haynes 1-4. S.D. —Tomlinson 7-68; Parker 5-72; Gates 5-61, 1 TD; Caldwell 1-7; Osgood 1-6; McCardell 1-5.

Game 5 🏶 Jacksonville 23, 😌 Pittsburgh 17 🕮

October 16, 2005 Heinz Field 63,891



PITTSBURGH — Pittsburgh turned the ball over four times, including a game-winning interception return for a score in overtime, as it suffered a disappointing 23-17 defeat to the Jacksonville Jaguars at Heinz Field.

The Steelers, who had just two turnovers in their first four games of the season, lost two turnovers in overtime alone as they finished the game with three interceptions and one fumble. The final interception was a 41-yard pick by Rashean Mathis just 3:36 into overtime.

Jacksonville opened with a 7-0 lead in the first quarter as Greg Jones scored from seven yards out. The touchdown was setup by the first interception of the day, a Mike Peterson pick returned to the Steelers' 7.

Pittsburgh responded with a four-play, 65-yard drive on the ensuing possession that ended with a 15-yard scoring pass from **0B Tommy Maddox** to **TE Heath Miller**. The score, which was the first play of the second quarter, was set up by a pair of defensive penalties by the Jaguars.

After a three-and-out by Jacksonville, WR Antwaan Randle El returned his third career punt for a touchdown, this time from 72 yards that gave Pittsburgh a 14-7 lead early in the second quarter.

The Jaguars scored the game's next 10 points to take a 17-14 lead into the fourth quarter before **K Jeff Reed** booted a 29-yard field goal to tie the game at 17-17.

The Steelers' defense came up with a number of stops late in the game, including the last series of regulation. Jacksonville drove to Pittsburgh's 32-yard line with under a minute remaining and appeared on their way to a potential game-winning field goal. However, on consecutive plays, the Steelers' cornerbacks stepped up to make game-saving plays. CB Ike Taylor knocked down a Byron Leftwich pass intended for Jimmy Smith in the end zone and CB Bryant McFadden, making his first appearance of his career, intercepted Leftwich on the next play to force overtime.

WR Quincy Morgan returned the overtime kickoff 74 yards to the Jaguars' 26, but a fumble by Maddox three plays later halted the drive.

Pittsburgh's defense came through again and forced a Jacksonville punt on the next series, but Mathis' interception on the Steelers' second play of their next drive ended the game.

Maddox, who played in place of the injured Ben Roethlisberger (knee), finished 11-of-28 for 154 yards with one touchdown and three interceptions. RB Willie Parker had 55 yards on 21 carries while Miller finished with a teamhigh four catches for 72 yards and one touchdown.

e Sun	imary			_				
	1	2	3	4	OT	F		
5 [4-2]	7	3	7	0	6	23		
RS [3-	2) 0	14	0	3	0	17		
0	TIME	PLAY					DRIVE	SCORE
1	1:12	Jones 7 n	un (Scobee	kick)			1-7; 0:07	0.7
2	14:52	Miller 15	pass from N	Aaddox [Re	ed kick)		4-65; 1:20	7-7
2	13:50	Randle El	72 punt ret	um (Reed	kick]		-1-	14-7
2	0:03	Scobee 2	3 FG				6-10; 1:43	14-10
3	11:46	M. Jones	10 pass fro	m Leftwich	(Scobee k	ick)	6-71; 3:14	14-17
4	9:38	Reed 29 F	FG				11-69; 5:14	17-17
DT	11:24	Mathis 41	interception	on return			-1-	17-23
	S [4-2] RS [3- 0 1 2 2 2 2 3 4	1 5 [4-2] 7 RS [3-2] 0 0 TIME 1 1:12 2 14:52 2 13:50 2 0:03 3 11:46 4 9:38	RS (3-2) 0 14 0 TIME PLAY 1 1:12 Jones ? r 2 14:52 Miller 15 2 13:50 Randle E1 2 0:03 Scobee 2 3 11:46 M. Jones 4 9:38 Reed 29	1 2 3 s (4-2) 7 3 7 RS (3-2) 0 14 0 0 TIME PLAY 1 1:12 Jones 7 run (Scobee 2 14:52 Miller 15 pass from N 2 13:50 Randle El 72 punt ret 2 0:03 Scobee 23 FG 3 11:46 M. Jones 10 pass fro 4 9:38 Reed 29 FG	1 2 3 4 5 (4-2) 7 3 7 0 RS (3-2) 0 14 0 3 0 TIME PLAY 1 1:12 Jones 7 run [Scobee kick] 2 14:52 Miller 15 pass from Maddox (Re 2 13:50 Mandle El 72 punt return [Reed 2 0:03 Scobee 23 FG 3 11:46 M. Jones 10 pass from Leftwich 4 9:38 Reed 29 FG	1 2 3 4 0T 5 (4-2) 7 3 7 0 8 RS (3-2) 0 14 0 3 0 0 TIME PLAY 1 1:12 Jones 7 run (Scobee kick) 2 14:52 Miller 15 pass from Maddox (Reed kick) 2 13:50 Randle El 72 punt return (Reed kick) 2 0:03 Scobee 23 FG 3 11:46 M. Jones 10 pass from Leftwich (Scobee kick) 4 9:38 Reed 29 FG	1 2 3 4 0T F s (4-2) 7 3 7 0 6 23 RS (3-2) 0 14 0 3 0 17 0 TIME PLAY 1 1:12 Jones 7 run (Scobee kick) 2 14:52 Miller 15 pass from Maddox (Reed kick) 2 13:50 Randle El 72 punt return (Reed kick) 2 0:03 Scobee 23 FG 3 11:45 M. Jones 10 pass from Leftwich (Scobee kick) 4 9:38 Reed 29 FG	1 2 3 4 0T F \$ (4-2) 7 3 7 0 6 23 RS (3-2) 0 14 0 3 0 17 O TIME PLAY DRIVE 1 1:12 Jones 7 run (Scobee kick) 1-7; 0:07 2 14:52 Miller 15 pass from Maddox (Reed kick) 4-65; 1:20 2 13:50 Randle El 72 punt return (Reed kick) -; - 2 0:03 Scobee 23 FG 6-10; 1:43 3 11:45 M. Jones 10 pass from Leftwich (Scobee kick) 5-71; 3:14 4 9:38 Reed 29 FG 11-69; 5:14

JAC	01	11,57	Matthis 41 interception	HI I C COLLI
Tea	m Stat	istics		
			Jaguars	Steelers
1st Do	wns		17 (6.9.2)	16 [3-7-6]
3rd Do	wns		7-19 (37%)	1-12 (8%)
4th Do	wns		0-1 (0%)	0-0 (0%)
Total N	et Yards		246	218
Plays-	Avg.		73-3.4	60-3.6
Rushin	g Yards		93	73
Rush A	ttAvg.		35-2.7	30-2.4
Passin	g Yards		153	145
Sacks			2-9	3-24
AttCo	mpInt.		35-19-1	28-11-3
Punts-	Avg.		9-46.9	6-31.7
Penalt	ies		10-106	7-80
Fumble	es-Lost		1.0	2-1
Time o	f Poss		36:09	27:27

Individual Statistics

RUSHING: Jac. — 6. Jones 18-77, 1 TD; Pearman 15-22; Leftwich 1-1; M. Jones 1-[-7]. Pft. — Parker 21-55; Maddox 3-15; Bettis 4-4; Haynes 2-[-1].

PASSING; Jac. – Leftwich 35-19-1, 177, 1 TD. Pit. – Maddox 28-11-3, 154, 1 TD.

RECEIVING: Jac. — Pearman 5-35; Williams 3-50; Smith 3-32; Brady 3-15; M. Jones 2-20, 1 TD; Wilford 2-15; G. Jones 1-10. Pit. — Miller 4-72, 1 TD; Randle El 3-27; Morgan 2-33; Haynes 1-11; Wilson 1-11.

Game 6 🏵 Pittsburgh 27, 🌃 Cincinnati 13



CINCINNATI - In front of a Paul Brown Stadium-record crowd of 66,104, Pittsburgh captured its fourth straight win in Cincinnati with an impressive 27-13 victory over the Bengals.

The Steelers pounded out a season-high 221 yards on the ground, led by RB Willie Parker's 131. It marked Parker's third 100-yard rushing game of the season and fourth of his career, RB Jerome Bettis added 56 rushing yards as the Steelers held the ball for 35:29 in the game.

After a missed FG on their first possession, the Bengals took a 3-0 lead late in the first quarter, However, QB Ben Roethlisberger hit TE Heath Miller on a two-yard scoring strike to give the Steelers the lead for good early in the second quarter. A FG late in the half allowed Pittsburgh to take a 7-6 lead into the half.

The second half completely belonged to the Steelers as they scored 20 unanswered points to take control of the contest. K Jeff Reed, who made a field goal for the 17th straight game, booted a 27-yarder five minutes into the second half to stretch the lead to 10-6.

2

3

4

On the ensuing possession, DE Aaron Smith intercepted a Carson Palmer pass, who earlier threw a pick to S Chris Hope. The Steelers once again capitalized on the Cincinnati miscue as Parker darted 37 yards down the right sideline for a touchdown, giving them a 20-6 advantage midway through the third.

After a three-and-out by Cincinnati, Pittsburgh embarked on a 10-play, 60-yard drive that ate up 6:16 of the clock in the third quarter and ended with a four-yard pass from Roethlisberger to WR Hines Ward.

Reed closed the Pittsburgh scoring with a 39-yard field goal in the fourth before Palmer scored on a four-yard keeper with under two minutes remaining in the game.

Roethlisberger finished 9-of-14 for 93 yards and two touchdowns with one interception, his first of the year. Miller, who caught a touchdown pass in his third straight game, and Ward were the lone Steelers with receptions as Miller finished with team-highs of six catches for 58 yards. Ward added three for 35, stretching his team-record streak of 109 consecutive games with at least one reception.

DE Kimo von Oelhoffen recorded his first sack of the year as did DE Travis Kirschke. Delhoffen also deflected a pass by Palmer which led to Smith's interception. Hope and LBs James Farrior and Larry Foote led all Steelers with seven tackles each.

Game	Su	mm	ary	
			1	

STEELE	RS [4	-2) 0	7	17	3	27		
Bengal	s (5-2	3	3	0	7	13		
TEAM	Q	TIME	PLAY				DRIVE	SCORE
CIN	1	2:37	Graham a	26 FG			11-69; 4:56	0-3
PIT	2	12:15	Miller 2 p	ass from Ro	ethlisberg	er (Reed kick)	9-60; 5:22	7-3
CIN	2	0:28	Graham 3	39 FG			9-72; 3:30	7-6
PIT	3	10:09	Reed 27	FG			4-6; 2:04	10-6

F

		Atlantan		Internal Constanting	
CIN	4	1:57	Palmer 4 run (Graham kick)	7-79; 0:55	27-13
PIT	4	6:56	Reed 39 FG	10-49; 6:18	27-6
PIT	3	0:00	Ward 4 pass from Roethlisberger (Reed kick)	10-60; 6:16	24-6
PIT	3	7:48	Parker 37 run (Reed kick)	3-47; 1:12	17-6
PIT	3	10:09	Reed 27 FG	4-6; 2:04	10-6
CIN	5	0:28	Graham 39 FG	9-72; 3:30	7-6
PIT	5	12:15	Miller 2 pass from Roethlisberger (Reed kick)	9-60; 5:22	7-3
	_	Section 1	0.0000000000000000000000000000000000000	22 00, 1100	

Team Statistics		
	Steelers	Bengals
1st Downs	20 (10-7-3)	20 (7-11-2)
3rd Downs	4-11 [36%]	3-11 [27%]
4th Downs	0-0 (0%)	0-0 (0%)
Total Net Yards	304	302
Plays-Avg.	62-4.9	57-5.3
Rushing Yards	221	91
Rush AttAvg.	47-4.7	19-4.8
Passing Yards	83	211
Sacks	2-16	1-10
AttCompInt.	14-9-1	36-21-2
Punts-Avg.	2-38.5	4-37.5
Penalties	5-65	4-35
Fumbles-Lost	1-1	0.0
Time of Poss.	35:29	24:31

RUSHING: Pit. - Parker 18-131, 1 TD; Bettis 13-56; Haynes 11-35; Ward 1-4; Roethlisberger 4-(-5). Cin. - Johnson 12-65; Houshmandzadeh 1-17; Palmer 3-8, 1 TD; Perry 3-1.

PASSING: Pit. - Roethlisberger 14-9-1, 93, 2 TDs. Cin. - Palmer 36-21-2, 227, 0 TDs.

RECEIVING: Pit. - Miller 6-58, 1 TD; Ward 3-35, 1 TD. Cin. - Houshmandzadeh 7-75; Perry 5-43; Johnson 4-94; Kelly 2-8; Johnson 2-1; Washington 1-6.

Game 7 🏵 Pittsburgh 20, 🤏 Baltimore 19



PITTSBURGH — Pittsburgh used a 37-yard field goal by K Jeff Reed with 1:36 remaining to defeat the visiting Baltimore Ravens, 20-19, in the first Monday Night Football game at Heinz Field in over three years. The Steelers improved to 11-0 at home on Monday night under head coach Bill Cowher.

The Steelers looked poised to take control of the game early as they started the game in impressive fashion, taking the opening kickoff 74 yards on 15 plays that resulted in a touchdown from **OB Ben Roethlisberger** to **TE Heath Miller**. The drive ate up 8:57 off the clock as Miller extended his streak of consecutive games with a touchdown to four, tying the Steelers' tight end record.

Baltimore responded with a nine-play, 73-yard drive over the next 4:09 to tie the game at 7-7. Pittsburgh regained the lead early in the second quarter as CB Deshea Townsend forced a fumble by Jamal Lewis deep in the Ravens end. Reed would kick the first of his two field goals on the night, this one from 42 yards to up the score to 10-7.

Matt Stover's 22-yard field goal with 5:03 left in the first half again knotted the score as the teams entered halftime tied at 10-10.

Miller caught an eight-yard pass from Roethlisberger midway through the third quarter to put the advantage back on the Steelers' side, 17-10. However, the Ravens responded with three consecutive field goals, including a Heinz Field-record 49-yarder by Stover, to take their first lead of the game with under four minutes remaining.

Reed's game-winning kick came after Pittsburgh engineered an eight-play, 60-yard drive over 1:45. On the drive, Roethlisberger was 2-for-2 for 37 yards while RB Jerome Bettis pouned out 18 yards on four consecutive runs to set up Reed's field goal.

Roethlisberger finished the night 18-of-30 for 177 yards with two touchdowns and one interception. WR Hines Ward finished with eight catches for 75 yards while RB Willie Parker posted 63 yards rushing on 14 carries (4.5 avg.).

Miller's fifth and sixth touchdowns of the season marked the most by a Pittsburgh tight end since Mark Bruener had six in 1997.

S Chris Hope picked off his third pass of the season while CB lke Taylor, who also had a fumble recovery notched his first interception of the year.

Game Summary 1 2 3 4 9 19 Ravens [2-5] 3 0 7 STEELERS [5-2] 3 20 SCORE TEAM 0 TIME PLAY DRIVE Miller 4 pass from Roethlisberger [Reed kick] 15-74; 8:57 7-0 PIT 6:03 9-73; 4:09 7.7 BAL 1:54 Taylor 13 pass from Wright (Stover kick) PIT 2 13:21 4-(-12); 1:23 10-7 Reed 42 FG 2 Stover 22 FG 9-38; 4:08 10-10 3 7:47 Miller 8 pass from Roethlisberger (Reed kick) 10-64:5:55 17-13 BAL 4 13:56 Stover 40 FG 17-63; 8:51 RΔI 4 R-40 Stover 49 FG 8-39; 4:07 17-16 BAL 4 3:21 Stover 47 FG 6-17; 2:27 17-19 PIT 4 1:36 Reed 37 FG B-60; 1:45 20-19 **Individual Statistics**

	Ravens	Steelers
1st Downs	20 (6-12-2)	19 (5-13-1)
3rd Downs	9-18 (50%)	4-12 (33%)
4th Downs	1/3 (33%)	1-2 (50%)
Total Net Yards	318	261
Plays-Avg.	73-4.4	51-4.3
Rushing Yards	72	101
Rush AttAvg.	27-2.7	28-3.6
Passing Yards	246	160
Sacks	2-17	2-6
AttCompInt.	44-25-2	31-18-1
Punts-Avg.	1.41.0	3-40.7
Penalties	6-38	4-19
Fumbles-Lost	1-1	2-1
Time of Poss.	31:04	28:56

RUSHING: Bal. — Lewis 17-61; Taylor 8-9; Wright 2-2. Pit. — Parker 14-63; Bettis 8-22; Haynes 1-7; Randle El 1-5; Roethlisberger 4-4.

PASSING: Bal. – Wright 44-25-2, 252, 1 TD. Pit. – Roethlisberger 30-18-1, 177, 2 TDs; Gardocki 1-0-0, 0.

RECEIVING: Bal. – Mason 7-91; Taylor 5-55, 1 TD; Heap 5-38; Wilcox 3-17; Hymes 1-21; Johnson 1-12; Dinkins 1-11; Green 1-7; Lewis 1-0, Pit. – Ward 8-75; Randle El 3-31; Miller 3-18, 2 TDs; Morgan 2-35; Parker 2-18.

SCORE

3-0

6.0

6-3

13-10

20-10





GREEN BAY — Making its first trip to Lambeau Field in 10 years, Pittsburgh used a gritty defensive effort and a solid rushing attack to notch a 20-10 victory over the Green Bay Packers. The victory was the Steelers' third consecutive of the season and their first at Lambeau since 1983.

Pittsburgh's defense held Green Bay QB Brett Favre without a touchdown pass at home for the first time in 27 games and forced three turnovers, including one interception and two fumbles. The Steelers allowed just 65 yards on the ground while not allowing a 100-yard rusher for the 19th straight game.

Sparked by the return of RB Duce Staley, Pittsburgh rushed for 154 yards on 33 carries (4.7 avg.). Staley, who had only played in one game in 2005 prior to Green Bay, pounded out a game-high 76 yards on 15 carries with one touchdown. The Steelers were playing without RB Jerome Bettis and also lost RB Willie Parker in the third quarter with an ankle injury.

Pittsburgh jumped out to a 6-0 lead midway through the first quarter as K Jeff Reed booted two field goals (32, 24), marking the 19th straight game he has made

2

7

0

Reed 32 FG

Reed 24 FG

PLAY

3

0

7

4

7

0

20

10

33:08

Game Summary

0

1

STEELERS [6-2]

Packers [1-7]

Time of Poss.

TEAM

PIT

1

6

3

TIME

6:45

11:40

at least one field goal. It also was his 28th and 29th consecutive field goals from inside 40 yards.

After the Packers' K Ryan Longwell trimmed the lead in half with a 40-yard field goal late in the first quarter, the Steelers scored their first defensive touchdown of the season on Green Bay's first series of the second quarter. S Troy Polamalu scooped up a Favre fumble, which was forced from a sack by CB Bryant McFadden, and darted 77 yards for a touchdown, giving Pittsburgh a 13-3 lead.

The score stayed the same until backup RB Samkon Gado scored from one yard out to put the Packers to within three points, 13-10. However, S Tyrone Carter seized the momentum for good for Pittsburgh as he picked off a Favre pass deep in Green Bay territory half-way through the final quarter, The interception set up a three-yard TD run by Staley, putting the Steelers back in control of the game.

Pittsburgh held off two late drives by the Packers to seal the victoru.

QB Charlie Batch, making his first start for Pittsburgh in place of the injured **Ben Roethlisberger** (knee), finished 9-of-16 for 65 yards with one interception. He also had eight rushes for 14 yards.

Six different players caught a pass for the Steelers, led by two each by FB Dan Kreider, TE Heath Miller and Staley.

Polamalu finished with two fumble recoveries and LB Larry Foote posted a team-best 12 tackles.

DRIVE

7-60: 3:20

6-37:3:36

9-55; 5:45

12-65; 7:34

4-20; 1:55

GB	1	1:00	Longwell 40 FG					
PIT	2	13:44	Polamalu 27 fumble return [Reed kick]					
GB	3	7:26	Gado 1 run (Longwel	l kick]				
PIT	4	6:16	Staley 3 run (Reed kick)					
Tear	m Sta	tistics						
			Steelers	Packers				
1st Do	wns		13 (8-4-1)	16 [4-10-2]				
3rd Do	wns		0-8 (0%)	8-17 (47%)				
4th Do	Downs 0.0 (0%) 0.2							
Total N	et Yards	5	213	268				
Plays-	Avg.		50-4.3	65-4.1				
Rushin	g Yards	,	154	65				
Rush A	ttAvg.		33-4.7	29-2.2				
Passin	g Yards		59	203				
Sacks			1-11	1.6				
AttCo	mpInt		16-9-1	35-20-1				
Punts-	Avg.		4-45.8	3-49.0				
Penalti	es		4-53	8-74				
Fumble	es-Lost		3-0	3-2				

26:52

Individual Statistics

RUSHING: Pit. – Staley 15-76, 1 TD; Randle El 2-41; Batch B-14; Parker 5-13; Haynes 3-10. G.B. – Gado 26-62, 1 TO; Lee 2-3; Favre 1-0.

PASSING: Pit. - Batch 16-9-1, 65, G.B. - Favre 35-20-1, 214.

RECEIVING: Pit. – Kreider 2-13; Miller 2-11; Staley 2-9; Ward 1-12; Parker 1-10; Wilson 1-10. G.B. – Driver 5-64; Chatman 4-43; Henderson 3-36; Franks 3-22; Lee 3-21; Williams 1-19; Gado 1-9.



Game 9 😌 Pittsburgh 34, 🚱 Cleveland 21



PITTSBURGH — WR Hines Ward became the Steelers' all-time leader in receptions and Pittsburgh used a solid offensive effort to defeat Cleveland, 34-21, in a Sunday night matchup at Heinz Field, The Steelers moved into a tie for first place with Cincinnati (7-2).

Ward finished with eight catches for 124 yards and a touchdown, giving him 543 career receptions. He surpassed John Stallworth's previous club record of 537 receptions.

Pittsburgh, which captured its 10th win in the last 11 against Cleveland, fell behind early as the Browns used a 10-play, 66-yard drive to take a 7-0 lead in the first quarter.

RB Jerome Bettis got Pittsburgh on the board in the second quarter on a one-yard scoring run, his 84th career touchdown. K Jeff Reed gave the Steelers the lead for good with a 42-yard field goal with 2:11 remaining in the half, marking the 20th straight game he has made at least one field goal.

On the ensuing possession, **LB Joey Porter** picked off a Trent Dilfer pass in Cleveland territory, which would set up a one-yard scoring plunge by **QB Charlie Batch** with six seconds left in the half, stretching the lead to 17-7. Porter also added his team-leading (tied) fifth sack of the season.

Ward scored on a 51-yard touchdown pass from WR Antwaan Randle El on a reverse early in the third quarter to give Pittsburgh a commanding 24-7 advantage. It was Randle El's second career touchdown pass.

Reed added a 33-yard field goal, his 30th straight inside of 40 yards, to add to Pittsburgh's lead (27-7) before Cleveland broke the Steelers' string of 27 unanswered points with a blocked field goal returned 59 yards for a touchdown.

RB Verron Haynes posted his second touchdown of the season with a 10-yard run at the 1:53 mark of the game. The Browns' added a late touchdown to close the scoring.

Batch, who started the second straight week in place of the injured QB Ben Roethlisberger, finished 13-of-19 for 150 yards with one rushing touchdown. Batch suffered a right hand injury and did not return after halftime as backup QB Tommy Maddox played the final two quarters.

RB Duce Staley, who made his first start of the season, finished with a game-high 64 yards on 17 carries while Haynes added 41 yards.

		1	2	3	4	F				
Browns	(3-6)	7	0	0	14	21				
STEELE	RS (7-2)	0	17	7	10	34				
TEAM	0	TIME	PLAY						DRIVE	SCORE
CLE	1	9:53	Droughns	5 run (Dav	vson kick)				10-66; 5:07	0-7
PIT	2	8:20	Bettis 1 n	un [Reed ki	ck]				8-80; 4:39	7-7
PIT	2	2:11	Reed 42 F	FG G					8-40; 4:06	10-7
PIT	2	0:06	Batch 1 n	un (Reed ki	ck)				9-40; 1:13	17-7
PIT	3	13:19	Ward 51 p	oass from F	Randle El (F	Reed kick)			3-61; 1:41	24-7
PIT	4	14:48	Reed 33 F	G G					4-3; 0:53	27-7
CLE	A	4:23	Bodden 5	9 blocked	FG return [Dawson kick)			-;-	27-14
PIT	4	1:53	Haynes 1	O run (Ree	d kick)				5-29; 2:30	34-14
CLE	4	0:21	Bryant 9	pass from l	Differ (Daw:	son kick)			7-72; 1:32	34-21
Team	Statis	stics					ndividual S	tatistics		

	an Barri a barre mann	annan janan nannan
Team Statistics		
	Browns	Steelers
1st Downs	16 (4-12-0)	25 (12-10-3)
3rd Downs	5-11 (45%)	6-13 (46%)
4th Downs	1-2 (50%)	1-2 (50%)
Total Net Yards	303	382
Plays-Avg.	55-5.5	68-5,6
Rushing Yards	61	159
Rush AttAvg.	19-3.2	41-3.9
Passing Yards	242	553
Sacks	0.0	2-11
AttCompInt.	34-17-1	27-18-0
Punts-Avg.	4-37,0	2-43,5
Penalties	9-75	4-30
Fumbles-Lost	1-1	0-0
Time of Poss.	23:37	36:23

RUSHING: Cle. — Droughns 17-56, 1 TD; Dilfer 1-5; Smith 1-0. Pit. — Staley 17-64; Haynes 9-41, 1 TD; Bettis 9-28, 1 TD; Batch 3-16, 1 TD; Randle El 2-10; Maddox 1-0.

PASSING: Cle: — Dilfer 34-17-1, 253, 1TD. Pit. — Batch 19-13-0, 150; Maddox 7-4-0, 22; Randle El 1-1-0, 51, 1TD.

RECEIVING: Cle. — Bryant 5-82, 1 TD; Droughns 4-67; Northcutt 4-31; Edwards 2-64; Smith 1-9; Heiden 1-0. Pit. — Ward 8-124, 1 TD; Wilson 3-48; Randle El 2-19; Staley 2-16; Haynes 2-10; Kranchick 1-6.

Game 10 🗫 Baltimore 16, 🕏 Pittsburgh 13 🕮



BALTIMORE - Pittsburgh's team-record 11 straight road-winning streak came to a sudden halt as it suffered ts first road loss in over 14 months with a 16-13 overtime setback against the Baltimore Ravens at M&T Bank Stadium. The last loss away from Heinz Field for the Steelers was at Baltimore, a 30-13 defeat in Week 2 of 2004.

Playing for the third straight game without QB Ben Roethlisberger, Pittsburgh could not get its offense rolling early on as it managed just 69 total yards in the first half. The Steelers, however, found themselves only trailing, 13-6, at halftime.

After Baltimore took a 3-0 lead early in the second quarter, Pittsburgh responded with an eight-play, 50yard drive that was capped off by a 44-yard field goal from K Jeff Reed.

The Ravens then grabbed a 10-3 lead on their next possession as Kyle Boller found Randy Hymes in the back of the end zone.

Reed cut the lead to 10-6 with a 37-yard field goal at the 4:29 mark of the first half, which was his 31st straight field goal inside of 40 yards. Pittsburgh obtained the ball as DE Aaron Smith forced a fumble by Boller, which was

Game Summary

picked up by CB Deshea Townsend, who also collected an interception.

A late first-half field goal by K Matt Stover gave Baltimore a 13-6 halftime lead and the score would stay the same until five minutes left in the game. After not being able to muster hardly any offense to that point, Pittsburgh embarked on a seven-play, 85-yard drive that ended with an 11-yard touchdown pass from QB Tommy Maddox to RB Willie Parker, tying the score at 13-13.

In overtime, Pittsburgh won the toss and drove to midfield before punting away to the Ravens. After a threeand-out series by Baltimore, the Steelers lost two yards and were forced to punt from their own 33-yard line.

When it appeared Pittsburgh would get the ball back again, the Ravens converted a crucial third-and-10 play that put them at the Steelers' 44-yard line. Seven plays later, Stover drilled a 44-yard field goal that gave Baltimore its third-straight win over Pittsburgh at home.

In a game that saw 21 penalties (Pittsburgh 10, Baltimore 11), 11 sacks and four turnovers, the Steelers ended up outgaining the Ravens, 282-241, in total yards. After allowing 173 yards on 41 plays in the first half, Pittsburgh gave up just 68 yards on 38 plays (1.8 avg.) and limited Baltimore to just 2-of-14 on third downs after halftime. The Steelers' defense posted five sacks.

Maddox finished 19-of-36 for 230 yards with one touchdown and one interception. Parker added a gamehigh 59 yards rushing on 18 carries.

		1	2	3	4	OT	F		
STEELE	RS [7-	3) 0	6	0	7	0	13		
Ravens	(3-7)	0	13	0	0	3	16		
TEAM	0	TIME	PLAY					DRIVE	SCORE
BAL	2	14:17	Stover 47	FG				10-38; 3:46	0.3
PIT	2	9:53	Reed 44 I	G				8-50; 4:24	3-3
BAL	2	6:09	Hymes 3	pass from I	Boller (Stov	er kick]		8-47; 3:44	3-10
PIT	2	4:26	Reed 37 F	G				4-1; 0:58	6-10
BAL	2	0:24	Stover 25	FG				10-56; 3:56	6-13
PIT	4	5:15	Parker 11	pass from	Maddox (R	eed kick)		7-85; 4:29	13-13
BAL	OT	4:09	Stover 44	FG				10-30; 4:00	13-16

	-		77.007.01.017.0	
Teal	m Stat	istics		
			Steelers	Ravens
1st Do	wns		17 (3-11-3)	18 [7-9-2]
3rd Do	wns		4-15 (27%)	7-20 (35%)
4th Do	wns		0-1 (0%)	0-0 (0%)
Total N	et Yards		282	241
Plays-	Avg.		69-4.1	79-3.1
Rushin	g Yards		70	104
Rush A	ttAvg.		25-2.8	38-2.7
Passin	g Yards		212	137
Sacks			5-26	6-34
Att,-Co	mpInt.		38-21-1	36-21-1
Punts-	Avg.		B-41.9	8-43.8
Penalti	es		10-62	11-70
Fumble	es-Lost		1-1	1-1
Time o	Poss.		34:00	36:51

Individual Statistics

RUSHING: Pit. - Parker 18-59; Maddox 4-11; Bettis 2-0; Haynes 1-0. Bal. - Taylor 19-59; Lewis 13-28; Boller 6-17.

PASSING: Pit. - Maddox 36-19-1, 230, 1 TD; Randle El 2-2-0, 16. Bal. - Boller 36-21-1, 163, 1 TD.

RECEIVING: Pit. - Ward 6-81; Miller 5-37; Randle El 4-50; Parker 2-22, TD; Kreider 2-14; Wilson 1-25; Haunes 1-17, Bal. - Clayton 4-43; Mason 4-42; Heap 4-29; Taylor 4-26; Green 3-8; Hymes 2-15, TD.

Game 11 Ulndianapolis 26, 😌 Pittsburgh 7



INDIANAPOLIS — For the first time in a span of 35 games, Pittsburgh suffered back-to-back losses as it fell to the Indianapolis Colts, 26-7, on Monday Night Football at the RCA Dome. The Steelers fell out of first place behind the Cincinnati Bengals while the Colts improved to 11-0 on the year.

Pittsburgh found itself behind 7-0 on Indianapolis' first play from scrimmage as 0B Peyton Manning connected with WR Marvin Harrison on an 80-yard touchdown pass. A Colts' field goal with 6:07 left in the first quarter stretched the lead to 10-0.

However, on Indianapolis' next possession, SS Troy Polamalu intercepted a Manning pass over the middle, returning it 36 yards to the Colts' seven-yard line. Three plays later, OB Ben Roethlisberger found WR Hines Ward in the end zone for a 12-yard score, closing the gap to 10-7 with 1:14 remaining in the first quarter.

Unfortunately for Pittsburgh, that was all the scoring it would come up with the rest of the night. It managed

just 197 yards of total offense (86 rushing, 111 passing) for the entire game as the Colts boasted 366 yards (127 rushing, 239 passing) on the night.

K Mike Vanderjagt hit three more field goals and Manning also added one more touchdown pass as Indianapolis scored the game's final 16 points over the last three quarters to snap a nine-game losing streak to the Steelers.

RB Willie Parker had a team-best 43 yards rushing but Colts' RB Edgerrin James stole the show, posting 124 yards rushing on 29 carries [4.3 avg.]. James became the first running back in 23 games to rush for over 100 yards against Pittsburgh.

TE Heath Miller and Parker led all Steelers' receivers with four catches each.

Roethlisberger, in his first game back after missing three contests with a knee injury, finished 16-of-27 for 133 yards with one touchdown and two interceptions. He also rushed for 21 yards on three carries.

Harrison led the Colts offense with four catches for 128 yards (32.0 avg.) while Manning posted 245 passing yards with two touchdowns and one interception.

		1	2	3	4	F			
STEELE	RS [7-	4) 7	0	0	0	7			
Colts (11-0)	10	6	7	3	26			
TEAM	0	TIME	PLAY					DRIVE	SCORE
IND	1	13:16	Harrison 8	80 pass from	m Manning	(Vande	rjagt kick)	1-80; 0:10	0-7
IND	1	6:07	Vanderjag					9-45; 5:06	0-10
PIT	1	1:14	Ward 12 p	pass from R	oethlisber	ger (Ree	ed kick]	3-7; 2:00	7-10
IND	5	5.22	Vanderjag	t 48 FG				4-6; 0:49	7-13
IND	5	0:00	Vanderjag	t 44 FG				3-19; 0:15	7-16
IND	3	11:47	Fletcher 1	2 pass from	n Manning	(Vande	rjagt kick)	7-37; 3:13	7-23
IND	- 4	1:38	Vanderjag					8-26; 3:53	7-26

IND	4	1:38	Vanderjagt 28 FG	
Tear	m Stat	istics		
			Steelers	Colts
1st Do	wns		10 (3-6-1)	17 [4-12-1]
3rd Do	wns		4-13 [31%]	5-13 [38%]
4th Do	wns		0-1 (0%)	0.0 (0%)
Total N	et Yards		197	366
Plays-	Avg.		54-3.6	59-6.2
Rushin	g Yards		86	127
Rush A	ttAvg.		25-3.4	32-4.0
Passin	g Yards		111	239
Sacks			2-6	3-22
AttCo	mp,-Int.		26-17-2	25-15-1
Punts-	Avg.		6-46.0	5-45.8
Penalti	es		10-62	12-106
Fumble	es-Lost		0.0	1-0

29:13

RUSHING: Pit, — Parker 12-43; Roethlisberger 3-21; Bettis 6-9; Kreider 1-7; Staley 3-6. Ind. — James 29-124; Mungro 2-2; Rhodes 1-1.

PASSING: Pit. – Roethlisberger 26-17-2, 133, 1 TD. Ind. – Manning 25-15-1, 245, 2 TDs.

RECEIVING: Pit. – Miller 4-26; Parker 4-23; Wilson 3-44; Ward 3-28, 1 TD; Randle El 2-5; Morgan 1-7. Ind. – Wayne 5-62; Harrison 4-128, 1 TD; Fletcher 3-28; Clark 2-19; Stokley 1-8.

Time of Poss

Game 12 🌃 Cincinnati 38, 🐨 Pittsburgh 31





PITTSBURGH - Pittsburgh dropped its third straight game for the first time in over two years as it fell to the Cincinnati Bengals, 38-31, in a key AFC North matchup at Heinz Field. The loss dropped the Steelers (7-5) two games behind the division-leading Bengals (9-3).

RB Jerome Bettis put the Steelers ahead 7-0 in the first quarter on a one-yard scoring run, his 85th career rushing touchdown and 72nd with Pittsburgh, Just four plays later the Bengals tied the game with a 43-yard passing play from Carson Palmer to T.J. Houshmandzadeh.

QB Ben Roethlisberger gave Pittsburgh the lead once again, though, as he connected with WR Quincy Morgan on a 25-uard strike, Morgan's first of the season. However, it would prove to be the last lead the Steelers would have the rest of the game.

Cincinnati scored the game's next 14 points to take a 21-14 lead midway through the second quarter before K Jeff Reed booted a 23-yard field goal as time expired in the first half with Pittsburgh trailing by four.

After the Steelers' defense limited the Bengals to a field goal

on their first drive of the second half, their offense took just four plays to tie the game at 24-24 as Roethlisberger found WR Hines Ward for a 20-yard touchdown at the 9:05 mark of the quarter.

Cincinnati quickly regained the momentum, though, as Tab Perry returned the ensuing kickoff 94 yards to the Steelers' three-yard line and Rudi Johnson darted in from one-yard out two plaus later.

The Bengals added to the lead with a 14-yard touchdown by Johnson with six minutes left in the game before Pittsburgh boasted a potential rally,

Ward and Roethlisberger again connected for a score, this one from six yards out with 2:59 left to pull the Steelers to within seven, 38-31.

Pittsburgh's defense stopped the Bengals three-and-out on the next possession, but the Steelers' offense could not do anything on their end as they turned the ball over on downs after losing five yards on the drive.

Roethlisberger finished with a career-high 386 yards passing and three touchdowns on 29-of-41 attempts. He also threw three interceptions.

Ward posted his eighth multiple-touchdown game of his career as he finished with the two scores with nine catches for 135 yards.

Pittsburgh tallied its most uardage in over three years and outgained the Bengals 474-324.

Gam	e Sumr	nary					
		1	2	3	4	F	
Bengal	s (9-3)	7	14	10	7	38	
	RS [7-5]	14	3	7	7	31	
TEAM	0	TIME	PLAY				DRIVE SCORE
DIT	-1	A.AE	Dattie 1 c	un (Dand kie	nle)		9.69.4.24 2.0

I CAN		5 1 1 1 1 Marie	T CAL	DIVITE	SCOTT
PIT	1	4:45	Bettis 1 run (Reed kick)	8-68; 4:34	7-0
CIN	1	3:22	Houshmandzadeh 43 pass from Palmer (Graham kick)	4-74; 1:23	7-7
PIT	1	0:13	Morgan 25 pass from Roethlisberger (Reed kick)	7-72; 3:09	14-7
CIN	2	10:08	Kelly 1 pass from Palmer (Graham kick)	11-53; 5:05	14-14
CIN	2	6:57	Houshmandzadeh 6 pass from Palmer (Graham kick)	6-22; 2:03	14-21
PIT	2	0:00	Reed 23 FG	8-64; 2:52	17-21
CIN	3	11:01	Graham 30 FG	9-51; 3:59	17-24
PIT	3	9:05	Ward 20 pass from Roethlisberger (Reed kick)	4-58; 1:56	24-24
CIN	3	7:57	Johnson 1 run (Graham kick)	2-3; 1:08	24-31
CIN	4	6:09	Johnson 14 run (Graham kick)	6-49; 2:50	24-38
PIT	4	2:59	Ward 6 pass from Roethlisberger (Reed kick)	10-72; 3:10	31-38

121		Lina	mana o pass nom much	made Res fires
Tea	m Stat	istics		
_			Bengals	Steelers

leani Statistics		
	Bengals	Steelers
1st Downs	21 (7-12-2)	28 (9-18-1)
3rd Downs	6.14 (43%)	6-13 (46%)
4th Downs	0-1 (0%)	0-1 (0%)
Total Net Yards	324	474
Plays-Avg.	64-5.1	71-6.7
Rushing Yards	102	95
Rush AttAvg.	25-4,1	28-3.4
Passing Yards	255	379
Sacks	1-5	2-7
AttCompInt.	38-22-0	41-29-3
Punts-Avg.	5-46.8	3-32.0
Penalties	4-30	7-70
Fumbles-Lost	0-0	4-1
Time of Poss.	26:42	33:18

Individual Statistics

RUSHING: Cin. - Johnson 21-98, 2 TDs; Houshmandzadeh 1-7; Palmer 3-(-3), Pit. - Parker 15-71; Bettis 8-13, 1 TD; Ward 1-7; Staley 3-2; Roethlisberger 1-2

PASSING: Cin. - Palmer 38-22-0, 227, 3 TDs. Pit. - Roethlisberger 41-29-3, 386, 3 TDs.

RECEIVING: Cin. - Houshmandzadeh 5-88, 2 TDs; Johnson 5-54; Henry 5-52; Kelly 3-12, 1TD; Perry 2-12; Johnson 1-5; Stewart 1-4. Pit. - Ward 9-135, 2 TDs; Randle El 5-47; Wilson 4-65; Miller 3-44; Bettis 3-24; Staley 2-9; Tuman 1-26; Morgan 1-25, 1 TO; Parker 1-11.

PLAYERS

PITTSBURGH Steelers

Game 13 😌 Pittsburgh 21, 🗢 Chicago 9

2005 Heinz Field 61,237 December 11.



PITTSBURGH - Pittsburgh snapped a three-game losing streak and put itself back into strong contention for a playoff spot as it defeated the visiting Chicago Bears, 21-9, on a snowy afternoon at Heinz Field. The win improved the Steelers' record to 8-5 on the season and snapped an eight-game winning streak by the Bears.

Pittsburgh used a strong rushing attack to take control of the game as it pounded out 190 yards on the ground, including 101 by RB Jerome Bettis. Bettis' 101 yards on 17 carries (5.9 avg.) marked his first 100uard performance of the year and his team-record 50th in his 11 seasons with the Steelers. He tallied 100 of his yards in the second half as the snow fell harder in the final 30 minutes of the game.

He also scored two touchdowns for the 16th time in his career and he moved into fourth place on Pittsburgh's all-time scoring list with 452 points.

The Steelers jumped out to a 7-0 lead with 9:16 left in the first quarter as WR Hines Ward caught a screen pass from QB Ben Roethlisberger and muscled his way into the end zone for a 14-yard score, his teamleading 10th of the season.

Chicago K Robbie Gould cut the lead to 7-3 with a 29yard field goal, but Pittsburgh again got in the end zone midway through the second quarter as Bettis scored from one-yard out to stretch the lead to 14-3 by half-

Another Bettis touchdown with 5:23 left in the third quarter gave the Steelers a commanding 21-3 lead. RB Thomas Jones concluded the game's scoring with a one-yard run early in the fourth, but the kick failed and neither team would be able to notch any more points in the snow.

RB Willie Parker finished with 113 yards of total offense, including 68 yards on the ground on 21 carries and 45 receiving yards on two receptions. Roethlisberger completed 13-of-20 passes for 173 with one touchdown.

Ward led seven players who finished with at least one reception as he posted three catches for 27 yards, extending his Steelers' record for consecutive games with a catch to 116 games.

Pittsburgh outgained the Bears 363-268 and limited Chicago's rushing offense to just 83 yards. The Steelers held the ball for an astounding 37:19 to the Bears' 22:41, which was a season high.

Game Summary

Bears [9-4] 3		3	0	0	Б	9	
STEELE	RS (8-	5) 7	7	7	0	21	
TEAM	0	TIME	PLAY				DRIVE
PIT	1	9:16	Ward 14	oass from R	oethlisber	ger (Reed kick)	5-66; 2:52
CHI	1	2:30	Gould 29	FG			14-63; 6:46
PIT	2	7:25	Bettis 1 r	un (Reed ki	ck)		9-73; 5:19

5:23

13:38

Team Statistics		
	Bears	Steelers
1st Downs	15 (4-10-1)	20 (11-9-0)
3rd Downs	3-13 (23%)	7-14 (50%)
4th Downs	1-2 (50%)	0-1 (0%)
Total Net Yards	268	363
Plays-Avg.	56-4.8	66-5.5
Rushing Yards	83	190
Rush AttAvg.	18-4.6	46-4,1
Passing Yards	185	173
Sacks	0.0	3-22
AttCompInt.	35-17-0	20-13-0
Punts-Avg.	7-39.9	6-40.0
Penalties	1-5	7-55
Fumbles-Lost	0.5	4-0
Time of Poss.	22:41	37:19

Bettis 5 run [Reed kick]

Jones 1 run (kick failed)

Individual Statistics

RUSHING: Chi. - Jones 14-72, 1 TD; Orton 3-8; Peterson 1-3. Pit. - Bettis 17-101, 2 TDs; Parker 21-68; Kreider 1-12; Haynes 4-8; Randle El 1-3; Roethlisberger 2-(-2).

12-52; 7:01

3-71; 1:22

SCORE

2.0 7-3 14-3

21-3

21.9

PASSING: Chi. - Orton 35-17-0, 207, 0 TD. Pit. - Roethlisberger 20-13-0, 173, 1 TO.

RECEIVING: Chi. - Muhammad 8-91; Jones 4-23; Berrian 1-43; Clark 1-27; Gage 1-11; Johnson 1-7; Wade 1-5. Pit. - Ward 3-27, 1 TD; Parker 2-45; Wilson 2-29; Haynes 2-29; Randle El 2-28; Morgan 1-10; Kreider 1-5.



Game 14 🏵 Pittsburgh 18, 🦩 Minnesota 3

December 18, 2005 Hubert H. Humphrey Metrodome 64,136



MINNEAPOLIS — Pittsburgh held its second straight opponent to single digits in scoring as it defeated the Minnesota Vikings, 18-3, for its first-ever victory in the Metrodome. The win kept the Steelers in the thick of the Wild Card hunt as it improved their record to 9-5 on the year while it also snapped a six-game winning streak by the Vikings (8-6).

The Steelers used a solid defensive effort to put the clamps on Minnesota's offense all day, particularly in the second half. Pittsburgh forced three turnovers (two interceptions, one fumble) in the game and held the Vikings' to just 25 total yards after halftime.

Pittsburgh opened with a 3-0 lead on their first drive of the game as K Jeff Reed connected on a 21-yard field goal with 11:07 remaining in the first quarter. The drive was highlighted by a 50-yard reception by TE Heath Miller.

Minnesota scored its only points of the game after capitalizing on a muffed punt by Pittsburgh at its own three-yard line. The Steelers' limited the Vikings to just one yard after the turnover and held them to a 20-yard field goal by K Paul Edinger.

Pittsburgh's defense again came up with a huge play as LB Joey Porter picked off a QB Brad Johnson pass at the Steelers' six-yard line early in the second quarter.

WR Antwaan Randle El gave Pittsburgh great field position with a 72-yard punt return with just under seven minutes remaining in the first half, which set up a three-yard touchdown run by QB Ben Roethlisberger, his second of the year.

CB Deshea Townsend recorded his second interception of the year as he snagged a Johnson pass out of the air in the end zone for the Steelers' second defensive red zone turnover of the game.

In the third quarter, Reed connected on two field goals, including a 26-yarder with 36 seconds left that was his 34th straight made inside of 40 yards. Additionally in the quarter, **DE Kimo von Oelhoffen** blocked his second career field goal as he batted down an Edinger 32-yard attempt.

Pittsburgh's defense put the final points on the board in the fourth quarter as Porter and LB Larry Foote combined to tackle Vikings' RB Michael Bennett in the end zone for a safety, capping off a stellar defensive effort.

RB Willie Parker finished with a game-high 81 yards on 14 carries (5.8 avg.). Roethlisberger was 10-of-15 for 149 yards and a passer rating of 99.0. Miller led the receivers with two catches for 58 yards.

Game	Sun	mary							
		1	2	3	4		F		
STEELE	RS (9-	5) 3	7	6	2		18		
Vikings	(8-6)	3	0	0	0		3		
TEAM	0	TIME	PLAY					DRIVE	SCORE
PIT	1	11:07	Reed 21	FG				7-72; 3:53	3-0
MIN	1	1:59	Edinger 2	O FG				4-1; 2:26	3-3
PIT	5	3:30	Roethlisb	erger 3 run	(Reed kick	k)		6-14; 3:12	10-3
PIT	3	3:49	Reed 41	FG				9-63; 6:11	13-3
PIT	3	0:36	Reed 26 I	FG				5-21; 3:13	16-3
PIT	4	11:45	Bennett t	ackled in er	nd zone for	safet	ty (Foote, Porter)	-;-	18-3

211		a raile in aniaid (
Team Statistics		
	Steelers	Vikings
1st Downs	14 (7-5-2)	11 (2-7-2)
3rd Downs	5-15 (33%)	3-12 (25%)
4th Downs	1-1 (100%)	0-0 (0%)
Total Net Yards	275	185
Plays-Avg.	58-4,7	49-3.8
Rushing Yards	142	54
Rush AttAvg.	39-3.6	17-3.2
Passing Yards	133	131
Sacks	2-12	4-16
AttCompInt.	15-10-0	30-16-2
Punts-Avg.	6-47,0	6-44,5
Penalties	12-129	13-95
Fumbles-Lost	2-1	3-1
Time of Poss.	36:48	23:12

Individual Statistics

RUSHING: Pit. – Parker 14-81; Haynes 9-36; Bettis 9-16; Roethlisberger 6-7, 1 TD; Randle El 1-2. Min. – Bennett 11-43; Johnson 1-6; Moore 2-5; Fason 3-0.

PASSING: Pit. – Roethlisberger 15-10-0, 149, 0 TD. Min. – Johnson 30-16-2, 143, 0 TD.

RECEIVING: Pit. – Miller 2-58; Randle EI 2-48; Wilson 2-16; Parker 2-16; Ward 2-11, Min. – K. Robinson 3-34; Taylor 3-28; M. Robinson 2-38; Burleson 2-24; Wiggins 2-9; Moore 2-9; Kleinsasser 1-6; Bennett 1-(-5).

Game 15 😌 Pittsburgh 41, 🚱 Cleveland 0

ecember 24, 2005 Cleveland Browns Stadium 73,136



CLEVELAND - The Steelers recorded their first shutout in more than five years as they dominated the Cleveland Browns, 41-0, on Christmas Eve at Cleveland Browns Stadium. Pittsburgh (10-5) won its third straight game and kept control of their own fate of securing a Wild Card berth.

Pittsburgh took control of the game from the outset as RB Jerome Bettis capped off an 11-play drive with a two-yard scoring run, his 75th rushing touchdown as a Steeler. WR Hines Ward put Pittsburgh ahead 14-0 on its next possession as he caught a QB Ben Roethlisberger pass in the back of the end zone for a seven-yard score. It was Ward's 52nd receiving touchdown, ranking him second on the team's all-time list.

K Jeff Reed booted two field goals in the second quarter to give Pittsburgh a 20-0 halftime lead as it outgained the Browns 251-22 in the first half, including limiting the Browns to just one yard in the first quarter.

RB Willie Parker darted 80 yards for a touchdown with just over nine minutes remaining in the third quarter to stretch the lead to 27-0. The 80-yard touchdown run was the longest by a Steeler since QB Kordell Stewart rushed 80 yards for a touchdown against Carolina on Dec. 22, 1996. It was also the fourth-longest (tied) run in team history and the longest by a Pittsburgh running back since John "Frenchy" Fugua had an 85-yard touchdown run at Philadelphia on Dec. 20, 1970.

The Steelers tacked on another third-quarter touchdown as RB Verron Haynes scored his third touchdown of the season, a 15-yard run with 1:05 left in the quarter. WR Quincy Morgan capped off the scoring as he hauled in a 31-yard touchdown strike from backup QB Charlie Batch with 6:16 left in the game.

The Steelers defense posted a season-high (tied) eight sacks, including three by LB Joey Porter and two by DE Brett Keisel. Pittsburgh allowed just 55 rushing yards and outgained the Browns 457-178. It was the first Steelers' shutout since they defeated Cleveland 22-0 on Oct. 22, 2000.

Parker had 130 rushing yards on 17 carries (7.6 avg.) with one touchdown to eclipse the 1,000-yard mark for rushing yards for the first time in his career. He became the first Steelers' running back to gain over 1,000 yards in a season since Bettis had 1,072 rushing yards in 2001. He also became the first Steelers' back other than Bettis to break the 1,000-yard rushing mark in a season since RB Barry Foster had 1,690 in 1992.

Ward finished with seven catches for 105 yards to give him 6,990 yards receiving in his career, just 10 yards shy of becoming just the second Steelers receiving to reach the 7,000-yard plateau for receiving yards.

Game Summary 2 3 4 F 1 STEELERS [10-5] 6 14 7 41 Browns (5-10) 0 0 0 0 TEAM Q TIME PLAY DRIVE SCORE PIT 7:48 Bettis 2 run (Reed kick) 11-84: 5:51 7-0 1 Ward 7 pass from Roethlisberger (Reed kick) PIT 3:30 6-63; 3:08 14-0 Reed 26 FG 6-55; 2:31 17-0 PIT 13:21 2 2:17 Reed 31 FG 8-38; 3:45 9:02 Parker 80 run (Reed kick) 1-80; 0:12 22-0 PIT 3 PIT 3 1:05 Haynes 15 run (Reed kick) 2-15; 0:45 34-0 7-56; 5:13 41-0

PIT	4	6:16	Morgan 31 pass from	Batch (Reed kick
Tea	m Stat	istics		
			Steelers	Browns
ist Do	wns		20 (8-12-0)	12 (4-8-0)
3rd Do	wns		7-12 (58%)	2-16 [13%]
4th Do	wns		0-0 (0%)	3-5 (60%)
Total N	let Yards		45?	178
Plays-	Avg.		58-7.9	66-2.7
Rushir	ng Yards		209	55
Rush A	AttAvg.		35-6.0	19-2.9
Passin	g Yards		248	123
Sacks			8-60	2-9
AttCo	mpInt.		21-14-0	39-20-0
Punts-	Avg.		3-42.0	8-41.9
Penalt	ies		3-30	4-25
Fumbl	es-Lost		1-1	5-1
Time o	Poss.		31:39	28:21

Individual Statistics

RUSHING: Pit. - Parker 17-130, 1 TD; Haynes 10-57, 1 TD; Bettis 7-24, 1 TD; Randle El 1-[-2], Cle. - Droughns 10-36; Frye 3-9; Suggs 4-7; Smith 2-3,

PASSING: Pit. - Roethlisberger 20-13-0, 226, 1 TD; Batch 1-1-0, 31, 1 TD, Cle. - Frye 39-20-0, 183.

RECEIVING: Pit. - Ward 7-105, 1 TD; Wilson 2-63; Morgan 1-31, 1TD; Miller 1-21; Randle El 1-20; Haynes 1-13; Kreider 1-4. Cle. Shea 5-27; Northcutt 5-23; Bryant 4-50; Jackson 3-41; Heiden 2-13; Droughns 1-29.



Game 16 ③ Pittsburgh 35, 🎤 Detroit 21

January 1, 2006 Heinz Field 63,794



PITTSBURGH — The Steelers used a strong rushing attack and solid special teams play to win their fourth straight game with a 35-21 victory over the Detroit Lions at Heinz Field. The victory clinched a Wild Card playoff berth for the Steelers [11-5].

RB Willie Parker had 135 yards rushing, his fifth 100yard game of the season, on a career-high 26 carries [5.2 avg.] and RB Jerome Bettis tied a career high by rushing for three touchdowns. Bettis finished the game with 41 yards on 10 carries [4.1 avg.].

The special teams contributed with a touchdown and a fumble recovery.

Pittsburgh grabbed an early 7-0 lead in first quarter when WR Antwaan Randle EI returned a punt 81 yards for a touchdown, his second of the season, with only a little over a minute off the clock.

The Lions (5-11) responded with two touchdown passes from Joey Harrington. Harrington hit Marcus Pollard and Cory Schlesinger from 11 and 1 yard scores respectively to give Detroit a 14-7 lead. Bettis answered the Lions by scoring three straight times. Bettis' first touchdown came on a fourth-and-goal play to tie the score at 14. CB Chidi Iwuoma forced a fumble on a Pittsburgh punt that was recovered by DE Brett Keisel to set up the go-ahead touchdown, a five-yard run by Bettis to give the Steelers a 21-14 halftime lead.

The Steelers opened the second half with a 77-yard scoring drive, capped by Bettis' third touchdown from four yards out to extend the Pittsburgh lead to 28-14.

Harrington threw his third touchdown pass, a 15-yard strike to Roy Williams, to cut into the lead, but the Lions wouldn't score again for the rest of the game.

Pittsburgh added an insurance touchdown when QB Ben Roethlisberger dove into the end zone from seven yards out to close out the scoring.

WR Hines Ward caught a 40-yard pass from Roethlisberger to give him 7,030 career receiving yards, becoming only the second Steeler to achieve that mark (John Stallworth). Ward also extended his streak of consecutive games with at least one catch to 119.

TE Heath Miller caught a 43-yard pass and led the team in receptions for the fourth time on the season with three catches for 62 yards (20.7 avg.).

Game Summ	ary				
	1	2	3	4	F
Lions (5-11)	14	0	7	0	21
STEELERS (11-5)	14	7	14	0	35
TELLI 0 :	****	mi 110			

TEAM	0	TIME	PLAY	DRIVE	SCORE
PIT	1	13:43	Randle El 81 punt return (Reed kick)	-;-	7-0
DET	1	9:43	Pollard 11 pass from Harrington (Hanson kick)	8-59; 4:00	7-7
DET	1	3:33	Schlesinger 1 pass from Harrington (Hanson kick)	7-81; 3:46	7-14
PIT	1	0:21	Bettis 1 run (Reed kick)	6-33; 3:12	14-14
PIT	2	1:11	Bettis 5 run (Reed kick)	4-37; 1:24	21-14
PIT	3	11:00	Bettis 4 run (Reed kick)	7-77; 4:00	28-14
DET	3	5:32	Roy Williams 15 pass from Harrington (Hanson kick)	12-63; 5:28	28-21
PIT	3	0:42	Roethlisberger 7 run [Reed kick]	8-82; 4:50	35-21
_	_				

Team Statistics		
	Lions	Steelers
1st Downs	16 (3-12-1)	20 (13-5-2)
3rd Downs	10-17 (59%)	4-10 (40%)
4th Downs	0-0 (0%)	1-1 (100%)
Total Net Yards	308	331
Plays-Avg.	59-5.2	61-5.4
Rushing Yards	105	199
Rush AttAvg.	25-4.2	44-4.5
Passing Yards	203	132
Sacks	1.3	1.9
AttCompInt.	33-17-0	16-7-2
Punts-Avg.	6-39.2	4-41.0
Penalties	5-47	2-15
Fumbles-Lost	3-2	0-0
Time of Poss.	27:29	32:31

Individual Statistics

RUSHING: Det. – Jones 18-78; Bryson 3-11; Harrington 2-11; Smith 2-5. Pit. – Parker 26-135; Bettis 10-41, 3 TDs; Haynes 4-17; Roethlisberger 3-5; Randle El 1-1.

PASSING: Det. – Harrington 33-17-0, 212, 3TDs. Pit. – Roethlisberger 16-7-2, 135.

RECEIVING: Det. — Pollard 4-50, 1 TD; Vines 4-44; R. Williams 3-31, 1 TD; Smith 2-16; Schlesinger 2-6; Bryson 1-63; Jones 1-2, Pit. — Miller 3-62; Ward 1-40; Parker 1-17; Randle El 1-13; Haynes 1-3.



AFC Wild Card Game 🟵 Pittsburgh 31, 🥵 Cincinnati 17



CINCINNATI — Pittsburgh scored 24 unanswered points to turn a 17-7 deficit into a 31-17 victory over division-rival Cincinnati in the AFC Wild Card Game at Paul Brown Stadium. The win marked the first road playoff victory for head coach Bill Cowher.

The Pittsburgh offense compiled 346 total yards led by QB Ben Roethlisberger, who had a career game in the postseason by throwing three touchdowns and finishing with a quarterback rating of 148.7. The Steelers gained 144 rushing yards. RB Jerome Bettis ran for 52 yards on 10 carries (5.2 avg.) and one touchdown. WR Cedrick Wilson caught three passes for 104 yards (34.7 avg.), with a long of 54 and one touchdown in his first postseason game with Pittsburgh.

The Steelers defense recorded four sacks, two interceptions and held the Bengals to just 84 yards rushing while posting a shutout in the second half.

Cincinnati was dealt an early blow when starting QB Carson Palmer suffered a torn ACL on the first offensive play of the game. Despite the loss, the Bengals jumped out to a 10-0 lead with a 23-yard field goal by K Shayne Graham and a 20-yard touchdown run by RB Rudi Johnson. Pittsburgh got on the board when RB Willie Parker took a screen pass 19 yards for a touchdown, the first postseason touchdown catch by a Steelers' running back since Rocky Bleier in Super Bowl XIII (Jan. 21, 1979).

Backup QB Jon Kitna gave the Bengals another 10-point lead after he hit WR T.J. Houshmandzadeh for a sevenyard score. The Bengals would not score again.

Pittsburgh responded with four straight scores. Roethlisberger completed a five-yard touchdown pass to WR Hines Ward for the final score of the first half. Ward extended his streak to five consecutive postseason games with at least one touchdown and the Steelers trailed, 17-14, at halftime.

The Steelers scored on their opening drive of the second half with a five-yard touchdown run by Bettis to give Pittsburgh its first lead at 21-17. Pittsburgh extended its lead with a trick play. WR Antwaan Randle El took a direct snap and ran to his right. He stopped and threw the ball across the field to Roethlisberger, who then threw a 43-yard touchdown strike to Wilson.

LB James Farrior ended the next Bengals' possession by intercepting a Kitna pass. The turnover led to a 21-yard field goal by K Jeff Reed to complete the scoring. Pro Bowler SS Troy Polamalu also intercepted a Kitna pass as the Bengals' first playoff appearance in 15 years ended in defeat.

	_	mary		-	- 7				
	-	1	2	3	4	F			
STEELE	RS [12	-5) 0	14	14	3	31			
Bengal	s (11-6) 10	7	0	0	17			
TEAM	0	TIME	PLAY					DRIVE	SCORE
CIN	1	6:54	Graham a	23 FG				9-84; 4:25	0-3
CIN	1	1:09	Johnson	20 run [Gra	ham kick)			7-76; 3:26	0-10
PIT	2	13:11	Parker 19	pass from	Roethlisbe	rger (Reed kick)		8-60; 2:58	7-10
CIN	2	6:13	Houshma	andzadeh 7	pass from	Kitna (Graham kick)		14-57; 6:58	7-17
PIT	2	3:48	Ward 5 p.	ass from Ro	ethlisberge	er [Reed kick]		6:76; 2:25	14-17
PIT	3	5:12	Bettis 5 r	run (Reed ki	ck)			8-66; 4:39	21-17
PIT	3	1:13	Wilson 4	3 pass from	Roethlisbe	erger (Reed kick)		3-50; 1:25	28-17
PIT	4	10:29	Reed 21	FG				6-37; 2:56	31-17
_	_	stics	Need 21	70		Individ	ual Statistics	0-31, 2:30	

Team Statistics		
	Steelers	Bengals
1st Downs	19 (9-8-2)	19 (4-13-2)
3rd Downs	6-11 [55%]	9-16 (56%)
4th Downs	0.0 (0%)	0-1 (0%)
Total Net Yards	346	327
Plays-Avg.	56-6.2	65-5.0
Rushing Yards	144	84
Rush AttAvg.	34-4.2	20-4.2
Passing Yards	202	243
Sacks	4-20	1.6
AttCompInt.	21-14-0	41-25-2
Punts-Avg	3-47.0	3-43.7
Penalties	6-39	7-90
Fumbles-Lost	0.0	2.0
Time of Poss	28:57	31:03

RUSHING: Pit. – Bettis 10-52, 1 TD; Haynes 3-46; Parker 16-3B; Randle El 1-5; Roethlisberger 4-3. Cin. – Johnson 13-56, 1 TD; Kitna 4-25; Perry 2-3; Larson 1-0.

PASSING: Pit. – Roethlisberger 19-14-0, 208, 3 TDs; Bettis 1-0-0, 0; Randle 1-0-0, 0. Cin. – Kitna 40-24-2, 197, 1TD; Palmer 1-1-0, 56.

RECEIVING: Pit. – Wilson 3-104, 1 TD; Parker 3-41, 1 TD; Miller 2-15; Randle El 2-15; Ward 2-10, 1 TD; Haynes 1-14; Tuman 1-9. Cin. – Perry 6-11; Walter 5-73; C. Johnson 4-59; Houshmandzadeh 4-25, 1 TD; R. Johnson 2-14; Schobel 2-11; Henry 1-66; Kelly 1-4.



AFC Divisional Playoff 🏵 Pittsburgh 21, 🗸 Indianapolis 18



INDIANAPOLIS — Pittsburgh advanced to its second straight AFC Championship Game with a dramatic 21-18 victory over the Indianapolis Colts at the RCA Dome. The win propelled the Steelers to their sixth appearance in the conference title game during Bill Cowher's 14 seasons as head coach for Pittsburgh and it also marked the first time a six seed advanced to the conference championship in league history.

Avenging an earlier-season setback to the Colts, Pittsburgh came out of the gates on fire by scoring on a 10-play, 84-yard drive to open the game that culminated with a six-yard touchdown pass from **OB Ben Roethlisberger** to **WR Antwaan Randle** El.

The Steelers upped their lead to 14-0 in the first quarter after Roethlisberger connected with rookie TE Heath Miller on a seven-yard score.

Pittsburgh's defense, which kept the high-scoring Indianapolis offense in check for most of the game, allowed just a field goal in the first half as they entered the half with a 14-3 advantage.

The Steelers stretched the lead to 21-3 with under two minutes remaining in the third quarter as RB Jerome Bettis dove in from one yard out. It was his eighth career postseason rushing touchdown and the fourth straight game with a rushing score.

Indianapolis finally posted a touchdown as Peyton Manning hit Dallas Clark for a 50-yard strike early in the fourth quarter, pulling the Colts to within 21-10.

Pittsburgh took over eight minutes off the clock but came up empty on their next offensive drive. Indianapolis then used a three-yard rushing touchdown by Edgerrin James and a successful two-point conversion to make the game 21-18 with 4:24 remaining.

After punting the ball back to the Colts with 2:31 left in the game, Pittsburgh's defense appeared to have sealed the victory by pressuring Indianapolis to minus-16 yards while giving the ball back to its' offense on the two-yard line.

However, on the first play Bettis uncharacteristically fumbled and Nick Harper picked up the ball and darted to the Colts' 42-yard line before Roethlisberger made a shoestring tackle. Five plays later, Mike Vanderjagt's potential gametying 46-yard field goal sailed wide right with 21 seconds remaining.

Pittsburgh posted five sacks on the day, including 2.5 by LB James Farrior. It limited the Colts to just 58 yards rushing.

Roethlisberger became the first quarterback in NFL history to reach the conference championship game in each of his first two seasons as he finished 14-of-24 for 197 yards and two touchdowns and one interception.

Gam	e Sun	nmary							
	-	1	2	3	4	F			
STEELE	RS [13	3-5) 14	0	7	0	21			
Colts (14-3)	0	3	0	15	18			
TEAM	0	TIME	PLAY					DRIVE	SCORE
PIT	1	9:25	Randle El	6 pass fro	m Roethlisl	berger (R	eed kick)	10-84; 5:35	7.0
PIT	1	3:12	Miller 7 p	ass from R	pethlisberg	er (Reed	kick)	7-72; 2:53	14-0
IND	. 5	1:20	Vanderjag	t 20 FG				15-96; 9:39	14-3
PIT	3	1:26	Bettis 1 n	un (Reed k	ick)			6-30; 3:21	21-3
IND	4	14:09	Clark 50 p	ass from N	Manning (Va	anderjagt	kick)	6-72; 2:17	21-10
IND	4	4:24	James 3	run (Manni	ng to Wayn	e pass)		6-80; 1:39	21-18

Team Statistics		
	Steelers	Colts
1st Downs	21 (10-8-3)	15 [4-11-0]
3rd Downs	6-14 [43%]	3-13 (23%)
4th Downs	2-2 (100%)	1-2 (50%)
Total Net Yards	295	305
Plays-Avg.	68-4.3	57-5.4
Rushing Yards	112	58
Rush AttAvg.	42-2.7	14-4.1
Passing Yards	183	247
Sacks	5-43	2-14
AttCompInt.	24-14-1	38-22-0
Punts-Avg.	5-41.6	6-45.3
Penalties	2-8	9-67
Fumbles-Lost	1-1	1-0
Time of Poss.	34:52	25:08

Individual Statistics

RUSHING: Pit. – Parker 17-59; Bettis 17-46, 1 TO; Haynes 2-8; Kreider 1-2; Roethlisberger 5-(-3). Ind. – James 13-56, 1 TO; Rhodes 1-2.

PASSING: Pit. – Roethlisberger 24-14-1, 197, 2 TDs. Ind. – Manning 38-22-1, 290, 1 TD.

RECEIVING: Pit. – Ward 3-58; Miller 3-51, 1 TD; Randle El 3-30, 1 TD; Parker 3-19; Tuman 1-19; Haynes 1-0. Ind. – Wayne 7-97; James 5-26; Clark 4-84, 1 TD; Harrison 3-52; Fletcher 2-18; Stokley 1-13. BALL

PITTSBURGH Steelers

AFC Championship Game ③ Pittsburgh 34, 50 Denver 17



DENVER — Pittsburgh advanced to its first Super Bowl in 10 years as it defeated the Denver Broncos, 34-17, at IN-VESCO Field at Mile High. The Steelers, who won their seventh straight game overall, became the first team in NFL history to win three straight road playoff games and became the first sixth seed to play in the Super Bowl.

Pittsburgh **OB Ben Roethlisberger** continued his outstanding postseason play as he finished 21-of-29 for 275 yards with two touchdowns and no interceptions for a passer rating of 124.9. He also added a four-yard rushing touchdown late in the game.

The Steelers jumped out to a 3-0 lead in the first quarter as K Jeff Reed booted a 47-yard field goal with 4:11 left. It was the longest postseason field goal for Pittsburgh since Norm Johnson had a 50-yarder in the 1996 AFC Wild Card Game.

Roethlisberger then hit WR Cedrick Wilson on a 12-yard touchdown pass on the first play of the second quarter to up the lead to 10-0.

After a Jason Elam field goal pulled the Broncos to within 10-3, Pittsburgh scored two times in the final two minutes of

the first half to take a 24-3 halftime lead. RB Jerome Bettis scored from three yards out and WR Hines Ward hauled in a 17-yard pass from Roethlisberger with seven seconds left.

Denver used a 30-yard pass from Jake Plummer to Ashley Lelie with 3:36 left in the third quarter to trim the Steelers' advantage to 24-10. However, Reed came right back with a 42-yard field goal on the next possession to make it a 27-10 lead with 13:38 left in the game.

Mike Anderson scored on a three-yard run with just under eight minutes left to bring Denver to within 10 points (27-17), but Roethlisberger's four-yard touchdown sealed the victory for Pittsburgh.

Wilson finished with a game-high five catches for 92 yards while Ward added five receptions for 59 yards. WR Antwaan Randle El also pulled in four catches for 52 yards.

Pittsburgh held the ball for 36:07 but was outgained on the ground 97-90. The Steelers finished with 358 total yards to the Broncos' 308.

CB Ike Taylor and LB Larry Foote each collected an interception for the Pittsburgh defense, while DE Brett Keisel posted two sacks. LB Joey Porter added one sack and also forced a fumble by Plummer.

The Steelers finished the game with an astounding 63 percent (10 of 16) conversion rate on third down.

Game Summary 2 3 4 F 1 STEELERS [14-5] 21 0 10 34 Broncos [14-4] 3 17 0 TEAM n TIME PI AY DRIVE SCORE PIT 4:11 Reed 47 FG 12-62; 6:29 3.0 1 14:54 Wilson 12 pass from Roethlisberger (Reed kick) 5-39; 2:53 DEN 10-3 12-55: 5:31 PIT 1:55 Bettis 3 run (Reed kick) 14-80; 7:28 17-3 PIT Ward 17 pass from Roethlisberger [Reed kick] 24-3 5-38: 1:41 DEN 3 3:36 Lelie 30 pass from Plummer (Elam kick) 5-80; 2:24 24-10 PIT 4 13:38 Reed 42 FG 8-47: 4:58 27-10 DEN 4 7:52 Anderson 3 run (Elam kick) 7-72; 3:47 27-17 Δ 2:59 Roethlisberger 4 run (Reed kick) 5-17; 1:53 34-17 **Team Statistics Individual Statistics**

Steelers Broncos 16 (5-8-3) 1st Downs 20 (5-15-0) 5-11 (45%) 3rd Downs 10-16 [63%] 4th Downs 0.0 (0%) 2-3 [67%] 308 Total Net Yards 358 54-5.7 64-5.6 Plays-Avg. 90 97 Rushing Yards Rush Att.-Avg. 33-2.7 21-4.6 211 Passing Yards 268 Sacks 3-12 2.7 Att.-Comp.-Int. 29-21-0 30-18-2 Punts-Avg. 4-37.0 2-43.5 Penalties B-61 Fumbles-Lost 1.0 2-2 36:07 23:53 Time of Poss.

RUSHING: Pit. – Bettis 15-39, 1 TD; Parker 14-35; Roethlisberger 3-12, 1 TD; Ward 1-4, Den. – Anderson 9-36, 1 TD; Bell 5-31; Plummer 7-30.

PASSING: Pit. - Roethlisberger 29-21-0, 275, 2 TDs. Den. - Plummer 30-18-2, 223, 1 TD.

RECEIVING: Pit. – Wilson 5-92, 1 TD; Ward 5-59, 1 TD; Randle El 4-52; Parker 3-20; Miller 2-31; Washington 1-13; Haynes 1-8. Den. – Bell 5-28; Smith 4-61; Putzier 4-55; Anderson 3-11; Lelie 2-68, 1 TD.

Super Bowl XL 3 Pittsburgh 21, Seattle 10



DETROIT - Pittsburgh won its fifth Super Bowl title as it captured a 21-10 victory over the Seattle Seahawks at Ford Field. The Steelers' fifth title matched the most in NFL history (S.F. 49ers and Dallas Cowboys).

Backed by a predominantly Pittsburgh crowd, the Steelers were led by Super Bowl MVP Hines Ward, who finished with a game-high 123 receiving yards on five catches [24.6 avg.] with one touchdown.

Pittsburgh struggled offensively in the first quarter as it failed to gain a first down, but found itself down only 3-0 after Seattle's Josh Brown booted a 47-yard field goal with 22 seconds remaining in the opening period.

The Steelers' offense came to life briefly on their first drive of the second quarter, but it was stalled as QB Ben Roethlisberger was picked off by the Seahawks' S Michael Boulware.

Pittsburgh's defense continued to buckle down and halt any Seattle chances of extending its lead throughout the second quarter.

The Steelers finally got on the board late in the half as Roethlisberger dove into the end zone for a one-yard touchdown run, giving Pittsburgh a 7-3 halftime lead. It was his second postseason rushing touchdown and the first-ever by a Steelers' quarterback in a Super Bowl.

Pittsburgh stretched its lead to 14-3 on the second play of the second half as RB Willie Parker darted 75 yards for a score. The 75-yard run was the longest in Super Bowl history, surpassing L.A. Raider Marcus Allen's 74-yard run against Washington in Super Bowl XVIII

After a missed field goal by Brown on Seattle's first drive of the second half, the Steelers appeared on the verge of breaking the game open by driving to the Seahawks' seven-yard line on the ensuing drive. However, Roethlisberger threw an interception at the four-yard line to Kelly Herndon, which he returned 76 yards to the Pittsburgh 20. Three plays later Seattle scored on a 16-yard pass from QB Matt Hasselbeck to TE Jerramy Stephens to cut the lead to 14-10.

The Seahawks had an opportunity to take the lead early in the fourth quarter before Hasselbeck was picked off by CB Ike Taylor at the Steelers' five-yard line. Taylor finished with a team-best seven tackles.

Pittsburgh all but sealed the game on a gadget play. WR Antwaan Randle El took a reverse handoff and threw a 43-yard strike to Ward, pushing the Pittsburgh lead to 21-10 with 8:56 left in the game. Randle El's touchdown pass was the first by a wide receiver in Super Bowl history.

The Steelers' defense clamped down on the final two Seattle possessions to post the victory.

Roethlisberger became the youngest starting quarterback to win a Super Bowl and finished 9-of-21 for 123 yards. Parker finished with a team-high 93 yards on 10 carries, while RB Jerome Bettis added 43 yards on 14 rushes.

Pittsburgh's defense racked up three sacks.

				2	3	4	F			
Seahaw	vks (1	5-4) 3		0	7	0	10			
STEELE	RS [1	5-5) (1	7	7	7	21			
TEAM	0	TIME		PLAY					DRIVE	SCORE
SEA	1	0:22		Brown 47	FG				7-22; 3:39	0.3
PIT	.2	1:55		Roethlisb	erger 1 run	(Reed kick)		11-59; 6:20	7-3
PIT	3	14:38		Parker 75	run (Reed	kick)			2-75; 0:22	14-3
SEA	3	6:45		Stevens 1	6 pass from	n Hasselbe	ck (Brown	tick)	3-20, 0:53	14-10
PIT	4	8:56	,	Ward 43 p	ass from R	andle El (R	eed kick)		4-56; 1:50	21-10

	Seahawks	Steelers
1st Downs	20 (5-15-0)	14 (6-8-0)
3rd Downs	5-17 (29%)	8-15 [53%]
4th Downs	1-2 (50%)	0-0 (0%)
Total Net Yards	396	339
Plays-Avg.	77-5.1	56-6.1
Rushing Yards	137	181
Rush AttAvg.	25-5.5	33-5.5
Passing Yards	259	158
Sacks	1-8	3-14
AttCompInt.	49-26-1	22-10-2
Punts-Avg.	6-50.2	6-48.7
Penalties	7-70	3-20
Fumbles-Lost	0-0	0-0
Time of Poss.	33:02	26:58

RUSHING: Sea. - Alexander 20-95; Hasselbeck 3-35; Strong 2-7. Pit. - Parker 10-93, 1 TD; Bettis 14-43; Roethlisberger 7-25, 1 TD; Ward 1-18; Haynes 1-2.

PASSING: Sea. - Hasselbeck 49-26-1, 273, 1TD. Pit. - Roethlisberger 21-9-2, 123, 0 TDs; Randle El 1-1-0, 43, 1 TD.

RECEIVING: Sea. - Engram 6-70; Jurevicius 5-93; Jackson 5-50; Stevens 3-25, 1 TD, Strong 2-15; Hannam 2-12; Alexander 2-2; Morris 1-6. Pit. - Ward 5-123, 1 TD; Randle El 3-22; Wilson 1-20; Parker 1-1.

314

REGULAR SEASON

2005 Offense Starting Lineups

NEGOTAL SEASON											
OPPONENT											
	SE	5	97	U	RG	RT	Œ	F	90	RB	89
TENNESSEE [/11]	Randle El	M. Smith	Faneca	Hartings	Simmons	Starks	Tuman	Ward	Roethlisberger	Parker	Miller (TE)
At Houston [9/18]	Randle El	M. Smith	Faneca	Hartings	Simmons	Starks	Tuman	Ward	Roethlisberger	Parker	Miller (TE)
NEW ENGLAND [9/25]	Randle El	M. Smith	Faneca	Hartings	Simmons	Starks	Tuman	Ward	Roethlisberger	Parker	Miller (TE)
At San Diego [10/10]	Randle El	M. Smith	Faneca	Hartings	Simmons	Starks	Tuman	Ward	Roethlisberger	Parker	Kreider
JACKSONVILLE (10/16)	Randle El	M. Smith	Faneca	Hartings	Simmons	Starks	Tuman	Wilson	Maddox	Parker	Miller (TE)
At Cincinnati (10/23)	Randle El	M. Smith	Faneca	Hartings	Simmons	Starks	Tuman	Ward	Roethlisberger	Parker	Miller (TE)
BALTIMORE (10/31)	Randle El	M. Smith	Faneca	Hartings	Simmons	Starks	Miller	Ward	Roethlisberger	Parker	Tuman (TE)
At Green Bay [11/6]	Randle El	M. Smith	Faneca	Hartings	Simmons	Starks	Miller	Ward	Batch	Parker	Kreider
CLEVELAND (11/13)	Randle El	M. Smith	Faneca	Hartings	Simmons	Starks	Miller	Ward	Batch	Staley	Kranchick (TE)
At Baltimore [11/20]	Randle El	Essex	Faneca	Hartings	Simmons	Starks	Miller	Ward	Maddox	Parker	Kreider
At Indianapolis [11/28]	Tuman (TE)	M. Smith	Faneca	Hartings	Simmons	Starks	Miller	Ward	Roethlisberger	Parker	Kreider
CINCINNATI [12/4]	Randle El	Essex	Faneca	Hartings	Simmons	Starks	Miller	Ward	Roethlisberger	Parker	Kreider
CHICAGO (12/11)	Randle El	Essex	Faneca	Hartings	Simmons	Starks	Miller	Ward	Roethlisberger	Parker	Kreider
At Minnesota [12/18]	Randle El	Essex	Faneca	Hartings	Simmons	Starks	Miller	Ward	Roethlisberger	Parker	Kreider
At Cleveland (12/24)	Randle El	M. Smith	Faneca	Hartings	Simmons	Starks	Miller	Ward	Roethlisberger	Parker	Tuman (TE)
DETROIT [1/1]	Randle El	M. Smith	Faneca	Hartings	Simmons	Starks	Miller	Ward	Roethlisberger	Parker	Kreider
POSTSEASON											
	SE	11	97	ں	RG	RT	TE	긥	90	RB	82
At Cincinnati [1/8]	Randle El	M. Smith	Faneca	Hartings	Simmons	Starks	Miller	Ward	Roethlisberger	Parker	Kreider
At Indianapolis [1/15]	Randle El	M. Smith	Faneca	Hartings	Simmons	Starks	Miller	Ward	Roethlisberger	Parker	Kreider
At Denver [1/22]	Randle El	M. Smith	Faneca	Hartings	Simmons	Starks	Miller	Ward	Roethlisberger	Parker	Kreider
Seattle [2/5]	Randle El	M. Smith	Faneca	Hartings	Simmons	Starks	Miller	Ward	Roethlisberger	Parker	Kreider

von Oelhoffen

Hampton Hampton

A. Smith A. Smith

Hampton Hampton

A. Smith

At Indianapolis [1/15]

At Denver [1/22]

Seattle [1/8]

At Cincinnati [1/8]

A. Smith

von Delhoffen von Delhoffen von Delhoffen

von Delhoffen

McFadden (CB)

At Indianapolis [11/28]

CINCINNATI (12/4)

CHICAGO (12/11)

At Baltimore [11/20] At Green Bay (11/6) CLEVELAND [11/13] BALTIMORE [10/31]

Hampton Hampton

At Minnesota (12/18)

At Cleveland [12/24]

POSTSEASON DETROIT [1/1]

OPPONENT

A. Smith

Hampton lampton lampton Hampton Hampton Hampton

OE D		Ec			•	C	do co	9 IV	e i	B490	eres		0 8/9		80 10	in C	PIT	15	B	UF	(6
05 D ⊭	Hope			Норе							_						ST.	Норе	Норе	Норе	Hope
SS	Polamalu	Polamalu	Polamalu	Polamalu	Polamalu	Polamalu	Polamalu	Polamalu	Polamalu	Polamalu	Polamalu	Polamalu	Polamalu	Polamalu	Polamalu	Polamalu	SS	Polamalu	Polamalu	Polamalu	Polamalu
RCB	Townsend	Townsend	Townsend	Townsend	Townsend	Williams	Townsend	Townsend	Townsend	Townsend	Townsend	Townsend	Townsend	Townsend	Townsend	Townsend	RCB	Townsend	Townsend	Townsend	Townsend
TCB	Taylor	Taylor	Logan (S)	Taylor	Taylor	Taylor	Taylor	Taylor	Taylor	Taylor	Taylor	Taylor	Taylor	Taylor	Taylor	Taylor	TCB	Taylor	Taylor	Taylor	Taylor
ROLB	Porter	Porter	Porter	Porter	Porter	Porter	Porter	Porter	Porter	Porter	Porter	Porter	Porter	Porter	Porter	Porter	ROLB	Porter	Porter	Porter	Porter
RILB	Foote	Foote	Foote	Foote	Foote	Foote	Foote	Foote	Foote	Foote	Foote	Foote	Foote	Foote	Foote	Foote	RILB	Foote	Foote	Foote	Foote
LILB	Farrior	Farrior	Farrior	Farrior	Farrior	Farrior	Farrior	Farrior	Kriewaldt	Kriewaldt	Farrior	Farrior	Farrior	Farrior	Farrior	Farrior	LILB	Farrior	Farrior	Farrior	Farrior
LOLB	Haggans	Haggans	Haggans	Harrison	Harrison	Harrison	Haggans	Haggans	Haggans	Haggans	Haggans	Haggans	Haggans	Haggans	Haggans	Haggans	TOLB	Haggans	Haggans	Haggans	Harrison

MEDIA INFORMATION

FOOTBALL STAFF

2006 PLAYERS

2005 IN REVIEW

STEELERS HISTORY

RECORDS

EGULAR SEASON

OPPONENT

von Oelhoffen von Delhoffen von Delhoffen

Hampton Hampton lampton lampton lampton lampton lampton

A. Smith

A. Smith A. Smith A. Smith A. Smith A. Smith A. Smith A. Smith A. Smith A. Smith A. Smith A. Smith A. Smith

NEW ENGLAND (9/25) 4t San Diego (10/10)

TENNESSEE [9/11] At Houston [9/18] A. Smith

JACKSONVILLE (10/16)


At Cincinnati (10/23)

315

FOOTBALL STAFF

2005 Top Individual Performances


			PHEIME			Steelers
Ind [11/20]	Edgerrin James	20	RUSHING Rushes	25	Willia Davlage	Direct .
Ind [11/28] Ind [11/28]		29 124	Yards	26 161	Willie Parker	Det[1
ii [12/11]	Edgerrin James Thomas Jones	36	Long	80t	Willie Parker Willie Parker	Ten (9/1 at Cle (12/2
[9/25]	Corey Dillon	2	TDs	3	Jerome Bettis	Det (1.
n (12/4)	Rudi Johnson	2	103	3	Selonie Berns	perti
The of	(Talai e e insant	-	RECEIVING			
[9/25]	David Givens	9	Receptions	9	Hines Ward	Cin (12
(9/25)	David Givens	130	Yards	135	Hines Ward	Cin (12
d [11/28]	Marvin Harrison	BOt	Long	85t	Hines Ward	NE (9/2
n [12/4]	Houshmandzadeh	5	TDs	2	Hines Ward	at Hou [9/
				2	Hines Ward	NE (9/
				2 2	Heath Miller Hines Ward	Bal (10/3 Cin (12
			PASSING	2	nines naid	rinitz
1 [10/31]	Anthony Wright	44	Attempts	41	Ben Roethlisberger	Cin (12
[9/25]	Tom Brady	31	Completions	29	Ben Roethlisberger	Cin [12
[9/25]	Tom Brady	372	Yards	386	Ben Roethlisberger	Cin (12
Ind [11/28]	Peyton Manning	85t	Long	85t	Ben Roethlisberger	NE (9/2
n [12/4]	Carson Palmer	3	TDs	3	Ben Roethlisberger	Cin (12
1 [1/1]	Joey Hamington	3	The same of the sa		- Annahara	
n [9/11]	Steve McNair	5	INTs	3	Tommy Maddox	Jax [10/
Cin [10/23]	Carson Palmer	2		3	Ben Roethlisberger	Cin [12
I (10/31)	Anthony Wright	2				
Min [12/18]	Brad Johnson	2	PUNT RETURNS			
Bal [11/20]	B.J. Sams	5	Returns	5	Antwaan Randle El	law (4.00)
not (11/cu)	0.3. 3405	2	neturns	5	Antwaan Randle El Antwaan Randle El	Jax [10/: Chi [12/:
				5	Antwaan Randle El	at Min (12/
GB (11/6)	Antonio Chatman	66	Yards	94	Antwaan Randle El	Jax [10/
GB [11/6]	Antonio Chatman	36	Long	B1t	Antwaan Randle El	Det (1
A			TDs	1	Antwaan Randle El	Jax [10/
				1	Antwaan Randle El	Det [1
VI.O.			KICKOFF RETURNS			
n (9/11)	Courtney Roby	6	Returns	4	Ricardo Colclough	Bal (10/
Cin [10/23]	Tab Perry	6		4	Ricardo Colclough	at Bal [11/2
Cle [12/24]	Joshua Cribbs	6				
t [1/1]	Eddie Drummond Tab Perru	6	W. J.		W. 11 . 11 . 11 . 11	
n [12/4] n [12/4]	Tab Perry	197	Yards	84	Quincy Morgan	Cin (12
115/41	N/A	94	Long	74	Quincy Morgan	Jax (10/1
	1925		PUNTS		N/A	
× (10/16)	Chris Hanson	o.	Punts	6	Chris Gardocki	at SD [10/
v [10/10]	Citis Harison	3	runts	5	Chris Gardocki	Jax (10/
				6	Chris Gardocki	at Ind [11/2
				6	Chris Gardocki	Chi [12/
				6	Chris Gardocki	at Min [12/
x [10/16]	Chris Hanson	422	Yards	282	Chris Gardocki	at Min [12/1
GB [11/6]	B.J. Sander	49.0	Avg.	47.0	Chris Gardocki	at Min (12/)
Ind [11/28]	Hunter Smith	58	Long	65	Chris Gardocki	at SD (10/)
Hou (9/18)	Chad Stanley	2	In 20	4	Chris Gardocki	Chi (12/)
SD (10/10) x (10/16)	Mike Scifres Chris Hanson	5				
Bal (11/20)	David Zastudil	5				
Ind [11/28]	Hunter Smith	2				
Min (12/18)	Chris Kluwe	2				
Cle (12/24)	Kyle Richardson	2				
t (1/1)	Nick Harris	2				
lax [10/16]	Chris Hanson	2	Touchbacks	2	Chris Gardocki	at Ind (11/2
Bal [11/20]	David Zastudil	2			anno barabera	4100 (111)
Ind [11/28]	Hunter Smith	2				
1 [12/4]	Kyle Larson	2	THE RESIDENCE OF			
traver!	And the state of		INTERCEPTIONS			
x (10/16)	Rashean Mathis	1	Interceptions	1	Chris Hope	NE [9/2
x (10/16)	Mike Peterson	1		1	Chris Hope	at Cin [10/2
x [10/16]	Terry Cousin	1		1	Chris Hope	Bal [10/3
Cin (10/23) Ind (11/28)	Tory James Mike Doss	1		1	Troy Polamalu	Ten [9/1
(10/31)	Adalius Thomas	1		1	Troy Polamalu	at Ind [11/2
GB (11/6)	Robert Thomas	1		1	Ricardo Colclough James Harrison	Ten (9/1 at SD (10/1
Bal [11/20]	Terrell Suggs	1		1	Bryant McFadden	Jax (10/)
Ind (11/28)	Jason David	1		1	Aaron Smith	at Cin (10/2
[12/4]	Deltha O'Neal	1		1	Ike Taylor	Bal (10/3
[12/4]	Brian Simmons	1		1	Tyrone Carter	at GB [11
1 [12/4]	Odell Thurman	1		1	Joey Porter	Cle [11/1
([1/1]	Bracy Walker	1		1	Joey Porter	at Min (12/1
t[1/1]	Andre Goodman	1		1	Deshea Townsend	at Bal [11/2
e (1D/1E)	Dichosa Harbis	411	Lane Western	1	Deshea Townsend	at Min (12/1
x [10/16] x [10/16]	Rashean Mathis Rashean Mathis	411	Long Return TDs	55	Chris Hope	at Cin (10/2
(10,10)	Nastiean Mathis	41	TACKLES		N/A	
SD (10/10)	Donnie Edwards	15	Total	13	Inman Facility	ser to a
20 [10/10]	Dulinie Edwards	13	lotal	13	James Farrior	NE (9/2
SD [10/10]	Donnie Edwards	13	Solo	10	Larry Foote Ike Taylor	Jax (10/1 NE (9/2
(20.20)	January Communication	44	2010	10	Larry Foote	Jax (10/1
				10	Larry Foote	at GB [11
				10	Troy Polamalu	Det (1
	B 1 11 5 16	7	Assisted	7	Larry Foote	Jax [10/1
t SD [10/10]	Randall Godfrey					
t SD (10/10) (9/25)	Richard Seymour	2	Sacks	3	Troy Polamalu	at Hou [9/1
t SD [10/10] : [9/25] x [10/16] t Bal [11/20]		2 2		3	Troy Polamalu Joey Porter	at Hou (9/1 at Cle (12/2







STEELERS





STEELERS

Historu



The fifth-oldest franchise in the NFL, the Steelers were founded on July 8, 1933, by Arthur Joseph Rooney. Originally named the Pittsburgh Pirates, they were a member of the Eastern Division of the 10-team NFL. The other four current NFL teams in existence at that time were the Chicago (Arizona) Cardinals,

Green Bay Packers, Chicago Bears and New York Giants.

One of the great pioneers of the sports world, Art Rooney passed away on August 25, 1988, following a stroke at the age of 87. "The Chief", as he was affectionately known, is enshrined in the Pro Football Hall of Fame and is remembered as one of Pittsburgh's great people.

Born on January 27, 1901, in Coultersville, Pa., Art Rooney was the oldest of Daniel and Margaret Rooney's nine children. He grew up in Old Allegheny, now known as Pittsburgh's North Side, and until his death he lived on the North Side just a short distance from Three Rivers Stadium.

Rooney attended St. Peter's Parochial School and Duquesne University Prep School. He studied collegiately at Indiana [Pa.] Normal, which is now Indiana University of Pennsylvania, as well as at Georgetown and Duquesne.

An exceptional all-around athlete, Rooney held middleweight and welterweight titles from the AAU Boxing Championships and was named to the U.S. Olympic Boxing Team in 1920, although he did not participate in the Olympic Games. He played minor league baseball from 1920-25 before a promising career was cut short by an arm injury. Rooney continued playing football for several semi-pro teams in the Pittsburgh area. He was married on June 11, 1931, to Kathleen McNulty, and the couple had five sons — Daniel, Art Jr., Tim, John and Pat. In 1964, Rooney was inducted into the Pro Football Hall of Fame for his contributions to the growth of the NFL and the Pittsburgh Steelers.


By the mid-1960s, Steelers founder Art Rooney had begun to turn over much of the operation of the Steelers to his oldest son, Dan. After having worked in every area of the organization since 1955, Daniel M. Rooney was named president of the Steelers in 1975. In 2000, Dan Rooney was inducted into the Pro Football Hall of Fame. He joined his his father Art to form only the second father-son tandem to be inducted into the Hall of Fame. The late New York Giants owner Wellington Mara and his father Tim were the first.

Now in his 51st year with the organization, he is one of the most active NFL owners and one of Pittsburgh's most involved executives in civic affairs. Among his community activities, Dan Rooney is a board member for The United Way of America, The American Ireland Fund, The American Diabetes Association, Presbyterian University Hospital, The Pittsburgh History and Landmarks Foundation and Duquesne University.

Dan Rooney has been a member of several NFL committees over the past 30-plus years. He has served on the board of directors for the NFL Trust Fund, NFL Films and the Scheduling Committee. He was appointed chairman of the Expansion Committee in 1973, which considered new franchise locations and directed the addition of Seattle and Tampa Bay as expansion teams in 1976.

In 1976, Rooney was also named chairman of the Negotiating Committee, and in 1982 he contributed to the negotiations for the Collective Bargaining Agreement for the NFL and the Players' Association. He again played a key role in the labor agreement reached between NFL owners and players in 1993. Rooney was also largely responsible for developing the realignment plan and scheduling format that the NFL adopted prior to the 2002 season. In October 2002, he was named chairman of the NFL's Diversity in the Workplace Committee. Rooney is also a member of the eight-person Management Council Executive Committee, the Hall of Fame Committee and the NFL Properties Executive Committee. In February 1999, he was named the recipient of the Philadelphia Maxwell Football Club's Francis J. "Reds" Bagnell Award for outstanding contributions to the game of football.

Daniel M. Rooney was born on Pittsburgh's North Side on July 20, 1932. He is a 1950 graduate of North Catholic High School, where he played quarterback on the varsity football team. He went on to graduate from Duquesne University in 1955 with a bachelor of arts degree in accounting. Rooney and his wife Patricia live on the North Side. The Rooneys have nine children.



In 2002, Dan Rooney officially turned over the title of Steelers' team president to his oldest son, Art Rooney II, who had previously served as the team's vice president and general counsel. Art II also previously served as Chairman of the Board of Klett Rooney Lieber & Schorling, Attorneys at Law, A 1978 graduate of the University of Pittsburgh where he majored in political science, Art II received his law degree from Duquesne University School of Law in 1982. He and his wife Greta have four children,



Steelers History

1930's After founding the Pirates in 1933, Art Rooneu watched his club strugg Art Rooney watched his club struggle through its first seven seasons with just 22 wins and five different head coaches. While home games were played at Forbes Field, Rooney often took his team to such cities as Johnstown, Latrobe, Youngstown, New Orleans, and Louisville in the 1930s due to competition with baseball and college football.

RYPON "WHIZZER" WHITE

In 1938 Rooney signed Colorado All-America Buron "Whizzer" White to a \$15,800 contract, making White the first "big money" player in the NFL, White led the league in rushing that year and became one of the NFL's most illustrious alumni, He served 31 years as a Justice of the United States Supreme Court before retiring in 1993.

In 1940 Rooney changed the team name to the Pittsburgh Steelers, representing the heritage of Pittsburgh. The first winning record in the organization's history came in 1942 when head coach Walt Kiesling led the Steelers to a 7-4 finish with the league-leading rushing of rookie Bill Dudley. But




the next year Dudley joined the Armed Forces along with many other NFL players as the nation went to war. With rosters depleted, Rooney merged the Steelers with the Philadelphia Eagles in 1943 (Phil-Pitt "Steagles") and with the Chicago Cardinals (Card-Pitt) in 1944.

Rooney hired legendary Pitt coach Jock Sutherland in 1946, and Dudley returned from the war to earn NFL MVP honors, leading the league in rushing, interceptions, and punt returns. Today, Dudley is a member of the Pro Football Hall of Fame.

Sutherland led the 1947 Steelers to an 8-4 record and a share of the Eastern division title, but they lost their first-ever postseason game, 21-0, to Philadelphia. Sutherland died suddenly the following spring while on a scouting trip.

Succeeding Sutherland, John Michelosen was head coach for the 1948-51 seasons, compiling a 20-26-2 record. In 1952 Joe Bach returned for his second stint with the Steelers, having coached the team previously in 1935-36. The Steelers became the last team to abandon the single wing for the T-formation in 1952.

Bach resigned for health reasons following the 1954 season and was replaced by assistant coach Walt Kiesling, who had been the Steelers' head coach twice previously. Kiesling's three stints covered the 1939-40, 1941-44, and 1954-56 campaigns.



 Buddy Parker was named head coach in 1957 and over the next eight years he led the Steelers to five non-losing seasons. Hall of Fame quarterback Bobby Layne quarterbacked the team through three of those campaigns, leading the Steelers to a 9-5 mark and a playoff game vs. Detroit in 1962, which the Steelers lost 17-10. Parker completed his tenure with a 51-48-6 record and ranks third among all-time Steelers coaches for career wins.

On October 25, 1964, the Steelers made team history when they retired jersey No. 70 in honor of former defensive tackle Ernie Stautner. Stautner, who was inducted into the Pro Football Hall of Fame in 1969, remains the only Steelers player to have his jersey retired

Brief head coaching stints by Mike Nixon in 1965 and Bill Austin from 1966-68 preceded the hiring of the 37-year-old Chuck Noll on January 27, 1969. Noll began to rebuild the Steelers through the draft, starting with the defense when he selected defensive tackle Joe Greene with his first choice in 1969.



2005

PITTSBURGH Steelers

Steelers History


1970's A 1-13 record in 1969 gave the Steelers the first overall choice in the 1970 draft, with which Noll addressed the offense by selecting quarterback Terry Bradshaw, another Hall of Famer, after the Steelers won the first selection by winning a coin toss with the Chicago Bears. Cornerback Mel Blount was added

FRANCO HARRIS

in the third round that year, followed by linebacker Jack Ham in 1971 and running back Franco Harris in 1972. In all, Noll drafted nine players who are now enshrined in the Hall of Fame including three in his first 20 picks and four of his first 38.

Two significant changes took place in 1970. The Steelers moved from the NFL Century Division to the AFC Central with the merger of the American Football League and the NFL. The Steelers also moved into a new home as Three Rivers Stadium opened. Previously, the Steelers had played home games at Forbes Field from 1933-57 and at both Forbes Field and Pitt Stadium from 1958-63. From 1964-69 the Steelers played at Pitt Stadium until Three Rivers opened in 1970.





Gradual improvement in the early 1970s resulted in the team's first division title in 1972 with an 11-3 record. In the first playoff game at Three Rivers the Steelers defeated the Oakland Raiders, 13-7, with Franco Harris' "Immaculate Reception" in the final minute. Despite a 21-17 loss the following week to the undefeated Miami Dolphins, the Steelers had reached a new plateau.

It took 40 years for the Steelers to finally win their first division title, but over the next decade they achieved a level of success unprecedented in professional football.

In 1973 the Steelers won a wild card playoff berth with a 10-4 record. Oakland avenged their loss from the previous year, however, with a 33-14 defeat of the Steelers in the playoffs.

The Steelers won their first of six consecutive AFC Central titles in 1974 and marched past Buffalo [32-14] and Oakland [24-13] en route to their first Super Bowl appearance in Super Bowl IX. The fierce Pittsburgh defense led the way to a 16-6 victory vs. the Minnesota Vikings, and Art Rooney was presented the Vince Lombardi Trophy for first time.

FOOTBALL STAF

Steelers History



In 1975 the Steelers won 11 straight games to finish 12-2 and claim their second consecutive division crown. After defeating Baltimore [28-10] and Oakland [16-10] in the playoffs the Steelers became the third team in NFL history, joining Green Bay and

Miami, to win back-to-back Super Bowls with a 21-17 win versus the Dallas Cowbous in Super Bowl X.


The 1976 Steelers struggled to a 1-4 start before reeling off nine straight victories including five shutouts to win the division with a 10-4 mark. They defeated Baltimore 40-14 in the playoffs, but lost to Oakland, 24-7, after both starting running backs, Franco Harris and Rocky Bleier, were injured. The following year the Steelers dropped a 34-21 decision to Denver in the first round of the playoffs after posting a 9-5 regular-season record.

In 1978 the Steelers made history after a league-best 14-2 regular season and playoff wins versus Denver [33-10] and Houston [34-5]. Their 35-31 Super Bowl XIII win versus Dallas made the Steelers the first team to win three Super Bowls.

Yet another standard was set the following year when the 1979 Steelers defeated the Los Angeles Rams, 31-19, in Super Bowl XIV to make them the first team in history to win four Super Bowls and the only team to win back-to-back Super Bowls twice. The Super Bowl victory followed a 12-4 regular season and playoff wins versus Miami (34-14) and Houston (27-13). With six consecutive AFC Central crowns, eight straight years of playoff appearances and four Super Bowl championships, the Steelers were tagged the "Team of the Decade" for the 1970s.

"THE TEAM
OF THE DECADE"





1980's As the 1980s opened the Steelers stumbled, failing to make the playoffs in 1980 and 1981 with records of 9-7 and 8-8.

In 1982 the Steelers celebrated the team's 50th anniversary by qualifying for the playoffs with a 6-3 finish in a strike-interrupted season. During the season an anniversary banquet was held to commemorate the team's first 50 seasons and to honor the Steelers' all-time team as selected by fan voting. Thousands of fans were attracted to Pittsburgh for a week of activities and exhibits before the anniversary season was ended by San Diego's 31-28 win in the playoffs. This would be the last playoff game at Three Rivers until the 1992 season, a span of 10 years.

The 1983 Steelers won their eighth division title with a 10-6 record, but fell in the postseason, 38-10, to the Los Angeles Raiders. The following year the Steelers won their ninth division crown and the team advanced to the AFC Championship game with a 24-17 playoff win at Denver. A 45-28 loss to Miami in the AFC Championship game prevented the Steelers from a fifth Super Bowl appearance.

The Steelers' streak of 13 consecutive non-losing seasons came to an end in 1985 with a 7-9 finish, followed by 6-10 in 1986. Playoff hopes remained alive in 1987 until the Steelers lost their last two games to finish 8-7 during the strike-shortened season.

In 1988 the team suffered through its worst campaign in 19 years with a 5-11 record. The next season got off to a similar start with losses of 51-0 and 41-10 in the first two games as the offense failed to score in the first month of the season. But the young team fought back to finish 9-7 and earn a wild card playoff berth on the season's final weekend. An exciting 26-23 overtime playoff win in Houston was followed by a heartbreaking 24-23 divisional playoff loss at Denver in which the Steelers led until the final minutes.

321

FOOTBALL



Steelers History

A 9-7 finish in 1990 left the Steelers in a three-way tie for the AFC Central lead, but they were eliminated from playoff contention by a 2-4 division record. The 1991 team finished second in the division despite a 7-9 record, winning the last two games under Noll at home against the Cincinnati Bengals and Cleveland Browns.

On December 26, 1991 Noll announced his retirement from football after 39 consecutive seasons, the last 23 as the Steelers' head coach which made him one of only four men to coach the same team for 23 consecutive years. He left as the fifth-winningest coach in NFL history with an overall record of 209-156-1, and as the only coach to win four Super Bowls. Noll was rewarded in 1993 with his election to the Hall of Fame in his first year of eligibility.

A new era began in 1992 with the retirement of Noll and the arrival of 34-year-old Bill Cowher, the National Football League's youngest head coach at the time he assumed control. In the first season of the new era, the Steelers won the AFC Central division crown for the first time since 1984 with an 11-5 record. While the team enjoyed newfound success, Cowher was recognized by the Associated Press as the NFL's Coach of the Year and six Steelers played in the Pro Bowl, the most in more than a decade.

Under Cowher the Steelers became the first AFC team since the 1970 merger to claim its 10th division title. Their 11-5 record equaled the best in the conference and gave the Steelers home field advantage throughout the playoffs. However, in the first postseason game at Three Rivers in exactly 10 years the Steelers were defeated by eventual AFC champion Buffalo, 24-3.

In 1993, the Steelers earned a wild card playoff berth, marking their first consecutive playoff appearances since the 1983-84 seasons. A 9-7 record was good for second place in the division, but the season ended in a 27-24 overtime loss at Kansas City in the AFC Wild Card game.


The 1994 Steelers won seven of their final eight



regular-season games for their strongest finish since 1978. They captured their second division title in three years with the AFC's best record of 12-4. After a 29-9 victory over the Cleveland Browns in the first round of the playoffs, Pittsburgh hosted it's first AFC Championship game since 1979. The game went

down to the wire and the Steelers lost to the San Diego Chargers, 17-13.

At 38, Bill Cowher became the youngest head coach to lead his team to a Super Bowl. Along the way, Cowher's team captured their third AFC Central division title in four



years, made their fourth straight playoff appearance and won the Steelers' first AFC title since 1979. After a first-round bye, they defeated the Buffalo Bills (40-21) and the Indianapolis Colts (20-16), before losing to the Dallas Cowboys, 27-17, in Super Bowl XXX in Tempe, Ariz.

In 1996, injuries forced Cowher to use 40 different starters during the course of the season. But the Steelers' "neversay-die" attitude led to a 10-6 finish and their fifth consecutive trip to the playoffs. Cowher earned his 50th regular-season win Nov. 3, 1996, in his 73rd game to become the eighth fastest to reach 50 wins. He ended the season with 57 career victories ranking him as the second winningest coach in team history, behind his predecessor Noll.

The Steelers captured their fourth consecutive AFC Central title in 1997 while posting an 11-5 record. They were one play away from earning their sixth Super Bowl appearance and lost to Denver, 24-21, in the AFC Championship game.

In 1998, the Steelers finished a disappointing 7-9, losing their last five regular-season games and missing the playoffs for the first time under Bill Cowher. It marked the first time that Cowher had been associated with a team with a losing record during his 14-year coaching career.

The Steelers suffered their second consecutive losing season under Cowher in 1999, when their record fell to 6-10, including a six-game losing streak. The Steelers fourth-place finish in the AFC Central was the team's worst finish under Cowher.



PLAYERS



Steelers History

2000's The Steelers began a new century with a renewed commitment. After starting the 2000 season with a 0-3 record, the Steelers rebounded to finish the year at 9-7, and barely missed their seventh postseason appearance under Cowher.

However, 2000 may be remembered most for being the final season for the Steelers at Three Rivers Stadium. The Steelers were 4-4 during their final season at Three Rivers Stadium, including victories in four of their final six home games. The Steelers won their final game at Three Rivers, 24-3, against the Washington Redskins on Dec. 16.

The Steelers finished 31 seasons at Three Rivers Stadium (1970-2000) with a 182-73 home record, including the postseason. The Steelers recorded their largest regular-season home attendance figures (440,428) since 1998 in the final season, including a season-high 58,183 fans during the final game in stadium history.

The Steelers began a new era in team history in 2001 with the opening of their new stadium, Heinz Field. The Steelers posted an AFC-best 13-3 regular-season record, including a 7-1 mark at home, and advanced to the AFC Championship Game.





The inaugural game at Heinz Field was originally scheduled to be a nationally televised Sunday Night game on Sept. 16. However, the September 11 terrorist attacks on America forced the NFL to postpone all games that weekend — which were eventually rescheduled for the end of the season. As a result, the Steelers opened Heinz Field on Sunday, Oct. 7 with a 16-7 win against the Cincinnati Bengals.

The Steelers defeated the defending Super Bowl Champion Baltimore Ravens, 27-10, in the AFC Divisional Playoffs, in the first-ever postseason game played at Heinz Field. However, they suffered a disappointing, 24-17, loss at home in the AFC Championship game to the eventual Super Bowl-champion New England Patriots.

The Steelers entered the 2002 season with high hopes and Super Bowl aspirations. After a 0-2 start, the Steelers rallied to make the playoffs for the second consecutive season and the eighth time under Cowher. However, the team's Super Bowl hopes ended when they lost, 34-31, in overtime to the Tennessee Titans on the road.

The Steelers began the 2003 season with a 34-15 victory against AFC North rival Baltimore Ravens. However, the team never regained that magic and finished the season with a 6-10 record and out of the playoffs for the first time in three years.

The Steelers set a team record in 2004 by becoming the first AFC team to win 15 games [15-1] in the regular season. They ultimately advanced to the AFC Championship Game where they lost to the New England Patriots, 41-27. Nine Steelers were selected to play in the AFC-NFC Pro Bowl, the teams most since the 1979 season.

Pittsburgh found itself sitting at 7-5 after 12 games in 2005, but it rallied to win its final four regular season games to earn the AFC's sixth seed in the playoffs. The Steelers then won an unprecedented three straight road playoff games to gain a berth in Super Bowl XL in Detroit versus the Seattle Seahawks.

The Steelers captured their fifth Super Bowl title with a 21-10 victory over the Seahawks as wide receiver Hines



eahawks as wide receiver Hines Ward was named MVP, finishing with five receptions for 123 yards. Ward also hauled in a gameclinching 43-yard TD pass from Antwaan Randle El on a gadget play midway through the fourth quarter.

Steelers Longest Plays

Longest Runs From Scrimmage

- 971 Bobby Gage [12/4/49 at Chicago Bears]
- John Henry Johnson (12/11/60 vs. Philadelphia) 87t
- 85t John Fuqua [12/20/70 at Philadelphia]
- 80t Willie Parker [12/24/05 at Cleveland]
- 80t Kordell Stewart [12/22/96 at Carolina]
- 771 Dick Hoak [10/20/68 vs. New Orleans] 75t Franco Harris (11/19/72 at Cleveland)
- 75 Buist Warren (11/11/45 vs. Chicago Cardinals)
- Sidney Thornton (9/23/79 vs. Baltimore)
- 741 Kordell Stewart [10/5/97 at Baltimore]
- Bill Asbury [9/17/67 vs. Chicago] 73t 721 John Fugua [12/20/70 at Philadelphia]
- Franco Harris (10/7/79 at Cleveland) 711
- 70t Warren Williams [11/4/90 vs. Atlanta]
- 701 Rocky Bleier [10/7/79 at Cleveland]

Lon st Pass Plays

- 90t Kordell Stewart to Bobby Shaw [12/16/01 at Baltimore]
- 90 Bubby Brister to Dwight Stone [10/14/90 at Denver]
- 901 Terry Bradshaw to Mark Malone [11/8/81 at Seattle]
- 89t Neil D'Donnell to Dwight Stone (9/1/91 vs. San Diego)
- 89t Bubby Brister to Louis Lipps (11/13/88 vs. Philadelphia)
- 88t Rudy Bukich to Buddy Dial [10/22/61 vs. Cleveland]
- 871 Terry Bradshaw to Dave Smith [12/6/70 vs. Green Bay] 87t
- Bill Nelsen to Gary Ballman [11/28/65 vs. Cleveland] 851 Ben Roethlisberger to Hines Ward (9/25/05 vs. New England)
- 84t Mike Tomczak to Charles Johnson (12/24/94 at San Diego)
- 841 Ron Smith to Roy Jefferson [9/18/66 vs. Detroit]
- 81t Josh Miller to Chris Hope [12/28/03 at Baltimore]
- 811 Terry Bradshaw to Ron Shanklin [11/29/70 vs. Cleveland]
- 80t Bubby Brister to Louis Lipps [12/4/88 at Houston]
- 80t Bubby Brister to Louis Lipps [9/11/88 at Washington]
- 80t David Woodley to Louis Lipps (9/2/84 vs. Kansas City)
- 801 Merlyn Condit to Bill Dudley [10/27/46 at Boston]
- 79t Bubby Brister to Louis Lipps (12/24/89 at Tampa Bay)
- 79t Ron Smith to Gary Ballman (9/25/66 vs. Washington)
- 78t Terry Bradshaw to John McMakin [12/3/72 vs. Cleveland]
- 781 Jim Finks to Ray Mathews [10/17/54 vs. Cleveland]
- 77t Kent Graham to Hines Ward [10/15/00 vs Cincinnati]
- 771 Jim Finks to Ray Mathews [11/8/53 at Cleveland]
- 771 Joe Geri to Elbie Nickel (10/14/51 vs. San Francisco)
- 741 Terry Bradshaw to John Stallworth [12/5/82 vs. Kansas Eity]
- 72t Tommy Maddox to Hines Ward [11/17/02 at Tennessee]
- 71t Neil O'Donnell to Kordell Stewart [11/19/95 at Cincinnati]

Longest Punts

- 82 Joe Geri [11/20/49 at Green Bay]
- 75 Bobby Joe Green (1960)
 - Josh Miller (12/2/99 at Jacksonville)
- Craig Colquitt [12/7/81 at Oakland] and Bob Cifers [1947]
- Josh Miller (9/20/98 at Miami)
- Josh Miller [11/30/03 vs. Eincinnati] Josh Miller [10/26/97 vs. Jacksonville]
- * Playoff Game

Longest Punt Returns

- 90 Brady Keys [9/20/64 vs. N.Y. Giants]
- 84t Antwaan Randle El [10/26/03 vs. St. Louis]
- 82 Brady Keys [9/22/63 vs. N.Y. Giants]
- 811 Atnwaan Randle El [1/1/06 vs. Detroit]
- 80t Rod Woodson [10/25/92 at Kansas City]
- 801 Roy Jefferson [11/10/68 at St. Louis] 721 Andre Hastings (9/10/95 at Houston)
- 72t Antwaan Randle El [10/16/05 vs. Jacksonville]
- 72 Antwaan Randle El [12/18/05 at Minnesota]
- *66t Antwaan Randle El [1/5/03 vs. Cleveland]

st Kickoff Returns

- 1011 Don McCall [11/23/69 at Minnesota]
- 99t Antwaan Randle El [10/13/02 at Cincinnati]
- 981 Will Blackwell [12/24/00 at San Diego]
- 97t Will Blackwell [10/5/97 at Baltimore]
- 96t Billy Wells [10/13/57 vs. Chicago Cardinals]
- 95t Larry Anderson (10/15/78 at Cleveland)
- 941 Mike Collier (10/26/75 at Green Bay) 93t Jim (Cannonball) Butler [10/30/66 at Ballas]
- 93t Lynn Chandnois (10/12/52 at Philadelphia, 10/3/53 vs. NY. Giants)
- 92t Dwight Stone [12/4/88 at Houston]
- 92t Rod Woodson [10/9/88 at Phoenix]
- 91t Erric Pegram [11/3/96 vs. St. Louis Rams]

Longest Interception Returns

- 99t Martin Kottler (9/27/33 vs. Chicago Cardinals)
- 91 Jack Hinkle [10/9/43 vs. N.Y. Giants]
- 86t Glen Edwards [9/30/73 at Houston]
- 84 Joey Porter (9/15/02 vs. Oakland)
- 821 Tony Compagno [11/7/48 vs. Green Bay]
- 82t Jim Bradshaw (10/24/65 at Philadelphia)
- Blt Russ Craft [10/17/54 vs. Cleveland]
- 80t Bill Dudley (11/3/46 vs. Washington) 78t Dewayne Washington (11/22/98 vs. Jacksonville)

Longest Field Goals

- 55 Kris Brown (10/14/01 at Kansas Citu) Gary Anderson [11/25/84 vs. San Diego]
- 54 Gary Anderson [12/8/91 at Houston]
- 53 Gary Anderson (10/21/84 at Indianapolis) Kris Brown (12/11/00 vs Philadelphia)
 - Norm Johnson [11/9/97 vs. Baltimore]
 - Gary Anderson (11/13/88 vs. Philadelphia) Gary Anderson [11/17/85 at Houston]
- Gary Anderson [11/22/87 at Cincinnati] Jeff Reed [10/17/04 at Dallas]
- Jeff Reed [9/26/04 at Miami] Jeff Reed (9/14/03 at Kansas City)
- Kris Brown [10/25/99 vs. Atlanta]

st Fumble Returns

- Travis Davis [12/26/99 vs. Carolina]
- 94t Greg Best [10/16/83 vs. Cleveland]

st Blocked Kick Return

Dale Dodrill [12/14/52 at Los Angeles Rams]

Steelers Opponent Longest Plays

Longest Runs From Scrimmage

- O.J. Simpson [10/29/72 at Buffalo] 941 88t
- D.J. Simpson (9/28/75 vs. Buffalo) Parker Hall [10/29/39 vs.Cleveland Rams] 88t
- 82t Derrick Alexander [12/18/99 vs. Kansas City]
- Ollie Matson [11/25/56 vs. Chicago Cardinals] 79t 78t Kevan Barlow [11/17/03 at San Francisco]
- Curtis Martin [1/5/97 at New England] +78t
- 77t Greg Bell [12/15/85 vs. Buffalo]
- 65t James Brooks [10/8/89 vs. Cincinnati] 65 Joe Morris (12/21/85 at NY Giants)
- 64 Ron Davenport [12/18/88 vs. Miami]
- 64t Priest Holmes [12/12/99 vs. Baltimore] 61t Jeff Hayes (10/13/86 at Cincinnati)
- Garry James (12/7/86 vs. Detroit) 60t
- 60 Kenny King [12/7/81 at Dakland]

st Pass Plays

- 99t Frank Filchock to Andy Farkas [10/15/39 vs. Wash. Redskins]
- 98t Earl Morrall to Homer Jones [9/11/66 vs. N.Y. Giants]
- 96t Frank Ryan to Ollie Matson [10/1/61 vs. Cleveland Rams]
- 88t Dave Ryan to John Greene [11/10/46 at Detroit] 881
- Steve Beuerlein to Patrick Jeffers [12/26/99 vs. Carolina]
- 87t Norm Snead to Timmy Brown [10/4/64 at Phila.]
- REt Drew Bledsoe to Terry Glenn [12/6/98 vs. N.E.] 86t
- Boomer Esiason to Eddie Brown (11/6/88 at Cin.) Bob Griese to Paul Warfield [11/14/71 at Miami]
- R4t
- Greg Landry to Ron Jessie [9/16/73 vs. Detroit] * 83 Kelly Holcomb to Kevin Johnson [1/5/03 vs. Cleveland]
- B2t Len Dawson to Otis Taylor (10/18/71 at K.C.)
- Jack Trudeau to Jessie Hester [11/22/92 vs. Indianapolis] Bit
- 80t Todd Bouman to Michael Bennett [12/2/01 vs. Minnesota]
- 80t Peyton Manning to Marvin Harrison [11/28/05]
- 79 Tim Couch to Kevin Johnson (9/17/00 at Cleveland)
- 77t Bernie Kosar to Reggie Langhorne [11/20/88 at Cleveland]
- 76t Jeff Blake to Darnay Scott [11/28/99 vs. Cincinnati] 76t
- Tony Banks to Qadry Ismail [12/12/99 vs. Baltimore] 76t Chris Chandler to Chris Sanders [12/3/95 vs. Houston]
- 76t Bucky Richardson to Ernest Givins (10/3/94 vs. Houston)
- 76t Brett Favre to Sterling Sharpe (9/27/92 at Green Bay)
- Steve Grogan to Stephen Starring [9/25/83 vs. N.E.] 761
- **Longest Punts**
- 84 Harry Newsome [12/20/92 vs. Minnesota]
- 78 Craig Hentrich [1/2/00 vs. Tennessee]
- 69 Greg Coleman (9/21/86 at Minnesota) 68 Dan Pastorini (11/9/75 vs. Houston)
- 66
- Darren Bennett [10/1/95 vs. San Diego] Bryan Barker [10/1/00 at Jacksonville]
- Louie Aguiar (9/13/92 vs. NY Jets) Lee Johnson [11/17/85 at Houston]
- Jerrel Wilson (11/12/72 vs. Kansas City) Greg Montgomery [9/8/96 vs. Baltimore]
- Lee Johnson (10/19/92 vs. Cincinnati) Jerrel Wilson [11/16/75 vs. Kansas City]

Longest Punt Returns

- 96t Bill Dudley [12/3/50 vs. Washington]
- 941 Charlie Rogers [9/26/99 vs. Seattle]
- 91t Eric Metcalf [10/24/93 at Cleveland]
- 90t Bob Hayes (12/8/68 at Dallas)
- 871 Dennis Northcutt [11/2/02 at Cleveland] Tommy Vigorito [9/10/81 at Miami] 87t
- 87t Rick Upchurch (11/6/77 at Denver)
- 81t Robbie Martin [11/24/83 at Detroit]
- *251 Santana Moss [1/15/05 vs. N.Y. Jets]
- 70t John "Shipwreck" Kelly [11/12/33 vs. Brooklyn] O.J. McDuffie [12/13/93 at Miami] 72t
- 68 Willard Harrell (9/16/79 at St. Louis Cardinals)
- 62 Jermaine Lewis (12/16/01 at Baltimore) * 59 Dennis Northcutt [1/5/03 vs. Cleveland]
- 58t Lionel James [11/25/84 vs. San Diego]

Longest Kickoff Returns

- 103t Gayle Sayers (9/17/67 at Pittsburgh)
- Dante Hall (9/14/03 at Kansas City) 100t 1001 Gerald McNeil [10/5/86 vs. Cleveland]
- 100t Larry Krause [12/6/70 vs. Green Bay]
- 991 Gaston Green [10/29/90 vs. LA Rams]
- +98t Ned Mathews [11/21/43 vs. Detroit] Brian Mitchell [9/7/97 vs. Washington] 97t
- 971 Tony Smith [9/27/93 at Atlanta]
- 97t Boyce Green [12/21/86 at Kansas City]
- 971 JoJo Townsell (12/13/86 at NY Jets) 97t
- Bobby Humphrey (9/6/84 at NY Jets) 97t Carl Roaches (9/18/83 at Houston)
- Terry Kirby [9/15/02 vs. Oakland] 95t
- Elvis Joseph [11/18/01 vs. Jacksonville] 94 Tab Perry [12/4/05 vs. Cincinnati]

st Interception Returns

- 971 Darryl Williams [11/7/93 at Cincinnati]
- 95t Don Doll (10/8/49 vs. Detroit) 94 Irv Cross [1/25/64 at Philadelphia]
- 92t Leo Sanford [9/26/55 Chicago Cardinals]
- 911 Hal van Every [11/23/41 vs. Green Bay]
- 90t Bob "Tulsa" Smith (11/9/52 vs. Detroit)
- 87 Joe Blahak [12/9/73 vs. Houston]
- Don Perkins [10/8/44 vs. Green Bay] +83t
- 77t Mike Brim [9/13/92 vs. NY Jets]
- 77t Woodrow Lowe [11/25/79 at San Diego]
- 77t Paul Krause (11/23/69 at Minnesota)
- 75t Daylon McCutcheon [10/5/03 vs. Cleveland] 75t Brian Washington (10/2/88 vs. Cleveland)
- *75t Vernon Perry (1/6/80 vs. Houston)
- 75t George Sauer [11/24/35 vs. Green Bay]
- 73t Yale Lary (12/9/56 at Detroit)
- 73t Lew Carpenter [9/27/53 at Detroit]
- 70t Aaron Glenn [12/8/02 vs. Houston]
- 70 Louis Breeden (11/11/84 at Cincinnati)
- Roosevelt Barnes [11/24/83 at Detroit] 67t Charles "Buckets" Goldenberg (10/15/33 at G.B.)
- 66t Kermit Alexander (11/24/68 vs. S.F.)
- 65t Aaron Glenn [12/8/02 vs. Houston]
- Jim Kearney [11/12/72 vs. Kansas City] 65t
- 65t Jimmy Carson [10/14/51 vs. San Francisco]
- 65t Cliff Battles [10/17/37 at Washington]
- 63t Rodney Harrison [12/24/00 at San Diego] Calvin Jackson [11/25/96 at Miami]
 - t Field Goals

- 54 Tony Zendejas (9/12/93 at LA Rams)
- 53 Mike Hollis [10/8/95 at Jacksonville] Richie Cunningham [8/31/97 vs. Dallas]
- Mike Hollis [9/1/96 at Jacksonville] Steve Christie [11/14/94 vs. Buffalo] Eddie Murray [10/25/92 at Kansas City]
 - Pat Leahy [9/6/84 at NY Jets] Grant Guthrie [10/11/70 vs. Buffalo]

Fumble Returns

- 89t Don Paul [11/10/57 at Cleveland]
- Keith McKenzie [11/9/98 vs. Green Bay]
- 78t Quentin Coryatt (9/18/94 vs. Indianapolis)
- 72t Wendell Harris (9/11/66 vs. N.Y. Giants)
- Al Smith [12/8/91 at Houston]
- 70t Barney Bussey [11/18/90 at Cincinnati] 65t Thomas Howard (9/6/81 vs. Kansas City)

est Blocked Kick Returns

- Lloyd Burruss [12/21/86 vs. Kansas City]
- Chris Hudson [9/22/97 at Jacksonville]
- * Playoff Game



Steelers History (Coldest/Warmest Games, Records at Heinz Field)

Date	Team	W-L	Score	Temp.
Sun., Dec. 10, 1977	at Cincinnati	L	10-17	2
Sun., Dec. 17, 1989	vs. New England	W	28-10	5
Sun, Jan. 23, 2005*	vs. New England	L	41-27	11
Sun., Jan. 4, 1976*	vs. Oakland	W	16-10	16
Sun., Dec. 30, 2001	at Cincinnati	L	23-26ot	20
Sun., Dec. 18, 1983	at Cleveland	L	17-30	20°
Sun., Jan. 20, 2002*	vs. Baltimore	W	27-10	21
Sun., Dec. 15, 1985	vs. Buffalo	W	30-24	22
Sun., Dec. 12, 1982	at Buffalo	L	0-13	55
Sun., Jan. 6, 1980* * Playoff game	vs. Houston	W	27-13	22'

Date	Team	W-L	Score	Temp.
Sun., Oct. 9, 1988	at Phoenix	L	14-31	94
Sun., Sept. 20, 1992	at San Diego	W	23-6	92
Sun., Sept. 6, 1998	at Baltimore	W	20-13	91
Sun., Sept. 18, 1995	at Miami	L	10-23	91
Sun., Sept. 18, 2005	at Houston	W	27-7	90
Sun., Sept. 10, 1981	at Miami	L	10-30	89

Steelers Records at Heinz Field

Overall Record

32-12-1 [Regular season: 29-10-1; postseason: 3-2]

Steelers Biggest Wins-Worst Losses

Biggest Win: 33 points [47-14] [12/23/01 vs. Det.]

Worst Loss: 20 points (13-33) (10/5/03 vs. Cle.)

Largest Postseason Crowd

Attendance: 65,242 [1/23/05 vs. New England]

Largest Regular-Season Crowd

Attendance: 64,975 [11/7/04 vs. Philadelphia]

Most Yards Passing

473* Tommy Maddox [11/10/02 vs. Atlanta]

386 Ben Roethlisberger (12/4/05 vs. Cincinnati)

Most Touchdown Passes

4* Tommy Maddox (11/10/02 vs. Atlanta)

Most Passes Completed

31 Tommy Maddox (9/28/03 vs. Tennessee)

Most Passing Attempts

57 Tommy Maddox [12/8/02 vs. Houston]

Longest Pass Play

85t Ben Roethlisberger to Hines Ward [9/25/05 vs. New England]

Most Receptions

13 Hines Ward (11/30/03 vs. Cincinnati)

Most Yards Receiving

253* Plaxico Burress (11/10/02 vs. Atlanta)

151 Plaxico Burress (10/20/01 vs. Tennessee)

Most Yards Receiving By An Opponent

174 Torry Holt (10/26/03 vs. St. Louis)
Most Yards Rushing

161 Willie Parker (9/11/05 vs. Tennessee)

TOT WHILE THINKE (C

Most Yards Rushing By An Opponent

129* Warrick Dunn [11/10/02 vs. Atlanta] 123 Rudi Johnson [10/3/04 vs. Cincinnati]

Most Rushing Attempts

37* Amos Zereoue (11/10/02 vs. Atlanta)

32 Jerome Bettis [12/21/03 vs. San Diego]

Longest Rushing Play

48** Jerome Bettis (10/7/01 vs. Cincinnati)

Most Quarterback Sacks (Individual)

Joey Porter (9/15/02 vs. 0akland; 10/31/04 vs. New England)
 Jason Gildon (11/9/03 vs. Arizona)

Kimo von Oelhoffen (12/7/03 vs. Oakland)

Most Quarterback Sacks (Team)

6 [12/23/01 vs. Detroit; 12/15/02 vs. Carolina]

Longest Fumble Return

49 Aaron Smith (9/12/04 vs. Oakland)

Longest Interception Return

84 Joey Porter (9/15/02 vs. Oakland)

Longest Kickoff Return

74* Quincy Morgan [10/16/05 vs. Jacksonville]

Longest Kickoff Return for a TD

n/a

Longest Punt Return

B4t Antwaan Randle El (10/26/03 vs. St. Louis)

Longest Punt Return for a TD

84t Antwaan Randle El [10/26/03 vs. St. Louis]

Longest Punt

72 Josh Miller [11/30/03 vs. Cincinnati]

Longest Field Goal

8 Jeff Reed [12/29/02 vs. Baltimore]

Kris Brown (10/7/01 vs Cincinnati; 11/18/01 vs. Jacksonville)

Coldest Game

11**** [1/23/05 vs. New England]

30° (12/7/03 vs. Oakland)

* Overtime

** Inaugural Game at Heinz Field

*** Postseason

QUINCY MORGAN Langest Kickoff Return



006

PITTSBURGH Steelers 🐳

Steelers History (Attendance, Records at Three Rivers Stadium)

Steelers At	tendance at Three Rive	rs Stadium			
Year	Total	Average	Year	Total	Average
1970	318,698	(45,528)	1986	414,937	[51,867]
1971	323,812	[46,259]	1987	353,402	[50,486]
1972	340,549	[48,650]	1988	396,044	[49,506]
1973	377,640	(47,205)	1989	383,494	[47,937]
1974	325,457	(46,494)	1990	434,769	[54,346]
1975	341,205	(46,744)	1991	406,935	(50,867)
1976	330,620	[47,231]	1992	427,282	(53,410)
1977	337,156	(48,165)	1993	440,927	[55,116]
1978	380,258	(47,532)	1994	461,272	(57,659)
1979	391,931	[48,991]	1995	455,913	(56,989)
1980	424,106	(53,013)	1996	466,944	(58,368)
1981	420,964	(52,621)	1997	462,532	(57,817)
1982	208,890	(52,223)	1998	464,519	(58,077)
1983	462,587	(57,823)	1999	416,618	[52,077]
1984	447,288	(55,911)	2000	440,428	(55,053)
1985	436,069	(54,509)			



Steelers Records at Three Rivers Stadium

Overall Record

182-73 (Includes Regular & Postseason Games)

Steelers Biggest Wins-Worst Losses

Biggest Win: 42 points [45-3] (9/8/85 vs. Ind.)

Worst Loss: 51 points (0-51) (9/10/89 vs. Cleveland)

Largest Postseason Crowd

Attendance 61,545 (1/15/94 vs. San Diego)

Largest Regular Season Crowd Attendance 60,808 [12/18/94 vs. Cleveland]

Most Yards Passing

374 Mark Malone (9/30/85 vs. Cincinnati)

Most Touchdown Passes

Mark Malone (9/8/85 vs. Indianapolis)

Most Passes Completed

Terry Bradshaw [11/25/79 vs. Cleveland] Neil O'Donnell (10/19/95 vs. Cincinnati)

Most Passing Attempts

Neil O'Donnell (10/19/95 vs. Cincinnati)

Longest Pass Play

89t Neil O'Donnell to Dwight Stone [9/1/91 vs. San Diego]

Most Receptions

Courtney Hawkins [11/1/98 vs. Tennessee]

Most Yards Receiving

196 Yancey Thigpen [10/26/97 vs. Jacksonville]

Most Yards Receiving by an Opponent

258 Qadry Ismail [12/12/99 vs. Baltimore]

Most Yards Rushing

190 Barry Foster (9/13/92 vs. New York Jets)

Most Yards Rushing by an Opponent

234 Fred Taylor [11/19/00 vs. Jacksonville] Most Rushing Attempts

Franco Harris (10/17/76 vs. Cincinnati)

Longest Rushing Play Sidney Thornton (9/23/79 vs. Baltimore)

Most Quarterback Sacks

4.5 Chad Brown [10/13/96 vs. Cincinnati] L.C. Greenwood [11/25/79 vs. Cleveland]

Most Quarterback Sacks (Team)

10 [10/13/96 vs. Cincinnati]

Longest Fumble Return

102t Travis Davis [12/26/99 vs. Carolina]

Longest Kick Return

95t Larry Anderson [11/25/79 vs. Cleveland]

Longest Punt Return

John Stagger (9/26/71 vs. Cincinnati)

Longest Punt Return for a TD

Hank Poteat [12/16/00 vs. Washington] **Longest Punt**

Josh Miller (10/26/97 vs. Jacksonville)

Longest Field Goal

Gary Anderson [11/25/84 vs. San Diego]

5" [12/17/89 vs. New England]

327

PLAY

9

00



Steelers in the Pro Bowl

1951 Pro Bowl Selections

- HR Joe Geri (1)
- IR Jerry Shipkey [1]
- ۴ Bill Walsh [1]

1952 Pro Bowl Selections

- нв Joe Geri [2]
- George Hughes (1) G IR Jerry Shipkey (2)
 - Bill Walsh [2] r

1953 Pro Bowl Selections

- HR Lynn Chandnois (1)
- OB Jim Finks [1]
- HB Ray Mathews [1]
- DE Bill McPeak (1)
- E Elbie Nickel (1)
- LB Jerry Shipkey (3) Ernie Stautner [1] DT
- 1954 Pro Bowl Selections
- HR Lynn Chandnois (2)
- MG Dale Dodril (1)
- George Hughes (2)
- DE Bill McPeak (2)
- HR Rau Mathews (2) Elbie Nickel (2) E
- Ernie Stautner (2)

1955 Pro Bowl Selections

- MG Date Dodril [2]
- HB John Lattner [1]

1956 Pro Bowl Selections

- DR Jack Butler [1]
- MG Dale Dodril (3)
- Ray Mathews [3]
- DT Ernie Stautner (3)
- Frank Varrichione [1]

1957 Pro Bowl Selections

- Jack Butler (2) DR
- DE Bill McPeak [3]
- Ε Elbie Nickel (3)
- FB Fran Rogel (1)
- DI Ernie Stautner [4] Frank Varrichione (2)

1958 Pro Bowl Selections

- DB Jack Butler (3)
- MG Dale Dodril (4)
- Jack McClairen [1] F
- OB Earl Morrall [1]
- Emie Stautner [5]
- T Frank Varrichione (3)

1959 Pro Bowl Selections

- DB Jack Butler [4]
- DT Ernie Stautner (6)
- HB Tom Tracy [1]
 - Frank Varrichione (4)

1960 Pro Bowl Selections

- DB Dean Derby (1) OB
 - Bobby Layne (1) G John Nisby [1]
- F Jimmy Orr (1)
- John Reger [1]
- DT Ernie Stautner [7]

1961 Pro Bowl Selections

- LB John Reger (2)
- Mike Sandusky (1) G
- DT Ernie Stautner (8)
- HB Tom Tracy (2)
- T Frank Varrichione [5]

1962 Pro Bowl Selections

- E Buddy Diat [1]
- John Nisby [2] G
- LB Myron Pottios (1)
- John Reger (3)
- DT Ernie Stautner [9]

1963 Pro Bowl Selections

- TE Preston Carpenter [1]
- John Henry Johnson [1] FB
- Gene Lipscomb [1]
- DE Lou Michaels (1) Buzz Nutter [1]

1964 Pro Bowl Selections

- Charley Bradshaw [1] Т
- John Henry Johnson (2) FB
 - Joe Krupa (1)
- DT Lou Michaels (2)
- IR Myron Pottios (2) DB Clendenon Thomas (1)

1965 Pro Bowl Selections

- Gary Ballman [1] F
- Charley Bradshaw (2)
- John Henry Johnson (3)
- IR Myron Pottios [3]

1966 Pro Bowl Selections

Gary Ballman (2)

1967 Pro Bowl Selections

- K Mike Clark [1]
- Bradu Keus [1]
- Ben McGee (1)

1968 Pro Bowl Selections

Mary Woodson [1]

1969 Pro Bowl Selections

- HB Dick Hoak [1]
- Roy Jefferson [1] E DE Ben McGee [2]
- LB Andy Russell (1)

1970 Pro Bowl Selections

- Joe Greene [1] DT
- E Roy Jefferson (2) Bob Walden [1]

1971 Pro Bowl Selections

- Joe Greene (2)
- LB Andy Russell (2)

1972 Pro Bowl Selections

- Joe Greene [3]
- LB Andy Russell (3)

1973 Pro Bowl Selections

- LB Henry Davis [1]
- PK Roy Gerela [1]
- Joe Greene [4] DT
- RB Franco Harris (1) LB
- Andu Russell (4) Dwight White [1] DE

1974 Pro Bowl Selections

- DT Joe Greene (5)
- DE L.C. Greenwood [1] LB Jack Ham [1]
- RB Franco Harris [2]
- Andy Russell (5) IR
- WD Ron Shanklin [1]
- G Bruce Van Dyke (1) Dwight White (2)

1975 Pro Bowl Selections

PK Roy Gerela (2)

DE

- DT Joe Greene (6)
- L.C. Greenwood (2) DE
- LB Jack Ham [2] RR Franco Harris (3)
- LB Andy Russell (6)

1976 Pro Bowl Selections

- CB Mel Blount [1]
- na Terry Bradshaw (1)
- Glen Edwards [1]
- DT Joe Greene [7]
- DE L.C. Greenwood (3)
- IR Jack Ham (3)
- RB Franco Harris (4)
- IR Jack Lambert [1]
- IR Andy Russell [7]
- WR Lynn Swann (1) 5 Mike Wagner (1)

1977 Pro Bowl Selections

- CB Mel Blount (2)
- S Glen Edwards [2]
- Joe Greene (8)
- DE
- L.C. Greenwood [4] LB Jack Ham (4)
- RB Franco Harris [5]
- I R Jack Lambert (2)

CB J.T. Thomas [1] Mike Wagner [2]

- 1978 Pro Bowl Selections
- Jack Ham (5) LB DD Franco Harris [6]
- IR lack Lambert [3]

() denotes number of Pro Bowl selections

* Injured - did not play

Lynn Swann [2]

Steelers in the Pro Bowl

1979 Pro Bowl Selections

- CB Mel Blount (3)
- DB Terry Bradshaw [2]
- DT Joe Greene [9]
- DE L.C. Greenwood (5)
- LB Jack Ham (6)
- RB Franco Harris [7] LB Jack Lambert [4]
- 5 Donnie Shell (1)
- Lynn Swann [3] WR C Mike Webster [1]

1980 Pro Bowl Selections

- CB Mel Blount [4]
- OR Terry Bradshaw (3)*
- DT Joe Greene [10]
- DE L.C. Greenwood [6]
- LB Jack Ham [7]
- RB Franco Harris (8)
- LB Jack Lambert [5] Donnie Shell (2) 5
- WR John Stallworth [1]
- C Mike Webster [2]

1981 Pro Bowl Selections

- Jack Ham [8] LB
- RB Franco Harris [9]
- LB Jack Lambert [6]
- Donnie Shell [3]
- r Mike Webster (3)

1982 Pro Bowl Selections

- Mel Blount (5)
- LB Jack Lambert (7)
- Donnie Shell [4]
- r Mike Webster [4]

1983 Pro Bowl Selections

- DT Larry Brown [1]
- LB Jack Lambert [8]
- 5 Donnie Shell [5]
- WR John Stallworth [2]
 - C Mike Webster [5]

1984 Pro Bowl Selections

- Gary Anderson [1]
- LB Jack Lambert (9)
- Mike Webster (6)

1985 Pro Bowl Selections

- IR Robin Cole [1]
- WR Louis Lipps [1]
- LB Mike Merriweather [1]
- John Stallworth (3) WR
- c Mike Webster (7)

1986 Pro Bowl Selections

- PK Gary Anderson [2]
- WR Louis Lipps (2)
- LB Mike Merriweather [2]
- Mike Webster (8)

1987 Pro Bowl Selections

- IR Mike Merriweather (3)
- Earnest Jackson (2) RB
- 1988 Pro Bowl Selections
- Mike Webster [9]



2006 Pro Bowl Selections: (from left) Jeff Hartings, Casey Hampton, Troy Palamalu, Alan Faneca and Joey Porter

1989 Pro Bowl Selections

Tunch Ilkin [1]

1990 Pro Bowl Selections

- Tunch Ilkin (2)
- KR Rod Woodson [1]

1991 Pro Bowl Selections

- David Little [1]
- CB Rod Woodson [2]

1992 Pro Bowl Selections

- Greg Lloyd [1]
- Rod Woodson (3) CB

1993 Pro Bowl Selections

- Dermontti Dawson (1) C
- RB Barry Foster [1]
- G Carlton Haselrig (1)
- LB Greg Lloyd (2)
- OB Neil O'Donnell (1)
- CB Rod Woodson [4]

1994 Pro Bowl Selections

- PK Gary Anderson (3)
- C Dermontti Dawson (2)
- Barry Foster [2]* RB
- TE Eric Green (1)
- LB Greg Lloyd (3)
- Rod Woodson (5) CB

1995 Pro Bowl Selections

- C Dermontti Dawson [3]
- Kevin Greene [2] LB
- Carnell Lake [1]
- LB Greg Lloyd [4]
- G Duval Love [1]
- CB Rod Woodson [6]

1996 Pro Bowl Selections

- Dermontti Dawson (4) C LB Kevin Greene (3)
- Carnell Lake (2)
- IR Greg Lloyd [5]
- WR Yancey Thigpen [1]

1997 Pro Bowl Selections

- Jerome Bettis [3]
- LB Chad Brown [1]
- C Dermontti Dawson (5)
- Levon Kirkland [1] Carnell Lake [3]
- Rod Woodson (7) CB
- () denotes number of Pro Bowl selections * Injured did not play

1998 Pro Bowl Selections

- Jerome Bettis [4]
- Dermontti Dawson (6) E LB Levon Kirkland [2]
- Carnell Lake [4] 5
- DT Joel Steed [1]
- WR Yancey Thigpen [2]

1999 Pro Bowl Selections

Dermontti Dawson [7]

2000 Pro Bowl Selections

None

2001 Pro Bowl Selections

Jason Gildon [1]

2002 Pro Bowl Selections

- Kendrell Bell (1)
- RR Jerome Bettis [5]*
- G Alan Faneca [1]
- Jason Gildon [2] LB
- n_R Kordell Stewart [1] Hines Ward [1]

2003 Pro Bowl Selections

- G Alan Faneca [2]
- LB Jason Gildon (3)
- LB Joey Porter (1)

2004 Pro Bowl Selections

- Alan Faneca (3)
- DT Casey Hampton [1]
- Hines Ward (3)

Hines Ward (2)

2005 Pro Bowl Selections

- RR Jerome Bettis (6)
- G Alan Faneca (4) James Farrior (1)
- LB C
 - Jeff Hartings (1)
- 5 Troy Polamalu (1) LB Joey Porter (2)
- DE Aaron Smith [1] Marvel Smith [1]
- WR Hines Ward (4)

2006 Pro Bowl Selections

- Alan Faneca (5)
- Casey Hamtpon (2)
- D Jeff Hartings (2)
- S Troy Polamalu (2) LB Joey Porter (3)

1 game

PITTSBURGH Steelers

Steelers Postseason Experience

Stee	lers with	Postseason	Experi	ence as S	teelers (45)

10 Games	[11]	OG Alan Faneca, LB Clark Haggans, C Jeff Hartings, FB Dan Kreider, LB Joey Porter, DE Aaron Smith,	
		OT Marvel Smith, CB Deshea Townsend, TE Jerame Tuman, DE Kimo von Oelhoffen,	
		WR Hines Ward	
8 Games	(6)	LB James Farrior, LB Larry Foote, NT Casey Hampton, DE Brett Kiesel,	
		S Mike Logan, K Jeff Reed	
7 Games	(1)	CB Chidi Iwuoma	
6 Games	[14]	CB Ricardo Colclough, P Chris Gardocki, RB Verron Haynes, DL Chris Hoke, DL Travis Kirschke,	
		LB Clint Kriewaldt, WR Lee Mays, WR Sean Morey, C Chukky Okobi, S Troy Polamalu,	
		QB Ben Roethlisberger, QG Kendall Simmons, QT Max Starks, CB Ike Taylor	
5 Games	(1)	S Tyrone Carter	
4 Games	(8)	LB James Harrison, CB Bryant McFadden+, TE Heath Miller, RB Willie Parker,	
		RB Duce Staley, S Russell Stuvaints, LS Greg Warren+, WR Cedrick Wilson	
3 games	[2]	LB Andre Frazier, WR Nate Washington+	
2 Games	[2]	RB Duce Staley, LB Rian Wallace+	

Steelers with Postseason Experience on other NFL Teams (12)

WR Quincy Morgan

8 Games	[1]	P Chris Gardocki (Chicago, Indianapolis, Cleveland)
7 Games	[1]	RB Duce Staley (Philadelphia)
5 Games	[1]	WR Sean Morey (Philadelphia)
4 Games	[1]	OT Barrett Brooks (Philadelphia, Detroit)
2 Games	[5]	FS Tyrone Carter (Minnesota), S Ryan Clark (Washington), C Jeff Hartings (Detroit), WR Quincy Morgan (Cleveland),
		WR Cedrick Wilson (San Francisco)
1 game	(3)	DL Travis Kirschke (Detroit), LB Clint Kriewaldt (Detroit), S Mike Logan (Jacksonville),

Steelers with no Postseason Experience as Steelers (5)

QB Charlie Batch, OT Trai Essex, OG Chris Kemoeatu, DE Shaun Nua, LB Arnold Harrison



Notes: C Chukky Okobi was inactive during 2001 postseason...S Mike Logan missed 2002 AFC Divisional Playoff Game due to a knee injury...BB Charlie Batch (knee), NT Casey Hampton (knee), S Mike Logan (hamstring) and OC Kendall Simmons (knee) missed the 2004 postseason due to injuries...LB James Harrison missed the 2005 Divisional playoffs and AFC Championship Game with an ankle injury... WR Quincy Morgan was placed on Reserve/Injured List and missed the AFC Divisional playoffs and AFC Championship game...LB Andre Frazier missed Super Bowl XL with a right leg injury.

- + indicates rookies [9].

Steelers in the Postseason [28-19]




Year	Record	Game	Date	Opponent	Attendance	Steelers	Opp.	Result
1947	8-4	Eastern Division Playoff	12/21/47	Philadelphia	35,729	0	21	L
1962	9-5	Playoff Bowl	1/6/63	Detroit	36,284	10	17	L
1972*	11-3	AFC Divisional Playoff	12/23/72	Dakland	50,327	13	7	W
		AFC Championship	12/31/72	Miami	50,845	17	21	Ļ
1973	10-4	AFC Wild Card Game	12/22/73	at Oakland	52,646	14	33	L.
1974*+	10-3-1	AFC Divisional Playoff	12/22/74	Buffalo	49,841	32	14	W
		AFC Championship	12/29/74	at Oakland	53,800	24	13	W
		Super Bowl IX	1/12/75	Minnesota	80,997	16	6	W
1975*+	12-2	AFC Divisional Playoff	12/27/75	Baltimore	49,557	28	10	W
		AFC Championship	1/4/76	Oakland	50,609	16	10	W
		Super Bowl X	1/18/76	Dallas	80,187	21	17	W
1976*	10-4	AFC Divisional Playoff	12/19/76	at Baltimore	59,296	40	14	W
		AFC Championship	12/26/76	at Oakland	53,821	7	24	L
1977*	9-5	AFC Divisional Playoff	12/24/77	at Denver	75,059	21	34	L
1978*+	14-2	AFC Divisional Playoff	12/30/78	Denver	50,230	33	10	W
		AFC Championship	1/7/79	Houston	50,725	34	5	W
		Super Bowl XIII	1/21/79	Dallas	79,484	35	31	W
1979*+	12-4	AFC Divisional Playoff	12/30/79	Miami	50,214	34	14	W
45.4		AFC Championship	1/6/80	Houston	50,475	27	13	W
		Super Bowl XIV	1/20/80	L.A. Rams	103,985	31	19	W
1982	6-3	AFC Tournament	1/9/83	San Diego	53,546	28	31	L
1983*	10-6	AFC Divisional Playoff	1/1/84	at L.A. Raiders	90,380	10	38	E
1984*	9-7	AFC Divisional Playoff	12/30/84	at Denver	74,981	24	17	W
777	7.	AFC Championship	1/6/85	at Miami	76,029	28	45	L
1989	9-7	AFC Wild Card Game	12/31/89	at Houston	58,306	26	23	W
2000		AFC Divisional Playoff	1/7/90	at Denver	75,868	23	24	L
1992*	11-5	AFC Divisional Playoff	1/9/93	Buffalo	60,407	3	24	Ĺ
1993	9-7	AFC Wild Card Game	1/8/94	at Kansas City	75,868	23	24	L
1994*	12-4	AFC Divisional Playoff	1/7/95	Cleveland	58,185	29	9	W
100,		AFC Championship	1/15/95	San Diego	61,545	13	17	L
1995*+	11-5	AFC Divisional Playoff	1/6/96	Buffalo	50,072	40	21	W
2000		AFC Championship	1/14/96	Indianapolis	61,062	20	16	W
		Super Bowl XXX	1/28/96	Dallas	76,347	17	27	L
1996*	10-6	AFC Wild Card Game	12/29/96	Indianapolis	58,078	42	14	W
2000		AFC Divisional Playoff	1/5/97	at New England	60,188	3	28	L
1997*	11-5	AFC Divisional Playoff	1/3/98	New England	61,228	7	6	W
200	107.0	AFC Championship	1/11/98	Denver	61,382	21	24	L
2001*	13-3	AFC Divisional Playoff	1/20/02	Baltimore	63,976	27	10	W
2000	1000	AFC Championship	1/27/02	New England	64,704	17	24	L
2002*	10-5-1	AFC Wild Card Game	1/5/03	Cleveland	62,595	36	33	W
		AFC Divisional Playoff	1/11/03	at Tennessee	68,809	31	34	L
2004*	15-1	AFC Divisional Playoff	1/15/05	N.Y. Jets	64,915	20	17	W
		AFC Championship	1/23/05	New England	65,242	27	41	L
2005+	11-5	AFC Wild Card Game	1/8/06	at Cincinnati	65,870	31	17	W
		AFC Divisional Playoff	1/15/06	at Indianapolis	57,449	21	18	W
		AFC Championship	1/22/06	at Denver	76,174	34	17	W
		Super Bowl XL	2/5/06	Seattle	68,206	21	10	W
		zapat patiting	6.0.00		20,00		2.4	

^{*} Division Champion + AFC Champion

FOOTBALL STAF

Steelers in the Hall of Fame



Arthur J. Rooney Sr.

Founder, President, Chairman of the Board (1933-'88) Elected: 1964

Born on January 27, 1901, in Coulterville, Pa., Art Rooney was one of the most influential personalities in the sport of football. Mr. Rooney, who was affectionately referred to as "the Chief", founded the Steelers organization on July 8, 1933, with a \$2,500 purchase. Mr. Rooney helped orchestrate the NFL-AFL merger and kept the Steelers franchise afloat during the depression, World War II, many losing seasons and financial problems. Mr. Rooney won his first of four Super Bowl championships in 1974.



Daniel M. Rooney

President and Chairman (1955-Present) Elected: 2000

Born on July 20, 1932, in Pittsburgh's North Side, Daniel M. Rooney is one of NFL's most influential owners. Mr. Rooney contributed to the labor negotiations between the League and Player's Association in 1982 and 1993 and is largely responsible for the NFL's current realignment and scheduling format. Mr. Rooney, who is entering his 50th season with the organization, was named the Steelers' president in 1975, a title he held until passing it to his oldest son Art Rooney II in 2002.



Co-owner [1940-'45] Elected: 1963 Bert Bell was an owner of the Philadelphia Eagles (1933-'40) and co-owner of the Pittsburgh Steelers (1940-'45). Bell was named the NFL commissioner (1946-'59) and helped set up the League's television and anti-gambling policies. He also oversaw the merger of the NFL and All-American Football League in 1949. Bell died on October 11, 1959, while watching a football game between his two former teams: Pittsburgh and Philadelphia,



Player [1934, 1937-39], Coach [1937-39] Elected: 1963

John "Blood" McNally played 14 seasons in the NFL with five different teams, including two stints with the Pittsburgh Pirates. He served as both a player and coach from 1937-39 for the Pirates and was considered possibly the best receiver in the NFL during his playing days.



Bill Dudley

Halfback (1942, 1945-46) Elected: 1966 Bill Dudley, nicknamed "Bullet Bill", was a first-round draft pick of the Steelers in 1942 and finished his rookie season as the league's leading rusher with 696 yards, earning him all-league honors. In 1946, he became the NFL's first player to lead the league in four distinctly different statistical categories, including rushing, punt returns, interceptions and lateral passes attempted. That same year he was named the NFL's Most Valuable Player, Dudley was a two-time All-NFL selection during his nine-year career.



Walt Kiesling

Player (1937-'39), Coach (1939-'44, 1949-'61) Elected: 1966

Walt Kiesling spent 34 years in the NFL as a player, assistant coach and head coach. In 1939, Kiesling got his first head coaching job with the Pittsburgh. He led the Steelers to their first winning season in franchise history in 1942. Kiesling left coaching in 1944, but returned in 1954 with the Steelers. His teams earned a reputation for playing rugged hard-hitting football.



Quarterback (1958-62) Elected: 1967

Bobby Layne played five of his 15 NFL seasons with the Pittsburgh Steelers. He helped provide the Steelers with some of their finest seasons up to that point. Prior to Pittsburgh, Layne was a two-time All-NFL selection and was the league's scoring champion in 1956, His last-second touchdown pass won the 1953 NFL title game for the Detroit Lions.



Ernie Stautner

Defensive Tackle [1950-63] Elected: 1969

Ernie Stautner, considered one of the toughest players in league history by his teammates and opponents, was a ninetime Pro Bowl selection as he anchored Pittsburgh's defense for 14 seasons. He captured the NFL's Best Lineman Award in 1957 and was named all-league four times. Showing his gritty and hard-working attitude, Stautner missed just six games during his 14-year career despite having numerous broken ribs, shoulders, hands and a nose. The Steelers honored him by retiring his No. 70 jersey in 1964 following his retirement, and he remains the only Steeler to have received that honor.



Joe Greene

Defensive Tackle (1969-81) Elected: 1987

The leader of the "Steel Curtain" defense during the 1970s, Joe Greene dominated the NFL during that decade and helped the Steelers to four Super Bowl victories. The team's No. 1 draft pick in 1969, Greene quickly became a presence in the league as he was named the NFL's Rookie of the Year and received the first of his 10 Pro Bowl invitations. He earned All-NFL honors five times and all-conference 11 straight years to begin his career. Greene was twice the league's Defensive Player of the Year and played a critical role in the Steelers' Super Bowl IX victory over the Minnesota Vikings with a pass interception and a fumble recovery.

Steelers in the Hall of Fame



John Henry Johnson

Fullback (1960-65) Elected: 1987

Originally drafted by the Pittsburgh Steelers in 1953, John Henry Johnson spent his first eight years in the NFL outside of the Steel City. However, Johnson enjoyed his finest seasons with the Steelers. In both 1962 and 1964, Johnson became the first Steeler to eclipse the 1,000-yard rushing barrier. After retiring in 1966 from the Houston Oilers, Johnson's 6,803 career rushing yards ranked him fourth at the time among the NFL's all-time top ground gainers behind only Jim Brown, Jim Taylor and Joe Perry.



Jack Ham

Linebacker (1971-82) Elected: 1988

Playing all 12 seasons of his NFL career with the Pittsburgh Steelers, Jack Ham earned All-Pro or All-AFC honors in seven consecutive seasons (1973-79). He also was selected to play in eight straight Pro Bowls and was named the Football News Defensive Player of the Year in 1975. Ham won the starting linebacker job as a rookie and never looked back, playing in five AFC Championship games and three Super Bowls (sat out Super Bowl XIV due to injuries), His interception return against Oakland in the 1974 AFC Championship game that set up the Steelers' go-ahead touchdown, giving the team its first ever championship victory and a berth in Super Bowl IX



Mel Blount

Cornerback (1970-83) Elected: 1989
Melvin Cornell Blount, the Steelers'
third-round pick in 1970, had superior
size, speed, strength and intelligence. His
physical style of play is widely credited for
changing NFL pass defense rules. Blount
played 14 seasons and 200 regularseason games in Pittsburgh and his 57
interceptions remain a Steelers record.
Blount played in five ProBowls and was
named an All-Pro four times and the NFL
defensive MYP in 1975.



Terry Bradshaw

Quarterback (1970-'83) Elected: 1989

Terry Paxton Bradshaw was the top-overall pick in the 1970 NFL Draft. Bradshaw led the Steelers to eight AFC Central division and four Super Bowl titles while calling his own plays. Bradshaw was named MVP in Super Bowls XIII and XIV and NFL MVP in 1978. Bradshaw finished his career with 27,989 yards passing and 212 TOs.



Franco Harris

Running Back (1972-'83) Elected: 1990

Franco Harris is the Steelers' all-time leading rusher with 11,950 yards and all-time leader in rushing touchdowns [91]. Harris, the Steelers' first-round pick in 1972, was a big-power back who was on the receiving end of the "Immaculate Reception", which is widely recognized as the greatest play in NFL history. Harris was named Super Bowl IX MVP, after rushing for a then-record 158 yards and a touchdown.



Lynn Swann

Wide Receiver (1974-'82) Elected: 2001

Lynn Curtis Swann was the Steelers' first-round draft pick in 1974, Swann filled the highlight reels with his graceful moves and leaping ability. Swann was at his best in the team's biggest games, and earned MVP honors for his performance in Super Bowl X when he caught four passes for 161 yards and a 10. Swann finished his career with 336 receptions for 5,462 yards and 51 TOs.

Chuck Noll

Coach (1969-'91) Elected: 1993

Charles Henry Noll is the only NFL head coach to win four Super Bowls, Noll won a team record 209 games in 23 seasons with the Steelers. He led the Steelers to their first ever postseason victories and was responsible for drafting nine Pro Football Hall of Fame players.



Mike Webster

Center [1974-'88] Elected: 1997

Michael Lewis Webster spent his first 15 NFL season in a Steelers uniform. Webster was the leader of one of the most dominant offensive lines of his era. Webster was very durable, missing only six games in his first 16 seasons while playing in 150 consecutive games. Webster was a seven-time All-Pro and played in nine Pro Bowls.



Jack Lambert

Linebacker (1974-'84) Elected: 1990

John Harold Lambert was a two-time NFL Defensive Player of the Year, eight-time All-Pro and nine-time Pro-Bowler. He led the team in tackles in every season except his last, when he missed extensive action due to a severe toe injury that forced him to retire. Lambert, the Steelers' second-round draft pick in 1974, was noted for his vicious tackling and is recognized as the premier linebacker of his era.

John Stallworth

Wide Receiver (1974-'87) Elected: 2002

Johnny Lee Stallworth was the Steelers' fourth-round draft pick in 1974. He had 12 postseason touchdown catches and 17-consecutive postseason games with a reception. Stallworth set Super Bowl records for career average—per-catch [24.4 yards] and for single-game average [40.3], set in Super Bowl XIV. A two-time team MVP, Stallworth retired as the Steelers' all-time leader in receptions [537] yards [8,723] 100-yards receiving games [25] and receiving T0s [63].

Hote: Other Hall of Famers who spent part of their careers with the Steelers include: Cal Hubbaro [Player 1936, elected 1963], MARION MOTLEY [Player 1955, elected 1968], EARLE (GREASY) PAGE (Coach 1943, elected 1969], BILL HEWITT [Player 1943, elected 1971], and LEN DAWSON [Player 1957-1959, elected 1987).

Eligibility of Steelers' other potential Hall of Famers: ART ROONEY JR.,

L.C. GREENWOOD, DONNIE SHELL and DWIGHT WHITE.

FOOTBALL STAFF

1986

1987

1.2

0-3

4-4

PITTSBURGH Steelers

Steelers History (Overtime, Year-by-Year Home/Away Records)

100.001		25.25	F+1	11/5/05	an Chinasan	37-34	fud
3/22/74	at Denver	35-35	[1]	11/5/95	at Chicago		[W]
3/24/78	Cleveland	15-9	[W]	10/26/97	Jacksonville	23-17	[W]
9/3/79	at New England	16-13	[W]	11/30/97	at Arizona	26-20	[W]
11/25/79	Cleveland	33-30	[W]	12/13/97	at New England	24-21	[W]
3/27/81	New England	27-21	[W]	11/26/98	at Detroit	19-16	[L]
9/19/82	Cincinnati	26-20	[W]	11/12/00	Philadelphia	26-23	[L]
12/2/84	at Houston	23-20	[L]	11/11/01	at Cleveland	15-12	[W]
9/28/86	at Houston	22-16	[W]	12/30/01	at Cincinnati	26-23	[L]
11/23/86	at Cleveland	37-31	[L]	9/29/02	Cleveland	16-13	[W]
11/30/86	at Chicago	13-10	[L]	11/10/02	Atlanta	34-34	[T]
12/31/89	at Houston*	26-23	[W]	1/11/03	at Tennessee*	34-31	[L]
11/10/91	at Cincinnati	33-27	[W]	12/28/03	at Baltimore	13-10	[L]
1/8/94	at Kansas City*	27-24	[L]	1/15/05	N.Y. Jets*	20-17	[W]
10/30/94	at Arizona	20-17	[L]	10/16/05	Jacksonville	23-17	[L]
11/6/94	at Houston	12-9	[W]	11/20/05	at Baltimore	16-13	[L]
11/20/94	Miami	16-13	[W]	*Postseasor	1		

Year	Pre- Season	Regular Season	Post- Season	Overall	Year	Pre- Season	Regular Season	Post- Season	Overa
1970	1-0	4-3	-	4-3	1989	0-1	4-4	0.0	4-
1971	1-1	5-2	-	5-2	1990	1-0	6-2	-	6
1972	1-0-1	7-0	1-1	8-1	1991	1-0	5-3	-	5.
1973	2-0	7-1	0-0	7-1	1992	1-1	7-1	0-1	7-
1974	2-0	5-2	1-0	6-2	1993	1-1	6-2	0-0	6-
1975	1-1	6-1	5-0	8-1	1994	1-1	7-1	1-1	8-
1976	1-1	6-1	0-0	6-1	1995	0-2	6-2	2-0	8-
1977	2-0	6-1	0-0	6-1	1996	2-0	7-1	1-0	8-
1978	1-0	7-1	2-0	9-1	1997	2.0	7-1	1-1	8-
1979	1-0	8-0	2-0	10-0	1998	2-0	5-3	÷	5-
1980	0-1	6-2	100	6-2	1999	1-1	2-6	Θ	2.
1981	1-0	5-3	-	5-3	2000	2-0	4-4	-	4-
1982	2-0	4-0	0-1	4-1	2001	2-0	7-1	1-1	8-
1983	0-1	4-4	0-0	4-4	2002	1-1	5-2-1	1-0	6-2-
1984	1-0	6-2	0-0	6-2	2003	1-1	4-4	=	4-
1985	0-1	5-3	_	5-3	2004	1-1	8-0	1-1	9
1986	0-1	4-4	-	4-4	2005	2-0	5-3	0.0	5-
1987	0-1	4-3	_	4-3	TOTALS	39-18-1	198-77-1	16-7	214-84
1988	1-0	4-4	-	4-4	1 - 1 - 1	(.681)	(.719)	(.696)	[.717

Steele	ers Year-by-	Year Record	at Away (sir	nce 1970)					
Year	Pre- Season	Regular Season	Post- Season	Overall	Year	Pre- Season	Regular Season	Post- Season	Overall
1970	2-1	1-6	0	1-6	1989	2-1	5-3	1-1	6-4
1971	2-1	1-6	-	1-6	1990	0-2	3-5	-	3-5
1972	1-0	4-3	0.0	4-3	1991	1-2	2-6	-	2-6
1973	1-2	3-3	0-1	3-4	1992	1-1	4-4	0-0	4.4
1974	4-0	5-1-1	1-0	6-1-1	1993	1-1	3-5	0-1	3-6
1975	1-3	6-1	0.0	6-1	1994	0-2	5-3	0.0	5-3
1976	3-1	4-3	1-1	5-4	1995	1-1	5-3	0-0	5-3
1977	1-3	3-4	0-1	3-5	1996	0-2	3-5	0-1	3-6
1978	1-2	7-1	0.0	7-1	1997	2-0	4-4	0-0	4-4
1979	2-1	4-4	0.0	4-4	1998	0-1	2-6	-	2-6
1980	3-0	3-5	-	3-5	1999	0-2	4-4	-	4-4
1981	1-2	3-5	-	3-5	2000	1-1	5-3	-	5-3
1982	1-0	2-3	0-0	2-3	2001	1-1	6-2	0-0	6-2
1983	5-0	6-2	0-1	6-3	2002	1-1	5-3	0-1	5-4
1984	2-1	3-5	1-1	4-6	2003	0-2	2-6	-	2-6
1985	1-2	2.6	-	2-6	2004	1-1	7-1	0-0	7-1

TOTALS

44-47

[.484]

7-9 (.438)

135-140-1

[.491]

142-149-1 (.488)



Steelers History (Biggest Wins, Losses, Scoring Highs, Tie Games)

Steele	rs Biggest \	Wins - Worst Losses					
BIGGEST WINS						WORST LOSSES	
56 pts	(63-7)	vs. NY Giants	11/30/52	51 pts	(0.51)	vs. Cleveland	9/10/89
45 pts	[45-0]	at Kansas City	11/7/76	47 pts	(7-54)	vs. Green Bay	11/23/41
43 pts	(43-0)	at Cleveland	9/12/99	47 pts	(0-47)	vs. Green Bay	10/15/33
42 pts	[45-3]	vs. Indianapolis	9/8/85	42 pts	(3-45)	at Detroit	11/24/83
42 pts	[42-0]	vs. Tampa Bay	12/5/76	42 pts	[7-49]	at Chicago	11/23/47
41 pts	(41-0)	at Cleveland	12/24/05	42 pts	(3-45)	vs. Philadelphia	11/4/45
37 pts	(37-0)	at San Diego	9/21/75	42 pts	(7-49)	vs. Chicago	12/3/44
37 pts	(37-0)	vs. Baltimore	11/9/97	70.7.0			
36 pts	[42-6]	vs. St. Louis	11/3/96				
36 pts	[42-6]	at Cleveland	10/5/75				

Steelers Biggest Wins - Worst Losses (at home since 1970)										
BIGGEST WINS					WORST LOSSES					
42 pts	(45-3)	vs. Indianapolis	9/8/85	51 pts	(0-51)	vs. Cleveland	9/10/89			
42 pts	[42-0]	vs. Tampa Bay	12/5/76	34 pts	(0-34)	vs. New England	10/19/86			
37 pts	(37-0)	vs. Baltimore	11/9/97	30 pts	(7-37)	vs. Dallas	8/31/97			
36 pts	(42-6)	vs. St. Louis	11/3/96	27 pts	(14-41)	vs. Washington	11/17/91			
35 pts	(35-0)	vs. Cleveland	12/23/90	24 pts	[7-31]	vs. Miami	10/7/84			
35 pts	(38-3)	vs. Chicago	9/28/80	22 pts	(6-28)	vs. Miami	9/30/90			
35 pts	(42-7)	vs. Denver	10/22/79							
33 pts	[47-14]	vs. Detroit	12/23/01							
31 pts	(41-10)	vs. St. Louis	10/29/90							
31 pts	[38-7]	vs. Houston	9/9/79							

Steelers Biggest Biggest Comeback Wins

The Steelers trailed Buffalo 21-0 [12/15/85] in the second quarter and came back to win, 30-24. The Steelers trailed Baltimore 21-0 [10/5/97] in the second quarter and came back to win, 42-34.

MOST POINTS BY STEELERS				MOST POINTS BY OPPONENTS				
63	11/30/52	vs. NY Giants	[63-7]	54	12/8/85	at San Diego	[44-54	
57	12/18/66	at Atlanta	(57-33)		11/23/41	vs. Green Bay	(7-54	
55	10/17/54	vs. Cleveland	(55-27)	52	9/8/91	at Buffalo	[34-52	
52	11/25/84	vs. San Diego	(52-24)		11/23/69	at Minnesota	(14-52	
51	10/7/79	at Cleveland	(51-35)		10/30/66	at Dallas	(21-52	
49	11/19/95	at Cincinnati	(49-31)	51	9/10/89	at Cleveland	[0-51	
48	11/26/00	at Cincinnati	[48-28]	49	11/23/47	at Chicago	[7-49	
47	12/23/01	vs. Detroit	(47-14)	1	12/3/44	vs. Chicago	(7-49	

Steelers in Tie Games (21)							
10/22/33	at Cincinnati	[0-0]	11/8/59	vs. Detroit	[10-10]		
11/5/33	at Brooklyn	(3-3)	10/23/60	at Washington	(27-27)		
10/29/39	at Cleveland	(14-14)	9/15/63	at Philadelphia	[21-21]		
9/8/40	vs. Chicago Cardinals	[7-7]	11/24/63	vs. Chicago	(17-17)		
9/15/40	vs. New York	[10-10]	12/1/63	vs. Philadelphia	[20-20]		
11/9/41	at Philadelphia	[7-7]	9/11/66	vs. New York	(34-34)		
11/7/43	vs. Washington	[14-14]	11/12/67	at St. Louis	[14-14]		
9/29/46	at Washington	[14-14]	11/10/68	at St. Louis	[28-28]		
11/13/49	vs. Los Angeles	(7-7)	9/22/74	at Denver	(35-35)		
10/1/51	vs. New York	(13-13)	11/10/02	vs. Atlanta	(34-34)		
12/7/58	at Washington	[14-14]	*Sudden death overtime system for regular-season games was instituted in 1974.				

Year

1933

1934

1935

Steelers Attendance

Games

11*

12

12

PITTSBURGH Steelers

Home Total

57,000

85,834

87,421

Steelers Yearly Attendance Figures/Averages (Regular Season)

Home Avg.

11,400

14,306

12,489

Away Total

42,500

63,200

55,000

Yearly Total

99,500

149,034

142,421

Yearly Avg.

9,500

12,419

11,868

Away Avg.

8,500

10,533

11,000

1935	12	87,421	12,489	55,000	11,000	142,421	11,868
1936	12	90,464	18,093	78,747	11,250	169,211	14,101
1937	10	79,629	13,272	68,282	17,071	147,911	14,791
1938	11*	63,999	12,800	91,441	18,288	155,440	15,544
1939	11	37,378	7,476	105,328	17,555	142,706	12,973
1940	11	101,988	20,398	103,683	17,281	205,671	18,697
1941	11	81,129	16,226	134,233	22,372	215,362	19,579
1942	11	86,017	17,203	96,353	16,059	182,369	16,579
1943	10**	129,347	21,558	107,865	26,966	237,212	23,721
1944	10***	69,670	13,934	135,988	27,198	205,658	20,566
1945	10	95,765	19,153	149,887	29,977	245,652	24,565
1946	11	176,827	35,365	158,916	26,486	335,743	30,522
1947	13	243,271	34,753	198,628	33,105	441,899	33,992
1948	12	174,726	29,121	118,892	19,815	293,618	24,468
1949	12	152,767	25,461	123,672	20,612	276,439	23,037
1950	12	158,134	26,356	143,298	23,883	301,432	25,119
1951	12	134,126	22,354	106,925	17,821	241,051	20,088
1952	12	134,669	22,445	187,898	31,316	322,567	26,881
1953	12	157,830	26,305	155,466	25,911	313,296	26,108
1954	12	182,648	30,441	141,070	23,512	323,718	26,977
1955	12	176,496	29,416	201,711	33,619	378,207	31,517
1956	12	170,267	28,378	211,563	35,261	381,830	31,819
1957	12	168,957	28,160	197,898	32,983		30,571
1958	12	140,592	23,432	209,337	34,890	366,855	
1959	12					349,929	29,161
		159,870	26,645	255,573	42,596	415,443	34,620
1960	12	173,099	28,850	265,469	44,245	438,568	36,547
1961	14	155,903	22,272	287,625	41,089	443,528	31,681
1962	14	174,741	24,963	297,791	42,542	472,532	33,753
1963	14	257,985	36,855	349,492	49,927	607,477	43,391
1964	14	251,990	35,999	355,453	50,779	607,443	43,389
1965	14	228,954	32,708	366,596	52,371	595,550	42,539
1966	14	249,331	35,619	407,761	58,252	657,092	46,935
1967	14	271,522	38,789	420,655	60,094	692,177	49,441
1968	14	234,241	33,463	396,530	56,647	630,771	45,055
1969	14	273,058	39,008	416,758	59,537	689,816	49,273
1970	14	323,387	46,198	400,966	57,281	724,353	51,740
1971	14	323,812	46,259	412,446	58,921	736,258	52,590
1972	14	340,549	48,650	387,406	55,344	727,955	51,997
1973	14	377,351	53,907	332,111	47,444	709,462	50,676
1974	14	325,457	45,494	405,919	57,988	731,376	52,241
1975	14	341,205	48,744	391,700	55,957	732,905	52,350
1976	14	330,620	47,231	416,875	59,554	747,495	53,393
1977	14	337,156	48,165	399,251	57,036	736,407	52,601
1978	16	380,258	47,532	490,878	61,360	871,136	54,446
1979	16	391,931	48,991	492,722	61,590	884,653	55,291
1980	16	424,106	53,013	491,122	61,390	915,228	57,202
1981	16	421,234	52,654	483,184	60,398	904,143	56,509
1982	9	208,890	52,223	286,852	57,370	549,288	54,929
1983	16	462,587	57,823	481,357	60,170	943,944	58,997
1984	16	447,288	55,911	508,396	63,550	955,644	59,728
1985	16	436,069	54,509	481,201	60,150	917,270	57,329
1986	16	414,937	51,867	482,461	60,308	897,398	56,087
1987	15	353,402	50,486	364,454	45,557	717,856	47,857
1988	16	396,044	49,506	466,099	58,262	862,143	53,884
1989	16	383,494	47,937	441,022	55,128	824,516	51,532
1990	16	434,769	54,346	510,899	63,862	945,668	59,104
1991	16	406,935	50,867	526,678	65,835	933,613	58,351
1992	16	427,282	53,410	510,270	63,784	937,552	58,597
1993	16	440,927	55,116	503,509	62,939	944,436	59,027
1994	16	461,272	57,659	494,849	61,606	954,121	59,633
		. o ale. e	5.1000	10 110 12	01,000	2241777	33,033

Year	Games	Home Total	Home Avg.	Away Total	Away Avg.	Yearly Total	Yearly Avg
1995	16	455,913	56,989	486,946	60,868	942,859	58,929
1996	16	466,944	58,368	513,289	64,161	980,233	61,264
1997	16	462,532	57,817	519,955	64,994	982,487	61,405
1998	16	464,619	58,077	540,926	67,616	1,005,545	62,847
1999	16	416,618	52,077	555,589	69,448	972,207	60,763
2000	16	440,428	55,053	546,611	68,326	987,039	61,690
2001+	16	499,191	62,399	556,337	69,542	1,055,528	65,971
2002	16	490,274	61,284	533,174	66,647	1,023,448	63,966
2003	16	477,584	59,698	574,929	71,866	1,052,513	65,782
2004	16	507,385	63,423	574,856	71,857	1,082,241	67,640
2005	16	507,434	63,429	541,305	67,663	1,048,739	65,546

^{*} One game of attendance unavailable ** Games played in Pittsburgh and Philadelphia

⁺ Inaugural Season at Heinz Field *** Games played in Pittsburgh and Chicago

+ Inaugural Sea	son at Heinz Field *** Games	played in Pittsburgh o
Steelers Ho	ome Attendance (since 1	970)
Year	Total	Average
1970	323,387	(46,198)
1971	323,812	(46,259)
1972	340,549	[48,650]
1973	377,351	(53,907)
1974	325,457	[46,494]
1975	341,205	(48,744)
1976	330,620	(47,231)
1977	337,156	(48,165)
1978	380,258	[47,532]
1979	391,931	(48,991)
1980	424,106	(53,013)
1981	421,234	(52,654)
1982	208,890	(52,223)
1983	462,587	(57,823)
1984	447,288	(55,911)
1985	436,069	[54,509]
1986	414,937	[51,867]
1987	353,402	(50,486)
1988	396,044	[49,506]
1989	383,494	[47,937]
1990	434,769	[54,346]
1991	406,935	(50,867)
1992	427,282	(53,410)
1993	440,927	(55,116)
1994	461,272	(57,659)
1995	455,913	(56,989)
1996	466,944	(58,368)
1997	462,532	[57,817]
1998	464,619	[58,077]
1999	416,618	[52,077]
2000	440,428	(55,053)
2001	499,191	(62,399)
2002	490,274	(61,284)
2003	477,584	(59,698)
2004	507,385	[63,423]
2005	507,434	(63,429)

Steelers Top 10 Home Crowds Date Opponent Attendance Jan. 23, 2005 65,242 New England* Nov. 7, 2004 Philadelphia 64,975 Jan. 15, 2005 N.Y. Jets* 64,915 Sept. 25, 2005 New England 64,868 Oct. 31, 2004 64,737 **New England** Jan. 27, 2002 64,704 New England* Oct. 5, 2003 64,595 7 Cleveland Dec. 26, 2004 Baltimore 64,227 8 9. Oct. 31, 2005 Baltimore 64,178 Jan. 20, 2002 Baltimore* 63,976



The Steelers set two of the their top 10 single-game home attendance figures in 2005, including a season-high 64,868 against the New England Patriots in a rematch of the 2004 AFC Championship Game.

In 2004, the Steelers set a single-game home attendance record for the regular season when they drew 64,975 to their Nov. 7, 2004 (Week 9) game against the Philadelphia Eagles. The Steelers overall team record for home attendance was set in the 2004 AFC Championship Game [Jan. 23, 2005], when 65,242 fans watched the Steelers play the Patriots at Heinz Field.

The Steelers overall attendance record at Three Rivers Stadium was 61,545 during the 1994 AFC Championship Game [Jan. 15, 1995] versus the San Diego Chargers. Pittsburgh's top regularseason attendance figure at Three Rivers was 60,808 Dec. 18, 1994, versus the Cleveland Browns.

Steelers Top 10 Away Crowds							
	Date	Opponent	Attendance				
1.	Oct. 3, 1970	at Cleveland	84,349				
2.	Oct. 18, 1969	at Cleveland	84,078				
3.	Oct. 10, 1971	at Cleveland	83,391				
4.	Nov. 19, 1972	at Cleveland	83,009				
5,	Dec. 16, 1984	at L.A. Raiders	83,056				
6.	Oct. 15, 1978	at Cleveland	81,302				
7.	Oct. 7, 1979	at Cleveland	81,260				
8.	Oct. 2, 1977	at Cleveland	80,588				
9.	Nov. 23, 1980	at Buffalo	79,659				
10.	Sept. 20, 1987	at Cleveland	79.543				

Steelers History (Monday Thursday Saturday Sunday Night)

Steelers	on Monday Night 0	verall: 33-21, Hom	ne: 20-5, Awa	y: 13-16			
11/2/70	Cincinnati	21-10	[W]	10/29/90	L.A. Rams	41-10	[w]
10/18/71	at Kansas City	38-16	[L]	10/14/91	N.Y. Giants	23-20	[L]
11/5/73	Washington	21-16	[W]	10/19/92	Cincinnati	20-0	[W]
12/3/73	at Miami	30-26	[L]	9/27/93	at Atlanta	45-17	[W]
10/28/74	Atlanta	24-17	[w]	11/15/93	Buffalo	23-0	[w]
11/25/74	at New Orleans	28-7	[W]	12/13/93	at Miami	21-20	[w]
11/24/75	at Houston	32-9	[W]	10/3/94	Houston	30-14	[W]
10/4/76	at Minnesota	17-6	[1]	11/14/94	Buffalo	23-10	[W]
9/19/77	San Francisco	27-0	[W]	9/18/95	at Miami	23-10	[L]
10/17/77	Cincinnati	20-14	[W]	11/13/95	Cleveland	20-3	[W]
10/23/78	Houston	24-17	[L]	9/16/96	Buffalo	24-6	[W]
11/27/78	at San Francisco	24-7	[W]	10/7/96	at Kansas City	17-7	[W]
9/3/79	at New England	16-13	ot[W]	11/25/96	at Miami	24-17	[W]
10/22/79	Denver	42-7	[W]	9/22/97	at Jacksonville	30-21	[L]
12/10/79	at Houston	20-17	[L]	11/3/97	at Kansas City	13-10	[L]
10/20/80	Dakland	45-34	[L]	10/26/98	at Kansas City	20-13	[W]
12/22/80	at San Diego	26-17	[L]	11/9/98	Green Bay	27-20	[W]
10/26/81	Houston	26-13	[W]	12/28/98	at Jacksonville	21-3	[L]
12/7/81	at Dakland	30-27	[L]	10/25/99	Atlanta	13-9	[w]
9/13/82	at Dallas	36-28	[W]	10/29/01	Tennessee	34-7	[W]
10/10/83	at Cincinnati	24-14	[W]	9/9/02	at New England	34-14	[L]
10/1/84	Cincinnati	38-17	[w]	10/21/02	Indianapolis	28-10	[w]
11/19/84	at New Orleans	27-24	[L]	12/23/02	at Tampa Bay	17-7	[w]
9/16/85	at Cleveland	17-7	[L]	11/17/03	at San Francisco	30-14	[L]
9/30/85	Cincinnati	37-24	(L)	10/10/05	at San Diego	24-22	[W]
9/15/86	Denver	21-10	[L]	10/31/05	Baltimore	20-19	[W]
10/13/86	at Cincinnati	24-22	[L]	11/28/05	at Indianapolis	26-7	[L]
Thanks	iving Day Overall: 0-3,	Home: 0-0, Away	:0-3	Sunday	Night Overall: 10-11, Ho	me: 4-3, Away: 6-8	
11/24/83	at Detroit	45-3	[L]	11/12/78	at L.A. Rams	10-7	[L]
11/28/91	at Dallas	20-10	[L]	12/8/85	at San Diego	54-44	[L]
11/26/98	at Detroit	19-16	ot[L]	12/4/88	at Houston	37-34	[w]
-	to file between the control of the c	The second second		9/16/90	Houston	20-9	[W]
Inursda	y Night Overall: 1-4, Hor	me: 0-1, Away: 1-3		11/18/90	at Cincinnati	27-3	[L]
12/4/80	at Houston	6-0	[L]	12/30/90	at Houston	34-14	[L]
9/10/81	at Miami	30-10	[L]	10/6/91	at Indianapolis	21-3	[W]
9/6/84	at N.Y. Jets	23-17	[W]	11/3/91	at Denver	20-13	[L]
10/19/95	Cincinnati	22.9	101	10/25/92	at Kansas Citu	27-3	[w]

12/4/80	at Houston	6-0	[L]
Thursda	y Night Overall: 1-4, F	lome: 0-1, Away: 1-3	
11/26/98	at Detroit	19-16	at[L]
11/28/91	at Dallas	20-10	[L]
11/24/83	at Detroit	45-3	[L]

12/4/80	at Houston	6-0	[L
9/10/81	at Miami	30-10	[L
9/6/84	at N.Y. Jets	23-17	[W
10/19/95	Cincinnati	27-9	[L]
12/2/99	at Jacksonville	20-6	[L
Saturday	Overall: 9-4, Home: 3-1,	Augus E. 2	
Jacurua	Overall: 3-4, Home: 3-1,	Away: 0-3	

58	iturda	Overall: 9-4, Home: 3-1,	Away: 6-3	
12/	20/75	at L.A. Rams	10-3	[L]
12/	9/78	Baltimore	35-13	[W]
12/	16/78	at Denver	21-17	[W]
12/	10/83	at N.Y. Jets	34-7	[W]
12/	21/85	at N.Y. Giants	28-10	[L]
12/	13/86	at N.Y. Jets	45-24	[W]
12/	26/87	Cleveland	19-13	[L]
12/	16/95	New England	41-27	[W]
12/	13/97	at New England	24-21	ot[W]
12/	18/99	at Kansas City	35-19	[L]
12/	16/00	Washington	24-3	[W]
12/	18/04	at N.Y. Giants	33-30	[w]
12/	24/05	at Cleveland	41-0	[w]

Sunday	Night Overall: 10-11, Ho	me: 4-3, Away: 6-8	
11/12/78	at L.A. Rams	10-7	[L]
12/8/85	at San Diego	54-44	[L]
12/4/88	at Houston	37-34	[w]
9/16/90	Houston	20-9	[W]
11/18/90	at Cincinnati	27-3	[L]
12/30/90	at Houston	34-14	[L]
10/6/91	at Indianapolis	21-3	[W]
11/3/91	at Denver	20-13	[L]
10/25/92	at Kansas City	27-3	[W]
11/28/93	at Houston	23-3	[L]
10/30/94	at Arizona	20-17	ot[L]
10/12/97	Indianapolis	24-22	[W]
11/9/97	Baltimore	37-0	[W]
9/12/99	at Cleveland	43-0	[W]
11/19/00	Jacksonville	34-24	[L]
12/16/01	at Baltimore	26-21	[W]
9/15/02	Oakland	30-17	[L]
10/5/03	Cleveland	33-13	[L]
12/28/03	at Baltimore	13-10	ot[L]
12/5/04	at Jacksonville	17-16	[W]
11/13/05	Cleveland	34-21	[W]

Steelers Miscellaneous Records

Steelers Regular-Season Streaks

13

End of Season

1988

1989

ctories							
16	Sept.	26,	2004		Sept.	18,	2005
11	Oct.	5,	1975	- 41	Dec.	13,	1975
10	Oct.	17,	1976	*	Sept.	19,	1977
9	Nov.	19,	1978	-	Sept.	23,	1979
14	Oct.	29,	1978	- 5	Sept,	28,	1980
13	Sept.	17,	1972		Nov.	5,	1973
11	Oct.	29,	1995	12	Dec.	8,	1996
11	Sept.	26,	2004	•	Nov.	6,	2005
9	Nov.	17,	1974	1.0	Nov.	30,	1975
6	Sept.	30,	2001	1.0	Dec.	16,	2001
7	Sept.	3,	1978		Oct.	15,	1978
14	Sept.	26,	2004	- 1	Jan.	2,	2005
sses							
16	Sept.	28,	1969	7	Oct.	3,	1970
13	Dec.	3,	1944	- 1	Nov.	18,	1945
11	Dec.	15,	1943		Nov.	4,	1945
8	Sept.	16,	1934		Oct.	9,	1935
11	Dec.	8,	1968		Oct.	3,	1970
8	Nov.	23,	1947	-	Dec.	12,	1948
10	Sept.	24,	1944	-	Dec.	3,	1944
	16 11 10 9 14 13 11 11 11 9 6 7 14 sses 16 13 11 8	16 Sept. 11 Oct. 10 Oct. 9 Nov. 14 Oct. 13 Sept. 11 Oct. 11 Sept. 9 Nov. 6 Sept. 7 Sept. 14 Sept. 14 Sept. 15 Sept. 16 Sept. 17 Dec. 18 Sept. 19 Dec. 19 Noc.	16 Sept. 26, 11 Oct. 5, 10 Oct. 17, 9 Nov. 19, 14 Oct. 29, 13 Sept. 17, 11 Oct. 29, 11 Sept. 26, 9 Nov. 17, 6 Sept. 30, 7 Sept. 3, 14 Sept. 26, 8888 16 Sept. 28, 11 Dec. 3, 11 Dec. 15, 8 Sept. 16, 11 Dec. 8, 8 Nov. 23,	16 Sept. 26, 2004 11 Oct. 5, 1975 10 Oct. 17, 1976 9 Nov. 19, 1978 14 Oct. 29, 1978 13 Sept. 17, 1972 11 Oct. 29, 1995 11 Sept. 26, 2004 9 Nov. 17, 1974 6 Sept. 30, 2001 7 Sept. 3, 1978 14 Sept. 26, 2004 Sses 16 Sept. 28, 1969 13 Dec. 3, 1944 11 Dec. 15, 1943 8 Sept. 16, 1934 11 Dec. 8, 1968 8 Nov. 23, 1947	16 Sept. 26, 2004 . 11 Oct. 5, 1975 . 10 Oct. 17, 1976 . 9 Nov. 19, 1978 . 14 Oct. 29, 1978 . 13 Sept. 17, 1972 . 11 Oct. 29, 1995 . 11 Sept. 26, 2004 . 9 Nov. 17, 1974 . 6 Sept. 30, 2001 . 7 Sept. 3, 1978 . 14 Sept. 26, 2004 . Sses 16 Sept. 28, 1969 . 13 Dec. 3, 1944 . 11 Dec. 15, 1943 . 8 Sept. 16, 1934 . 11 Dec. 8, 1968 . 8 Nov. 23, 1947 .	16 Sept. 26, 2004 Sept. 11 Oct. 5, 1975 Dec. 10 Oct. 17, 1976 Sept. 9 Nov. 19, 1978 Sept. 14 Oct. 29, 1978 Sept. 13 Sept. 17, 1972 Nov. 11 Oct. 29, 1995 Dec. 11 Sept. 26, 2004 Nov. 9 Nov. 17, 1974 Nov. 6 Sept. 30, 2001 Dec. 7 Sept. 30, 2001 Dec. 14 Sept. 26, 2004 Jan. Sses 16 Sept. 28, 1969 Oct. 13 Dec. 3, 1944 Nov. 11 Dec. 15, 1943 Nov. 8 Sept. 16, 1934	16 Sept. 26, 2004 Sept. 18, 11 Oct. 5, 1975 Dec. 13, 10 Oct. 17, 1976 Sept. 19, 9 Nov. 19, 1978 Sept. 23, 14 Oct. 29, 1978 Sept. 28, 13 Sept. 17, 1972 Nov. 5, 11 Oct. 29, 1995 Dec. 8, 11 Sept. 26, 2004 Nov. 6, 9 Nov. 17, 1974 Nov. 30, 6 Sept. 30, 2001 Dec. 16, 7 Sept. 3, 1978 Oct. 15, 14 Sept. 26, 2004 Jan. 2, Sses 16 Sept. 28, 1969 Oct. 3, 13 Dec. 3, 1944 Nov. 18, 11 Dec. 15, 1943 Nov. 4, 8 Sept. 16, 1934 Oct. 3, 11 Dec. 8, 1968 Oct. 3, 8 Nov. 23, 1947 Dec. 12,

28, 1969

Sept.

3-0

1-0



Year	200-Yd. Games	Reg. Season W-L	Postseason W-L	Year	200-Yd. Games	Reg. Season W-L	Postseason W-L
1970	1	0-1	-	1990	1	1-0	-
1971	2	1-1	-	1991	0	0-0	0
1972	7	6-1	0-0	1992	2	2.0	0
1973	2	2-0	0-0	1993	3	3-0	0
1974	7	4-0	3-0	1994	3	2-0	1-0
1975	7	6-0	1-0	1995	0	0-0	0-0
1976	10	9-0	1-0	1996	4	3-0	1-0
1977	3	3-0	0-0	1997	2	2-0	0-0
1978	2	2-0	0-0	1998	2	0-2	-
1979	4	4-0	0-0	1999	2	2-0	_
1980	0	0-0	-	2000	1	1-0	-
1981	3	3-0	-	2001	7	7-0	0-0
1982	2	2-0	0-0	2002	2	2-0	0-0
1983	5	4-1	0-0	2003	0	0-0	3-
1984	1	1-0	0-0	2004	2	2-0	0-0
1985	2	2-0	-	2005	4	4-0	0-0
1986	3	3-0	_	TOTAL	103	90-6	7-0
1987	3	3-0	_	Record in 19	170s: 42-3		

Dec

21, 1969

Record in 1980s: 22-1

Record in 1990s: 17-2

Record in 2000s: 16-0

AFC Central/North Division Playoff Races [Week-by-Week]

Ľ	980 <u>Cen</u>				79		tral Div			575		tral Div	200	
Wk	CIN	CLE*	HOU#	PIT	Wk	CIN	CLE	HOU	PIT*	Wk	CIN	CLE*	HOU	PIT
1	0-1	0-1	0-1	1-0	1	0-1	0-1	0-1	0-1	1	0-1	0-1	1-0	0-1
5	0-2	0-2	1-1	5-0	2	0-2	1-1	0-2	1-1	2	1-1	1-1	1-1	0-2
3	1-2	1-2	2-1	2-1	3	0-3	2-1	0-3	2-1	3	2-1	1-2	1-2	0-3
4	1-3	2-2	3-1	3-1	4	1-3	3-1	0.4	5-5	4	2-2	2-2	1-3	1.3
5	1-4	2-3	3-2	4-1	5	1-4	3-2	0-5	3-2	5	3-2	3-5	1-4	1-4
6	2-4	3-3	3-3	4-2	6	1-5	4-2	0-6	4-2	6	4-2	4-2	1-5	1-5
7	3-4	4-3	4-3	4-3	7	1-6	4-3	0-7	5-2	7	5-2	4-3	1-6	1-8
8	3-5	5-3	5-3	4-4	8	5-6	4-4	0-8	6-2	8	5-3	5-3	1-7	5-6
9	3-6	6-3	6-3	5-4	9	3-6	5-4	0-9	7-2	9	6-3	6-3	1.8	3-6
10	3-7	7-3	7-3	6-4	10	4-6	5-5	0-10	8-2	10	6-4	7-3	2-4	3-7
11	3-8	7-4	8-4	7-4	11	4.7	6-5	1-10	9-2	11	7-4	7-4	2-9	4-7
12	3-9	8-4	8-4	7-5	12	5-7	7-5	1-11	9-3	12	8-4	8-4	3-9	4-8
13	4-9	9-4	8-5	8-5	13	5-8	8-5	1-12	9-4	13	8-5	9-4	3-10	4-9
14	5-9	10-4	9-5	8-6	14	6-8	8-6	1-13	9-5	14	9-5	10-4	3-11	5-9
15	6-9	10-5	10-5	9-6	15	7-8	8-7	2-13	10-5	15	9-5	11-4	4-11	6-9
16	6-10	11-5	11-5	9-7	16	7.9	9-7	2-14	10-6	16	10-6	12-4	5-11	6-10
1	981 Cen	tral Div	ision		19	84 Cen	tral Div	ision		19	87 Cer	ntral Div	rision	
٧k	CIN*	CLE	HOU	PIT	Wk	CIN	CLE	HOU	PIT*	Wk	CIN	CLE*	HOU#	PIT
1	1-0	0-1	1-0	0-1	1	0-1	0-1	0-1	0-1	1	1-0	0-1	1-0	1-0
2	2-0	0-2	2-0	0-2	2	0-5	0-2	0-2	1-1	2	1-1	1-1	1-1	1-1
3	2-1	1-2	2-1	1-2	3	0-3	0-3	0-3	2-1				L Player St	
4	3-1	2.2	2-2	2.2	4	0.4	1-3	0-4	5-5	4	1-2	2-1	2-1	2-1
5	3-2	2-3	3-2	3-2	5	0-5	1.4	0.5	3-2	5	2-2	2-2	3-1	2-2
6	4-2	2-4	4-2	4-2	6	1-5	1-5	0-6	3-3	6	2-2	3-2	3-2	
7	5-2	3-4	4-3	4.3	7	1.6	1-6	0-7	4-3	7	2-4	4-2	4-2	3-2
8	5-3	4-4	4.4	5-3	8	2-6	1-7	0-8	4.4	8	2.5			4-2
9	6-3	4-5	4-5	5-4	9	3.6	1-8	0-9	5.4	9	2.6	4-3	5-2	4-3
10	7-3	4-6	5-5	5.5	10	3-7	2-8	0-10	6-4	10	3-6	5-3	5-3	5-3
11	8-3	5-6	5-6	6-5	11	4.7	2-9	1-10	6-5	11	3.7	6-3 7-3	6-3	5-4
12	9-3	5-7	5-7	7-5	12	4-8	3-9	2-10	6-6	12		7-4	6-4	6-4
13	10-3	5-8	5.8	8-5	13	5-8	4-9	2-10	7-6	13	3.8	7-5	6-5	6-5
14	10-4	5-6	6-8	8-6	14	6.8	4-10	3-11	7-7	14	4-8	8-5	7-5 7-6	7-5
15	11-4	5-10	6.9	8-7	15	7-8	4-11	3-12	8-7	15	4-10	9-5		8-5
16	12-4	5-11	7.9	8-8	16	8-8	5-11	3-12	9-7	16	4-10		8-6	8-6
_	_			0.0	-	-	-		9-7			10-5	9-6	8-7
_	182 Cen				-	Section 201	tral Div			19	88 Cen	tral Div	ision	
Vk	CIN+	CLE+	HOU	PIT+	Wk	CIN	CLE*	HOU	PIT	Wk	CIN.	CLE#	HOU#	PIT
1	1-0	1-0	0-1	1-0	1	0-1	0-1	1-0	1-0	1	1-0	1.0	1-0	1-0
2	1-1	1-1	1-1	2-0	2	0.5	1-1	1-1	1-1	5	2-0	1-1	2-0	1-1
3			NFL Player		3	0-3	1-2	1-2	2-1	3	3-0	2-1	2-1	1-2
4			NFL Player		4	1-3	2-2	1-3	2-2	4	4.0	2-2	3-1	1-3
5			NFL Player		5	1-4	3-2	1-4	2-3	5	5-0	3-2	3-2	1-4
6			NFL Player		6	2-4	4.2	1.5	2-4	6	6-0	3-3	4-2	1-5
7			NFL Player		7	2-5	4-3	2-5	3-4	7	6-1	4-3	5-2	1-6
			NFL Player		8	3-5	4-4	3-5	3-5	8	7-1	5-3	5-3	2-6
8			NFL Player		9	4-5	4-5	4-5	4-5	9	7-2	6-3	6-3	2-7
9		2-1	1-5	3-0	10	5-5	4-6	4-6	5-5	10	8-2	6-4	7-3	2-8
9	2-1	5-5	1-3	3-1	11	5-6	5-6	4-7	6-5	11	8-3	6-5	7-4	2-9
9 10 11	3-1				12	5-7	6-6	5-7	6-6	12	9-3	7-5	8-4	2-10
9 10 11 12	3-1 4-1	2-3	1.4	4-1						1.00	7.4 4			
9 10 11 12 13	3-1 4-1 5-1	2-3 2-4	1-5	4-2	13	6-7	7-6	5-8	6-7	13	10-3	8-5	9-4	3-10
9 10 11 12 13	3-1 4-1 5-1 5-2	2-3 2-4 3-4	1-5 1-6	4-2 4-3	13 14	7-7	7-7	5-8	6-8	13	10-3	8-5 9-5	9-4 9-5	3-10 4-10
9 10 11 12 13	3-1 4-1 5-1	2-3 2-4	1-5	4-2	13									

⁺ Qualified for Super Bowl Tournament

AFC Central/North Division Playoff Races (Week-by-Week)

		itral Div		-			itral Div	ision		119	95 C	entral	Divisi	on	
٧k	CIN	CLE*	HOU#	PIT*	Wk	CIN	CLE	HOU#	PIT*	Wk	CIN	CLE	HOU#	JAX	PI
1	0-1	1-0	0.1	0-1	1	1-0	0-1	0-1	1-0	1	1.0	0-1	1-0	0-1	1
S	1-1	2-0	1-1	0-2	5	2-0	0-2	1-1	2-0	2	2-0	1-1	1-1	0-2	2
3	2-1	2-1	1-1	0-2	3	2-1	1-2	2-1	3-0	3	2-1	1-2	1-2	0-3	2
4	3-1	3-1	2-2	2-2	4	2-2	1-3	3-1	3-1	4	2-2	5-5	2-2	0.4	2
5	4-1	3-2	2-3	2-3	5	2-3	2-3	4-1	3-2	5	2-3	2-3	2-3	1-4	3
6	4-2	3-3	3-3	3-3	6	2-4	3-3	4-2	4-2	6	2-4	2-4	2-4	2-4	3
7	4-3	4-3	4-3	3-4	7	2-5	4-3	5-2	5-2	7	3-4	2-5	2-5	2-5	3
8	5-3	5-3	4-4	4-4	8	3-5	4-4	5-3	6-2	8	3-5	3-5	3-5	3-5	4
9	5-4	6-3	5-4	4-5	9	4-5	5-4	5-4	6-3	9	3-6	4-5	4-5	3-6	5
0	5-5	7-3	6-4	4-6	10	4-6	5-5	6-4	7-3	10	4-6	4-6	4-6	3-7	6
1	6-5	7-3-1	7-4	5-6	11	4-7	5-6	6-5	8-3	11	4-7	4-7	4-7	3-8	7
2	6-6	7-4-1	7-5	6-6	12	4-8	6-6	7-5	9-3	12	5-7	5-7	5-7	3-9	8
3	7-6	7-5-1	8-5	6-7	13	4-9	7-6	8-5	10-3	13	5-8	5-8	5-8	3-10	9
4	7-7	7-6-1	9-5	7-7	14	4-10	7-7	8-6	10-4	14	6-8	5-9	5.9	3-11	10
5	8-7	8-6-1	9-6	8-7	15	5-10	7-8	9-6	10-5	15	6-9	6-9	6-9	3-12	11
6	8-8	9-6-1	9-7	9-7	16	5-11	7-9	10-6	11-5	16	7-9	7-9	7-9	4-12	1,1
19	90 Cen	tral Div	ision		119	93 Cer	tral Div	ision		19	96 C	entral	Division	OFF	
k	CIN*	CLE	HOU#	PIT	Wk	CIN	CLE	HOU*	PIT#	Wk	CIN	BAL	HOU	JAX#	P
1	1-0	1-0	0-1	0-1	1	0-1	1.0	0-1	0.1	1	0-1	1-0	0-1	1-0	,
2	2-0	1-1	0-2	1-1	2	0-2	2.0	1-1	0-2	2	0-2	1-1	1-1	1-1	
3	3-0	1-2	1-2	1-2	3	0-3	3.0	1-2	1-2	3	1-2	1-2	2-1	1-2	-
4	3-1	1.3	2-2	1.3	4	0-3	3-1	1-3	2-2	4	1-3	2.2	5-5	1-3	
5	4-1	2.3	2-3	2-3	5	0-5	3.2	1-4	3-2	5	1-4	2-3	3.2	2-3	2
6	4-2	2-4	3-3	3.3	6	0-5	4-2	2-4	4-2	6	1-5	2.4	4-2	2-4	
7	5-2	2-5	4-3	3.4	7	0-7	5-2	3-4	4-3	7	1-6	2.5	5-2	3-4	5
8	5-3	2-6	4-3	4-4	8	0-8	5.3	4-4	5-3	8	2-6	3-5	5-3	3-5	E
9	5-4	2-7	4-5	5-4	9	0-9	5-4	5-4	6-3	9	3-6	3-6	5-4	3.6	7
0	6-4	2-8	5-5	5-5	10	0-10	5-5	6-4	6-4	10	4-5	3-7	6-4	4-6	7
1	6-5	2.9	6-5	6-5	11	1-10	5-6	7-4	6-5	11	4-7	3-8	6-5	4.7	8
2	7-5	2-10	6-6	6-6	12	1-11	6-6	8-4	7-5	12	5-7	3-9	6-6	5.7	9
3	7-6	2-11	7-6	7-6	13	1-12	6-7	9-4	8-5	13	5-8	4-9	7-6	6-7	9
4	7-7	3-11	8-6	8-6	14	2-12	6-8	10-4	8-6	14	6-8	4-10	7-7	7-7	10
5	8-7	3-12	8-7	9-6	15	3-12	7-8	11-4	8-7	15	7-8	4-11	7-8	8-7	10
6	9-7	3-12	9-7	9.7	16	3-13	7-9	12-4	9-7	16	8-8	4-12	8-8	9-7	10
_		_	_	311	_			_	37		_		_		
19	91 Cen	itral Div	ision		576	94 Cer	tral Div		-	1	97 L	entral	Divisi	on	
k	CIN	CLE	HOU*	PIT	Wk	CIN	CLE#	HOU	PIT*	Wk	CIN	BAL	JAX#	TEN	P
1	0-1	0-1	1-0	1.0	1	0-1	1-0	0-1	0-1	1	1.0	0-1	1-0	1-0	(
2	0-5	1-1	2-0	1-1	2	0-2	1-1	0-2	1-1	2	1-1	1-1	2-0	1-1	
3	0-3	2-1	3-0	2-1	3	0-3	2-1	0-3	2-1	3	1.2	2-1	3-0	1-2	Ú
4	0-4	2-5	3-1	2-2	4	0-4	3-1	1-3	5-5	4	1-3	3-1	3-1	1-3	2
5	0-5	2-3	4-1	3-2	5	0-5	4-1	1-4	3-2	5	1-4	3-2	4-1	1-4	3
6	0-6	2-4	5-1	3-3	6	0-6	5-1	1-5	4-2	6	1.5	3-3	5-1	2-4	4
7	0.7	3-4	6-1	3-4	7	0-7	6-1	1-6	5-2	7	1.6	3-4	5-2	3-4	5
8	0-8	4-4	7-1	3-5	8	0-8	6-2	1-7	5-3	8	1.7	4-4	5-3	4-4	E
9	1-8	4-5	7-2	3-6	9	1-8	7-2	1-8	6-3	9	2.7	4-5	6-3	4-5	6
0	1-9	4-6	8-5	4-6	10	2-8	8-2	1-9	7-3	10	3.7	4-6	7-3	5-5	ì
1	1-10	4-7	9-2	4-7	11	2.9	8-3	1-10	8-3	11	3-8	4-6-1	8-3	5-6	8
	1-11	5-7	9-3	5-7	12	2-10	9-3	1-11	9-3	12	4-8	4-7-1	8-4	6-6	8
	2-11	6-7	9-4	5-8	13	2-11	9-4	1-12	10-3	13	4.9	4-8-1	9-4	7-6	Š
3		6-8	10-4	5-9	14	2-12	10-4	1-13	11-3	14	5-9	5-8-1	9-5	7-7	10
4	2-12								122	4.0	n n	POF			11
2 3 4 5 6	2-12 2-13 3-13	6-9 6-10	11-4	6-9 7-9	15	2-13 3-13	10-5	2-14	12-3	15 16	6-9 7-9	6-8-1	10-5	7-8 8-8	11

⁺ Qualified for Super Bowl Tournament

Races (Week-by-Week)

1	998	Cent	ral Di	visio			2	001	ent	ral Div	vision		
٧k	CI	N B	AL .	JAX*	TEN	PIT	Wk	CIN	CLE	BAL#	JAX	TEN	PIT
1	0-	1 (0-1	1.0	1.0	1-0	1	1-0	0-1	1-0	1-0	0-1	0-1
2	1.		1-1	2-0	1-1	2.0	5	2.0	1-1	1-1	5-0	0-5	Bye
3	1-		-2	3-0	1-2	2-1	3	2-1	2-1	2-1	2-1	Bye	1-1
4	1-		2-2	4-0	1-3	3-1	4	2.2	3-1	3-1	2-2	0-3	2-1
5	2-		.3	5-0	2.3	3-2	5	3.2	3-2	3.2	Bye	1-3	3-1
5	2-		-4	5-1	3-3	4-2	6	3.3	4-2	3-3	2.3	2-3	4-1
7 8	2.		-5	5-2	3-4	5-2	7	4.3	Bye 4-3	4-3 5-3	2-4	2-4	5-1
9	2.		-6	7-2	5.4	6-3	9	Bye 4-4	4-3	6-3	3-5	3.5	6-6
10	2.		-7	8-2	6-4	6-4	10	4-4	5-4	6.4	3-6	4-5	7-2
11	2.		1-7	8-3	6-5	7-4	11	4-6	6-4	7.4	3-7	4-5	8-2
12	2-1		-7	9.3	6-6	7-5	12	4.7	6-5	8-4	3-8	5-6	9-2
13	2-1			10-3	7-6	7-6	13	4-8	6-6	Bye	4-8		10-2
14	2-1			10-4	8-6	7-7	14	4.9	6-7	8-5	5-8	6.7	11-2
15	3-1		100	10-5	8-7	7-8	15	4-10	6-8	9.5	6-8	7.7	12-2
16	3-1			11-5	8-8	7-9	16	5-10	7-8	9.6	6-9	7-8	12-3
1	999	Cent	ral Di	visio			17	6-10	7-9	10-6	6-10		13-3
٧k	CIN	CLE	BAL	JAX*	TEN#	PIT	2	002	lort	Divi	sion		-
1	0-1	0-1	0-1	1-0	1-0	1-0	Wk	BA	VL.	CIN	CLE#		PIT
2	0-2	0-2	0-2	2-0	2-0	2.0	1	0		0.1	0-1		0-1
3	0-3	0-3	1-2	2-1	3-0	2-1	2	0	-2	0-2	1-1		0-2
4	1-3	0-4	2-2	3-1	3-1	2-2	3	В	je	0-3	2-1		Bye
5	1-4	0-5	2.3	4-1	4-1	2-3	4	1		0.4	2-2		1-2
6	1.5	0-6	Bye	5-1	Bye	3-3	5	2.	2	0-5	2.3		1-3
7	1-6	0-7	2-4	Bye	5-1	4.3	6	2	3	0.6	2-4		2-3
8	1-7	1-7	2-5	6.1	6-1	Bye	7	3-	-3	Bye	3-4		3-3
9	1-8	1-8	3-5	7-1	6-2	5-3	8	3-	4	0.7	4-4		4-3
10	1-9	2.8	3-6	8-1	7-2	5-4	9	3.	-	1-7	4.5		5-3
11	1-10	2.9	4-6	9-1	8-2	5-5	10	4-		1-8	Bye		5-3-1
12	2-10	2-10	4-7	10-1	9-2	5-6	11	4		1-9	5-5		5-4-1
13		2-11	5-7	11-1	9.3	5-7	12	5-		1-10	6-5		6-4-1
14	4-10		6-7	12-1	10-3	5-8	13	6-		1-11	6-6		7-4-1
15		2-13	7-7	13-1	11-3	5-9	14	6-		1-12	7-6		7-5-1
16	4-11	2-14	8-7	13-2	12-3	6-9	15	7-		1-13	7-7		8-5-1
		Bye	8-8	14-2	13-3	6-10	16	7-		2-13	8-7		9-5-1
2	000	Centi	al Di	visio	1		17			2-14	9-7	1	0-5-1
۷k	CIN	-	BAL#	JAX	TEN*	PIT	2	003 N	lorth		sion		
1	Bye	0-1	1-0	1-0	0-1	0-1	Wk	BAL		CIN	CLE		PIT
5	0-1	1-1	2-0	1-1	1-1	Bye	1	0-		0-1	0-1		1-0
3	0-2	2-1	2-1	2-1	Bye	0-2	2	1-		0-2	0-5		1-1
4	0-3	2-2	3-1	5-5	2-1	0-3	3	2-		0-3	1-2		2-1
5	0.4	2-3	4-1	2.3	3-1	1-3	4	2.		1-3	1-3		2-2
6	0.5	2-4	5-1	2-4	4-1 5-1	2-3	5	By		1-4	2-3		2-3
8	1-6	2-5	5-3	2-5	5-1	4-3	6	3-		Bye 2-4	3-3		2-4
9	2.6	2.7	5-4	3-6	7-1	5-3	8	4.		3-4	3-4		Bye 2-5
0	2.7	2-8	6-4	Bye	8-1	5-4	9	5.	-	3-4	3-5 Bye		2-5
1	2.8	3-8	7-4	3-7	8-2	5-5	10	5.		4-5	3-6		3-6
2	2.9	3-9	8-4	4.7	9-2	5-6	11	5-		5.5	4.6		3.7
3	-	3-10	9-4	5-7	9-3	6-6	12	6-	-	6.5	4-5		4-7
4	3-10	3-11	Bye	6.7	10-3	7-6	13	7-		7-5	4-8		4-8
5	3-11		10-4	7-7	11-3	7-7	14	8-		7-6	4-9		5-8
6	4-11	3-13	11-4	7-B	12-3	8-7	15	8-		8-6	4-10		5.9
17	4-12	Bye	12-4	7.9	13-3	9-7	16	9-		8-7	4-11		6-9
		4					17	10-		8-8	5-11		6-10

Wk	BAL	CIN	CLE	PIT*
1	0.1	0-1	1-0	1.0
2	1-1	1-1	1-1	1-1
3	2-1	1-2	1-2	2-1
4	5.2	1-3	2.2	3-1
5	3-2	Bye	2-3	4-1
6	Bye	1-4	3-3	5-1
7	4-2	2-4	3-4	Bye
8	4-3	2-5	Bye	6-1
9	5-3	3-5	3-5	7-1
10	6-3	4-5	3-6	8-1
11	7-3	4-6	3-7	9-1
12	7-4	5-6	3-8	10-1
13	7-5	6-6	3-9	11-1
14	8-5	6-7	3.10	12-1
15	8-6	6-8	3-11	13-1
16	8-7	7-8	3-12	14-1
17	9-7	8-8	4-12	15-1
20	05 Nor	th Divis	ion	
Wk	BAL	CIN*	CLE	PIT#
1	0-1	1-0	0-1	1-0
2	0-2	2-0	1-1	2-0
3	Bye	3-0	1.2	2-1
4	1-2	4-0	Bye	Bye
5	1-3	4-1	2-2	3.1
6	2.3	5-1	2-3	3-2
7	2.4	5-2	2-4	4-2
8	2-5	6-2	2-5	5-2
9	2-6	7-2	3-5	6-2
10	2-7	Bye	3-6	7-2
11	3-7	7.3	4-6	7-3
12	3-8	8-3	4-7	7-4
13	4-8	9-3	4-8	7-5
14	4-9	10-3	4-9	8-5
15	5-9	11-3	5.9	9-5
16	6-9	11-4	5-10	10-5
17	6-10	11-5	6-10	11-5
	6-10 sion Chan		6-10	

⁺ Qualified for Super Bowl Tournament

Quarterback Records

Quart	erback Starting R	Records					
Year	Player	Record	Year	Player	Record		
1969	Terry Hanratty	0-5	1988	Bubby Brister	4.9		6
1970	Terry Hanratty	2-4		Todd Blackledge	1-2	1	4.
	Terry Bradshaw	3-5	1989	Bubby Brister	8-6		7
1971	Terry Hanratty	1-0		Todd Blackledge	1-1		1
	Terry Bradshaw	5-8	1990	Bubby Brister	9-7	77	2
1972	Terry Bradshaw	11-3	1991	Bubby Brister	5-3		10
1973	Terry Hanratty	2-2		Neil O'Donnell	2-6	1000	June 1
	Terry Bradshaw	8-1	1992	Neil O'Donnell	9-3		
	Joe Gilliam	0-1		Bubby Brister	2-2	1	
1974	Terry Hanratty	1-0	1993	Neil O'Donnell	9-6		
	Terry Bradshaw	5-2		Mike Tomczak	0-1	TERRY	
	Joe Gilliam	4-1-1	1994	Neil O'Donnell	10-4	BRADSHAW	
1975	Terry Bradshaw	12-2		Mike Tomczak	2.0		
1976	Terry Bradshaw	4-4	1995	Neil D'Donnell	9-3	Commence of the last	
	Mike Kruczek	6-0		Mike Tomczak	2-2	Quarterback Career Re	cords
1977	Terry Bradshaw	9-5	1996	Mike Tomczak	10-5	Terry Bradshaw (1970-83)	107-51
1978	Terry Bradshaw	14-2		Jim Miller	0-1	Kordell Stewart (1995-02)	45-29
1979	Terry Bradshaw	12-4	1997	Kordell Stewart	11-5	Neil O'Donnell (1990-95)	39-22
1980	Terry Bradshaw	9-6	1998	Kordell Stewart	7-9	Bubby Brister (1986-92)	28-29
	Cliff Stoudt	0-1	1999	Kordell Stewart	5-6	Ben Roethlisberger (2004-05)	22-3
1981	Terry Bradshaw	8-6		Mike Tomczak	1.4	Mark Malone (1981-87)	21-24
	Mark Malone	0-2	2000	Kordell Stewart	7-4	Tommy Maddox (2002-05)	16-16-1
1982	Terry Bradshaw	6-3		Kent Graham	2-3	Mike Tomczak [1993-99]	15-12
1983	Terry Bradshaw	1-0	2001	Kordell Stewart	13-3	David Woodley [1984-85]	7-6
	Cliff Stoudt	9-6	2002	Tommy Maddox	8-3-1	Mike Kruczek (1976-79)	6-0
1984	David Woodley	3-4		Kordell Stewart	2-2	Terry Hanratty (1969-75)	6-11
	Mark Malone	6-3	2003	Tommy Maddox	5-10	Joe Gilliam (1972-75)	4-2-1
1985	David Woodley	4-2	2004	Ben Roethlisberger	13-0	Charlie Batch (2002-05)	2-0
	Mark Malone	3.5		Tommy Maddox	2-1	Steve Bono (1987-88)	2-1
	Scott Campbell	0.2	2005	Ben Roethlisberger	9-3	Todd Blackledge [1988-89]	2-3
1986	Mark Malone	6-8		Charlie Batch	2-0	Kent Graham (2000)	2-3
	Bubby Brister	0-2		Tommy Maddox	0-2	Cliff Stoudt (1977-83)	0-1
1987	Mark Malone	6-6				Jim Miller (1995-96)	0-1
4	Steve Bono	2-1				Scott Campbell (1984-86)	0-2

1969	WR	Roy Jefferson
1970	DT	Joe Greene
1971	LB	Andy Russell
1972	RB	Franco Harris
1973	WR	Ron Shanklin
1974	S	Glen Edwards
1975	CB	Mel Blount
1976	LB	Jack Lambert
1977	QB	Terry Bradshaw
1978	0B	Terry Bradshaw
1979	WR	John Stallworth
1980	SS	Donnie Shell
1981	LB	Jack Lambert
1982	CB	Dwayne Woodruff
1983	PK	Gary Anderson
1984	WR	John Stallworth
1985	WR	Louis Lipps
1986	LB	Bryan Hinkle
1987	LB	Mike Merriweather
1988	LB	David Little,
	CB	Rod Woodson

Steelers MVPs

2005	NT WR	Casey Hampton Hines Ward
2004	LB	James Farrior
2003	WR	Hines Ward
	WR	Hines Ward
2002	LB	Joey Porter
2001	QB	Kordell Stewart
2000	RB	Jerome Bettis
1999	LB	Levon Kirkland
1998	LB	Levon Kirkland
1997	RB	Jerome Bettis
1996	RB	Jerome Bettis
1995	QB	Neil O'Donnell
1994	LB	Greg Lloyd
1993	CB	Rod Woodson
1992	RB	Barry Foster
1991	LB	Greg Lloyd
1990	CB	Rod Woodson
1989	WR	Louis Lipps

Steelers All-Time Jersey Numbers

OO Johnny Clement (46-48)

A Jack Collins [52]



Anthony Wright [99], Gary Anderson [82-94], Dave Trout [81], Merlyn Condit [40], Warren Heller [36], Zeher (35)

2 Brian St. Pierre (03-04), Todd Peterson (02), Matt George (98), Jon Staggers (70-72), Bill Lajousky (36), Sigurd Sandberg (35)

Jeff Reed (02-05), Kris Brown (99-01), Rohn Stark [95], Mark Royals (92-94), Andy Tomasic (42), Bill Dudley (42), Thomas Thompson (40), Maurice Bray (35)

Josh Miller (96-03), Dan Stryzinski (90-91), Andy Tomasic (42), Frank Bykowski (40), Mel Pittman (35)

David Trout (87r), Craig Colquitt (78-81, 83-84), Terry Hanratty (69-76), John Binotto (42), Henry Bruder (40), George Rado (36), Gene Augustferner (35)

6 Bubby Brister (86-92), Jim Elliott (67), Chester Johnson (40), _ Cosgrove (35)

Ben Roethlisberger (04-05), Pete Gonzalez [98-99], Reggie Collier [87r], Jack Kemp (57), John Lyle (56), James Finks (51-52, 54-55), Leroy Zimmerman (43), Reggie Coldagelli (40), Reznichak (35)

Tommy Maddox (01-05), Everett Fisher (40), Joseph Yurcic (40),_ DeLuca (35)

Norm Johnson (95-98), Matt Bahr [79-80], Dick Brown (69), John Foruna (67-68), George Kiick (40), Bush (35) Rordell Stewart (95-02), John Bruno (87r), Scott Campbell (84-86), Roy Gerela (71-78), Kent Nix (67-69), Ron Smith (66), Rudy Bukich (60-61), Dan Nolan (59), Earl Morrall (57-58), Alex Sherman (43), Russell Cotton (42), Boyd Brumbaugh (40), Byron (Whizzer) White (38), Dom Cara (37), Wayne Sandefur (36), Stan Dlejniczak (35), Mary Ellstrom (35)

Ouincy Morgan (05), Kent Graham (00), Mike Ouinn (97), Rick Strom (89-93), Jeff Quinn (82), Gene Mingo (69), Rich Badar (67), Ron Meyer (65), Howard Hartley (49-51), Norm Mosley (48), Curtis Sandig (42), John Schmidt (40), John Yurchey (40), Mike Basrak (37), Maurice Bray (36), Valenti (35), Van Horn (35)

12 Terry Bradshaw [70-83], Terry Nofsinger (63-64), Jack Scarbath (56-57), Vic Eaton (55), Stan Zajdel [51], Nick Skorich (48), Dick Riffle (42), Morgan Tiller (42), William Patterson [40], Bill Davidson (37), Henry Weisenbaugh (35), Alex Rado (35)

13 Bill Mackrides (54), Lee Mulleneaux (36), _Redding (35), _ Harbes (35)

Tom Rouen (02), Shane Edge (96), Neil O'Donnell (90-95), Todd Blackledge (88-89), Alan Watson (70), Bill Shockley (68), Bill Nelsen (63-67), Vic Eaton (54), Ed Kissell (52-54), Lynn Chandnois (51), Joseph Maras (40), George Kase (36-37), George Nicksich (35), John Gildea (35)

15 Bobby Shaw (98), Steve Bono (87-88), Mike Kruczek (76-79), George Izo (65), Ed Brown (62-64), Ted Laux (43), Vernon Martin (42), John Blood McNally (37), Vic Vidoni (35), Warren Heller (35)



Charlie Batch (02-05), Jim Miller
[94-96], Mark Malone (80-87),
Neil Graff (76-77), Dock Mosley (69),
Ken Hebert (68), Tommy Wade (64-65),
John Green (60), Len Dawson (57-59),
Dave Andrzojewski (56), Gonzales Morales (47-48), Allan Donelli (42), Carroll
Raborn (36-37), Clarence Janecek (35),
Ben Ciccone (35)

Chris Gardocki (04-05), Tee Martin (00-01), Curtis Marsh (97), John Goodson (82), Joe Gilliam (72-75), Dick Shiner (68-69), Ted Marchibroda (55), Paul Held (54), Maurice Duncan (54), Gary Kerkorian (52), Joe Glamp (47-49), Joe Hogue (42), Armand Niccolai (35-37, 40), Bob Hall (35)

Mike Tornczak (93-99), Harry
Newsome (85-89), Cliff Stoudt
(77-83), Terry Nofsinger (61-62), Jack
Stephans (59), Jack Kemp (57-58), Ted
Marchibroda (55-57), Pat Brady (54),
Chuck Ortmann (52), Alex Lukachik (42),
Frank Sullivan (40), Max Fiske (37),
Loran Ribble (35), George Rado (35)

Andre Coleman (97), David Woodley (84-85), Maury Duncan (56), Pat Stark (56), George Somers (42), Max Fiske (37), Vic Vidoni (36), _Turner (35), _ Johnson (35)

Bryant McFadden (05), Dewayne Washington (98-03), Erric Pegram (95-96), Dwight Stone (87-94), Ernest French (82), Rocky Bleier (71-80), Paul Martha (64-69), Jack Stanton (61-62), Bill Butler (61), Jack Morris (60), Don Sutherin (59), Jack Call (59), Dick Christy (58-59), Eugene Cichowski (57-58), John Howle (56), Gene Rossi (56), Pat Stark (54), Howard Hartley (52), George Sirochman (42), Elmer Hackney (42), Rondour (35), Wilbur Sortet (34-37, 40)

Ricardo Colclough (04-05), Amos Zereoue (99-03), Bo Orlando (98), Donnell Woolford (97), Deon Figures (93-96), Richard Bell (90), Greg Lee (88), Eric Williams (83-86), Tony Dungy (77-78), Glenn Scolnick (73), Gene Mingo (70), Jim Shorter (69), Jim Bradshaw (64), Karl Karlivacz (61), Lou Levanti (51), Chuck Cherundolo (42,48), Lou Iomasetti (40), John Vaughan (35)

22 Duce Staley (04-05), Dee Brown (03), Hank Poteat (00-02), Terrance Joseph (98), John L. Williams (94-95), Larry Griffin (87-93), Rick Woods (82-85), Ernie Pough (76), Dick Conn (74), Bobby Layne (58-62), Richie McCabe (58), Fred Bruney (57), Lowell Lander (56), Jack Zachary (54), Harold Payne (52), Jerry Nuzum (48-49,51-52), Ralph Wenzel (42), John Klumb (40), Frank Ivy (40), Silvio Zaninelli (35-37)

Steelers All-Time Jersey Numbers

Tyrone Carter (04-05), Jason Simmons (98-01), Anthony Daigle (94-95), Sammy Walker (91-92), Tim Tyrrell (89), Spark Clark (87r), Chris Brown (83-85), Fred Bohannon (82), Mike Wagner (71-80), Bob Campbell (69), Jim "Cannonball" Butler (65-67), Bill "Red" Mack (61-63), Harold Payne (52), Joe Gasparella (51), Ed Paskey (51), Bill Pavlikowski (51), Armand Niccolai (42), John Berdelli (42), Rocco Pirro (40), John Gildea (36), Oliver (35)

24 Ike Taylor (03-05), Nakia Codie (00), Chris Oldham [95-99), Tim McKyer (94), Richard Shelton [91-93), Rodney Carter (88-89), Rich Erenberg (84-86), J.T. Thomas (73-81), Kenny Graham (70), Jon Henderson (88-69), Jim Bradshaw (64-65), John Sample (61-62), Bob Luna (59), Clive Bullion (59), Billy Wells (57-58), Dick Hughes (57), Henry Ford (56-57), Richie McCabe (55, 58), Russ Craft [54), Claude Hipps (52), Ed Brett (37), John Turley (36), Souffley (35)

25 B.J. Tucker (03), Fred McAfee (95-98), Gary Jones (90-91, 93-94), David Arnold (89), Anthony Tuggle (85-87), Greg Best (83), Marvin Cobb (80), Ray Oldham (78), Ron Shanklin (70-74), Don Shy (67-69), Jerry Simmons (63, 66), Kraig Lofquist (65), Roy Curry (63), David Ames (60), Ray Mathews (52, 54-59), Heck Hensley (51), Jack Butler (50), John Naiota [42], Coley McDonough (40), Vince Sites (36-37), Bill Snyder (35), Ben Smith (34)



26 Deshea Townsend (98-05), Rod Woodson (87-96), John Swain (85-86), Scoop Gillespie (84), Preston Pearson (70-74), John Sodaski (69), Rocky Bleier (68), Brady Keys (61-67), Joe Scudero (60), Ron Hall (59-60), Gary Glick (57-59), Lou Baldacci (56), Dewey McConnell (54-55), Art DeCarlo (54), Bill Robinson (52), Bill Holcomb (37), Ed Skoronski (36), Joe Wiehl (35), John Dehler (34)

Willie Williams (04-05), Brent Alexander (00-03), Travis Davis (99), Willie Williams (93-96), Thomas Everett (88-91), Greg Hawthorne (79-83), Glen Edwards (71-77), Clarence Oliver (69-70), Bill Mack (65), Dick Haley (61-64), Dean Derby (57-61), Ted Wegert (57), Gary Glick (56), Lou Baldacci (56), Tad Weed (55), Jim Brandt (52-54), Fran Rogel (51), George Papach (48-49,51), John Butler (43), Dick Riffle (42), Clarence Thompson (37), Ed McDonald (36), Charles Casper (35), George Kavel (34)

28 Chris Hope (02-05), Ainsley Battles (00), John Jenkins (98), Alvoid Mays (95), Lupe Sanchez (86-88), Robert Williams (84), Alvin Maxson (77-78), Ocie Austin (70-71), Clendon Thomas (62-68), Henry Clement (61-62), Rex Johnston (60), Don Nikles (60), Don Bishop (59), Jim Smith (59), George Volkert (58), Dick Hughes (57), Lou Cimarolli (56), Leon Campbell (55), Ed Kissell (55), Al Brosky (54), Pat Brady (52), Tony Momsen (51), John Gruble (51), Bob Davis (48-49), Theo Doyle (40-42), Sigurd Sandberg (36-37), Chase (35)

29 Chidi Iwuoma (02-05), Lance Brown (98-99), Randy Fuller (95-97), Barry Foster (90-94), Cornell Gowdy (87-88), Ron Johnson (77-84), Brent Sexton (77), John Dockery (72-73), Fred Barry (70), Bob Hohn (65-69), Joe Smaltz (60-63), Walt Williamson (59), Lowell Lander (56), Joe Lamas (42), Don Campbell (40), Stu Smith (37), Ben Smith (35)

Chad Scott (97-04), Victor Jones [93], Frank Pollard [83-88], Larry Anderson [78-81], Terry Cole [70], Bill Asbury [66-69], Bob Harrison [64], Tom Tracy [58-63], Ed Sears [58], Stan Zajdel [52], Truett Smith [51], Vince Ragunas [49], Bill Garnaas [48], George Gonda [42], Don Looney [42], Stan Pavkov (40], Joe Cardwell [37], John Karcis [36], Norm Greeney [35]

Mike Logan (01-05), Donnie Shell (74-87), Al Young (72), Carl Crennel (70), Ed Holler (64), C.R. Roberts (59), Larry Krutko (58), Bill Hewitt (43), Bob Masters (43), Tony Bova (42) Franco Harris (72-83), Hubie Bryant (70), Ken Liberto (69), Byron McCabe (68), Joe Womack (62-63), Willie Simpson (61), Ted Wianowski (56), Charles Gauer (43), Tom Brown (42), Ben Vaznelis (42), Henry Marker (34)

Russell Stuvaints (03-05), R.J. Bowers (01), Richard Huntley (98-00), Byron "Barn" Morris (94-95), Merril Hoge (87-93), Harvey Clayton (83-86), Anthony Anderson (79), John Fuqua (70-76), Walt Mitchell (69), Theron Sapp (63-65), Dick Young (58), Fran Rogel (54-57), Jerry Shipkey (51-52), George Murphy (51), Charles Seabright (48-49), Stephen Sader (43), Allan Donelli (42), Walter Lamas (42), Walter Strosser (42), George Piatukis (40), John Gildea (37), Joe Malkovich (35), Silvio Zaninelli (34)

34 Verron Haynes (02-05), Tim Lester (95-98), Leroy Thompson (91-93), Walter Abercrombie (82-87), Andy Russell (66-76), Bob Soleau (64), Bob Simms (62), Charles Scales (60-61), Leo Elter (58-59), Lem Harkey (55), Paul Cameron (54), Fran Rogel (52), Hubbard Law (42), Warren Heller (34)



Dan Kreider (00-05), Carlos King [98], Fred McAfee [94], Delton Hall (87-91), Ray Williams (87t), Jack Deloplaine (76-79), Steve Davis (72-74), Booth Lusteg [68), Tom Watkins (68), John Henry Johnson [60-65], Rudy Hayes (59), Paul Younger [58), Dick Young [57], Charles Shepard [56], Sam Pino [56], Tom Calvin (52, 54-55), Joe Geri (49-51), Bill Dudley (42), John Schiehl (42), Walt Kiesling [37], Ed Karp [36], John Blood McNally [34]

ST

Steelers All-Time Jersey Numbers

36 Jerome Bettis (96-05), Fred Foggie (94), David Hughes (86), Todd Spencer (84-85), Guy Ruff (82), Wentford Gaines (77), Dave Brown (75), Jim Brumfield (71), Don McCall (69), Charlie Blvins (67), Clarence Peaks (64-65), Andy Russell (64), Wilbert Scott (61), Rudy Hayes (60, 62), Marion Motley (55), John Woudenberg (40, 42), Ed Karp (36-37, 40), Basilio Marchi (34)



37 Ainsley Battles (D4), Carnell Lake (89-98), Kelvin Middleton (87r), Donnie Elder (86), Frank Wilson (82), Laverne Smith (77), Bill Cahill (73), Charles Beatty (69-70, 72), Bob Morgan (67), Bob Smith (66), Ken Kirk (62), Mike Henry (60-61), Bo Dickinson (59), Dale Atkinson (57-58), Marion Motley (55), Burrell Shields (54), Jack Wagner (54), Jack Spinks (52), Joe Hollingsworth (51), Henry Minarik (51), Bill McPeak (49), Ernest Steele (43), Clure Mosher (42), Mose Kelsch (34).

36 Jon Witman (96-01), Tim Worley (89-91, 93), Rock Richmond (87r), Elton Veals (84), Sidney Thornton (77-81), Ed Bradley (72-75), Earl Gros (67-69), Mike Lind (65-66), Frank Pastin [42), _Love (34)

39 Willie Parker (04-05), Erik Totten (02), Darren Perry (92-98), Rick Moser (79-82), Sidney Thornton (78), Bobby Walden (68-77), Larry Krutko (58-61), Allan Cann (58), Sid Watson (55-57), Leo Elter (54), Ed Modzelewski (52), David Bernard (42), George Dobash (42), John Perko (37, 40), Max Fiske (36), Armand Niccolai (34) 40 Myron Bell (94-97, 01), Stan Smagala (92), Richard Shelton (90), Eric Wilkerson (89), Dan Reeder (86-87), Anthony Corley (84), Randy Reutershan (78), Preston Carpenter (60-63), Russ Craft (54), George Hughes (51), Mike Rodak (42), Carl Nery (40), Hayden Mayhew (37), Rudy Tesser (34-35)

Lee Flowers (95-02), Solomon Wilcots (92), Kevin Smith (91). Chris Sheffield (86-87), Sam Washington (82-85), Torn Moriarty (80), Nat Terry (78), Dennis Meyer (72-73), Larry Elkins (69), Bernie Wyatt (62), Earl Girard (57-58), Fred Bruney (56), Lowell Perry (56), Dick Doyle (55), Johnny Lattner (54), Tony Boya (42)

Myron Bell (00), Randy Cuthbert (93), Warren Williams (88-92), Dave Edwards (85-87), Anthony Washington (81-82), Dick Hoak (61-70), Lowe Wren (60), Dick Alban (56-59), Jim Hill (55), Jack Collins (52), Pat Brady (52), Joe Hollingsworth (49-51), Harry Sweesy (51), Ray Evans (48), Walter Kichefski (42), Samuel Boyd (40)

Troy Polamalu (03-05), George Jones (97), Steve Avery (94-95), Shawn Vincent (91), Ray Wallace (89), Earnest Jackson (87-88), Tim Harris (83), Frank Lewis (71-77), Erwin Williams (69), Glen Glass (63), Overton Curtis (61), Tom Barnett (59-60), Fay Mitchell (58), William Bowman (57), Jim Hill (55), Jack Hinkle (43)

44 Terry Richardson (96), D.J.
Johnson (89-93), Rodney
Carter (87), Henry Odom (83), Frank
Pollard (80-82), Mike Collier (75-76),
Lee Calland (69-72), Bob Wade (68),
Bill Daniels (61-66), Bert Rechichar
(60), Art Davis (58), Earl Girard (57), Vic
Pollock (52), Ray Mathews (51), Dick
Hensley (51), Tony Compagno (48),
John Sanderson (42), Stu Smith (40),
Carl Littlefield (41), Bill Breedon (37),
Forrest Douds (34-35)

45 Chris Fuamatu-Ma'afala (98-02). Chuck Sanders (86-87), Russell Davis (80-83), Jim Allen (74-77), John Nice (69), Dick Compton (67-68), Ralph Felton (58), Brad Myers (57), Art Davis (56), Paul Cameron (54), Bob Cifers (47-48), Walter Kichefski (40, 42), Norm Greeney (34) 46 Arnold Harrison (05), Dante Brown (03), Troy Sadowski (97-98), Reggie Harrison (74-77), Warren Bankston (69-73), Chet Anderson (67), Frank Lambert (65-66), Phil King (64), Bob Ferguson (62-63), Bob Coronado (61), Fred Williamson (60-61), Charley Jolar (59), Billy Reynolds (58), Bill Walsh (49-51), Ed Ryan (48), Arthur Albrecht (42)

47 Scott Shields (99-00), Bruce Jones (87r), Cameron Riley (87), Steve Morse (85), Mel Blount (70-83), Marv Woodson (64-69), Jackie Simpson (61-62), Dick Moegle (60), Izzy Weinstock (37), Ed Matesic (36)

48 Matt Cushing (00-04), A.J. Ofodile (95), David Little (81), John Rowser (70-73), Gary Ballman (62), Leroy Reed (58), Lionel Reed (56), Joe Gasparella (48,51), Eberle Schultz (42), Jesse Quatse (34)

49 Barron Miles (95), Dwayne
Woodruff (79-90), Ralph
Anderson (71-72), John Sodaski (70),
Lou Harris (68-69), Amos Bullock (66),
Bob Sherman (64-65), Ronnie Hall (59),
William Bowrnan (57), Lynn Chandnois
(52,54-56), Charles Ortman (51), Jerry
Shipkey (48-49), Bob Thurban (43)



Larry Foote (02-05), Earl Holmes (96-01), Reggie Barnes (93), David Little (80-92), Darryl Knox (87r), Tom Graves (79), Jim Clack (69-77), Bill Saul (64, 66-68), John Reger (55-63), Stan Sheriff (54), Melvin Fulwyler (54), George Tarasovic (52), All Wukits (43), Harold Hinte (42), Nick Studen (42), John Noppenburg (40)

James Farrior (02-05), Mike Jones (01), Carlos Emmons (96-99), Ed Robinson (94), Chuck Lanza (88-89), Paul Oswald (87), John Lott (87r), Dan Turk (85-86), Loren Toews (73-83), Bob Maples (71), Jim Powell (66), Ken Henson (65), Buzz Nutter (61-64)

Steelers All-Time Jersey Numbers

Mike Webster (74-89), Jim O'Shea (71), Sid Williamson (69), Mike Connelly (63), Gene Breen (65), Jack Klotz (59), George Tarasovic (57-58), Charles Lattimer (54), Ray Graves (43)

Clark Haggans (00-05), Steven Conley (96-98), Bryan Hinkle (81-93), Dennis Winston (77-81), Greg Blankenship (76), Ray Pinney (76), Herry Davis (70-73), John Campbell (65-69), Ken Kirk (62), George Tarasovic (56), Theo Grabinski (40), Byron Haines (37)

Fian Wallace (05), Mike Schneck [99-04), Donta Jones (95-98), Hardy Nickerson (87-92), Fred Small (85), Craig Bingham (82-84, 87r), Zack Valentine (79-81), Dave LaCrosse (77), Mary Kellum (74-76), Doug Fisher (69-70), Max Messner (64-65), Val Jansante (46-51)

Joey Porter (99-05), Jerry
Olsavsky (90-97), Darin Jordan
(88), Ken Woodard (87), Dennis Winston (85-86), Rick Donnalley (82-83),
Jon Kolb (69-81), Pat Killorin (66), Dan
James (60), Buck Grover (59), John
Cenci (56), Lou Tepe (55), Tony Momsen (51), Charles Mehelich (46-51), Milt
Simington (42)

Chukky Okobi (01-05), Mike Vrabel (98-00), Patrick Scott (95-96), Rico Mack (93-94), Rob McGovern (91), Tyronne Stowe (87), Robin Cole (77-87), Ray Mansfield (68-76), Bob Rowley (63), George Tarasovic (56), Marvin Matuszak (S5), Fred Broussard (55), Bill Walsh (51-52, 54), Bob Balog (49-50,51)

Clint Kriewaldt (03-05), John Fiala (98-02), Eric Ravotti (94-96), Jerrol Williams (90-92), Mike Merriweather (82-87), Sam Davis (67-79), Art Hunter (65), Ed Beatty (57-61), Jim Taylor (56-57), Dick Flanagan (54-55), Frank Sinkovitz (47-52)

Jack Lambert (74-84), Chuck Allen (70-71), Ed Pine (65), Gail Clark (63), Roger Pillath (60)

59 Todd Seabaugh (84), Jack Ham (71-82), Ray May (67-69), Lou Levanti (51-52), Paul O'Brien (51) Greg Warren (05), Oliver Ross (00), Anthony Brown (99), Mark Rodenhauser (98), Kendall Gammon (92-95), Brian Blankenship (87-91), Randy Rasmussen (86), Ben McGee (64-72), Rudy Hayes (61), Don Rohrer (60), Dale Dodrill (51-52, 54-59), Paul Salata (51), Leo Nobile (48-49), Ed Michaels (43)

61 Jeff Smith (02), Tom Myslinski (00), Greg Black (95), Tim Simpson (94), Dean Caliguire (91), Charlie Dickey (871), Blake Wingle (83-85), Tyrone McGriff (80-82), Brian Stenger (69-73), Jerry Mazzanti (67), Eli Strand (66), Fran Mallick (65), Riley Gunnels (65), Ed Meyer (60), Ted Karras (58-59), Marv McFadden (56), Marv Matuszak (55), Lou Tepe (54-55), Dick Miller (52), Gordon Paschka (43)

Roger Duffy (98-01), Tom Myslinski (96-97), Todd Kalis (94), Tunch Ilkin (80-92), Jim Wolf (74-75), Ralph Welzel (66-71), Mike Sandusky (57-65), Art Michalik (55-57), Pete Ladygo (54), Dick Tomlinson (51-52), Steve Suhey (48-49)



Dermontti Dawson (88-00),
Robert Washington (87r), Pete
Rostosky (84-86), Thom Dornbrook
[79], Ernie Holmes (72-77), Rod
Breedlove (65-67), Art Anderson (63),
Pete Perrault (62), Jim Palmer (61),
John Perkins (59), Bob Dougherty (58),
George Tarasovic (56), Hal Hunter (56),
Al Maier (55), Bill Pearman (54), Darrell
Hogan (49,51-52), Dick Mace (51)

Jeff Hartings (01-05), Kenny Davidson (90-93), Jerry Reese (88), Alan Huff (87r), Edmund Nelson (82-87), Steve Furness (72-80), Chuck Hinton (64-71), John Kapele (60-62), Bill Krisher (58-59), Bill Michael (57), Marv Matuszak (56-57), Don Penza (56), Don Earley (56), Joe Tyrell (55), Rudy Andabaker (52-54), Bryant Meeks (47-48), Clark Goff (40), John Karcis (37)

65 Rich Tylski (00-01), Alan Faneca (98-99), John Jackson (88-97), Jim Boyle (87), Ray Pinney (85-87), Tom Beasley (78-83), Lloyd Voss (66-71), Bob Nichols (65), Tom Bettis (62), John Nisby (57-61), Bob O'Neil (57), Ralph Jecha (56), Wayne Edmonds (56), George Hughes (51-52, 54-55), Louis Allen (51), John Mastrangelo (48)

Alan Faneca (00-05), Jim Sweeney (96-99), Tom Newberry (95), Siulagi Palelei (94), Donald Evans (90-93), MarkBehning (86), Ted Petersen (?7-83), Bruce van Dyke (67-73), Myron Pottios (61-63, 65), Dick Campbell (58-60), Aubrey Rozelle [57), Gerald Leahy (57), George Kennard (57), Marv Matuszak (56), John Schweder (54-55), Pete Ladygo (52), Don Samuel (49,51)

Kimo von Oelhoffen (00-05), Shar Pourdanesh (99), Jamain Stephens (96-98), Duval Love (92-94), Mike Hinnant (89), Gary Dunn (76, 78-87), Craig Hanneman (72-73), Clarence Washington (69-70), Dick Capp (68), Bob Schmitz (61-64, 66), Earl Butler (60), Claude Billingsley (59), John Nisby (57), Ralph Freeman (57), Jerry Jacobs (56), Nick Feher (55), George Oneskey (55), Truett Smith (52), Enio Conti (43)

Chris Kemoeatu (05), Keydrick Vincent (01-04), Shar Pourdanesh (00), Brenden Stai (95-99), Lonnie Palelei (93), Mike Withycombe (91), Lorenzo Freeman (87-90), Jeff Lucas (87), L.C. Greenwood (69-81), Mike Magac (65-66), Ron Stehower (60-64), Mike Henry (59), Bob Dougherty (58), Ed Beatty (57), Frank Palmisano (54), John Schweder (51-52), Alex Aurilio (51), Floyd Simpson (51)

Steelers All-Time Jersey Numbers

49 Ariel Solomon (91-95), Ben Thomas (88), David Opfar (87), Gabe Rivera (83), Fred Anderson (78), Jerry Hillebrand (68-70), Buck Grover (60), Bob Stark (59), Mike Jannucci (56)



70 Ernie Stautner (51-63), Darwin Horn [51]

71 Todd Fordham [03], Larry Tharpe (00), Orpheus Roye [96-99], Dan Fike [93],Tom Ricketts [89-91], Ted Petersen (87r), Emil Boures (83-84), Gordon Gravelle (72-76), Dick Arndt (61), Charles Bradshaw (61-66), Ken Longenecker (61), Joe Lewis (58-60), John Coyne [56), Frank Kilroy (43)

72 Barrett Brooks (03-05), Wayne Gandy (99-02), Bernard Dafney (96), Leon Searcy (92-95), Buddy Aydelette (87), Ray Snell (84-85), Gerry Mullins (71-79), Joe Greene (69), Fran O'Brien (66-68), Ray Lemek (62-65), Dick Klein (61), Byron Beams (59-60), John Simerson (59), Darrell Dess (58), Bill Schmitt (58), Willie Lee (57), Sid Fournet (57), Bob Gaona (54-57), Earl Murray (52), Alex Smail (52), Paul Lea (51), Dale Dodrill (51), Red Moore (47-49), Ted Doyle (43)

73 Kendall Simmons (02-05), Chris Combs (00-01), Justin Strzelczyk (90-99), Craig Wolfley (80-89), Rick Druschel (74-75), Rick Sharp (70-71), Emie Ruple (68-69), Ray Mansfield (63-67), Frank Atkinson (63), John Baker (62), George Balthazar (61), Will Renfro (60), Ray Fisher (59), Fran Holohan (56), Carl Holben (54), Joseph Fagan (54), Frank Letteri (52), Louis Allen (51-52), Darrell Hogan (51), Bill Cregar (48)



Jim Jones (04), Chris Sullivan (00), Nolan Harrison (97-99), Terry Long (84-91), Mark Kirchner (83), Ray Pinney (76-82), Dave Reavis (74-75), Tom Keating (73), John Brown (67-71), Riley Gunnels (65-66), Urban Henry (64), Lou Cordileone (62-63), John Kenerson (62), George Strugar (62), George Denko (61), Frank Varrichione (55-60), John Lapsley (54), Pete Ladygo (52)

75 Joe Greene (69-82), Ken Kortas (65-69), Joe Krupa (56-64), Nick Bolkovac (54), Dick Fugler (52), Jack Gearding (52), George Hays (51), John Schweder (51), Jack Wiley (48-49)

76 Chris Hoke (01-05), Kevin Henry (93-00), Rollin Putzier (88), Jerry Quick (87), Glen Howe (85), John Banaszak (75-81), Glen Ray Hines (73), Burt Askson (71), Mike Haggerty (67, 69-70), Gene Lipscomb (61-62), Ken Longenecker (60), George Belotti (59), Bill McClung (55-58), Pete Ladygo (54-55), Don Tasotti (54), Doug Conaway (52), Tom Brown (42)

Marvel Smith (00-05), Kris Farris (99), Will Wolford (96-98), Carlton Haselrig (90-93), Jim Boyle (87-88), Mark Smith (87r), Steve August (84), Steve Courson (78-83), Charlie Davis (74-75), Mel Holmes (71-73), Mike Taylor (68-69), Dan Jarnes (61-66), Billy Ray Smith (58-60), Tom O'Brien (58), Gus Cifelli (54), Tom Palmer (54-55), John Schweder (52), Walter Szot (52), Ray Mathews (51), Bob Gage (49-50), Paul Davis (48)

Max Starks (04-05), Mathias Nkwenti (01-03), Chris Conrad (98-99), Taase Faumui (94-95), Garry Howe (92), Tim Johnson (87-89), Mark Catano (84-85), Dwight White (71-80), Frank Parker (68-69), John Baker (63-67), Dick Loncar (60), Dave Liddick (57), John Muldowney (56), Lou Ferry (52, 54-55), George Nicksich (52), Carl Samuelson (51), Nick DeRosa (51)

7 Trai Essex (05), Oliver Ross (01-04), Paul Wiggins [97], James Parrish (95), John Rienstra (86-90), Larry Brown (77-84), Larry Gagner (66-69), Lou Michaels (61-63), John Scott (60), Riley Gunnels (59), John Simerson (58), Tom Gulan (57), Dick Murley (56), Jim Emmons (56), Dick Modzelewski (55), Ernic Cheatham (54), Walter Barnes (52), Frank Wydo (47-51), Vic Sears (43) Cedrick Wilson (05), Plaxico Burress (00-04), Matt Cushing (99), Jahine Arnold (96-98), Johnnie Barnes (95), Charles Davenport (92-94), Mark Stock (89), Theo Young (87), Russell Hairston (87), Warren Seitz (86), Frank Pokorny (85), Wayne Capers (83-84), Joe Fowlkes (60), Jack Butler (51-59), George Haus (51)

Sean Morey (04-05), Freddie Milons (03), Marco Battaglia (02), Dan O'Leary (02), Troy Edwards (99-01), Charles Johnson (94-98), Jeff Graham (91-93), Mike Hinnant (88), Lyneal Alston (87), Darrell Nelson (84-85), Paul Skansi (83), Elbie Nickel (48-49,51-57)



82 Antwaan Randle EI (02-05),
Bobby Shaw (99-01), Henry Bailey (98), Yancey Thigpen (92-9?), Derek
Hill (89-90), John Stallworth (74-87),
Dave Williams (73), Dennis Hughes (7071), John Hilton (65-69), Chuck Logan
(64), Tom Miner (58), Bob Gunderman
(52), Don Fritz (56), Ed Meadows (55),
Pat Brady (55), Joe Zornbek (44), Ernie
Cheatham (54), Bill Pearman (54),
George Hays (52), Henry Minarik (51),
Bill Long (49-50)

Steelers All-Time Jersey Numbers



B4 Jerame Tuman (99-05), Harold Bishop (98), Kirk Botkin (96-97), Tracey Greene (95), Walter Rasby (94), Tim Jorden (92-93), Mike Mularkey (89-91), Jeff Markland (88), Danzell Lee (87), Chris Kolodziejski (84), Randy Grossman (74-80), Chuck Dicus (73), Tony Jeter (66-68), Lee Folkins (65), Buddy Dial (60-63), Gern Nagler (59), R.K. Brown (59), Bill McPeak (51-52, 54-57), Larry Cabrelli (43)

Nate Washington (05), Jay Riemersma (03-04), John Allred (02), Cory Geason (00-01), Mitch Lyons (97-99), Jonathan Hayes (94-96). Craig Keith (93), Russ Campbell (92), Terry O'Shea (89-90), Troy Johnson (88), Calvin Sweeney (80-87), Ernie Pough (76-77), Dave Davis (73), Bob Adams (69-71), Jerry Marion (67), Gary Ballman (63-66), Bob Schnelker (62), Clayton Tave (60), Don Bishop (58-59), Bill Michael (57), Joe O'Malley (55-56), Joe Zombek (54-55), Dick Hensley (52), Val Jansante (51), Fred Smith (51), Tony Boya (43)

Hines Ward [98-05], John Farquhar [96], Damon Mays [95], Eric Green [90-94], Preston Gothard [85-88], Ralph Britt [87r], Gregg Garrity [83-84], Jim Smith [77-82], Reggie Garrett [74-75], Glenn Scolnick [73], J.R. Wilburn (66-70], John Burnett [61], Jimmie Orr [88-60], Len Burnett [61], Jimmie Orr [88-60], Jon Evans [58], Perry Richards [57], Bob O'Neil [56-57], Ed Meadows [55], Pat O'Donohue [55], Don Fritz [54], Tom Jelley [51-52], Charles Mehelich [51], Carl Samuelson [49,51]

87 Walter Rasby (04), Mark Bruener (95-03), Craig Keith (94), Adrian Cooper (91-93), Weegie Thompson (84-89), John Rodgers (82-83), Johnny Dirden (81), Jim Mandich (78), Larry Brown (71-76), Roy Jefferson (65-69), Don Larose (64), Glen Glass (62), Harlon Hill (62), John Simko (61), Jack McClairen (55-60), Leo Davis (54)

Matt Kranchick [04], Terance
Mathis [02], Tim Baker [01],
Courtney Hawkins [97-00], Andre
Hastings [93-96], Mark Didio [92], Chris
Calloway [90-91], Jason Johnson [89],
Joey Clinkscales [87-88], Jessie Britt
[86], John Rodgers [84], Craig Dunaway
[83], Lynn Swann [74-82], Dave
Smith [70-72], Dick Kotite [68], Steve
Smith [66], John Powers [61-65], Bob
Schnelker [61], Steve Meilinger [61],
Gary Chestang [61], Pete Brewster [5960], Tom Miner [58-59], Hal Smith [58],
John Stock [56], George Sulfima [52,
54, 56], George Nicksich [51]

Ree Mays (02-05), Will Blackwell [97-01], Ernie Mills (91-96), Charles Lockett (87-88), Bennie Cunningham (76-85), John McMakin (72-74), Marsh Cropper (67-69), Jim Kelly (64), Bobby Joe Green (60-61), Dick Lasse (58-59), Perry Richards (57), Jack O'Brien (54-57), Pat Smithwick (52), Ernie Stautner [51), Pete Barbolak (49), Tom Miller (43)

Travis Kirschke (04-05), Erik Flowers (03), Justin Kurpeikis (01-02), Donnel Thompson (00), Reggie Lowe (99), Bill Johnson (95-96), Jeff Zgonina (93-94), Huey Richardson (91-92), Tyronne Stowe (87-90), Steve Apke (87), Bob Kohrs (81-85), George Webster (72-73), Dick Lasse (58), Leon Jamison (58), John Howle (56)

9 Aaron Smith (99-05), Israel Raybon (96), Kevin Greene (93-95), Craig Veasey (91), Jerrol Williams (89), Gregg Carr (85-88), Dan McBride (56)



92 James Harrison (04-05), Jason Gildon (94-03), Elnardo Webster (92), Jerry Olsavsky (89), Michael Minter (87r), Keith Gary (83-88), Larry Aldrich (58), Dom Penza (56)

93 James Harrison (02), Joel Steed (92-99), Keith Willis (81-87, 89-91), John Stock (56)

94 Andre Frazier (05), Rodney Bailey (01-03), Jeremy Staat (98-00), Chad Brown (93-96), Jeff Brady (91), Albert Williams (87r), Terry Echols (84), Dick Murley (56)



95 Alonzo Jackson (03-04), Mike Jones (02), Greg Lloyd (88-97), John Goodman (81-85), Jackie Cline (87), Xavier Warren (87)

96 Shaun Nua (05), Kendrick Clancy (00-04), Mike Vrabel (97), Brentson Buckner (94-96), Ricky Sutton (93), Jackie Cline (87), Anthony Henton (86, 88)

96 Kendrell Bell [01-04], Chad Kelsay [99], Rod Manuel (97-98), Ray Seals (94-96), Aaron Jones (88-92), Joe Williams (87)

98 Casey Hampton (01-05), Ernie Brown (99), Oliver Gibson (95-98), Gerald Williams (86-94)

99 Brett Keisel (02-05), Levon Kirkland (92-00), A.J. Jenkins (89-90), Darryl Sims (85-86), Avon Rileu (87), Michael Minter (87) 2006

PITTSBURGH Steelers

73 Years with the Steelers

		****		7.7
_	5 Bill Cow	her (Hea	d Coad	:h)
V- 11, L	- 5	Steelers	Opp.	
9/11	Tennessee	34	7	[W]
9/18	at Houston	27	7	[W]
9/25	New England	20	23	[L]
10/2	Idle			
	at San Diego		55	
10/15	Jacksonville	17	23	[L]
10/23	at Cincinnati	27	13	[W}
	Baltimore	20	19	[W]
	at Green Bay	50	10	[W]
	Cleveland	34	21	[W]
	at Baltimore	13	16	[L]
11/28	at Indianapolis		26	[L]
12/4		31	38	
	Chicago	21	9	[W]
	at Minnesota	18	3	[W]
	at Cleveland	41	0	[W]
	Detroit	35	21	[W]
H 5-3,		389	258	
	yoff Game (W			
1/8	at Cincinnati	31	17	[W]
	ayoff Game (D		100	
	at Indianapolis		18	[W]
	ampionship G			0.54
1/22	at Denver	34	17	[W]
	Bowl XL (Detro			
2/5	Seattle	21	10	[W]
200	4 Bill Cow	her (Hea	id Coa	ch)
V- 15, I		Steelers	Орр	
9/12	Oakland	24	21	[W]
9/19	at Baltimore	13	30	[L]
9/26	at Miami	13	3	[W]
10/3	Cincinnati	28	17	[w]
10/10	Cleveland	34	23	[W]
	at Dallas	24	20	[W]
10/24	Idle			
10/31	New England	34	20	[W]
	Philadelphia	27	3	[W]
11/14	at Cleveland	24	10	[w]
11/21	at Cincinnati	19	14	[W]
11/28	Washington	16	7	[W]
12/5	at Jacksonville	17	16	[W]
12/12	N.Y. Jets	17	6	[W]
	at N.Y. Giants	33	30	[W]
	Baltimore	50	7	[W]
	at Buffalo	29	24	[W]
H 8-0,		372	251	
	ayoff Game (D			
1/15	N.Y. Jets (OT)	20	17	[W]
	ampionship G		-51	100
	New England	27	41	[L]

2/20	baitimore	CU		[VV]
1/2	at Buffalo	29	24	[W]
H 8-0,	A 7-1)	372	251	
FC Pla	yoff Game (D	livisional	3	
1/15	N.Y. Jets [OT]	20	17	[W]
FC Ch	ampionship G	iame		
1/23	New England	27	41	[L]
200	2 pure	A. a. in	100	
200	3 Bill Cow	mer (Hea	iu coa	city
	10 BIII COV			
- 6, L-		Steelers		
- 6, L- 9/7	10	Steelers 34	Орр	[W]
9/7 9/14	10 Baltimore	Steelers 34 20	Opp 15	[W]
9/7 9/14 9/21	10 Baltimore at Kansas City	Steelers 34 20 17	0pp 15 41	[W] [L] [W]
9/7 9/14 9/21 9/28	10 Baltimore at Kansas City at Cincinnati	Steelers 34 20 17 13	Opp 15 41 10 30	[W] [L] [W]
9/7 9/14 9/21 9/28 10/5	10 Baltimore at Kansas City at Cincinnati Tennessee	34 20 17 13	Opp 15 41 10 30	[W] [L] [W] [L]

212.2	2.2.2.2.2.			
10/26	St. Louis***	21	33	[L]
11/2	at Seattle	16	23	[L]
11/9	Arizona	28	15	[W]
11/17	at San Francisco	14	30	[L]
11/23	at Cleveland	13	6	[W]
11/30	Cincinnati	20	24	[L]
12/7	Oakland	27	7	[W]
12/14	at New York Jets	0	6	[L]
12/21	San Diego	40	24	[W]
12/28	at Baltimore [OT]	10	13	[L]
H 4-4,	A 2-6)	300	327	3.0
**1,00	Oth game in Steele	ers his	tory	
20	2 pill Conte			

12/21	San Diego	40	24	[W]
12/28	at Baltimore [OT]	10	13	[L]
(H 4-4,	A 2-6)	300	327	
***1,00	Oth game in Steel	ers his	tory	
20	02 Bill Cowhe	r (Hea	d Coa	ch)
W- 10, I	L- 5, T- 1 Ste	elers	Орр	
9/9	at New England	14	30	[L]
9/15	Dakland	17	30	[L]
9/22	Idle			
9/29	Cleveland [OT]**	16	13	[W]
10/6	at New Orleans	29	32	[L]
10/13	at Cincinnati	34	7	[W]
10/21	Indianapolis	28	10	[W]
10/27	at Baltimore	31	18	[W]
11/3	at Cleveland	23	20	[W]
11/10	Atlanta (OT)	34	34	[1]
11/17	at Tennessee	23	31	[L]
11/24	Cincinnati	29	21	[W]
12/1	at Jacksonville	25	23	[W]
12/8	Houston	6	24	[L]
12/15	Carolina	30	14	[W]
12/23	at Tampa Bay	17	7	[W]
12/29	Baltimore	34	31	[W]

AFC Playoff Game (Wild Card)

1/5 Cleveland 36 33 [W]

AFC Playoff Game (Divisional)

1/11 at Tennessee [0T] 31 34 [L]

**Cowher's 100th win

2001 Bill Cowher (Head Coach)

390 345

(H 5-2-1, A 5-3)

W-13, L-3 Steelers Opp.

9/9 at Jacksonville 3 21 [L]

9/23 Idle

9/30 at Buffalo 20 3 [W]

10/7 Cincinnati 16 7 [W]

10/14 at Kansas City 20 17 [W]

10/21 at Tampa Bay 17 10 [W]

10/29 Tennessee 34 7 [W]

11/14 Baltimore 10 13 [L]

11/11 at Cleveland (0T) 15 12 [W]

11/18 Jacksonville 20 7 [W]

11/25 at Tennessee 34 24 12/2 Minnesota 21 16 12/9 N.Y. Jets 18 7 12/15 at Baltimore 26 21 12/23 Detroit 47 14 12/30 at Cincinnati (OT) 23 26 1/6 Cleveland+ 28 ? (H 7-1, A 6-2) 352 212 AFC Playoff Game (Divisional) 27 10 1/20 Baltimore AFC Championship Game

17 24 [L]

1/27 New England

+ Originally Scheduled 9/16

2000 Bill Cowher (Head Coach)
W-9, L-7 Steelers Opp.
9/2 Baltimore 0 16 [L]

9/10 Idle
9/17 at Cleveland 20 23 [
9/24 Tennessee 20 23 [
10/1 at Jacksonville 24 13 [
10/8 at New York Jets 20 3 [
10/15 Cincinnati 15 0 [
10/22 Cleveland 22 0 [
10/24 Tennessee 20 3 [
10/15 Tenessee 20 3 [
10/25 Tenes

10/22 Cleveland 22 0 [W]
10/29 at Baltimore 9 6 [W]
11/5 at Tennessee 7 9 [L]
11/12 Philadelphia [0T] 23 26 [L]
11/19 Jacksonville 24 34 [L]
11/26 at Cincinnati 48 28 [W]
12/3 Oakland 21 20 [W]

12/10 at New York Giants 10 30 [L] 12/16 Washington 24 3 [W] 12/24 at San Diego 34 21 [W] (H 4-4, A 5-3) 321 255

1999 Bill Cowher (Head Coach)
W- 6, L- 10 Steelers Opp.

9/12 at Cleveland 43 0 [W] 9/19 at Baltimore 23 20 [w] 9/26 Seattle 10 29 ILI 10/3 Jacksonville 3 17 21 24 10/10 at Buffalo [L] 10/17 at Cincinnati 17 3 [W] 13 10/25 Atlanta 9 10/31 Idle 11/7 at San Francisco 27 11/14 Cleveland 15 [L] 11/21 at Tennessee 10 16

 11/28 Cincinnati
 20
 27
 [I

 12/2 at Jacksonville
 6
 20
 [I

 12/12 Baltimore
 24
 31
 [I

 12/18 at Kansas City
 19
 35
 [I

 12/26 Carolina
 30
 20
 [V

 1/2 Tennessee
 27
 36
 [I

1998 Bill Cowher (Head Coach) W-7, L-9 Steelers Opp.

317 320

263 303

[H 2-6, A 4-4]

[H 5-3, A 2-6]

W- 7, L-	9	Steelers	Opp.	
9/6	at Baltimore	20	13	[W]
9/13	Chicago	17	12	[W]
9/20	at Miami	0	21	[L]
9/27	Seattle	13	10	[w]
10/4	Idle			
10/11	at Cincinnati	20	25	[L]
10/18	Baltimore	16	6	[W]
10/26	at Kansas City	20	13	[W]
11/1	Tennessee	31	41	[L]
11/9	Green Bay	27	20	[W]
11/15	at Tennessee	14	23	[L]
11/22	Jacksonville	30	15	[W]
11/26	at Detroit (DT)	16	19	[L]
12/6	New England	9	23	[L]
12/13	at Tampa Bay	3	16	[L]
12/20	Cincinnati	24	25	[L]
12/28	at Jacksonville	3	21	[L]

1



73 Years with the Steelers

10	97 Bill Cowl	hor (u-	10	-11
			_	
W- 11,	- /-	teelers		
1000	Dallas	7	37	[L]
9/7	Washington	14	13	[W]
	AFC Central idle		20	7.1
9/22	at Jacksonville		30	[L]
9/28	141019999	37	24	[w]
	at Baltimore	42	34	[W]
	Indianapolis	24	22	[W]
	at Cincinnati	26	10	[W]
10/26	Jacksonville (0	T) 23	17	[W]
11/3	at Kansas City	10	13	[L]
11/9	Baltimore	37	0	[W]
11/16	Cincinnati	20	3	[W]
11/23	at Philadelphia	20	23	[L]
11/30	at Arizona (OT)	26	20	[W]
12/7	Denver	35	24	[W]
12/13	at New England	[OT]24	21	[W]
	at Tennessee	6	16	[L]
	A 4-4)	372	307	
AFC PL	yoff Game (Di	visional)	
	New England	7	6	[W]
	ampionship Ga			
1/11	Denver	21	24	[L]
19	96 Bill Cowl	her (Hea	d Coa	ch)
W- 10, I	-6 S	teelers	Орр	1
9/1	at Jacksonville	9	24	[L]
9/8	Baltimore	31	17	[W]
9/16	Buffalo	24	6	[W]
9/22	AFC Central idle			
9/29	Houston	30	16	[W]
10/2	at Kangag City	17	2	DAT

9/1	at Jacksonville	9	24	[L]
9/8	Baltimore	31	17	[W]
9/16	Buffalo	24	6	[W]
9/22	AFC Central idle			
9/29	Houston	30	16	[W]
10/7	at Kansas City	17	7	[W]
10/13	Cincinnati	20	10	[W]
10/20	at Houston	13	23	[L]
10/27	at Atlanta	20	17	[W]
11/3	St. Louis	42	6	[W]

11/10	at Cincinnati	24	34	[L]
11/17	Jacksonville	28	3	[W]
11/25	at Miami	24	17	[W]
12/1	at Baltimore	17	31	[L]
12/8	San Diego	16	3	[W]
12/15	San Francisco	15	25	[L]
12/22	at Carolina	14	18	[L]
[H 7-1,	A 3-5)	344	257	
AFC PI	woff Game (Will	d Card	1	

art C 1 10	igon came (ALLIN PRIM
12/29	Indianapolis	42

1/5	at New England	3	28
-----	----------------	---	----

[W] [L]

W- 11, I	5	Steelers	Орр	
9/3	Detroit	23	20	[W]
9/10	at Houston	34	17	[W]
9/18	at Miami	10	23	[L]
9/24	Minnesota	24	44	[L]
10/1	San Diego	31	16	[W]
10/8	at Jacksonvill	e 16	20	[L]
10/15	AFC Central id	e		
10/19	Cincinnati	9	27	[L]
10/29	Jacksonville	24	7	[W]
11/5	at Chicago (OT] 37	34	[W]
11/13	Cleveland	20	3	[w]

11/19	at Cincinnati	49	31	[W]
11/26	at Cleveland	20	17	[W]
12/3	Houston	21	7	[W]
12/10	at Oakland	29	10	[W]
12/16	New England	41	27	[W]
12/24	at Green Bay	19	24	[L]
(H 6-2,	A 5-3)	407	327	
AFC PL	yoff Game (Divisi	onal]	
1/6	Buffalo	40	21	[W]
AFC Ch	ampionship Game			
1/14	Indianapolis	20	16	[W]
Super	Bowl XXX (Phoenix	G Art	Z.)	
1/28	Dallas	17	27	[L]
19	4 Bill Cowher	(Hea	ad Coa	ch)
W- 12, I			Орр	
9/4	Dallas	9		ILI
9/11	at Cleveland	17	10	[w]
9/18	Indianapolis	31	21	[W]
9/25	at Seattle	13	30	ILI
10/3	Houston	30	14	[W]
10/4	AFC Central idle			
10/16	Cincinnati	14	10	[W]
10/23	at New York Giants	10	6	[W]
10/30	at Arizona (OT)	17	20	[L]
11/6	at Houston (DT)	12	9	[W]
11/14	Buffalo	23	10	[W]
11/20	Miami (OT)	16	13	[W]
11/27	at L.A. Raiders	21	3	[W]
12/4	at Cincinnati	38	15	[W]
12/11	Philadelphia	14	3	[W]
12/18	Cleveland	17	7	[W]
12/24	at San Diego	34	37	[L]
[H 7-1,	A 5-3)	316	234	
AFC PI	yoff Game (Divisi	onal)	
1/7	Cleveland	29	9	[W]
AFC Ch	ampionship Game			
1/15	San Diego	13	17	[L]
199	3 Bill Cowher	(Hea	ad Coa	ch)
W- 9, L-			Орр.	
9/5	San Francisco	13	24	[L]
9/12		0	27	[L]
9/19	Cincinnati	34	7	[w]

9/12	at L.A. Rams	0	27	[L]
9/19	Cincinnati	34	7	[W]
9/27	at Atlanta	45	17	[W]
10/3	AFC Central idle			
10/10	San Diego	16	3	[W]
10/17	New Orleans	37	14	[W]
10/24	at Cleveland	23	28	[L]
10/31	AFC Central idle			
11/7	at Cincinnati	24	15	[W]
11/15	Buffalo	23	0	[W]
11/21	at Denver	13	37	[L]
11/28	at Houston	3	23	[L]
12/5	New England	17	14	[W]
12/13	at Miami	21	20	[W]
12/19	Houston	17	26	[L]
12/26	at Seattle	6	16	[L]
1/2	Cleveland	16	9	[W]
(H 6-2,	A 3-5)	308	281	
AFC Pla	syoff Game (Wild C	ard		
1/8	at Kansas City (OT)	24	27	[L]

W- 11,	L- 5	Steelers	Opp	
9/6	at Houston	29	24	[W]
9/13	New York Jets	27	10	[W]
9/20	at San Diego	23	6	[W]
9/27	at Green Bay	. 3	17	[L]
10/4	AFC Central idi	e		
10/11	at Cleveland	9	17	[L]
10/19	Cincinnati	20	0	[W]
10/25	at Kansas City	27	3	[W]
11/1	Houston	21	20	[W]
11/8	at Buffalo	20	28	[L]
11/15	Detroit	17	14	[W]
11/22	Indianapolis	30	14	[W]
11/29	at Cincinnati	21	9	[W]
12/6	Seattle	20	14	[W]
12/13	at Chicago	6	30	[L]
12/20	Minnesota	3	6	[L]
12/27	Cleveland	-23	13	[W]
(H 7-1,	A 4-4]	299	225	

1/9 Buffalo 3 24 [L]

W-7, L-	9 5	teelers	Opp.	
9/1	San Diego	267	0 [W]	
9/8	at Buffalo	34	52	[L]
9/15	New England	20	6	[W]
9/22	at Philadelphia	14	53	[L]
9/29	AFC Central idle			
10/6	at Indianapolis	21	3	[W]
10/14	New York Giants	20	23	[L]
10/20	Seattle	7	27	[L]
10/27	at Cleveland	14	17	[L]
11/3	at Denver	13	20	[L]
11/10	at Cincinnati [0]] 33	27	[W]
11/17	Washington	14	41	[L]
11/24	Houston	26	14	[W]
11/28	at Dallas	10	20	[L]
12/8	at Houston	6	31	[L]
12/15	Cincinnati	17	10	[W]
12/22	Cleveland	17	10	[W]
(H 5-3,	A 2-6)	292	344	

W- 9, L-	7 S	teelers	Opp.	
9/9	at Cleveland	3	13	[L]
9/16	Houston	20	9	[W]
9/23	at L.A. Raiders	3	20	[L]
9/30	Miami	6	28	[L]
10/7	San Diego	36	14	[W]
10/14	at Denver	34	17	[W]
10/21	at San Francisco	0 7	27	[L]
10/29	L.A. Rams	41	10	[W]
11/4	Atlanta	21	9	[W]
11/11	AFC Central idle			
11/18	at Cincinnati	3	27	[L]
11/25	at New York Jets	s 24	7	[W]
12/2	Cincinnati	12	16	[L]
12/9	New England***	24	3	[W]
12/16	at New Orleans	9	6	[W]
12/23	Cleveland	35	0	[W]
12/30	at Houston	14	34	[L]
(H 6-2,	A 3-5)	292	240	
The second second	The second second			

73 Years with the Steelers

19	89 Chuck N	oll (Hea	d Coac	h)
W- 9, L-	7	teelers	Орр	
9/10	Cleveland	0	51	[L]
9/17	at Cincinnati	10	41	[L]
9/24	Minnesota	27	14	[W]
10/1	at Detroit	23	3	[W]
10/8	Cincinnati	16	26	[L]
10/15	at Cleveland	17	7	[W]
10/22	at Houston	0	27	[L]
10/29	Kansas City	23	17	[W]
11/5	at Denver	7	34	[L]
11/12	Chicago	0	20	[L]
11/19	San Diego	20	17	[W]
11/26	at Miami	34	14	[W]
12/3	Houston	16	23	[L]
12/10	at New York Jes	s 13	0	[W]
12/17	New England	28	10	[W]
12/24	at Tampa Bay	31	22	[W]
(H 4-4,	A 5-3]	265	326	
AFC PI	yoff Game (W	ild Card)		
12/31	at Houston (OT) 26	23	[W]
AFC PI	ayoff Game (Di	visional)	
1/7	at Denver	23	24	[L]

W- 5, L-	11	Steelers	Орр.	
9/4	Dallas	24	21	[W
9/11	at Washington	29	30	[L
9/18	Cincinnati	12	17	[L
9/25	at Buffalo	28	36	[L
10/2	Cleveland	9	23	[L
10/9	at Phoenix	14	31	L
10/16	Houston	14	34	[L
10/23	Denver	39	21	[W
10/30	at New York Je	ts 20	24	[L
11/6	at Cincinnati	7	42	[L
11/13	Philadelphia	26	27	[L
11/20	at Cleveland	7	27	[L

1988 Chuck Noll (Head Coach)

1987 Chuck Noll	Head Coach)
-----------------	-------------

11/27 Kansas City 16 10 12/4 at Houston

12/11 at San Diego

12/18 Miami

(H 4-4, A 1-7)

37 34

40 24

336 421

[W]

14 20

W- 8, L-	7 St	eelers	Орр	
9/13	San Francisco	30	17	[W]
9/20	at Cleveland	10	34	[L]
9/27	New York Jets [Ca	incelle	d) - St	rike
10/4	at Atlanta	28	12	[W]
10/11	atLos Angeles Rai	ms 21	31	[L]
10/18	Indianapolis	21	7	[W]
10/25	Cincinnati	23	20	[W]
11/1	at Miami	24	35	[L]
11/8	at Kansas City	17	16	[W]
11/15	Houston	3	23	[L]
11/22	at Cincinnati	30	16	[w]
11/29	New Orleans	16	20	[L]
12/6	Seattle	13	9	[W]
12/13	at San Diego	20	16	[W]
12/20	at Houston	16	24	[L]
12/26	Cleveland	13	19	[L]
(H 4-3,	A 4-4]	285	299	-

1986 Chuck Noll (Head Coach)

W- 6, L-	10 S	teelers	Орр.	
9/7	at Seattle	0	30	[L]
9/15	Denver	10	21	[L]
9/21	at Minnesota	7	31	[L]
9/28	at Houston (OT)	22	16	[W]
10/5	Cleveland	24	27	[L]
10/13	at Cincinnati	22	24	[L]
10/19	New England	0	34	[L]
10/26	Cincinnati	30	9	[W]
11/2	Green Bay	27	3	[W]
11/9	at Buffalo	12	16	[L]
11/16	Houston	21	10	[W]
11/23	at Cleveland (0)	31	37	[L]
11/30	at Chicago (OT)	10	13	[L]
12/7	Detroit	27	17	[W]
12/13	at New York Jets	5 45	24	[W]
12/21	Kansas City	19	24	[L]
(H 4-4,	A 2-6)	307	336	0.0

1985 Chuck Noll (Head Coach)

W- 7, L-	9 Stee	lers	Орр	
9/8	Indianapolis	45	3	[W]
9/16	at Cleveland	7	17	[L]
9/22	Houston	20	0	[W]
9/30	Cincinnati	24	37	[L]
10/6	at Miami	20	24	[L]
10/13	at Dallas	13	27	[L]
10/20	St. Louis	23	10	[W]
10/27	at Cincinnati	21	26	[L]
11/3	Cleveland	10	9	[W]
11/10	at Kansas City	36	28	[W]
11/17	at Houston	30	7	[W]
11/24	Washington	23	30	[L]
12/1	Denver	23	31	[L]
12/8	at San Diego	44	54	[L]
12/15	Buffalo	30	24	[W]
12/21	at New York Giants	10	28	[L]
(H 5-3,	A2-6]	379	355	-

		· [inc.		,
N- 9, L-	7 Ste	elers	Орр	
9/2	Kansas City	27	37	[L]
9/6	at New York Jets	23	17	[W]
9/16	Los Angeles Rams	24	14	[W]
9/23	at Cleveland	10	20	[L]
10/1	Cincinnati**	38	17	[W]
10/7	Miami	7	31	[L]
10/14	at San Francisco	20	17	[W]
10/21	at Indianapolis	16	17	[L]
10/28	Atlanta	35	10	[W]
11/4	Houston	35	7	[W]
11/11	at Cincinnati	20	22	[L]
11/19	at New Orleans	24	27	[L]
11/25	San Diego	52	24	[W]
12/2	at Houston [OT]	20	23	[L]
12/9	Cleveland	53	20	[W]
12/16	at L.A. Raiders	13	7	[W]
[H 6-2,	A 3-5)	387	310	
*Noll's	150th win			
FC Pla	yoff Game (Divis	ional	1	

28 45 [L]

12/30 at Denver **AFC Championship Game**

1/6 at Miami

	A STATE OF THE PARTY OF THE PAR			,
V- 10, I	-6	Steelers	Орр.	
9/4	Denver	10	14	[L]
9/11	at Green Bay	25	21	[W]
9/18	at Houston	40	28	[W]
9/25	New England	23	28	[L]
10/2	Houston	17	10	[W]
10/10	at Cincinnati	24	14	[W]
10/16	Cleveland	44	17	[W]
10/23	at Seattle	27	21	[W]
10/30	Tampa Bay	17	12	[W]
11/6	San Diego	26	3	[W]
11/13	at Baltimore	24	13	[W]
11/20	Minnesota	14	17	[L]
11/24	at Detroit	3	45	[L]
12/4	Cincinnati	10	23	[L]
12/10	at New York Je	ts 34	7	[W]
12/18	at Cleveland	17	30	[L]
H 4-4	A 6-2)	355	303	
FC PL	yoff Game (Di	visional)	
1/1	at I A Raidore	10	38	fi 1

1982 Chuck Noll (Head Coach)

W- 6, L-	3 St	eelers	Орр	
9/13	at Dallas	36	28	[W]
9/19	Cincinnati (OT)	26	20	[W]
9/26	New York Giants	(Cancel	lled) -	Strike
10/3	at Denver(Cance	lled) -	Strike	
10/11	Philadelphia (Car	ncelled] - Stri	ke
10/17	at Washington(C	ancelle	d) - S	trike
10/24	Cleveland (Postp	oned)	Strike	9
10/31	at Cincinnati (Car	ncelled	- Stri	ke
11/7	Houston(Cancel	led) - S	trike	
11/14	New York Jets (C:	ancelle	d) - St	rike
11/21	at Houston	24	10	[W]
11/28	at Seattle	0	16	[L]
12/5	Kansas City	35	14	[W]
12/12	at Buffalo	0	13	[L]
12/19	at Cleveland	9	10	[L]
12/26	New England	37	14	[W]
1/2	Cleveland	37	21	[W]
[H 4-0,	A 2-3)	204	146	
AFC TO	urnament			
1/9	San Diego	28	31	[L]

1981 Chuck Noll (Head Coach)

			-	
W- 8, L-	8 Ste	elers	Орр	
9/6	Kansas City	33	37	[L]
9/10	at Miami	10	30	[L]
9/20	New York Jets	38	10	[W]
9/27	New England (OT)	27	21	[w]
10/4	at New Orleans	50	6	[W]
10/11	Cleveland	13	7	[W]
10/18	at Cincinnati	7	34	[L]
10/26	Houston	26	13	[W]
11/1	San Francisco	14	17	[L]
11/8	at Seattle	21	24	[L]
11/15	at Atlanta	34	20	[W]
11/22	at Cleveland	32	10	[W]
11/29	Los Angeles	24	0	[W]
12/7	at Oakland	27	30	[L]
12/13	Cincinnati	10	17	[L]
12/20	at Houston	20	21	[L]

(H 5-3, A 3-5)

[W]

15

PITTSBURGH Steelers 🐳

73 Years with the Steelers

W- 9, L-	7	Steelers	Орр	
9/7	Houston	31	17	[W]
9/14	at Baltimore	20	17	[W]
9/21	at Cincinnati	28	30	[L]
9/28	Chicago	38	3	[W]
10/5	at Minnesota	23	17	[W]
10/12	Cincinnati	16	17	[L]
10/20	Oakland	34	45	[L]
10/26	at Cleveland	26	27	[L]
11/2	Green Bay	22	20	[W]
11/9	at Tampa Bay	24	21	[W]
11/16	Cleveland	16	13	[W]
11/23	at Buffalo	13	28	[L]
11/30	Miami	23	10	[W]
12/4	at Houston	0	6	[L]
12/14	Kansas City	21	16	[W]
12/22	at San Diego	17	26	[L]
(H 6-2,	A 3-5)	352	313	
197	9 Chuck l	Noll (Hea	d Coac	h)
W- 12, L		Steelers		
9/3	at New Englan	d[0T]*16	13	[w]

W- 12, I	-4	Steelers	Opp.	
9/3	at New England	(OT)*16	13	[W]
9/9	Houston	38	7	[W]
9/16	at St. Louis	24	21	[W]
9/23	Baltimore	17	13	[W]
9/30	at Philadelphia	14	17	[L]
10/7	at Cleveland	51	35	[W]
10/14	at Cincinnati	10	34	[L]
10/22	Denver	42	7	[W]
10/28	Dallas	14	3	[W]
11/4	Washington	38	7	[W]
11/11	at Kansas City	30	3	[W]
11/18	at San Diego	7	35	[L]
11/25	Cleveland (OT)	33	30	[W]
12/2	Cincinnati	37	17	[W]
12/10	at Houston	17	20	[L]
12/16	Buffalo	28	0	[W]
(H 8-0	A 4-4)	416	262	137.5
*Noll's	100th win			

1/20 Los Angeles 31 19 1978 Chuck Noll (Head Coach)

Super Bowl XIV (Pasadena, Calif.)

34 14 [W]

27 13

AFC Playoff Game (Divisional)

AFC Championship Game

12/30 Miami

1/6 Houston

14- 74' [- 2	steelers	upp.	
9/3	at Buffalo	58	17	[W
9/10	Seattle	21	10	[W
9/17	at Cincinnati	28	3	[W
9/24	Cleveland (OT)	15	9	[W
10/1	at New York Jet	ts 28	17	[W
10/8	Atlanta	31	7	[W
10/15	at Cleveland	34	14	[W
10/23	Houston	17	24	[L
10/29	Kansas City	27	24	[W
11/5	New Orleans	20	14	[W
11/12	at Los Angeles	7	10	[L
11/19	Cincinnati	7	6	TW

11/27 at San Francisco 24 7 [W]

12/3	at Houston	13	3	[W]
12/9	Baltimore	35	13	[W]
12/16	at Denver	21	17	[W]
[H 7-1,	A 7-1)	356	195	
AFC PI	ayoff Game (D	tivisional	1	
12/30	Denver	33	10	[W]
AFC Ch	ampionship G	ame		
1/7	Houston	34	5	[W]
Super	Bowl XIII (Mias	mi, Fla.)		
1/21	Dallas	35	31	[W]
_	-			

Chuck Noll (Head Coach)

W- 9, L-	5	Steelers	Орр.	
9/19	San Francisco	27	0	[W]
9/25	Oakland	7	16	[L]
10/2	at Cleveland	28	14	[W]
10/9	at Houston	10	27	[L]
10/17	Cincinnati	20	14	[W]
10/23	Houston	27	10	[W]
10/30	at Baltimore	21	31	[L]
11/6	at Denver	7	21	[L]
11/13	Cleveland	35	31	[W]
11/20	Dallas	28	13	[W]
11/27	at New York Je	ts 23	20	[W]
12/4	Seattle	30	20	[W]
12/10	at Cincinnati	10	17	[L]
12/18	at San Diego	10	9	[W]
(H 6-1,	A 3-4]	283	243	
AFC PI	yoff Game (Di	visional)	
12/24	ne Discours	24	24	fr 1

12/24 at Denver 21 34 [L] 1976 Chuck Noll (Head Coach)

W- 10, I	L-4 S	teelers	Орр.	
9/12	at Oakland	28	31	[L]
9/19	Cleveland	31	14	[W]
9/26	New England	27	30	[L]
10/4	at Minnesota	6	17	[L]
10/10	at Cleveland	16	18	[L]
10/17	Cincinnati	23	6	[W]
10/24	at New York Gian	nts 27	0	[W]
10/31	San Diego	23	0	[W]
11/7	at Kansas City	45	0	[W]
11/14	Miami	14	3	[W]
11/21	Houston	35	16	[W]
11/28	at Cincinnati	7	3	[W]
12/5	Tampa Bay	42	0	[W]
12/11	at Houston	21	0	[W]
[H 6-1,	A 4-3)	342	138	
AFC PI	ayoff Game (Div	risional)	
12/19	at Baltimore	40	14	[W]
	a three days are the same of			

	E Chuek No	11	No.	
12/26	at Oakland	7	24	
AFC Ch	ampionship Gan	ne		

[L]

1.5	- Gillack	(Hear	Loac	nj
W- 12, L- 2		Steelers	Орр.	
9/21	at San Diego	37	0	[W
9/28	Buffalo	21	30	[L
10/5	at Cleveland	42	6	[W
10/12	Denver	20	9	[W
10/19	Chicago	34	3	[W
10/26	at Green Bay	16	13	[W
11/2	at Cincinnati	30	24	[W
11/9	Houston	24	17	[W

11/16	Kansas City	28	3	[W]
11/24	at Houston	32	9	[W]
11/30	at New York Jets	20	7	[W]
12/7	Cleveland	31	17	[W]
12/13	Cincinnati	35	14	[W]
12/20	at Los Angeles	3	10	[L]
[H 6-1,	A 6-1)	373	162	
AFC PI	ayoff Game (Divis	ional	1	
12/27	Baltimore	28	10	[W]
AFC Ch	ampionship Gam	0		
1/4	Oakland	16	10	[W]
Super	Bowl X (Miami, Fla	a.)		
1/18	Dallas	21	17	[W]
19	4 Chuck Not	(Hear	d Coac	ы

E E	- Chuck No	III (Hea	d Coac	nj
W- 10, I	L- 3, T- 1 St	eelers	Opp	
9/15	Baltimore	30	0	[W]
9/22	at Denver (OT)	35	35	[T]
9/29	Oakland	0	17	[L]
10/6	at Houston	13	7	[W]
10/13	at Kansas City	34	24	[W]
10/20	Cleveland	20	16	[W]
10/28	Atlanta	24	17	[W]
11/3	Philadelphia	27	0	[W]
11/10	at Cincinnati	10	17	[L]
11/17	at Cleveland	26	16	[W]
11/25	at New Orleans	28	7	[W]
12/1	Houston	10	13	[L]
12/8	at New England	21	17	[W]
12/14	Cincinnati	27	3	[W]
(H 5-2,	A 5-1-1)	305	189	
AFC PI	ayoff Game (Div	sional)	
12/22	Buffalo	32	14	[W]
AFC Ch	ampionship Gar	ne		
12/29	at Oakland	24	13	[W]

Super Bowl IX (New Drleans, La.)

1/12 Minnesota

W- 10, I	-4	Steelers	Opp.	
9/16	Detroit	24	10	[W]
9/23	Cleveland	33	6	[W]
9/30	at Houston	36	7	[W]
10/7	San Diego	38	21	[W
10/14	at Cincinnati	7	19	[L
10/21	New York Jets	26	14	[W
10/28	Cincinnati	20	13	[W
11/5	Washington	21	16	[W
11/11	at Dakland	17	9	[W
11/18	Denver	13	23	[L
11/25	at Cleveland	16	21	[L
12/3	at Miami	26	30	[L
12/9	Houston	33	7	[W
12/15	at San Francisc	0 37	14	[W
(H 7-1,	A 3-3)	347	210	
AFC PI	yoff Game (Wi	ild Card)		
12/22	at Oakland	14	33	[L

73 Years with the Steelers

PITTSBURGH Steelers

197	2 Chuck N	oll (Hear	d Coac	h)	19	9 Chuck N	oll (Hea	d Coac	h)		at Dallas Cleveland	21	52	1
V- 11. L	.3	Steelers	Орр		W- 1, L-	13	teelers	Орр.			St. Louis	30	9	1
	Dakland	34	28	[W]	9/21		16	13	[W]	11/20		7	20	1
	at Eincinnati	10	15	[L]	9/28	at Philadelphia		41	ILI		at St. Louis	3	6	i
	at St. Louis	25	19	[W]		St. Louis	14	27	[L]		at Philadelphia	23	27	
	at Dallas	13	17	[L]		at New York	7	10	[L]		at New York	47	28	[
	Houston	24	7	(W)		at Cleveland	31	42	[L]	0.00	at Atlanta	57	33	i
	New England	33	3	[W]		Washington	7	14	[L]		1, A 2-5)		347	1
0/29	at Buffalo	38	21	[w]		Green Bay	34	38	[L]			1111		_
11/5	Cincinnati	40	17	[W]	11/9	at Chicago	7	38	[L]	19	55 Mike Nixo	l (Hea	ad Coa	ch
1/12	Kansas City	16	7	[W]	11/16	Cleveland	3	24	[L]	W- 2, L-	12 Ste	elers	Орр	
1/19	at Cleveland	24	26	[L]	11/23	at Minnesota	14	52	[L]		Green Bay	9	41	
1/26	Minnesota	23	10	[w]	11/30	at St. Louis	10	47	[L]	9/26	at San Francisco	17	27	
12/3	Cleveland	30	0	[W]	12/7	Dallas	7	10	[L]	10/3	New York	13	23	
2/10	at Houston	9	3	[W]	12/14	New York	17	21	[L]	10/9	at Cleveland	19	24	
2/17	at San Diego	24	5	[w]	12/21	at New Orleans	24	27	[L]	10/17	St. Louis	7	20	
H 7-0,	A 4-3]	343	175		(H 1-6,	A 0-7)	218	404		10/24	at Philadelphia	20	14	
FC Pla	yoff Game (Di	visional			10	68 Bill Aus	dia fu		4	10/31	Dallas	22	13	
	Oakland	13	7	[W]			ALC: NAME OF TAXABLE PARTY.	rcoaci	IJ.	11/7	at St. Louis	17	21	
	ampionship G		200				Steelers	Opp.	1	11/4	at Dallas	17	24	
2/31	Miami	17	21	[L]		New York	20	34	[L]		Washington	3	31	
10	1 Chuck N	Oli (Hoa	d Coad	-h]		at Los Angeles		45	[L]		Cleveland	21	42	
					9/29	Baltimore	7	41	[L]		at New York	10	35	
- 6, L-		Steelers	Opp		10/5	at Cleveland	24	31	[L]		Philadelphia	13	47	
	at Chicago	15	17	[L]	10/13	at Washington		16	[L]		at Washington	14	35	
	Cincinnati	21	10	[W]	10/20	New Orleans	12	16	[L]	(H 1-6,	A 1-6)	202	397	
	San Diego	21	17	[W]	10/27	· · · · · · · · · · · · · · · · · · ·	6	3	[W]	19	4 Buddy Par	ker (Hoods	
	at Cleveland	17	27	(L)	11/3		41	21	[W]	-		_		
	at Kansas City		38	[L]	11/10	at St. Louis	28	28		W- 5, L-		elers		
	Houston	23	16	[W]	11/17	Cleveland San Francisco	24	45	[L]		Los Angeles	14	26	
11/7	at Baltimore Cleveland	21	34	[L]	11/24	San Francisco St. Louis	28	20	[L]		New York	27	24	
	at Miami	21	24	[L]			7	28	[L]		Dallas	23	17	
-	New York Giant		13	[M]	4000	at New Orleans		24	[L]		at Philadelphia	7	21	
	Denver	10	55	[L]		A 1-5-1)	244		[-1	10/10		23	7	
	at Houston	3	29	[L]			37.8	2,30		10/18	at Minnesota	10	30	
	at Cincinnati	21	13	[W]	19	67 Bill Aus	in (Head	Coaci	n)		Philadelphia	10	34	
	Los Angeles	14	23	[L]	W- 4, L-		Steelers	-			Cleveland	30	34	
	A 1-6)	246		1771		Chicago		13	[W]		at St. Louis Washington	0	30	
			777			St. Louis	14	28	[L]		at New York	44	17	
19	O Chuck N	Oll (Hea	d Coac	:h)	10/1	at Philadelphia		34	[L]		St. Louis	20	21	
- 5, L-	9	Steelers	Орр		10/7	at Cleveland	10	21	(L)		at Washington	14	7	
	Houston	7	19	[L]	10/15		24	27	[L]		at Dallas	14	17	
	at Denver	13	16	[L]	10/22	Dallas	21	24	[L]	(H 2-5,		253	315	
	at Cleveland	7	15	[L]	10/29	at New Orleans		10	[W]			- pro-	10,000	
0/11	Buffalo	23	10	[W]	11/5	Cleveland	14	34	[L]	19	3 Buddy Par	ker (Head (0
0/18	at Houston	7	3	[W]	11/12	at St. Louis	14	14	[T]	W- 7, L-	4. T- 3 Ste	elers	Opn	
0/25	at Dakland	14	31	[L]	11/19	at New York	20	28	[L]		at Philadelphia	21	21	í
11/2	Cincinnati	21	10	[W]	11/26	Minnesota	27	41	[L]		New York	31	0	
11/8	New York Jets	21	17	[w]	12/3	at Detroit	24	14	[W]		St. Louis	23	10	
	Kansas City	14	31	[L]		Washington	10	15	[L]	10/5	at Cleveland	23	35	
	at Cincinnati	7	34	[L]		at Green Bay	24	17	[W]	10/13	at St. Louis	23	24	
-	Cleveland	28	9	[W]	(H 1-6,	A 3-3-1]	281	320		10/20	Washington	38	27	
	Green Bay	12		[L]	40	66 Bill Aus	in fu	Const		10/27	Dallas	27	21	
	at Atlanta		27		_		-	_			at Green Bay	14	33	
	at Philadelphia		30	[L]	W- 5, L-		Steelers				Cleveland	9	7	
H 4-3,	A 1-6)	210	272			New York			[T]		at Washington	34	28	
						Detroit	17	3	[W]		Chicago	17	17	
						Washington		33	[L]		Philadelphia	20	50	
						at Washington	10	24	[L]		at Dallas	24		
					10/8	at Cleveland	10	41	[L]	12/15	at New York	17	33	
						Philadelphia		31	[L]		2, A 2-4-1)		295	



73 Years with the Steelers

[H 4-2, A 1-5]

19	62 Buddy F	arker (Head C	oach)
W- 9, L-	5	Steelers	Орр	
9/16	at Detroit	7	45	[L]
9/23	at Dallas	30	28	[W]
9/30	New York	27	31	[L]
10/6	Philadelphia	13	7	[W]
10/14	at New York	20	17	[W]
10/21	Dallas	27	42	[L]
10/28	Cleveland	14	41	[L]
11/4	Minnesota	39	31	[w]
11/11	at St. Louis	26	17	[w]
11/18	Washington	23	21	[W]
11/25	at Cleveland	14	35	[L]
12/2	St. Louis	19	7	[w]
12/9	at Philadelphia	26	17	[W]
12/15	at Washington	27	24	[W]
(H 4-3,			363	7
Playof	Bowl (Miami,	Fla.)		
1/6	Detroit	10	17	[L]

W- 6, L-	8	Steelers	Opp.	
9/17	at Dallas	24	27	[L]
9/24	New York	14	17	[L]
10/1	at Los Angeles	14	24	[L]
10/8	at Philadelphi	a 16	21	[L]
10/15	Washington	20	0	[W]
10/22	Cleveland	28	30	[L]
10/29	San Francisco	20	10	[W]
11/5	at Cleveland	17	13	[W]
11/12	Dallas	37	7	[W]
11/19	at New York	21	42	[L]
11/26	St. Louis	30	27	[W]

1961 Buddy Parker (Head Coach)

1960 Buddy Parker (Head Coach)

12/3 Philadelphia

12/10 at Washington

12/17 at St. Louis

[H 4-3, A 2-5]

24 35

0 20

295 287

30 14 [W]

[L]

[L]

W- 5, L-	6, T- 1	Steelers	Opp.	
9/24	at Dallas	35	28	[W]
10/2	at Cleveland	20	28	[L]
10/9	New York	17	19	[L]
10/16	St. Louis	27	14	[W]
10/23	at Washington	27	27	[1]
10/30	Green Bay	13	19	[L]
11/6	at Philadelphi	a 7	34	[4]
11/13	at New York	24	27	[L]
11/20	Cleveland	14	10	[W]
11/27	Washington	22	10	[W]
12/11	Philadelphia	27	21	[W]
12/18	at St. Louis	-7	38	[L]
(H 4-2,	A 1-4-1)	240	275	

W- 6, L- 5, T- 1 Steelers Opp. 9/26 Cleveland 17 7 [W] 17 23 10/4 Washington [L] 10/11 at Philadelphia 24 28 10/18 at Washington 27 6 10/25 New York 16 21 11/1 at Chicago Cards 24 45 11/8 Detroit 10 10 11/15 at New York 14 9 21 20 11/22 at Cleveland 11/29 Philadelphia 31 0 12/6 at Chicago Bears 21 27 [L]

35 20

257 216

[W]

12/13 Chicago Cards

[H 3-2-1, A 3-3]

10EO D

1959 Buddy Parker (Head Coach)

191	90 Buday Par	Ker (Head L	bachj
W- 7, L-	4, T- 1 Ste	elers	Opp.	
9/28	at San Francisco	50	23	[L]
10/5	Cleveland	12	45	[L]
10/12	Philadelphia	24	3	[W]
10/19	at Cleveland	10	27	[L]
10/26	at New York	6	17	[L]
11/2	Washington	24	16	[W]
11/9	at Philadelphia	31	24	[W]
11/16	New York	31	10	[W]
11/23	at Chicago Cards	27	20	[W]
11/30	Chicago Bears	24	10	[W]
12/7	at Washington	14	14	[T]
12/13	Chicago Cards	38	21	[W]
(H 5-1,	A 2-3-1]	261	230	

1957 Buddy Parker (Head Coach)

W- 6, L-	6 5	teelers	Opp.	
9/29	Washington	28	?	[W]
10/5	Cleveland	12	23	[L]
10/13	Chicago Cards	29	20	[W]
10/20	at New York	0	35	[L]
10/27	Philadelphia	6	0	[W]
11/3	at Baltimore	19	13	[W]
11/10	at Cleveland	0	24	[L]
11/24	Green Bay	10	27	[L]
12/1	at Philadelphia	6	7	[L]
12/7	New York	21	10	[W]
12/15	at Washington	3	10	[L]
12/22	at Chicago Card	s 27	2	[W]
[H 4-2,	A 2-4)	161	178	

W- 5, L-	7	Steelers	Орр	
9/30	Washington	30	13	[W]
10/6	Cleveland	10	14	[L]
10/14	Philadelphia	21	35	[L]
10/21	at New York	10	38	[L]
10/28	at Cleveland	24	16	[W]
11/4	New York	14	17	[L]
11/11	at Philadelphi	a 7	14	[L]
11/18	Chicago Cards	14	7	[W]

11/25 at Chicago Cards 27 38 [L]

[H 3-3, A 2-4] 217 250

30 13 [W] 7 45 [L]

23 0 [W]

12/2 Los Angeles

12/9 at Detroit 12/16 at Washington

1956 Walt Kiesling (Head Coach)

1999 Walt Riesling H			eau Co	acnj
- 5, L-	7	Steelers	Орр	
9/26	at Green Bay	21	20	[W]
10/2	Washington	37	7	[w]
10/9	at Philadelphia	22	24	[L]
0/17	Cleveland	55	27	[W]
0/23	Philadelphia	17	7	[W]
0/31	at Chicago Caro	ds 14	17	[L]
11/7	New York	6	31	[L]
1/14	at Washington	14	17	[L]
1/20	San Francisco	3	31	[L]
1/28	Chicago Cards	20	17	[W]
12/5	at New York	3	24	[L]
2/12	at Cleveland	7	42	[L]
	9/26 10/2 10/9 0/17 0/23 0/31 11/7 1/14 1/20 1/28 12/5	9/26 at Green Bay 10/2 Washington 10/9 at Philadelphia 0/17 Cleveland 0/23 Philadelphia	9/26 at Green Bay 21 10/2 Washington 37 10/9 at Prilladelphia 22 0/17 Cleveland 55 0/23 Philladelphia 17 0/31 at Chicago Cards 14 11/7 New York 6 1/14 at Washington 14 1/20 San Francisco 3 1/28 Chicago Cards 20 12/5 at New York 3	9/26 at Green Bay 21 20 10/2 Washington 37 7 10/9 at Philadelphia 22 24 0/17 Cleveland 55 27 0/23 Philadelphia 17 7 0/31 at Chicago Cards 14 17 11/7 New York 6 31 1/14 at Washington 14 17 1/20 San Francisco 3 31 1/28 Chicago Cards 20 17 12/5 at New York 3 24

1954 Walt Kie

219 263

W- 4, L-	8 St	eelers	Opp.	
9/26	Chicago Cards	14	7	[W]
10/2	at Los Angeles	26	27	[L]
10/9	New York	30	23	[W]
10/15	Philadelphia	13	7	[W]
10/23	at New York	19	17	[W]
10/30	at Philadelphia	0	24	[L]
11/5	at Chicago Cards	13	27	[L]
11/13	Detroit	28	31	[L]
11/20	at Cleveland	14	41	[L]
11/27	Washington	14	23	[L]
12/4	Cleveland	7	30	[L]
12/11	at Washington	17	28	[L]
[H 3-3	A 1-5]	195	285	

1953 Joe Bach (Head Coach)

W- 6, L-	6 5	teelers	Opp.	9
9/27	at Detroit	21	38	[L]
10/3	New York	24	14	[W]
10/11	Chicago Cards	31	28	[W]
10/17	at Philadelphia	7	23	[L]
10/24	Green Bay	31	14	[W]
11/1	Philadelphia	7	35	[L]
11/8	at Cleveland	16	34	[L]
11/15	at New York	14	10	[W]
11/22	Cleveland	16	20	[L]
11/29	Washington	9	17	[L]
12/6	at Chicago Card	ls 21	17	[W]
12/13	at Washington	14	13	[W]
(H 3-3,	A3-3)	211	263	

Steelers		Opp.		
9/28	Philadelphia	25	31	[L]
10/4	Cleveland	20	21	[L]
10/12	at Philadelphia	21	26	[L]
10/19	Washington	24	28	[L]
10/26	at Chicago Cards	34	28	[W]
11/2	at Washington	24	23	[W]
11/9	Detroit	6	31	[L]
11/16	at Cleveland	28	29	[L]
11/23	Chicago Cards	17	14	[W]
11/30	New York	63	7	[W]
12/7	at San Francisco	24	7	[W]
12/14	at Los Angeles	14	28	[L]
(H 2-4,	A3-3)	300	273	

73 Years with the Steelers

W- 4, L-	7, T- 1	Steelers	Орр.	
10/1	New York	13	13	[T]
10/7	at Green Bay	33	35	[L]
10/14	San Francisco	24	28	[L]
10/21	at Cleveland	0	17	[L]
10/28	at Chicago Car	ds 28	14	[W]
11/4	Philadelphia	13	34	[L]
11/11	Green Bay	28	7	[W]
11/18	Washington	7	22	[L]
11/25	at Philadelphia	17	13	[W]
12/2	at New York	0	14	[L]
12/9	Cleveland	0	28	[L]
12/16	at Washington	20	10	[W]
[H 1-4-	1, A 3-3)	183	235	

	_			
40			ichelosen	and the same of th
	1	John W	lichelosen	[Head Coach]

W- 4, L-	7, T-1 S	teelers	Орр.	
10/1	New York	13	13	[T]
10/7	at Green Bay	33	35	[L]
10/14	San Francisco	24	28	[L]
10/21	at Cleveland	0	17	[L]
10/28	at Chicago Card	s 28	14	[W]
11/4	Philadelphia	13	34	[L]
11/11	Green Bay	28	7	[W]
11/18	Washington	7	22	[L]
11/25	at Philadelphia	17	13	[W]
12/2	at New York	0	14	[L]
12/9	Cleveland	0	28	[L]
12/16	at Washington	20	10	[W]
[H 1-4-	1, A 3-3)	183	235	

1949 John Michelosen (Head Coach)

W- 6, L-	5, T-1 St	eelers	Opp.	
9/25	New York Giants	28	7	[W]
10/3	Washington	14	27	[L]
10/8	Detroit	14	7	[W]
10/16	at New York Giar	nts 21	17	[W]
10/23	New York Bulldo	gs 24	13	[W]
10/30	Philadelphia	7	38	[L]
11/6	at Washington	14	27	[L]
11/13	Los Angeles	7	7	[T]
11/20	at Green Bay	30	7	[W]
11/27	at Philadelphia	17	34	[L]
12/4	at Chicago Bears	\$ 21	30	[L]
12/11	at New York Bulld	ogs 27	0	[W]
[H 3-2-	1, A 3-3]	224	214	3.0

W- 4, L-	8	Steelers	Opp.	
9/26	at Washington	14	17	[L]
10/3	Boston	24	14	[W]
10/10	Washington	10	7	[W]
10/17	at Boston	7	13	[L]
10/24	at New York	27	34	[L]
10/31	Philadelphia	7	34	[L]
11/7	Green Bay	38	7	[W]
11/14	Chicago Cards	7	24	[L]
11/21	at Detroit	14	17	[L]
11/28	at Philadelphia	0	17	[L]
12/5	New York	38	28	[W]
12/12	at Los Angeles	14	31	[L]
[H 4-2	A 0-6)	200	243	

W- 8, L-	4 St	eelers	Opp.	
9/21	Detroit	17	10	[W]
9/29	Los Angeles	7	48	[L]
10/5	at Washington	26	27	[L]
10/12	at Boston	30	14	[W]
10/19	Philadelphia	35	24	[w]
10/26	at New York	38	21	[W]
11/2	at Green Bay	18	17	[W]
11/9	Washington	21	14	[W]
11/16	New York	24	7	[W]
11/23	at Chicago Bears	5 7	49	[L]
11/30	at Philadelphia	0	21	[L]
12/7	Boston	17	7	[W]
(H 5-1,	A 3-3)	240	259	
Enetor	a Division Plane	56		

12/21 Philadelphia

194	6 Jock Suti	neriand	Head C	oach)
W- 5, L-	5 T- 1	Steelers	Орр.	
9/20	Chicago Cards	14	7	[W]
9/29	at Washington	14	14	[1]
10/6	New York	14	17	[L]
10/13	Boston	16	7	[W]
10/20	at Green Bay	7	17	[L]
10/27	at Boston	33	7	[W]
11/3	Washington	14	7	[W]
11/10	at Detroit	7	17	[L]
11/17	Philadelphia	10	7	[W]
11/24	at New York	0	7	[L]
12/1	at Philadelphi	a 7	10	[L]

0 21 [L]

1945 Jim Leonard (Head Coach)

W- 2, L-	8 5	Steelers	Орр.	
9/25	at Boston	7	28	[L]
10/7	New York	6	34	[L]
10/14	Washington	0	14	[L]
10/21	at New York	21	7	[W]
10/28	Boston	6	10	[L]
11/4	Philadelphia	3	45	[L]
11/11	Chicago Cards	23	0	[W]
11/18	at Philadelphia	6	30	[L]
11/25	at Chicago Bea	rs 7	28	[L]
12/2	at Washington	D	24	[L]
(H 1-4,	A 1-4)	79	220	

W- 0, L-	10 St	eelers	Opp.	
9/24	Cleveland	28	30	[L]
10/8	Green Bay	7	34	[L]
10/15	at Chicago Bears	7	34	[L]
10/22	at New York	0	23	[L]
10/29	at Washington	20	42	[L]
11/5	Detroit	6	.27	[L]
11/12	at Detroit	7	21	[L]
11/19	**Cleveland	6	33	[L]
11/26	**Green Bay	20	35	[L]
12/3	Chicago Bears	7	49	[L]
(H 0-6,	A 0-4)	108	328	
*Comb	ined with Chicago	Cards		

W- 5, L-	4, T-1 St	eelers	Opp.	
10/2	**Brooklyn	17	0	[W
10/9	**New York	28	14	[W
10/17	at Chicago Bear	5 21	48	[L
10/24	at New York	14	42	[1
10/31	Chicago Cards	34	13	[W
11/7	**Washington	14	14	[7
11/14	at Brooklyn	?	13	IL
11/21	Detroit	35	34	[W
11/28	at Washington	27	14	[W
12/5	**Green Bay	28	38	[L
(H 4-1-	1, A 1-3)	225	230	

*Combined with Philadelphia Eagles **Home game played in Philadelphia

W-7, L-	4	Steelers	Opp.	
9/13	Philadelphia	14	24	[L]
9/20	at Washington	14	24	[L]
10/4	New York	13	10	[W]
10/11	at Brooklyn	7	0	[W]
10/18	at Philadelphia	a 14	0	[W]
10/25	Washington	0	14	[L]
11/1	at New York	17	9	[W]
11/8	at Detroit	35	?	[W]
11/22	Chicago Cards	19	3	[W]
11/29	Brooklyn	13	0	[W]
12/6	at Green Bay	21	24	[L]
(H 3-2,	A 4-2]	167	119	-

	Walt Kies	ming (me	au coac	ilesj
W- 1, L-	9, T-1	Steelers	Орр.	
9/7	at Cleveland	14	17	[L]
9/21	Philadelphia	7	10	[L]
10/5	New York	10	37	[L]
10/12	Washington	20	24	[L]
10/19	at New York	7	28	[L]
10/26	at Chicago Bea	7 21	34	[L]
11/2	at Washington	3	23	[L]
11/9	at Philadelphia	7	7	[1]
11/16	Brooklyn	14	7	[W]
11/23	Green Bay	7	54	[L]
11/30	at Brooklyn	7	35	[L]
(H 1-4,	A 0-5-1)	103	276	

Charles of the last	and the latest delicated			-
W- 2, L-	7, T- 2	Steelers	Орр.	
9/8	Chicago Cards	7	7	[T]
9/15	New York	10	10	[T]
9/22	at Detroit	10	7	[W]
9/29	Brooklyn	3	10	[L]
10/6	Washington	10	40	[L]
10/13	at Brooklyn	0	21	[L]
10/20	at New York	0	12	[L]
10/27	at Green Bay	3	24	[L]
11/3	at Washington	1 10	37	[L]
11/10	Philadelphia	7	3	[W]
11/28	at Philadelphi	a 0	7	[L]
[H 1-2-	2, A 1-5)	60	178	

73 Years with the Steelers

1939 Walt Kiesling and John Blood (Head Coache

	John Br	ood (nead	LOGUIN	ro)
W- 1, L-	9, T- 1	Steelers	Opp.	
9/14	at Brooklyn	7	12	[L]
9/24	Chicago Cards	0	10	[L]
10/2	Chicago Bears	0	32	[L]
10/8	New York	7	14	[L]
10/15	at Washington	14	44	[L]
10/22	Washington	14	21	[L]
10/29	at Cleveland	14	14	[T]
11/5	at Brooklyn	13	17	[L]
11/19	at New York	7	23	[L]
11/23	at Philadelphia	a 14	17	[L]
11/26	Philadelphia	24	12	[W]
(H 1-4,	A 0-5-1)	114	216	

1938 John Blood (Head Coach)

W- 2, L-	9	Steelers	Орр.	
9/9	at Detroit	7	16	[L]
9/11	New York	14	27	[L]
9/16	at Philadelphia	7	27	[L]
9/23	at Brooklyn	17	3	[W]
10/3	at New York	13	10	[W]
10/9	Brooklyn	7	17	[L]
10/23	at Green Bay	0	20	[L]
11/6	Washington	0	7	[L]
11/20	at Philadelphia	7	14	[L]
11/27	at Washington	0	15	[L]
12/4	at Cleveland	7	13	[L]
(H 0-3,	A 2-6)	79	169	

1937 John Blood (Head Coach)

W- 4, L-	7	Steelers	Opp.	
9/5	Philadelphia	27	14	[W]
9/19	at Brooklyn	21	0	[W]
9/26	New York	7	10	[L]
10/4	Chicago Bears	0	7	[L]
10/10	at Detroit	3	7	[L]
10/17	at Washington	20	34	[L]
10/24	Chicago Cubs	7	13	[L]
10/31	Philadelphia	16	7	[W]
11/7	at New York	0	17	[L]
11/14	Washington	21	13	[W]
11/21	Brooklyn	0	23	[L]
(H 3-4,	A 1-3]	122	145	

1936 Joe Bach (Head Coach)

W- 6, L-	6	Steelers	Opp.	
9/13	Boston	10	0	[W]
9/23	at Brooklyn	10	6	[W]
9/27	New York	10	7	[W]
10/4	Chicago Bears	9	27	[L]
10/14	Philadelphia	17	0	[W]
10/18	at Chicago Bea	irs 6	26	[L]
10/25	at Green Bay	10	42	[L]
11/1	Brooklyn	10	7	[w]
11/5	at Philadelphia	6	0	[W]
11/8	at Detroit	3	28	[L]
11/15	at Chicago Car	ds 6	14	[L]
11/29	at Boston	0	30	[L]
[H 4-1,	A 2-5)	97	187	

1935 Joe Bach (Head Coach)

W- 4, L-	8 St	teelers	Орр	
9/13	at Philadelphia	17	7	[W
9/22	New York	7	42	I
9/29	Chicago Bears	7	23	[[
10/6	at Green Bay	0	27	IL
10/9	Philadelphia	6	17	[1
10/20	Chicago Cards	17	13	[W
10/27	Boston	6	0	[W
11/3	Brooklyn	7	13	[1
11/10	at Brooklyn	16	7	[W
11/24	Green Bay	14	34	IL
12/1	at Boston	3	13	[1
12/8	at New York	0	13	[1
(H 2-5,	A 2-3)	100	209	
-	V I WAR	-		

1934 Luby DiMelio (Head Coach)

W- 2, L-	10	Steelers	Opp.	
9/9	Cincinnati	13	0	[W]
9/16	Boston	0	7	[L]
9/26	Philadelphia	0	17	[L]
10/3	New York	12	14	[L]
10/7	at Philadelphia	9	7	[W]
10/10	Chicago Bears	0	28	[L]
10/14	at Boston	0	39	[L]
10/21	at New York	7	17	[L]
10/28	at Brooklyn	3	21	[L]
11/4	at Detroit	7	40	[L]
11/11	at St. Louis	0	6	[L]
11/18	Brooklyn	0	10	[L]
(H 1-5,	A 1-5)	51	206	-


1933 Jap Douds (Head Coach)

W- 3, L-	6, T- 2 Stee	lers	Opp.	
9/20	New York	2	23	[L
9/27	Chicago Cardinals	14	13	[W
10/4	Boston	6	21	[L
10/11	Cincinnati	17	0	[W
10/15	at Green Bay	0	47	[L
10/22	at Cincinnati	0	0	[7
10/29	at Boston	16	14	[W
11/5	at Brooklyn	3	3	[1
11/12	Brooklyn	0	32	[L
11/19	at Philadelphia	6	25	[L
12/3	at New York	3	27	IL
[H 2-3,	A 1-3-2)	67	205	

Steelers Placement (1970-2005)

Year	Record	Finish
1970	5.9	3rd in AFC Central
1971	6-8	2nd in AFC Central
1972	11-3	AFC Central Champion [1]
1973	10-4	2nd in AFC Central*
1974	10-3-1	AFC Central Champion (2)
1975	12-2	AFC Central Champion (3)
1976	10-4	AFC Central Champion [4]
1977	9-5	AFC Central Champion [5]
1978	14-2	AFC Central Champion (6)
1979	12-4	AFC Central Champion [7]
1980	9-7	3rd in AFC Central
1981	8-8	2nd in AFC Central
1982	6-3	4th in AFC Tournament*
1983	10-6	AFC Central Champion (8)
1984	9-7	AFC Central Champion [9]
1985	7.9	3rd in AFC Central
1986	6-10	3rd in AFC Central
1987	8-7	3rd in AFC Central
1988	5.11	4th in AFC Central
1989	9-7	3rd in AFC Central*
1990	9-7	3rd in AFC Central
1991	7-9	2nd in AFC Central
1992	11-5	AFC Central Champion (10)
1993	9-7	2nd in AFC Central*
1994	12-4	AFC Central Champion [11]
1995	11-5	AFC Central Champion (12)
1996	10-6	AFC Central Champion [13]
1997	11-5	AFC Central Champion [14]
1998	7-9	3rd in AFC Central
1999	6-10	4th in AFC Central
2000	9.7	3rd in AFC Central
2001	13-3	AFC Central Champion [15]
2002	10-5-1	AFC North Champion [16]
2003	6-10	3rd in AFC North
2004	15-1	AFC North Champion (17)
2005	11-5	2nd in AFC North*
	- 1000	ard playoff berth

Steelers Preseason Results



2000 3-2

1999 1-3
Pitt. vs. Chicago at Pittsburgh

Pitt, vs. Dallas at Dallas

Pitt. vs. Miami at Pittsburgh

Pitt, vs. Carolina at Pittsburgh

Pitt. vs. Carolina at Carolina

Pitt. vs. Washington at Pittsburgh

Pitt, vs. Indianapolis at Mexico City

Pitt. vs. Washington at Washington

38-10

13-10

13-0

23-24

10-17

30-23

13-20

14-27

E000 0-1	
Pitt. vs. Philadelphia at Pittsburgh	38-31
Pitt. vs. Miami at Pittsburgh	17-3
Pitt. vs. Washington at Washington	10-17
Pitt. vs. Carolina at Carolina	21-17
2004 2-2	
Pitt. vs. Detroit at Detroit	21-27
Pitt. vs. Houston at Pittsburgh	38-3
Pitt. vs. Philadelphia at Philadelphia	27-21
Pitt. vs. Carolina at Pittsburgh	13-16
2003 1-3	
Pitt. vs. Detroit at Detroit	13-26
Pitt. vs. Philadelphia at Pittsburgh	16-21
Pitt. vs. Dallas at Pittsburgh	15-14
Pitt. vs. Carolina at Carolina	14-21
2002 2-2	
Pitt. vs. New York Jets at Pittsburgh	6-16
Pitt. vs. Washington at Washington	34-35
Pitt, vs. Detroit at Detroit	34-22
Pitt. vs. Minnesota at Pittsburgh	17-14
2001 3-1	
Pitt. vs. Atlanta at Atlanta	17-16
Pitt. vs. Minnesota at Minnesota	10-24

Pitt. vs. Detroit at Pittsburgh

Pitt. vs. Buffalo at Pittsburgh

20-7

20-0

Pitt. vs. Buffalo at Buffalo	14-16
1998 3-2	
Pitt. vs. Tampa Bay at Canton	6-30
Pitt, vs. Buffalo at Pittsburgh	24-13
Pitt. vs. Philadelphia at Philadelphia	17-21
Pitt. vs. Atlanta at Morgantown, W.Va	28-22
Pitt, vs. Carolina at Pittsburgh	38-24
1997 5-0	
Pitt. vs. Chicago at Dublin	30-17
Pitt. vs. Kansas City at Kansas City	28-14
Pitt. vs. Philadelphia at Pittsburgh	42-26
Pitt, vs. Detroit at Pittsburgh	28-20
Pitt. vs. Carolina at Carolina	27-19

1996 2-3	
Pitt. vs. San Diego at Tokyo	10-20
Pitt. vs. St. Louis at Pittsburgh	16-10
Pitt. vs. Green Bay at Green Bay	17-24
Pitt. vs. Tampa Bay at Pittsburgh	13-
Pitt. vs. Philadelphia at Philadelphia	19-20
1995 1-3	97
D'	24.4

1995 1-3	
Pitt. vs. Buffalo at Buffalo	31-1
Pitt. vs. Green Bay at Pittsburgh	13-36
Pitt. vs. Tampa Bay at Tampa Bay	7-21
Pitt, vs. Philadelphia at Pittsburgh	6-1
1994 1-3	

Pitt, vs. Miami at Miami	14-24
Pitt, vs. L.A. Raiders at Pittsburgh	29-17
Pitt. vs. Indianapolis at Pittsburgh	14-17
Pitt. vs. Washington at Washington	21-22
1999 2-3	
Pitt. vs. San Francisco at Barcelona	14-21

itt. vs. San Francisco at Barcelona	14-21
itt. vs. New York Jets at Pittsburgh	17-13
itt. vs. New York Giants at New York	23-17
itt. vs. Washington at Pittsburgh	3-10
itt. vs. Minnesota at Minneapolis	13-30

Pitt. vs. Philadelphia at Pittsburgh	33-35
Pitt. vs. New Orleans at New Orleans	0-26
Pitt. vs. Chicago at Chicago	28-17
Pitt. vs. New York Giants at Pittsburgh	24-3

1992 2-2

34-7

6-10

17-3

STEELERS :

24-13

16-7

10-16

6-35

34-17

6-17

PITTSBURGH Steelers

Pitt, vs. Baltimore at Pittsburgh

Pitt, vs. Minnesota at Bloomington

Pitt, vs. Philadelphia at Pittsburgh

Pitt, vs. New York Giants at New York 24-29

Steelers Preseason Results

1973 4-2

35-31

20-36

ritt. VS. Detroit at Detroit	10-2	Fitt. VS. New Tork Giants at Fittsburgh	21-0	FILL VS. NEW TOIR GIAILS at NEW TOIR	54-53
1990 2-2		1980 3-1		Pitt, vs. Green Bay at Green Bay Pitt, vs. Atlanta at Pittsburgh	30-22
Pitt. vs. New England at Montreal Pitt. vs. Washington at Washington Pitt. vs. Dallas at Dallas	30-14 24-27 9-20	Pitt. vs. New York Giants at New York Pitt. vs. Atlanta at Atlanta Pitt. vs. New York Jets at Pittsburgh	13-0 17-14 13-20	1972 4-1-1 Pitt. vs. New York Giants at Pittsburgh	
Pitt. vs. Philadelphia at Pittsburgh	20-10	Pitt, vs. Dallas at Dallas	31-10	Pitt. vs. New York Jets at Seattle	22-3
1989 2-2		1979 3-1		Pitt, vs. Atlanta at Atlanta	31-17
Pitt. vs. Washington at Pittsburgh	14-21	Pitt, vs. Buffalo at Buffalo	15-7	Pitt. vs. Baltimore at Tampa Pitt. vs. New Orleans at Memphis	13-16
Pitt. vs. Cleveland at Cleveland	24-21	Pitt, vs. New York Giants at Pittsburgh		Pitt. vs. Washington at Pittsburgh	10-10
Pitt. vs. Philadelphia at Philadelphia		Pitt. vs. New York Jets at New York	27-14		10-10
Pitt. vs. New York Giants at New York		Pitt. vs. Dallas at Dallas	14-16	1971 3-2	
1988 3-1		1978 2-2		Pitt. vs. Green Bay at Green Bay	16-13
CONTRACT OF THE PARTY OF THE PA	44.24	The state of the s	22.10	Pitt, vs. Cincinnati at Cincinnati	13-20
Pitt. vs. Washington at Washington Pitt. vs. Philadelphia at Pittsburgh	44-31 21-16	Pitt. vs. Baltimore at Baltimore Pitt. vs. Atlanta at Pittsburgh	22-10	Pitt. vs. Minnesota at Pittsburgh	21-26
Pitt, vs. Philadelphia at Pittsburgh Pitt, vs. New York Giants at New York		Pitt. vs. Atlanta at Pittsburgh Pitt. vs. New York Giants at New York		Pitt, vs. New York Jets at Cleveland Pitt, vs. New York Giants at New York	20-3
Pitt. vs. New Orleans at New Orleans		Pitt, vs. Dallas at Dallas	13-16	(Mariana) and another state of	20.3
The second secon	31-20	1977 3-3	15-10	1970 4-1	
1987 0-4		1977 3-3	-	Pitt. vs. Miami at Jacksonville	10-16
Pitt. vs. Washington at Washington	17-23	Pitt. vs. Buffalo at Pittsburgh	28-24	Pitt. vs. Minnesota at Bloomington	20-13
Pitt. vs. Chicago at Chicago	14-50	Pitt. vs. Kansas City at Kansas City	21-23	Pitt. vs. New York Giants at Pittsburgh	
Pitt. vs. New Orleans at New Orleans		Pitt. vs. New York Jets at New York	26-13	Pitt. vs. Boston at Shreveport	31-3
Pitt. vs. New York Giants at Pittsburgl	h20-26	Pitt, vs. New England at New England		Pitt. vs. Oakland at Oakland	20-6
1986 1-3		Pitt. vs. Philadelphia at Pittsburgh Pitt. vs. Dallas at Dallas	0-30	1969 2-3	
Pitt. vs. Chicago at Pittsburgh	13-23	11414141414141414	0.20	Pitt. vs. St. Louis at Norfolk, Va.	12-27
Pitt. vs. Washington at Washington (ot)	24-27	1976 5-2		Pitt. vs. New Orleans at Baton Rouge, La.	34-24
Pitt. vs. Dallas at Dallas	41-28	Pitt. vs. All Stars at Chicago	24-0	Pitt. vs. Cincinnati at Pittsburgh	13-23
Pitt. vs. New York Giants at New York	3-17	Pitt. vs. New Orleans at New Orleans	24-14	Pitt. vs. Green Bay at Green Bay	19-31
1985 1-3		Pitt. vs. Philadelphia at Philadelphia	14-7	Pitt. vs. New York Giants at Montreal	17-13
		Pitt, vs. Washington at Washington	27-7	1968 1-4	
Pitt. vs. Tampa Bay at Tampa	42-27	Pitt. vs. New York Giants at Pittsburgh			7.24
Pitt, vs. Minnesota at Minneapolis	34-41 6-14	Pitt. vs. Dallas at Dallas	10-20	Pitt. vs. St. Louis at St. Louis	36-33
Pitt. vs. St. Louis at St. Louis Pitt. vs. New York Giants at Pittsburg		Pitt. vs. New York Jets at Pittsburgh	41-6	Pitt. vs. San Diego at San Diego Pitt. vs. Cincinnati at Morgantown, W	44.40
The second secon	1114-54	1975 3-4		Pitt. vs. Green Bay at Milwaukee	17-21
1984 3-1		Pitt. vs. All Stars at Chicago	21-14	Pitt. vs. Washington at Norfolk, Va.	17-24
Pitt. vs. Cleveland at Cleveland	31-14	Pitt. vs. Philadelphia at Pittsburgh	14-17		
Pitt. vs. Philadelphia at Pittsburgh	20-17	Pitt, vs. Oakland at Berkley	21-24	1967 2-3	
Pitt. vs. Dallas at Dallas	20-10	Pitt. vs. Baltimore at Baltimore	31-10	Pitt. vs. Green Bay at Green Bay	20-3
Pitt. vs. New York Giants at New York	9-16	Pitt. vs. New York Giants at Princeton	7-24	Pitt. vs. New Orleans at Baton Rouge, La.	17-2

Pitt. vs. New Orleans at Pittsburgh

Pitt, vs. New Orleans at New Orleans

Pitt. vs. Washington at Washington

Pitt. vs. Philadelphia at Philadelphia (ot) 33-30

Pitt. vs. New York Giants at Pittsburgh 17-7

Pitt. vs. Chicago at Pittsburgh

Pitt. vs. Dallas at Dallas

Pitt, vs. Dallas at Dallas

1974 6-0

27-14

27-16

24-7

10-3

24-20

37-15

27-24

1981 2-2

Pitt. vs. Cleveland at Cleveland

Pitt. vs. Dallas at Dallas

Pitt, vs. Philadelphia at Philadelphia

Pitt. vs. New York Giants at Pittsburgh 31-6

16-7

24-34

1991 2-2

1983 4-1

Pitt. vs. New Orleans at Canton

Pitt. vs. Dallas at Dallas

1982 4-0

Pitt. vs. New England at Knoxville

Pitt. vs. Philadelphia at Philadelphia

Pitt, vs. New England at Knoxville

Pitt. vs. Baltimore at Pittsburgh

Pitt. vs. Philadelphia at Pittsburgh

Pitt, vs. New York Giants at Pittsburgh 13-22

Pitt. vs. New York Giants at New York 13-10

Pitt. vs. Washington at Pittsburgh

Pitt, vs. Minnesota at Minnesota

Pitt, vs. Philadelphia at Philadelphia 20-21

Pitt. vs. Detroit at Detroit 16-3

Pitt. vs. Cleveland at Birmingham, Ala.10-14

1966 1-4

Pitt. vs. St. Louis at Nashville

Pitt. vs. San Diego at San Diego

Pitt. vs. Minnesota at Portland

Pitt. vs. San Francisco at Portland

Pitt. vs. Green Bay at Green Bay

Pitt. vs. Washington at Norfolk, Va.

24-13

16-17

26-7

21-19

41-15

Pitt. vs. Minnesota at Atlanta	21-31
Pitt, vs. New York Giants at New Haven, 0	t. 7-16
Pitt. vs. Baltimore at Atlanta	10-38
Pitt. vs. San Francisco at Providence	9-23
Pitt ve Cleveland at Akron	16-28

Pitt. vs. New York Giants at Ithaca, NY 14-16

1946 h

1948 h

1950 h

1950

1951

1952

1952 h

1953 h

1953

PITTSBURGH Steelers

Steelers vs. NFL Opponents

[W]

[L]

[W]

[W] 1960

[w]

[W]

[W]

[W]

[W]

1959

1959 h

1960 h

1961 h

1961

1962

1962 h

1963 h

(All-Time Record: 523-503-21)

10

14

10

25

24

23

14

17

26

28

[L]

[W]

[L] [T]

[L]

[W]

[W]

[W]

[L]

ot[L]

ot[W]

[W]

20

27

47

19

21

10

31

20

20

15

Arizona Cardinals

14

7

28

28

28

34

17

31

21

Stee	lers won 3	2, lost 22,	tied 3	(Home:	21-8-1, Road	: 11-14-2)				
	STEELERS	CARDINALS			STEELERS	CARDINALS			STEELERS	CARDINALS
1933	14	13	[W]	1954 h	20	17	[W]	1964	30	34
1935 h	17	13	[W]	1955 h	14	7	[W]	1964 h	20	21
1936	6	14	[L]	1955	13	27	[L]	1965 h	7	20
1937 h	7	13	[L]	1956 h	14	7	[w]	1965	17	21
1939 h	0	10	[L]	1956	27	38	[L]	1966 h	30	9
1940 h	7	7	[T]	1957 h	29	20	[w]	1966	3	6
1942 h	19	3	[w]	1957	27	2	[W]	1967 h	14	28
1943 h	34	13	[W]	1958	27	20	[W]	1967	14	14
1945 h	23	0	[W]	1958 h	38	21	[w]	1968	28	28

35

27

7

30

0

19

23

[L]

[W]

[W]

[L] 1972

[W]

[L]

[W]

[W]

[W] 1997

[L]

20

14

38

27

20

17

7

10

24

1968 h

1969 h

1969

1979

1985 h

1988

1994

2003 h

1954 14 17 [L] 1963 23
Franchise moved from Chicago to St. Lauis after 1959 season.
Franchise moved from St. Lauis to Phoenix after 1987 season.

24

17

7

14

28

14

28

17

Atlanta Falcons 🐔

Steelers won 11, lost 1, tied 1 (Home: 5-0-1, Road: 6-1)											
	STEELERS	FALCONS			STEELERS	FALCONS			STEELERS	FALCONS	
1966	57	33	[W]	1978 h	31	7	[W]	1990 h	21	9	[W]
1968	41	21	[W]	1981	34	20	[W]	1993	45	17	[W]
1970	16	27	[L]	1984 h	35	10	[W]	1996	20	17	(W)
1974 h	24	17	[W]	1987	28	12	[W]	1999 h	13	9	[W]
								2002 h	34	34	ot[T]

Baltimore Ravens

Stee	Steelers won 14, lost 7 (Home: 8-3, Road: 6-4)												
	STEELERS	RAVENS			STEELERS	RAVENS			STEELERS	RAVENS			
1996 h	31	17	[W]	1999 h	24	31	[L]	2002 h	34	31	[W]		
1996	17	31	[L]	2000 h	0	16	[L]	2003 h	34	15	[W]		
1997	42	34	[w]	2000	9	6	[W]	2003	10	13	ot[L]		
1997 h	37	0	[W]	2001 h	10	13	[L]	2004	13.	30	[L]		
1998	20	13	[w]	2001	26	21	[w]	2004 h	20	7	[W]		
1998 h	16	6	[w]	2001 h*	27	10	[w]	2005 h	20	19	[W]		
1999	23	20	[W]	2002	31	18	[W]	2005	13	16	ot[L]		

Buffalo Bills 🛹

	STEELERS	BILLS		7.0	STEELERS	BILLS			STEELERS	BILLS	
1970 h	23	10	[W]	1982	0	13	[L]	1993 h	23	0	[W]
1972	38	21	[W]	1985 h	30	24	[W]	1994 h	23	10	[W]
1974h*	32	14	[W]	1986	12	16	[L]	1995 h*	40	21	[W]
1975 h	21	30	[L]	1988	28	36	[L]	1996 h	24	6	[W
1978	28	17	[W]	1991	34	52	[L]	1999	21	24	[L]
1979 h	28	0	[W]	1992	20	28	[L]	2001	20	3	[W]
1980	13	28	[L]	1992 h*	3	24	[L]	2004	29	24	[W]

Carolina Panthers

Steelers won 2, lost 1 (Home: 2-0, Road: 0-1)											
	STEELERS	PANTHERS			STEELERS	PANTHERS			STEELERS	PANTHERS	
1996	14	18	[L]	1999 h	30	20	[w]	2005 P	30	14	[W]

Steelers vs. NFL Opponents

(All-Time Record: 523-503-21)

Chicago Bears C

	STEELERS	BEARS			8-1, Road: 1-1	BEARS			STEELERS	BEARS	
1934h	0	28	[L]	1944 h	7	49	[L]	1971	15	17	[L]
1935 h	7	23	[L]	1945 h	7	28	[L]	1975 h	34	3	[W]
1936 h	9	27	[L]	1947	7	49	[L]	1980 h	38	3	[W]
1936	6	26	[L]	1949	21	30	[L]	1986	10	13	ot[L]
1937 h	0	7	[L]	1958 h	24	10	[W]	1989 h	0	20	[L]
1939 h	0	32	[L]	1959	21	27	[L]	1992	6	30	[L]
1941	7	34	[L]	1963 h	17	17	[T]	1995	37	34	ot[W]
1943	21	48	[L]	1967 h	41	13	[W]	1998 h	17	12	[w]
1944	7	34	[L]	1969	7	38	[L]	2005 h	21	9	[W]

Cincinnati Bengals 18

	CTEEL FOC	DENCALC				DENCHIC					
	STEELERS	BENGALS	Profes		STEELERS	BENGALS	6.0		STEELERS	BENGALS	No.
1970 h	21	10	[W]	1982 h	26	50	ot[W]	1994	38	15	[W]
1970	7	34	[L]	1983	24	14	[w]	1995 h	9	27	[L]
1971 h	21	10	[W]	1983 h	10	23	[L]	1995	49	31	[W]
1971	21	13	[W]	1984 h	38	17	[W]	1996 h	20	10	[W]
1972	10	15	[L]	1984	20	55	[L]	1996	24	34	[L]
1972 h	40	17	[W]	1985 h	24	37	[L]	1997	56	10	[W]
1973	7	19	[L]	1985	21	26	[L]	1997 h	20	3	[W]
1973 h	20	13	[W]	1986	22	24	[L]	1998	50	25	[L]
1974	10	17	[L]	1986 h	30	9	[W]	1998 h	24	25	[L]
1974h	27	3	[W]	1987 h	23	20	[W]	1999	17	3	[W]
1975	30	24	[W]	1987	30	16	[W]	1999 h	20	27	[L]
1975 h	35	14	[W]	1988 h	12	17	[L]	2000 h	15	0	[W]
1976 h	23	6	[W]	1988	7	42	[L]	2000	48	28	[W]
1976	7	3	[W]	1989	10	41	[L]	2001 h	16	7.	[W]
1977 h	20	14	[W]	1989 h	16	26	[L]	2001	23	26	ot[L]
1977	10	17	[L]	1990	3	27	[L]	2002	34	7	[W]
1978	28	3	[W]	1990 h	12	16	[L]	2002 h	29	21	[W]
1978 h	7	6	[w]	1991	33	27	ot[W]	2003	17	10	[W]
1979	10	34	[L]	1991 h	17	10	[w]	2003 h	20	24	[L]
1979 h	37	17	[W]	1992 h	20	0	[W]	2004 h	28	17	[W]
1980	28	30	[L]	1992	21	9	[w]	2004	19	14	[W]
1980 h	16	17	[L]	1993 h	34	7	[w]	2005	27	13	[W]
1981	7	34	[L]	1993	24	16	[w]	2005 h	31	38	[L]
1981 h	10	17	[L]	1994 h	14	10	[w]	2005*	31	17	[W]

Cleveland Browns 🚱 1950-1974

	STEELERS	BROWNS			STEELERS	BROWNS			STEELERS	BROWNS	
950 h	17	30	[L]	1958	10	27	[L]	1967	10	21	[L
950	7	45	[L]	1959 h	17	7	[W]	1967 h	14	34	[L
951	0	17	[L]	1959	21	20	[W]	1968	24	31	[L
951 h	0	28	[L]	1960	20	28	[L]	1968 h	24	45	[L
952 h	20	21	[L]	1960 h	14	10	[W]	1969	31	42	[L
952	28	29	[L]	1961 h	28	30	[L]	1969 h	3	24	[L
953	16	34	[L]	1961	17	13	[W]	1970	7	15	[L
953 h	16	20	[L]	1962 h	14	41	[L]	1970 h	28	9	[W
954h	55	27	[W]	1962	14	35	[L]	1971	17	27	[L
954	7	42	[L]	1963	23	35	[L]	1971 h	26	9	[W
955	14	41	[L]	1963 h	9	7	[W]	1972	24	26	[L
955 h	7	30	[L]	1964	23	7	[w]	1972 h	30	0	[W
956 h	10	14	[L]	1964 h	17	30	[L]	1973 h	33	6	[W
956	24	16	[W]	1965	19	24	[L]	1973	16	21	[L
957 h	12	23	[L]	1965 h	21	42	[L]	1974h	20	16	[W
957	0	24	[L]	1966	10	41	[L]	1974	26	16	[W
958 h	12	45	[L]	1966 h	16	6	[w]	100			

FOOTBALL STAFF

STEELERS HISTORY

PITTSBURGH Steelers

Steelers vs. NFL Opponents

(All-Time Record: 523-503-21

STEELERS

2005 h

BROWNS

Steelers won	3. lost 5	5. (t	lome: 34-21, Road: 19-34)	
Cleveland	Browns	1	Continued 1975-2005	

BROWNS

1975	42	6	[W]	1984 h	23	20	[W]	1994	17	10	[W
1975 h	31	17	[W]	1985	7	17	[L]	1994 h	17	7	[W
1976 h	31	14	[W]	1985 h	10	9	[W]	1994 h*	29	9	[W
1976	16	18	[L]	1986 h	24	27	[L]	1995 h	20	3	[W
1977	28	14	[W]	1986	31	37	ot[L]	1995	20	17	[W
1977 h	35	31	[W]	1987	10	34	[L]	1999	43	0	[W
1978 h	15	9	ot[W]	1987 h	13	19	[L]	1999 h	15	16	[1
1978	34	14	[w]	1988 h	9	23	[L]	2000	20	23	[1
1979	51	35	[w]	1988	7	27	[L]	2000 h	55	0	[W
1979 h	33	30	ot[W]	1989 h	0	51	[L]	2001	15	12	ot[W
1980	26	27	[L]	1989	17	7	[W]	2001 h	28	7	[W
1980 h	16	13	[W]	1990	3	13	[L]	2002 h	16	13	ot[W
1981 h	13	7	[W]	1990 h	35	0.	[W]	2002	23	20	[W
1981	32	10	[W]	1991	14	17	[L]	2002 h*	36	33	[W
1982	9	10	[L]	1991h	17	10	[W]	2003 h	13	33	[1
1982 h	37	21	[W]	1992	9	17	[L]	2003	13	6	[W
1983 h	44	17	[W]	1992 h	23	13	[W]	2004 h	34	23	[W
1983	17	30	[L]	1993	23	28	[L]	2004	24	10	[W
1984	10	20	[L]	1993 h	16	9	[W]	2005	34	21	[W

BROWNS

Dallas Cowboys *

STEELERS



	STEELERS	COWBOYS			STEELERS	COMBOAS			STEELERS	COMBOAS	
1960	35	28	[W]	1965	17	24	[L]	1979 h	14	3	[W
1961	24	27	[L]	1966	21	52	[L]	1982	36	28	[W
1961 h	37	7	[W]	1966 h	7	20	[L]	1985	13	27	[L
1962	30	28	[W]	1967 h	21	24	[L]	1988 h	24	21	[w
1962 h	27	42	[L]	1968	7	28	[L]	1991	10	20	[L
1963 h	27	21	[W]	1969 h	7	10	[L]	1994 h	9	26	[L
1963	24	19	[W]	1972	13	17	[L]	1995***	17	27	[L
1964 h	23	17	[W]	1975***	21	17	[W]	1997 h	7	32	[L
1964	14	17:	[L]	1977 h	28	13	[W]	2004	24	20	[W
1965 h	22	13	[W]	1978***	35	31	[W]				

Denver Broncos

Steelers won 9, lost 14, tied 1 (Home: 5-6, Road: 4-8-1) BRONCOS BRONCOS STEELERS STEELERS STEELERS BRONCOS 1970 13 16 [L] 1978 h 33 10 [W] 1989* 23 24 1971 h 10 22 [L] 1979 h 42 [W] 1990 34 17 [W 1973 h 13 23 [L] 1983 h 10 14 [L] 1991 13 20 [L 35 35 ot[T] 1984* 24 17 [W] 1993 13 37 [L 24 1975 h 9 [W] 23 31 [L] 1997 h [W 1997 h** 1977 21 [L] 1986 h 10 21 24 L 21 17 [4 1977" 34 39 [W] 2003 1988 h 14 [W] 2005**

Detroit Lions y 1934-1969

	STEELERS	LIONS			STEELERS	LIONS			STEELERS	LIONS	
1934	7	40	[L]	1944	7	21	[L]	1955 h	28	31	[L
1936	3	28	[L]	1946	7	17	[L]	1956	7	45	[L
1937	3	7	[L]	1947 h	17	10	[W]	1959 h	10	10	[T
1938	7	16	[L]	1948	14	17	[L]	1962	7	45	[L
1940	10	7	[W]	1949 h	14	7	[W]	1962+	10	17	[L
1942	35	7	[W]	1950	7	10	[L]	1966 h	17	3	[W
1943 h	35	34	[W]	1952 h	6	31	[L]	1967	24	14	[W
1944 h	6	27	[L]	1953	21	38	[L]	1969 h	16	13	[W



Steelers vs. NFL Opponents

[All-Time Record: 523-503-21]

Detroit Lions Continued 1973-2005

Steele	rs won 1	5, lost 17	, tied 1	(Home: 11	1-3-1, Road:	4-13, Neutr	al: 0-1)				
1973 h	24	10	[W]	1989	23	3	[W]	1998	16	19	ot[L]
1983	3	45	[L]	1992 h	17	14	[w]	2001 h	47	14	[W]
1986 h	27	17	[W]	1995 h	23	20	[w]	2005 h	35	21	[W]

Green Bay Packers @

	STEELERS	PACKERS			STEELERS	PACKERS			STEELERS	PACKERS	
1933	0	47	[L]	1946	7	17	[L]	1965 h	9	41	[L
1935	0	27	[L]	1947	18	17	[W]	1967	24	17	(W
1935 h	14	34	[L]	1948 h	38	7	[W]	1969 h	34	38	[L
1936	10	42	[L]	1949	30	7	[w]	1970 h	12	20	[L
1938	0	20	[L]	1951	33	35	[L]	1975	16	13	[W
1940	3	24	[L]	1951 h	28	7	[W]	1980 h	22	20	[W
1941 h	7	54	[L]	1953 h	31	14	[W]	1983	25	21	[W
1942	21	24	[L]	1954	21	20	[W]	1986 h	27	3	[W
1943 h	28	38	[L]	1957 h	10	27	[L]	1992	3.	17	[L
1944	7	34	[L]	1960 h	13	19	[L]	1995	19	24	IL
1944 h	20	35	[L]	1963	14	33	[L]	1998 h	27	20	[W
			63				-	2005	20	10	[W

Houston Texans



Steelers won 1, lost 1 (Home: 0-1, Road: 1-0)										
	STEELERS	TEXANS			STEELERS	TEXANS				
2002 h	6	24	[L]	2005	27	7	[W]			

Indianapolis Colts U

	STEELERS	COLTS			STEELERS	COLTS			STEELERS	COLTS	
1950 h	17	7	[W]	1978 h	35	13	[W]	1992 h	30	14	[W
1957	19	13	[W]	1979 h	17	13	[W]	1994 h	31	21	[W
1968 h	7	41	[L]	1980	20	17	[W]	1995 h**	20	16	[W
1971	21	34	[L]	1983	24	13	[w]	1996 h*	42	14	[W
1974h	30	0	[W]	1984	16	17	[L]	1997 h	24	22	[W
1975 h*	28	10	[W]	1985 h	45	3	[w]	2002 h	28	10	[W
1976*	40	14	[W]	1987 h	21	7	[W]	2005	7	26	[L
1977	21	31	[L]	1991	21	3	[W]	2005*	21	18	[W

Franchise moved from Baltimore to Indianapolis after 1983 season.

Jacksonville Jaguars 🧇



Stee	Steelers won 8, lost 9 [Home: 5-3, Road: 3-6]												
	STEELERS	JAGUARS			STEELERS	JAGUARS			STEELERS	JAGUARS			
1995	16	20	[L]	1998 h	30	15	[W]	2001	3	21	(L)		
1995 h	24	7	[W]	1998	3	21	[L]	2001 h	20	7	[W		
1996	9	24	[L]	1999 h	3	17	[L]	2002	25	23	[W		
1996 h	28	3	[W]	1999	6	20	[L]	2004	17	16	[W		
1997	21	30	[L]	2000	23	13	[W]	2005 h	17	23	ot[L		
1997 h	23	17	ot[W]	2000 h	24	34	[L]	G. Lake					

Kansas City Chiefs (1970-1987

Steel	Steelers won 16, lost 9 (Home: 7-4, Road: 9-5)												
	STEELERS	CHIEFS			STEELERS	CHIEFS			STEELERS	CHIEFS			
1970 h	14	31	[L]	1976	45	0	[W]	1982 h	35	14	[W]		
1971	16	38	[L]	1978 h	27	24	[w]	1984 h	27	37	[L]		
1972h	16	7	[W]	1979	30	3	[W]	1985	36	28	[W]		
1974	34	24	[W]	1980 h	21	16	[w]	1986 h	19	24	[L]		
1975 h	28	3	[w]	1981 h	33	37	[L]	1987	17	16	[W]		

2005

STAFF

1981 h

1982 h

1983 h

1935 h

PITTSBURGH Steelers

Steelers vs. NFL Opponents

[All-Time Record: 523-503-21]

STEELERS

21

16

10

24

0

13

STEELERS

27

3

24

21

STEELERS

q

17

14

34

27

STEELERS

16

q

37

STEELERS

0

10

13

17

28

1993

1994 h

1996

1998

1989 h

1992 h

1995 h

2001 h

1997 h*

1998 h

2001 h

2004 h

2005 h

1987 h

1993h

1990

2002

1941 h

1942 h

2004 h**

[1]

[L] 1995

[W]

[W] 2004

[L]

[W]

[L]

[W]

[L]

[W]

[W]

[W] 2002

[W]

[W]

TLI

[W]

[W]

[W]

[L]

[L] 1940

[L]

[L] 1941

[W]

[L] 1942

ot[W]

DOLPHINS

20

13

23

17

21

3

VIKINGS

16

PATRIOTS

6

23

24

30

20

41

SAINTS

6

14

32

GIANTS

12

37

28

10

14

[W

[L

[W

[L

[W

IW

IL

[L

W [W

W

[L

[L

[L

IW

[L

IW

IW

[L

[L

[L

W

[W

[W

[L

ot[W

Kansas (City	Chiefs	(16)	Continued 1989-
----------	------	--------	------	-----------------

3(66)	ers won 1	A LUCION .	nome: r	4, Noau.	STEELERS	CHIEFS			STEELERS	CHIEFS	
10001	STEELERS	CHIEFS	furt	1993*	24	27	ot[L]	1998	20	13	Tw
1988 h	16	10	[W]	7.00	24	21					100
989 h	23	17	[W]	1996	17	7	[W]	1999	19	35	[L
1992	27	3	[W]	1997	10	13	[L]	2001	20	17	[W
								2003	20	41	[L

STEELERS

7

28

20

24

40

34

6

6

23

14

STEELERS

0

28

24

20

17

41

3

24

STEELERS

28

20

20

, Road: 3-2)

DOLPHINS

31

45

24

35

24

14

28

VIKINGS

6

17

17

17

PATRIOTS

34

10

3

6

14

27

28

SAINTS

14

6

27

GIANTS

10

17

27

10

14

Miami	Doibuius	1
Steelers	won 9, los	11 (

Steelers won 9, lost 11 (Home: 5-3, Road: 4-8)										
	STEELERS	DOLPHINS		STE						
1971	21	24	[L]	1984 h						
1972 h**	17	21	[L]	1984**						
1973	26	30	[L]	1985						

	STEELERS	DOLPHINS		
1971	21	24	[L]	1984 h
1972 h**	17	21	[L]	1984**
1973	26	30	[L]	1985

[W] 1987

[W]

[W]

[L]

[W]

[L] 1976

ot[W]

[W]

[L]

[L] 1997

[L] 1984

1988 h

1990 h

1974***

1980

1983 h

1993h

1995 h

1996*

4-4, Road: 2-4, Neutral: 1-0) STEELERS

1989

1976 h 14 3 1979 h* 34 14 23 10 1980 h 30 10

winnesota vikilik	30	Y
Steelers won 7, lost 8	(H	ome:

Steel	ers won 7,	lost 8 (Hom
	STEELERS	VIKINGS
1962 h	39	31
1964	10	30

1972 h	23	10	[1
1969	14	52	[
1961 H	60	41	1



21

14

28

Steel	iers won 1	3, lost 10	(Home:	10-8, Ro
	STEELERS	PATRIOTS		
1972 h	33	3	[w]	1986 h
1974	21	17	[w]	1989 h
1976 h	27	30	[L]	1990 h
1979	16	13	ot[W]	1991 h

Steele	ers won 6. lo	st 6 (Hor	nε
New	Orleans	Saints	4
1983 h	23	28	

27

37

Steelers won 6, lost 6 (Home: 2-2, Road: 4-4									
	STEELERS	SAINTS		1					
1967	14	10	[W]	1974					
1968 h	12	16	[L]	1978 h					
1968	14	24	0.1	1981					

New York Giants 114 1933-1943

Steelers won 29, lost 45, tied 3 (Home: 14-21-3, Road: 15-24)

	STEELERS	GIANTS		1	STEELERS
1933 h	2	23	[L]	1937 h	7
1933	3	27	[L]	1937	0
1934 h	12	14	[L]	1938 h	14
1934	7	17	[L]	1938	13

1935	0	13	[L]	1939	7	23	[L]	1943 h
1936 h	10	7	[W]	1940 h	10	10	[T]	1943
Cantan	Cantanana	Diamatic + * D	lavall Car		Chamaianal	de Como e *	** Cunnet	Pared

1939 h

[L]

PITTSBURGH Steelers 🐳

Steelers vs. NFL Opponents

[All-Time Record: 523-503-21]

lew York Giants 111

Continued 1944-2004

Steel	lers won 2	, lost 45	, tied	(Home:	14-21-3, Road	d: 15-24)					
	STEELERS	GIANTS			STEELERS	GIANTS			STEELERS	GIANTS	
944	0	23	[L]	1954	3	24	[L]	1964 h	27	24	[W]
945 h	6	34	[L]	1955 h	30	23	[w]	1964	44	17	[W]
945	21	7	[W]	1955	19	17	[W]	1965 h	13	23	[L]
946 h	14	17	[L]	1956	10	38	[L]	1965	10	35	[L]
946	0	7	[L]	1956 h	14	17	[L]	1966 h	34	34	[T]
947	38	21	[W]	1957	0	35	[L]	1966	47	28	[W]
947 h	24	7	[W]	1957 h	21	10	[W]	1967 h	24	27	[L]
948	27	34	[L]	1958	6	17	[L]	1967	20	28	[L]
948 h	38	28	[W]	1958 h	31	10	[W]	1968 h	20	34	[L]
949 h	28	7	[W]	1959 h	16	21	[L]	1969	7	10	[L]
949	21	17	[W]	1959	14	9	[W]	1969 h	17	21	[L]
950 h	7	18	[L]	1950 h	17	19	[L]	1971 h	17	13	[W]
950	17	6	[W]	1960	24	27	[L]	1976	27	0	[W]
951 h	13	13	[T]	1961 h	14	17	[L]	1985	10	28	[L]
951	0	14	[L]	1961	21	42	[L]	1991 h	20	23	[L]
952 h	63	7	[W]	1962 h	27	31	[L]	1994	10	6	[W]
953 h	24	14	[W]	1962	20	17	[W]	2000	10	30	[L]
953	14	10	[W]	1963 h	31	0	[w]	2004	33	30	[W]
954h	6	30	[L]	1963	17	33	[L]				10.0

New York Jets



	STEELERS	JETS			STEELERS	JETS			STEELERS	JETS	
970 h	21	17	[W]	1983	34	7	[w]	1992 h	27	10	[W]
973 h	26	14	[W]	1984	23	17	[W]	2000	20	3	[W]
975	20	7	[w]	1986	45	24	[w]	2001 h	18	7	[W]
977	23	20	[W]	1988	20	24	[L]	2003	0	6	[L
978	28	17	[W]	1989	13	0	[w]	2004 h	17	6	[W
981 h	38	10	[W]	1990	24	7	[w]	2004 h*	20	17	ot[W

	STEELERS	RAIDERS		S	TEELERS	RAIDERS			STEELERS	RAIDERS	
970	14	31	[L]	1975 h**	16	10	[w]	1984	13	7	[W]
972 h	34	28	[W]	1976	28	31	[L]	1990	3	20	[L]
972 h*	13	7	[w]	1976**	7	24	[L]	1994	21	3	[W]
973	17	9	[W]	1977 h	7	16	[L]	1995	29	10	[W]
973*	14	.33	[L]	1980 h	34	45	[L]	2000 h	21	20	[W]
974 h	0	17	[L]	1981	27	30	[L]	2002 h	17	30	[L]
974**	24	13	[W]	1983*	10	38	[L]	2003 h	27	7	[W]
ranchic	a mound from	Oakland to Lo	123.50	e after 1001	andan.			2004 h	24	21	[W]

1933-1950

200	100	
Philadelphia	Eagles	6
ind moved back to Oaklan	d after 199	4 season

Stee	lers won 2	5, lost 46	, tied 3	(Home:	17-19-1, Road	l: 8-25-2, Ne	utral: 1-2	2)			
	STEELERS	EAGLES			STEELERS	EAGLES			STEELERS	EAGLES	
933	6	25	[L]	1939	14	17	[L]	1946	7	10	[L]
934 h	0	17	[L]	1939 h	24	12	[W]	1947 h	35	24	[w]
934	9	7	[W]	1940 h	7	3	[W]	1947	0	21	[L]
935	17	7	[W]	1940	0	7	[L]	1947 h+	0	21	[L]
935 h	6	17	[L]	1941 h	7	10	[L]	1948 h	7	34	[L]
936 h	17	0	[W]	1941	7	7	[T]	1948	0	17	[L]
9361	6	0	[W]	1942 h	14	24	[L]	1949 h	7	38	[L]
937 h	27	14	[w]	1942	14	0	[W]	1949	17	34	[L]
937 h	16	7	[w]	1945 h	3	45	[L]	1950 h	10	17	[L]
9382	7	27	[L]	1945	6	30	[L]	1950	9	7	[w]

PITTSBURGH Steelers

Steelers vs. NFL Opponents

(All-Time Record: 523-503-21

Philadelphia Eagles (3) Continued 1951-2004

[W]

[L]

1964 1964 h

1965

	STEELERS	EAGLES			STEELERS	EAGLES			STEELERS	EAGLES	
1951h	13	34	[L]	1958	31	24	[W]	1965 h	13	47	[[
1951	17	13	[W]	1959	24	28	[L]	1966 h	14	31	It
1952h	25	31	[L]	1959 h	31	0	[W]	1966	23	.27	D
1952	21	26	[L]	1960	7	34	[L]	1967	24	34	[t
1953	7	23	[L]	1960 h	27	21	[w]	1968 h	6	3	[W
1953 h	7	35	[L]	1961	16	21	[L]	1969	27	41	[1
1954	22	24	[L]	1961 h	24	35	[L]	1970	20	30	[1
1955 h	13	7	[W]	1962 h	13	7	[W]	1974 h	27	D	[W
1955	0	24	[L]	1962	26	17	[W]	1979	14	17	[L
1956 h	21	35	[L]	1963	21	21	[T]	1988 h	26	27	[1
1956	7	14	[L]	1963 h	20	20	[T]	1991	14	23	ft

10

20

[L]

[L] 1997

[W]

34

1994h

2000 h

20

23

3

23

26

[L

ot[L

1-Johnstown, Pa., 2-Buffalo, N.Y., 3-Charleston, W.V.

ouie Dame

6

1957h

1958 h

1957



Steel	ers won 6,	lost 17, t	ed 2 (Home: 5-1	5-1, Road: 0-1:	l-1, Neutral:	1-0)				
	STEELERS	RAMS			STEELERS	RAMS			STEELERS	RAMS	
1938	7	13	[L]	1952	14	28	[L]	1978	7	10	[1
1939	14	14	[T]	1955	26	27	[L]	1979***	31	19	[W
1941	14	17	[L]	1956 h	30	13	[W]	1981 h	24	0	[W
1944 h	28	30	[L]	1961	14	24	[L]	1984 h	24	14	[W
1944h	6	33	[L]	1964h	14	26	[L]	1987	21	31	[1
1947 h	. 7	48	[L]	1968	10	45	[L]	1990 h	41	10	[W
1948	14	31	[L]	1971h	14	23	[L]	1993	0	27	I
1949 h	7	7	[1]	1975	3	10	[L]	1996 h	42	6	[v
Franchis	e moved from l	Cleveland to I	os Ange	les after 15	345 season.			2003 h	21	33	[I

San Diego Chargers

Franchise moved to St. Louis after 1994 season,

	STEELERS	CHARGERS			STEELERS	CHARGERS			STEELERS	CHARGERS	
1971h	21	17	[W]	1983 h	26	3	[W]	1993 h	16	3	[1
1972	24	2	[W]	1984 h	52	24	[W]	1994	34	37	1
1973h	38	21	[W]	1985	44	54	(L)	1994 h**	13	17	į
1975	37	0	[W]	1987	20	16	[W]	1995 h	31	16	[V
1976 h	23	0	[W]	1988	14	20	[L]	1996 h	16	3	IV
1977	10	9	[W]	1989 h	20	17	[w]	2000	34	21	D
1979	7	35	[L]	1990 h	36	14	[W]	2003 h	40	24	IV
1980	17	26	[L]	1991 h	26	20	[W]	2005	24	22	[V
1982 h*	28	31	[L]	1992	23	6	[w]				

San Francisco 49ers

Steel	lers won 8,	lost 10 (Home: 3	-5, Road: !	5-5)						
	STEELERS	49ERS			STEELERS	49ERS		13	STEELERS	49ERS	
1951h	24	28	[L]	1968 h	28	45	[L]	1987 h	30	17	[W
1952	24	7	[W]	1973	37	14	[W]	1990	7	27	[1
1954	3	31	[L]	1977 h	27	0	[W]	1993 h	13	24	[1
1958	20	23	[L]	1978	24	7	[W]	1996 h	15	25	[1
1961 h	20	10	[W]	1981 h	14	17	[L]	1999	27	6	[W
1965	17	27	[L]	1984	20	17	[W]	2003	14	30	[1



Steelers vs. NFL Opponents

(All-Time Record: 523-503-21)

ieattle Seahawks

Steel	ers won ?	lost 8 (Hor	ne: 5-2,	Road: 1-6	, Neutral: 1-0	0)					
	STEELERS	SEAHAWKS			STEELERS	SEAHAWKS			STEELERS	SEAHAWKS	
977 h	30	20	[W]	1986	0	30	[L]	1994	13	30	[L]
978 h	21	10	[W]	1987 h	13	9	[W]	1998 h	13	10	[W]
981	21	24	[L]	1991 h	7	27	[L]	1999 h	10	29	[L]
982	0	16	[L]	1992 h	20	14	[w]	2003	16	23	[L]
983	27	21	[W]	1993	6	16	[L]	2005***	21	10	[W]

fampa Bay Buccaneers 🤏

Steel	ers won	, lost 1 (Hor		Road: 4-1	o .						
	STEELERS	BUCCANEERS			STEELERS	BUCCANEERS			STEELERS	BUCCANEERS	
976 h	42	0	[W]	1983 h	17	12	[W]	1998	3	16	[L]
980	24	21	[W]	1989	31	22	[W]	2001	17	10	[W]
eni	nessee	Titans 🥞	•	2.26				2002	17	7	[W]

	STEELERS	TITANS			STEELERS	TITANS			STEELERS	TITANS	
970 h	7	19	[L]	1980	0	6	[L]	1992	29	24	[W]
970	7	3	[W]	1981 h	26	13	[W]	1992 h	21	20	[W]
971 h	23	16	[W]	1981	20	21	[L]	1993	3	23	[L]
971	3	29	[L]	1982	24	10	[W]	1993 h	17	26	[L]
972 h	24	7	[w]	1983	40	28	[W]	1994h	30	14	[w]
972	9	3	[W]	1983 h	17	10	[W]	1994	12	9	ot[W]
973	36	7	[W]	1984 h	35	7	[W]	1995	34	17	[W]
973 h	33	7	[W]	1984	20	23	ot[L]	1995 h	21	7	[W]
974	13	7	[W]	1985 h	20	0	[W]	1996 h	30	16	[W]
974h	10	13	[L]	1985	30	7	[W]	1996	13	23	[L]
975 h	24	17	[w]	1986	22	16	ot[W]	1997 h	37	24	[W]
975	32	9	[W]	1986 h	21	10	[W]	1997	6	16	[L]
976 h	32	16	[W]	1987 h	3	23	[L]	1998 h	31	41	[L]
976	21	0	[W]	1987	16	24	[L]	1998	14	23	[L]
977	10	27	[L]	1988 h	14	34	[L]	1999	10	16	[L]
977h	27	10	[w]	1988	37	34	[W]	1999 h	36	47	[L]
978 h	17	24	[L]	1989	0	27	[L]	2000 h	50	23	[L]
1978	13	3	[W]	1989 h	16	23	[L]	2000	7	9	[L]
1978 h**	34	5	[W]	1989*	26	23	ot[W]	2001 h	34	7	[W]
1979 h	38	7	[W]	1990 h	20	9	[W]	2001	34	24	[W]
979	17	20	[L]	1990	14	34	[L]	2002	23	31	[L]
1979 h**	27	13	[w]	1991 h	26	14	[W]	2002*	31	34	ot[L]
1980 h	31	17	[W]	1991	6	31	[L]	2003	13	30	[L]
ranchis	e moved from	Houston to Te	ennessee	after 1996	season.			2005 h	34	7	[W]

Franchise changed from Oilers to Titans after 1998 season.

Washington	Redskins	As P	1933-1953
------------	----------	------	-----------

	1933	1-19	53	
(Ho	me- 1	9.2	2.1	Ro

	STEELERS	REDSKINS			STEELERS	REDSKINS			STEELERS	REDSKINS	
933 h	6	21	[L]	1939 h	14	21	[L]	1946 h	14	7	[W
933	16	14	[W]	1940 h	10	40	[L]	1947	26	27	[L
934 h	0	7	[L]	1940	10	37	[L]	1947 h	21	14	[W
934	0	39	[L]	1941 h	20	24	[L]	1948	14	17	[L
935 h	6	0	[w]	1941	3	23	[L]	1948 h	10	7	[W
935	3	13	[L]	1942	14	28	[L]	1949 h	14	27	[L
936 h	10	0	[W]	1942 h	0	14	[L]	1949	14	27	[L
936	0	30	[L]	1943 h	14	14	[T]	1950	56	7	[W
937	20	34	[L]	1943	27	14	[W]	1950 h	7	24	[L
937 h	21	13	[W]	1944	20	42	[L]	1951 h	7	22	[L
938 h	0	7	[L]	1945 h	0	14	[L]	1951	20	10	[W
938	0	15	[L]	1945	0	24	[L]	1952 h	24	28	[L
939	14	44	[L]	1946	14	14	[T]	1952	24	23	[W

2006 PLAYERS

PITTSBURGH Steelers

Steelers vs. NFL Opponents (All-Time Record: 523-503-21)

Washington Redskins Continued 1954-2004

HOME

	STEELERS	REDSKINS			STEELERS	REDSKINS			STEELERS	REDSKINS	
1953h	9	17	[L]	1959	27	6	[W]	1966 h	27	33	[L
1953	14	13	[w]	1960	27	27	[T]	1966	10	24	[1
1954h	37	7	[W]	1960 h	22	10	[W]	1967 h	10	15	[L
1954	14	17	[L]	1961 h	20	0	[W]	1968	13	16	[1
1955 h	14	23	[L]	1961	30	14	[W]	1969 h	7	14	[1
1955	17	28	[L]	1962 h	23	21	[W]	1973 h	21	16	[W
1956h	30	13	[w]	1962	27	24	[W]	1979 h	38	7	[W
1956	23	0	[W]	1963 h	38	27	[W]	1985 h	23	30	[1
1957h	28	7	[W]	1963	34	28	[w]	1988	29	30	[1
1957	3	10	[L]	1964 h	0	30	[L]	1991 h	14	41	[1
1958h	24	16	[w]	1964	14	7	[W]	1997 h	14	13	[N
1958	14	14	[T]	1965 h	3	31	[L]	2000 h+	24	3	[W
1959h	17	23	[L]	1965	14	35	[L]	2004 h	16	7	[W

Steelers vs. NFC (Year-by-Year Results from 1970)

1002



AWAY

OVERALL

Taln	0-1	U-E	0-3	1305	0-0	1.0	1-0	1994	1-1	1-1	5.5
1971	1-1	0-1	1-2	1983	1-1	1-1	2-2	1995	1-1	1-1	2-3
1972	1.0	1-1	2-1	1984	2-0	1-1	3-1	1996	1-1	1-1	2-2
1973	2-0	1-0	3-0	1985	1-1	0-2	1.3	1997	1-1	1-1	2-2
1974	2-0	1-0	4-01	1986	2-0	0-2	2-2	1998	2-0	0-2	2-2
1975	1.0	1-1	3.17	1987	1-1	1-1	2-2	1999	2-0	1-0	3.0
1976	0-0	1-1	1-1	1988	1-1	0-2	1-3	2000	1-1	0-1	1-2
1977	2.0	0.0	2-0	1989	1-1	2-0	3-1	2001	2-0	1-0	3-0
1978	2-0	1-1	4-17	1990	2.0	1-1	3-1	2002	1-0-1	1-1	2-1-1
1979	2-0	1-1	4-17	1991	0-2	0-2	0-4	2003	1-1	0-2	1-3
1980	2-0	2-0	4-0	1992	1-1	0-2	1.3	2004	2-0	2-0	4.0
1981	1-1	2-0	3-1	1993	1.1	1-1	2.2	2005	2-0	2-0	5-0
								TOTAL:	46-18-1	30-33	81-52-1

Steelers vs. AFC (Year-by-Year Results from 1970)



⁺ Final Game at Three Rivers Stadium • * Playoff Game • ** AFC Championship Game • *** Super Bowl † Includes Super Bowl Win • † Includes Super Bowl Loss • # Includes Playoffs

PITTSBURGH Steelers

The Last Time

The Last Time the Steelers/Opponent...

OVERTIME GAME WON

By Steelers - Steelers 16, Cleveland 13, 9/29/02

By Opponents - at Baltimore 16, Steelers 13, 11/20/05

Home - Steelers 34, Atlanta 34, 11/10/02

Away - Steelers 35, at Denver 35, 9/22/74

By Steelers - Steelers 41, Cleveland 0, 12/24/05

By Opponents - N.Y. Jets 6, Steelers 0, 12/14/03

KICKOFF RETURNED FOR A TD


By Steelers - Antwaan Randle El (99 yards) at Cincinnati.

By Opponents - Willie Ponder (91 yards) at N.Y. Giants, 12/18/04 PUNT RETURNED FOR A TO

By Steelers - Antwaan Randle El (81 yards) vs. Detroit, 1/1/06 By Opponents - Dennis Northcutt (87 yards) at Cleveland, 11/13/02

INTERCEPTED PASS RETURNED FOR A TO By Steelers - James Farrior [14 yards] at Cincinnati, 11/21/04 By Opponents - Rashean Mathis (41 yards) vs. Jacksonville,

10/16/05



FUMBLE RETURNED FOR A TO

By Steelers - James Harrison (18 yards) vs. Buffalo, 1/2/05 By Opponents - Nate Clements (30 yards) at Buffalo, 1/2/05 PUNT BLOCKED

By Steelers - Chris Fuamatu-Ma'afala vs. Oakland, 9/15/02

By Opponents - D.D. Lewis at Seattle 11/2/03

PUNT BLOCKED FOR A TD

By Steelers - Lance Brown (1 yard recovered by Fred McAfee]at Kansas City, 10/26/98

By Opponents - Frank Minnifield [11 yards] at Cleveland, 11/20/88

FIELD GOAL BLOCKED

By Steelers — Kimo von Oelhoffen at Minnesota, 12/18/05 By Opponent - Orpheus Roye vs. Cleveland, 11/13/05

FIELD GOAL BLOCKED FOR A TO

By Steelers - Bob O'Neill (73 yards) vs. Chicago Cards, 10/13/57 By Opponents - Chris Hudson (68 yards) vs. Jacksonville, 9/22/97

SAFETY SCORED

By Steelers - 12/18/05 at Minnesota (Brad Johnson sacked in end zone by Larry Foote and Joey Porter)

By Opponents — 9/28/03 vs. Tennessee (Maddox sacked in end zone by Rocky Boiman)

TWO 100-YARD RUSHERS IN SAME GAME

By Steelers - 10/26/86 vs. Cincinnati (Earnest Jackson 132, Walter Abercrombie 1091

By Opponents - None

200 YARDS RUSHING

By Steelers - Frenchy Fuqua (218 yards) at Philadelphia. 12/20/70

By Opponents — Fred Taylor (234 yards) vs. Jacksonville, 11/19/00

300 YARDS PASSING

By Steelers — Ben Roethlisberger (386) vs. Cincinnati, 12/4/05 By Opponents — Tom Brady [372] vs. New England, 9/25/05 400 YARDS PASSING

By Steelers - Tommy Maddox (475) vs. Atlanta, 11/10/02 By Opponents - Jon Kitna [411] at Cincinnati, 12/30/01 200 YARDS RECEIVING

By Steelers - Plaxico Burress (253) at Atlanta, 11/10/02 By Opponents - Qadry Ismail (258) vs. Baltimore, 12/12/99 FOUR TO PASSES

By Steelers - Tommy Maddox vs. Atlanta, 11/10/02 By Opponents - Troy Aikman vs. Dallas, 8/30/97

FIVE TO PASSES

By Steelers - Mark Malone vs. Indianapolis, 9/8/85 By Opponents - Brian Sipe at Cleveland, 10/7/79

SIX TD PASSES

By Steelers - N/A

By Opponents - Jim Kelly at Buffalo, 9/8/91

THREE TO RECEPTIONS

By Steelers - Charles Johnson vs. Tennessee, 11/1/98 By Opponents — Qadry Ismail vs. Baltimore, 12/12/99

FOUR TO RECEPTIONS By Steelers - Roy Jefferson vs. Atlanta, 11/3/68 By Opponents - Don Beebe at Buffalo, 9/8/91

THREE TOS RUSHING

By Steelers - Jerome Bettis vs. Detroit, 1/1/06 By Opponents - Arlen Harris vs. St. Louis, 10/26/03

FOUR FIELD GOALS

By Steelers - Jeff Reed at N.Y. Giants, 12/18/04

By Opponents - Mike Vanderjagt at Indianapolis, 11/28/05 FIVE FIELD GOALS

By Steelers - Kris Brown at Cleveland, 11/11/01

By Opponents - Scott Norwood at Buffalo, 9/25/88

SIX FIELD GOALS

By Steelers - Jeff Reed at Jacksonville, 12/1/02

By Opponents — Todd Peterson vs. Seattle, 9/26/99

THREE INTERCEPTIONS By Steelers - Darren Perry at Cleveland, 9/11/94

By Opponents — Dick Anderson (4) at Miami, 12/3/73

FOUR INTERCEPTIONS By Steelers — Jack Butler vs. Washington, 12/13/53 By Opponents — Dick Anderson at Miami, 12/3/73

THREE SACKS

By Steelers - Joey Porter at Cleveland, 12/24/05

By Opponents - Darrin Smith at New Orleans, 10/6/02 FOUR SACKS

By Steelers - Joey Porter at Tampa Bay, 10/21/01

By Opponents - Alfred Williams vs. Cincinnati, 10/16/94 **FIVE SACKS**

By Steelers - Joe Greene at Houston, 12/10/72

By Opponents - N/A

+Phil.-Pitt. Steagles or Card,-Pitt. record *Playoff game

PLAY

900

PITTSBURGH Steelers

Steelers All-Time Roster

A	
Abercrombie, Walter [RB], Baylor	1982-87
Adamchik, Ed [T], Pitt	1967
Adams, Bob [TE], Pacific	1969-71
Adams, Mike [WR], Texas	1997
Adams, Paul [C], Morehead Teachers	1947
Agajanian, Ben [K], New Mexico	1945
Alban, Dick [E], Northwestern	1956-59
Alberghini, Tom [G], Holy Cross	1945
Albrecht, Art [C/DT], Wisconsin	1942
Alderton, John [E], Maryland	1953
Alexander, Brent [S], Tennessee State	2000-03
Allen, Chuck [LB], Washington	1970-71
Allen, Dwane [LB], Santa Ana	1965
Allen, Jim [DB], UCLA	1974-77
Allen, Lou [T], Duke	1950-51
Alley, Don [WR], Adams State	1969
Allred, John [TE], Southern California	2002
Alston, Lyneal [WR], Southern Mississip	pi 1987
Andabaker, Rudy [G], Pitt	1952,54
Anderson, Anthony [RB], Temple	1979
Anderson, Art [T], Idaho	1963
Anderson, Chet [E], Minnesota	1967
Anderson, Fred [DE], Prairie View A&M	1978
Anderson, Gary [K], Syracuse	1982-94
Anderson, Jesse [TE], Miss. State	1992
Anderson, Larry [DB], Louisiana Tech	1978-81
Anderson, Melvin [WR], Minnesota	1987
Anderson, Ralph [DB], W. Texas St.	1971-72
Apke, Steve [LB], Pitt	1987
Arndt, Al [G], South Dakota State	1935
Arndt, Dick [T], Idaho	1967-70
Arnold, David [CB], Michigan	1989
Arnold, Jahine [WR], Fresno State	1996-98
Arnold, Jay [OB], Texas	1941
Artman, Corwan [T], Stanford	1933
Asbury, Willie [B], Kent State	1966-68
Askson, Burt [DE], Texas Southern	1971
Atkinson, Frank [T], Stanford	1963
August, Steve [01], Tulsa	1984
Augusterfer, Gene [B], Catholic U.	1935
Austin, Ocie [DB], Utah State	1970-71
Avery, Steve [FB], Northern Michigan	1994-95
Aydelette, Buddy [QT/C], Alabama	1987
The second secon	

В	
•	
Badar, Rich [OB], North Carolina	1967
Bahr, Matt [K], Penn State	1979-80
Bailey, Henry [WR], UNLV	1997-98
Bailey, Rodney [DE], Ohio State	2001-03
Baker, Conway [T], Centenary	1944**
Baker, Ed [E], Washington State	1953
Baker, John [E], N. Carolina College	1963-67
Baker, Tim [WR], Texas Tech	2001
Baldacci, Lou [B], Michigan	1956
Ballman, Gary [B], Michigan State	1962-66
Balog, Bob [C], Denver	1949-50
Banaszak, John [DE/DT], E. Michigan	1975-81
Bankston, Warren [RB], Tulane	1969-72
Barbolak, Pete [T], Purdue	1949
Barnes, Johnnie [WR], Hampton Unive	rsity 1995
Barnes, Reggie [LB], Oklahoma	1993
Barnett, Tom [B], Purdue	1959-60
Barry, Fred [DB], Boston College	1970
Bartaanen, Jim [C], Michigan	1938
Bartlett, Earl [B], Centre	1939
Basrak, Mike [C], Duquesne	1937-38
Bassi, Dick [G], Santa Clara	1941

Batch, Charlie [OB], Eastern Michigan 2002-05 Battaglia, Marco [TE], Rutgers Battles, Ainsley [S], Vanderbilt Beams, Byron [T], Notre Dame Beasley, Tom [DE/DT], Virginia Tech 1978-83 Beatty, Charles [DB], N. Texas St. 1969-72 1957-61 Beatty, Ed [C], Mississippi Becker, Wayland [E], Marquette Behning, Mark [OT], Nebraska 1986 2001-04 Bell, Kendrell (LB), Georgia Bell, Myron [S], Michigan State 1994-97, 2000-01 Bell, Richard [RB], Nebraska 1976, 78-80 Bell, Theo [WR], Arizona Bentley, Albert [RB], Miami (Fla.) 1992 Bernet, Ed [E], SMU Best, Greg [S], Kansas State 1983 Bettis, Jerome [RB], Notre Dame Bettis, Tom [LB], Purdue Billock, Frank [G], St. Mary's of Minn. 1937 Bingham, Craig [LB], Syracuse 1982-84, 87 Binotto, John [B], Duquesne 1942 Bishop, Don [B], Los Angeles Col. 1958-59 Bishop, Harold [TE], Louisiana State 1998 Bivins, Charles [B], Morris Brown Blackledge, Todd [QB], Penn State 1988-89 Blackwell, Will [WR], San Diego St. Blankenship, Brian [G], Nebraska 1987-91 Blankenship, Greg [LB], Cal. St. [Hay.] Bleier, Rocky [RB], Notre Dame 1968, 1970-80



A COLO	9
Blount, Mel [CB], Southern	1970-83
Bohannon, Fred [5/C8], Mass. Val. St.	1982
Bolkovac, Nick [T], Pitt	1953-54
Bond, Randall [QB], Washington	1939
Bonelli, Ernie [B], Pitt	1946
Bono, Steve [OB], UCLA	1987-88
Booth, Clarence [B], SMU	1944**
Botkin, Kirk [TE], Arkansas	1996-97
Boures, Emil [C/G], Pitt	1982-86
Bova, Tony [E], St. Francis 1942, 43*, 4	4**, 45-47
Bowers, R.J. [RB], Grove City	2001
Bowman, Bill [B], William & Mary	1957
Boyd, Sam [E], Baylor	1939-40
Boyle, Jim [OT], Tulane	1987-88
Boyle, Shorty [E]	1934
Bradley, Ed [LB], Wake Forest	1972-75
Bradshaw, Charles [T], Baylor	1961-66
Bradshaw, Jim [B], Chattanooga	1963-67
Bradshaw, Terry [QB], La. Tech	1970-83
Brady, Jeff [LB], Kentucky	1991
Brady, Pat [B], Nevada	1952-54
Brandau, Art [C], Tennessee	1945-46
Brandt, Jim [B], St. Thomas	1952-54
Bray, Maurice [T], SMU	1935-36
Breedlove, Rod [LB], Maryland	1965-68
Breedon, Bill [B], Oklahoma	1937
Breen, Gene [LB], Virginia Tech	1965-66

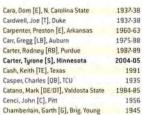
C	
Bykowski, Frank [G], Purdue	1940
Butler, John [B], Tennessee	1943-44
Butler, Jim [B], Edward Waters	1965-67
Butler, Jack [B], St. Bonaventure	1951-59
Butler, Bill [DB/KR], Chattanooga	1961
Burress, Plaxico [WR], Michigan State	2000-04
Burrell, John [E], Rice	1962-64
Burnette, Tom [B], North Carolina	1938
Burnett, Len [DB], Oregon	1961
Burleson, John [G], SMU	1933
Bullocks, Amos [B], Southern Illinois	1966
Bulger, Chester [T], Auburn	1944**
Bukich, Rudy [QB], Southern Cal.	1960-61
Buda, Carl [G], Tulsa	1945
Buckner, Brentson [DE], Clemson	1994-96
Bucek, Felix [G], Texas A & M	1946
Bryant, Hubie [WR], Minnesota	1970
Bruno, John [P], Penn State	1987
Bruney, Fred [B], Ohio State	1956-57
Brundage, Dewey [E], Brigham Young	1954
Brumfield, Jim [RB], Ind. St. [Ind.]	1971
Brumbaugh, Boyd [B], Duquesne	1939-41
Bruener, Mark [TE], Washington	1995-03
Bruder, Henry [QB], Northwestern	1940
Browning, Greg [E], Denver	1947
Brown, William [QB], Texas Tech	1945
Brown, Tom [E], William & Mary	1942
Brown, Larry [TE/OT], Kansas	1971-84
Brown, Lance [CB], Indiana	1998-99
Brown, Kris [K], Nebraska	1999-01
Brown, John [1], Syracuse	1967-72
Brown, J. B. [DB], Maryland	1997
Brown, Ernie [DL], Syracuse	1999
Brown, Ed [QB], San Francisco	1962-65
Brown, Dee [RB], Syracuse	5003
Brown, Dave [DB], Michigan	1975
Brown, Dante [RB], Memphis	2003-04
Brown, Chris [CB/S], Notre Dame	1974-85
Brown, Chad [LB], Colorado	1993-96
Brown, Anthony [T], Utah	1999
Brovelli, Angelo [QB], St. Mary's (Cal.)	1933-34
Broussard, Fed [C], Texas A & M	1955
Brooks, Barrett [T], Kansas State	2003-05
Britt, Ralph [TE], North Carolina State	1987
Britt, Jessie [WR], North Carolina A&T	1986
Irister, Bubby [OB], Northeast La.	1986-92
rewster, Pete [E], Purdue	1959-60
rett, Ed [E], Washington State	1936-37


C	
Cabrelli, Larry [E], Colgate	1943*
Calcagni, Ralph [T], Pennsylvani	a 1947
Caliguire, Dean [G/C], Pittsburgh	1991-92
Call, John [B], Colgate	1959
Calland, Lee [DB], Louisville	1969-72
Calloway, Chris [WR], Michigan	1990-91
Calvin, Tom [B], Alabama	1952-54
Cameron, Paul [B], UCLA	1954
Campbell, Bob [RB], Penn State	1969
Campbell, Don [T], Carnegie Tecl	1939-41
Campbell, Glenn [E], Emporia St	ate 1935
Campbell, John [LB], Minnesota	1965-69
Campbell, Leon [B], Arkansas	1955
Campbell, Ray [LB], Marquette	1958-60
Campbell, Russ [TE], Kansas Sta	ate 1992
Campbell, Scott [QB], Purdue	1984-86
Canale, Rocco [G], Boston Colley	ge 1943*
Capers, Wayne [WR], Kansas	1983-84
Capp, Dick [E], Boston College	1968

^{*}Steelers combined with Philadelphia Eagles **Steelers combined with Chicago Cardinals. Current players in bold

PITTSBURGH Steelers 🐳

Steelers All-Time Roster





Chandnois, Lynn (B), Mich. State	1950-56
Cheatham, Ernest [T], Loyola	1954
Cherry, Edgar [B], Hardin-Simmons	1939
Cherundolo, Chuck [C], Penn State 194	
Christy, Dick [B], N. Carolina State	1958
Cibulas, Joe [T], Duquesne	1945
Ciccone, Ben [C], Duquesne	1934-35
Cichowski, Gene [B], Indiana	1957
Cifelli, Gus [T], Notre Dame	1954
Cifers, Bob [OB], Tennessee	1947-48
Clack, Jim [C/G], Wake Forest	1971-77
Clancy, Kendrick [NT], Mississippi	2000-04
Clark, Jim [B], Pitt	1933-34
Clark, Mike [K], Texas A & M	1964-67
Clark, Reggie [LB], North Carolina	1994
Clark, Spark [RB], Akron	1987
Clayton, Harvey [CB], Florida State	1983-86
Clement, Henry [E], North Carolina	1961
Clement, John [B], SMU	1946-48*
Cline, Jackie [DE], Alabama	1987
Cline, Tony [TE], Stanford	1999
Clinkscales, Joey [WR], Tennessee	1987-88
Cobb, Marvin [DB], Southern Cal.	1970
Codie, Nakia [S], Baylor	2000
Colclough, Ricardo [CB], Tusculum	2004-05
Cole, Robin [LB], New Mexico	1977-87
Cole, Terry [B], Indiana	1970
Coleman, Andre [WR], Kansas St.	1997-98
Collier, Mike [RB], Morgan State	1975
Collier, Reggie [OB], So, Mississippi	1987
	8-81,83-84
Combs, Chris [DE], Duke	2000-01
Compagno, Tony [B], St. Mary's of Calif	
Compton, Dick [E], McMurry	1967-68
Condit, Merlyn [B], Carnegie Tech	1940,46
Conley, Steve [LB], Arkansas	1996-98
Conn, Dick [DB], Georgia	1974
Connelly, Mike [C], Utah State	1968
Conrad, Chris [1], Fresno State	1998-99
Conti, Enio [G], Bucknell	1943*
	941, 45-46
Cooper, Adrian [TE], Oklahoma	1991-93
Cooper, Sam [T], Geneva	1933
Cardileone, Lou [G], Clemson	1962-63
Corley, Anthony [RB], Nevada-Reno	1984

Coronado, Bob [E], Pacific Cotton, Russell [B], Texas Mines 1942 Courson, Steve [G], South Carolina 1978-83 1987 Cousino, Brad [LB], Miami (0.) 1954 Craft, Russ [B], Alabama Cregar, William [G], Holy Cross 1947-48 Crennel, Carl [LB], W. Va. 1970 Critchfield, Larry [6], Grove City 1933 Croft, Winfield [G], Utah 1936 Cropper, Marshall [E], Maryland 1962-69 Cunningham, Bennie [TE], Clemson 1976-85 Currivan, Don [E], Boston College Curry, Roy [B], Jackson State 1999, 2000-04 Cushing, Matt [TE], Illinois Cuthbert, Randy [RB], Duke

Cuthbert, Randy [RB], Duke	1993-94
D	
Dafney, Bernard, [OL], Tennessee	1996
Daigle, Anthony [RB], Fresno State	1994
Dailey, Ted [E], Pitt	1933
Daniel, Willie [B], Miss, State	1961-66
Davenport, Charles [WR], N. C. State	1992-94
Davidson, Bill [B], Temple	1937-39
Davidson, Kenny [DE], Louisiana State	1990-93
Davis, Art [B], Mississippi State	1956
Davis, Charlie [DT], TCU	1974
Davis, Dave [WR], Tennessee State	1973
Davis, Henry [LB], Grambling	1970-73
Davis, Lorenzo [WR], Youngstown State	1990
Davis, Paul [QB], Otterbein	1947-48
Davis, Robert [E], Penn State	1946-50
Davis, Russell [RB], Michigan	1970-83
Davis, Sam [G], Allen	1967-79
Davis, Steve [RB], Delaware State	1972-74
Dawkins, Tommy [DE], Appalachian Stat	
Davis, Travis [S], Notre Dame	1999
Dawson, Dermontti [C], Kentucky	1988-00
Dawson, Len [08], Purdue	1957-59
DeCarbo, Nick [G], Duquesne	1933
DeCarlo, Art [B], Georgia	1953
Deloplaine, Jack [RB], Salem (W.Va.)	
and the desired to be a second of the second	1961
Demko, George [T], Appalachian St.	1934
Dempsey, John [T], Bucknell	
DePascal, Carmine [E], Wichita	1945
DePaul, Henry [G], Duquesne	1945
Derby, Dean [B], Washington	1957-61
Dess, Darrell [G], N. Carolina State	1958
Dial, Buddy [E], Rice	1959-63
Dickey, Charlie [G], Arizona	1987
Dicus, Chuck [WR], Arkansas	1973
Didio, Mark [WR], Connecticut	1992
Dirden, Johnnie [WR], Sam Houston St.	1981
Dockery, John [DB], Harvard	1972-73
Dodril, Dale [G], Colorado A & M	1951-59
Dodson, Les [B], Mississippi	1941
Doehring, John [B]	1935
Doering, Chris [WR], Florida	2003-04
Dolly, Dick [E], West Virginia	1941-45
Doloway, Cliff [E], Carnegie Tech	1935
Donelli, Allan [B], Duquesne	1941-42
Donnalley, Rick [C-G], North Carolina	1982-83
Dornbrook, Thom [G-C], Kentucky	1979
Dauds, Forrest [T], W & J	1933-35
Dougherty, Bob [LB], Kentucky	1958
Douglas, Bob [B], Kansas State	1938
Doyle, Dick [B], Ohio State	1955
Doyle, Ted [T], Nebraska 1938-42,	
Drulis, Al [B], Temple	1947
Druschel, Rick [G-OT], No. Car. St.	1974

Dudley, Bill [B], Virginia Duffy, Roger [C-G], Penn State 1998-01 Dugan, Len [C], Wichita 1939 Duggan, Gil [T], Oklahoma 1944** 1945 Duhart, Paul [B], Florida Dunaway, Craig [TE], Michigan 1973 Dungy, Tony [DB], Minnesota 1977-78 Dunn, David [WR], Fresno State 1998 Dunn, Gary [DT-NT], Miami (Fla.) 1977-87 Dutton, Bill [B], Pitt 1946

E	
Eaton, Vic [OB], Missouri	1955
Echols, Terry [LB], Marshall	1984
Edge, Shayne [P], Florida	1996
Edwards, Dave [S], Illinois	1985-87
Edwards, Troy [WR], Louisiana Tech	1999-01
Edwards, Glen [DB], Florida A & M	1971-77
Elder, Donnie [CB], Memphis State	1986
Elliott, Jim [K], Presbyterian	1967
Ellstrom, Marv [B], Oklahoma	1935
Elter, Leo [B], Duq. and Villa. 1953	-54, 58-59
Emmons, Carlos [LB], Arkansas State	1996-99
Engebretsen, Paul [G], Northwestern	1933
Engles, Rick [P], Tulsa	1987
Erenberg, Rich [RB]. Colgate	1984-86
Essex, Trai [T], Northwestern	2005
Evans, Donald [DE], Kentucky	1990-93
Eyans, Jon [E], Oklahoma A & M	1958
Evans, Ray [0B], Kansas	1948
Everett, Thomas [FS], Baylor	1987-91

F	
Faneca, Alan [G], Louisiana State	1998-05
Farquhar, John [TE], Duke	1996
Farrar, Venice [B], N. Carolina State	1938-39
Farrior, James [LB], Virginia	2002-05



- 1 ×	
Farrell, Ed [B], Muhlenberg	1938
Farris, Kris [T], UCLA	1999
Farroh, Shipley [GB], Iowa	1938
Faumui, Taase [DL], Hawaii	1994-95
Feher, Nick [G], Georgia	1955
Feniello, Garry [6], Wake Forest	1947
Ferguson, Bob [B], Ohio State	1962-63
Ferry, Lou [T], Villanova	1952-55
Fiala, John [LB], Washington	1998-02
Fife, Ralph [C], Pitt	1946
Figures, Deon [CB], Colorado	1993-96
Fike, Dan [OL], Florida	1993
Filchock, Frank [QB], Indiana	1938
Finks, Jim [QB], Tulsa	1949-55
Finn, Mike [OT], Ark,-Pine Bluff	1993
Fisher, Doug [LB], San Diego State	1969-70
Fisher, Everett [B], Santa Clara	1940
Fisher, Ray [T], Eastern Illinois	1959
Fiske, Max [B], DePaul	1936-39
Flanagan, Dick [G], Ohio State	1953-55
Flowers, Erik [DE], Louisiana State	2003
Flowers, Lee [DB], Georgia Tech	1995-02
Foggie, Fred [CB], Minnesota	1994

PITTSBURGH Steelers

Steelers All-Time Roster

Fullerton, Ed [B], Maryland	1953
Fuller, Randy, [DB], Tennessee State	1995-97
Fugler, Dick [T], Tulane	1952
Fuamatu-Ma'afala, Chris [RB], Utah	1998-02
Frketich, Len [T], Penn State	1945
French, Ernest [5], Alabama A&M	1972
Freeman, Lorenzo [NT/DT], Pitt	1987-90
Frazier, Andre [LB], Cincinnati	2005
Frank, Joe [T], Georgetown	1943*
Francis, Sam [B], Nebraska	1939
Fournet, Sid [G], LSU	1957
Foster, Barry [RB], Arkansas	1990-94
Foruria, John [B], Idaho	1967-68
Fordham, Todd [T], Florida State	5003
Ford, Moses [WR], Fagetteville State	1987
Ford, Henry [B], Pitt	1956
Ford, Darryl [LB], New Mexico State	1992
Foote, Larry [LB], Michigan	2002-05
Foltz, Vernon [C], St. Vincent	1945
Folkins, Lee [E], Washington	1965



Fuqua, John [B], Morgan State 1970-76 Furness, Steve [DT], Rhode Island 1972-80


Sage, Bob [B], Clemson	1949-50
Sagner, Larry [G], Florida	1966-69
Sammon, Kendall [OL], Pittsburg State	1992-95
Sandy, Wayne [T], Auburn	1999-02
Saona, Bob [T], Wake Forest	1953-56
Sarnaas, Wilford [B], Minnesota	1946-48

bagner, carry [6], rionida	1300-03
Gammon, Kendall [OL], Pittsburg Stat	e 1992-95
Gandy, Wayne [T], Auburn	1999-02
Gaona, Bob [T], Wake Forest	1953-56
Garnaas, Wilford [B], Minnesota	1946-48
Gardocki, Chris [P], Clemson	2004-05
Garrett, Reggie [WR], Eastern Michiga	n 1974-75
Garrity, Gregg [WR], Penn State	1983
Gary, Keith [DE], Oklahoma	1983-88
Gasparella, Joe [OB], Notre Dame	1948, 50-51
Gauer, Charles [E], Colgate	1943*
Geason, Cory [TE], Tulane	2000,01
Gentry, Byron [G], Southern Cal.	1937-39
George, Matt [K], Chapman	1998
Gerela, Roy [PK], New Mexico State	1971-78
Geri, Joe [B], Georgia	1949-51
Gibson, Oliver [DT], Notre Dame	1995-98
Gildea, John [OB], St. Bonaventure	1935-37
Gildon, Jason [LB], Oklahoma State	1994-03
Gillespie, Scoop [RB], William Jewell	1984
Gilliam, Joe [QB], Tennessee State	1972-1975
Girard, Earl [B], Wisconsin	1957
Glamp, Joe [B], LSU	1947-49
Glass, Glenn [B], Tennessee	1962-63
Glass, Park [C], Westminster	1947
Glatz, Fred [E], Pitt	1956
Glick, Gary [B], Colorado A & M	1956-59
Goff, Clark [T], Florida	1940
Goldsmith, Bill [C], Emporia Tchrs	1947
Gonda, George [B], Duquesne	1942
Gonzalez, Pete [OB], Pittsburgh	1998-99

Goodman, John [DE/DT], Oklahoma	1981-8
Goodson, John [P], Texas	198
Gorinski, Walt [B], LSU	194
Gothard, Preston [TE], Alabama	1985-8
Gowdy, Cornell [CB], Morgan State	1987-8
Grabowski, Ted [C], Duquesne	1939-4
Graff, Nell [08], Wisconsin	1976-7
Graham, Jeff [WR], Ohio State	1991-9
Graham, Ken [DB], Washington State	197
Graham, Kent [OB], Ohio State	200
Gravelle, Gordon [OT], Brigham Young	1972-7
Graves, Ray [C], Tennessee	1943
Graves, Tom [LB], Michigan State	197
Gray, Sam [E], Tulsa	1946-4
Grebinski, Ted [C], Duquesne	1939-4
Green, Bob [K], Florida	1960-6
Green, Eric [TE], Liberty	1990-9
Greene, Joe [DT], N. Texas State	1959-8
Greene, Kevin (LB), Auburn	1993-9
Greene, Tracy [TE], Grambling	199
Greeney, Norm [G], Notre Dame	1934-3
Greenwood, L.C. [DE], Ark. AM&N	1969-8
Griffin, Larry [CB/S], North Carolina	1987-9
Grigas, John [B], Holy Cross	1944*
Gros, Earl [B], LSU	1967-6
Grossman, Randy [TE], Temple	1974-8
Gunderman, Bob [B], Virginia	195
Gunnels, Riley [T], Georgia	1956-6

H	
Hackney, Elmer [B], Kansas State	1941
Haggans, Clark [LB], Colorado State	2000-05
Haggerty, Mike [G], Miami	1967-70
Haines, Byron [B], Washington	1937
Hairston, Russell [WR], Kentucky	1987
Haley, Dick [B], Pitt	1961-64
Hall, Delton [CB], Clemson	1987-91
Hall, Ron (B), Missouri Valley	1959
Haller, Alan [CB], Michigan State	1992,93
Ham, Jack [LB], Penn State	1971-82
Hampton, Casey [NT], Texas	2001-05
Hanlon, Bob [B], Loras	1949
Hanneman, Craig [DE], Oregon State	1972-73
Hanratty, Terry [OB], Notre Dame	1969-75
Hanson, Tom [8], Temple	1938
Harkey, Lem [B], Emporia	1955
Harper, Maurice [C], Austin	1941
Harris, Bill [E], Hardin-Simmons	1937
Harris, Franco [RB], Penn State	1972-83
Harris, Lou [B], Kent State	1968
Harris, Tim [RB], Washington St.	1983
Harrison, Arnold [LB], Georgia	2005
Harrison, James [LB], Kent State 20	002, 04-05
Harrison, Nolan [DE], Indiana	1997-99
Harrison Reggie [RB], Cincinnati	1974-77
Harrison, Richard [E], Boston College	1954
Harrison, Robert [LB], Oklahoma	1964
Hartings, Jeff [C], Penn State	2001-09
Hartley, Howard [B], Duke	1949-57
Haselrig, Carlton [G], Pitt-Johnstown	1990-93
Hastings, Andre [WR], Georgia	1993-98
Hawkins, Courtney [WR], Michigan St.	1997-00
Hawthorne, Greg [RB], Baylor	1979-83
Hayduk, Henry [G], Wash. State	1935
Hayes, Dick [LB], Clemson 1	959-60,62
Hayes, Jonathan [TE], Iowa	1994-96
Haynes, Verron [RB], Georgia	2002-0
Hays, George [E], St. Bonaventure	1950-52
Hebert, Ken [E & K], Houston	1968


legarty, Bill [T], Villanova	1953
feld, Paul [QB], San Jose State	1954
(eller, Warren [B], Pitt	1934-36
fenderson, Jon [B], Colorado State	1968-69
fendley, Dick [OB], Clemson	1951
fenry, Kevin [DE], Mississippi State	1993-00
lenry, Mike [LB], Southern Cal.	1959-61
lenry, Urban [T], Georgia Tech.	1964
fensley, Dick [E], Kentucky	1952
fenson, Ken [C], TCU	1965
Henton, Anthony [LB], Troy State	1986, 88
lewitt, Bill [E], Michigan	1943*
fickey, Howard [E], Arkansas	1941
fill, Derek [WR], Arizona	1989-90
fill, Harlon [E], Florence State	1962
Hill, Jim [B], Tennessee	1955
Hillebrand, Jerry [LB], Colorado	1968-70
Hilton, John [E], Richmond	1965-69
lines, Glen Ray [OT], Arkansas	1973
Hinkle, Bryan [LB], Oregon	1982-93
linkle, John [B], Syracuse	1943*
Hinnant, Mike [TE], Temple	1988-89
linte, Hale [E], Pitt	1942
Hinton, Chuck [T], N. Car. College	1964-71
Hipps, Claude [B], Georgia	1952-53
loague, Joe [B], Colgate	1941-42, 46
loak, Dick [B], Penn State	1961-70
lael, Bob [G], Minnesota	1935
Hoffmann, Dave [LB], Washington	1993
Hogan, Darrell [G], Trinity-Texas	1949-53
loge, Merril [RB], Idaho State	1987-93
Hohn, Bob [B], Nebraska	1965-69
Hoke, Chris [DT], Brigham Young	2001-05
Holcomb, Bill [T], Texas Tech	1937
Holler, Ed [LB], South Carolina	1964
Holliday, Corey [WR], North Carolina	1995-97
Hollingsworth, Joe [B], E. Kan. State	1949-51
Holm, Bernard [B], Alabama	1933
Holmer, Walt [B], Northwestern	1933
Holmes, Earl [LB], Florida A&M	1996-01
EW	



Holmes, Emie [DT], Texas Southern	1972-77
Holmes, Mel [OT], N. Carolina A & T	1971-73
Hood, Frank [B], Pitt	1933
Hope, Chris [S], Florida State	2002-05
Hornick, Bill [T], Tulane	1947
Howe, Garry [NT], Colorado	1992
Howe, Glen [OT], So. Mississippi	1985
Hubbard, Cal [T], Geneva & Centenary	1936
Hubka, Gene [B], Bucknell	1947
Huff, Alan [NT], Marshall	1987
Hughes, David [RB], Boise State	1986
Hughes, Dennis [TE], Georgia	1970-71
Hughes, Dick [B], Tulsa	1957
Hughes, George [G], Wm. & Mary	1950-54
Hunter, Art [C], Notre Dame	1965
Huntley, Richard [RB], Winston-Salem State	1998-00
and the feet A	

^{*}Steelers combined with Philadelphia Eagles **Steelers combined with Chicago Cardinals. Current players in bold





Ilkin, Tunch [OT], Indiana State	1980-92	
Itzel, John [B], Pitt	1945	
Ivy, Frank [E], Oklahoma	1940	
Iwuoma, Chidi [CB], California	2002-05	
Izo, George [QB], Notre Dame	1966	

J	
Jackson, Alonzo [LB], Florida State	2003-04
Jackson, Earnest [RB], Texas A&M	1985-8
Jackson, John [OT], Eastern Kentucky	1988-9
Jackson, Lenzie [WR], Arizona State	2001-0
James, Dan [T], Ohio State	1960-6
Janecek, Clarence [G], Purdue	1933, 3
Jansante, Val [E], Duquesne	1946-5
Jarvi, Toimi [B], Northern Illinois	194
Jecha, Ralph [G], Northwestern	195
Jefferson, Roy [E], Utah	1965-69
Jelley, Tom [E], Miami	195
Jenkins, A.J. [LB/DE], Cal State-Fullerton	1989-9
Jenkins, John [S], Pittsburgh	199
Jenkins, Ralph [C], Clemson	194
Jeter, Tony [E], Nebraska	1966, 6
Johnson, Bill [DE], Michigan State	1995-9
Johnson, Charles [WR], Colorado	1994-9
Johnson, David [CB], Kentucky	1989-93
Johnson, Jason [WR], Illinois State	1979
Johnson, John Henry [B], St. Mary's	
(Cal.) and Arizona State	1960-65
Johnson, Malcolm [WR], Notre Dame	1999-0
Johnson, Norm [PK], UCLA	1995-97
Johnson, Ron [CB], Eastern Michigan	1978-8
Johnson, Tim [DE/DT], Penn State	1987-8
Johnson, Troy [WR], Southern	198
Johnston, Chet [B], Elmhurst & Marquette	1939-4
Johnston, Rex [B], Southern Cal.	1960
Jones, Aaron [DE/LB], E. Kentucky	1988-93
Jones, Art [B], Richmond	1941, 45
Jones, Bruce [SS], Northern Alabama	198
Jones, Donta [LB], Nebraska	1995-98
Jones, Gary [S], Texas A&M 1990-	91,93-9
Jones, George [RB], San Diego St.	1997
Jones, Jim [G], Notre Dame	2004
Jones, Mike [LB], Missouri	2001,03
Jones, Victor [FB], Louisiana State	1993-9
Jordan, Darin [LB], Northeastern	1988
Jorden, Tim [TE], Indiana	1992-93

K	
Kahler, Royal [T], Nebraska	1941
Kakasic, George [G], Duquesne	1936-39
Kalina, Dave [WR], Miami [Fla.]	1970
Kalis, Todd [G], Arizona State	1994
Kapele, John [T], Brigham Young	1960-62
Kaplan, Phil [G], Miami (Fla.)	1947

Karcis, John [B], Carnegie Tech	1936-38
Karets, Joe	
Carpowich, Ed [T], Catholic U.	1936-39
Karras, Ted [T], Indiana	1958-59
Kase, George [G], Duquesne	1939
Kavel, George [B], Carnegie Tech	1934
Keating, Tom [DT], Michigan	1973
Keisel, Brett [DE], Brigham Young	2002-05
Keith, Craig [TE], Lenoir-Rhyne	1993-94
Kelley, Jim [E], Notre Dame	1964
Kellum, Marv [LB], Wichita State	1974-76
Kelsay, Chad [LB], Nebraska	1999
Kelsch, Mose [B], Christian	1933-34
Kemoeatu, Chris [G], Utah	2005
Kemp, Jack [OB], Occidental	1957
Kemp, Ray [T], Duquesne	1933
Kenerson, John [G], Kentucky State	1962
Kerkorian, Gary [OB], Stanford	1952
Keys, Brady [B], Colorado State	1961-67
Cichefski, Walt [E], Miami 1	940-42, 44**
(ielbasa, Max [B], Duquesne	1946
Gesling, Walt [G], St. Thomas	1937-38
Kiick, George [B], Bucknell	1940, 45
(illorin, Pat [C], Syracuse	1966
Glroy, Frank [T], Temple	1943*
Kimble, Frank [E], West Virginia	1945
(ing, Carlos [FB], North Carolina Stat	te 1998
(ing, Phil [B], Vanderbilt	1964
Circhner, Mark [OT], Baylor	1973
(irk, Ken [LB], Mississippi	1960
Cirkland, Levon [LB], Clemson	1992-00
Kirschke, Travis [DL], UCLA	2004-05
Kish, Ben [B], Pitt	1943*
Kissell, Ed [B], Wake Forest	1952-54
(lapstein, Earl [T], Pacific	1946
Klein, Dick [T], Iowa	1961
(lumb, John [E], Washington State	1940
(nox, Darryl [LB], UNLV	1987
Kohrs, Bob [LB], Arizona State	1981-85
Kolb, Jon [OT], Oklahoma State	1969-81
Kolberg, Elmer [E], Oregon State	1941
Kolodziejski, Chris [TE], Wyoming	1984
Kondria, John [T], St. Vincent	1945
Kortas, Ken [T], Louisville	1965-68
Kosanovich, Bronco [C], Penn State	1947
(oshlap, Jules [B], Georgetown	2010
	1945
Kotite, Dick [15], Wagner	1945
Kotite, Dick [TE], Wagner Kottler, Martin [B], Centre	
Koute, DICK [15], Wagner Kottler, Martin [8], Centre Kranchick, Matt [TE], Penn State	1968
Kottler, Martin [B], Centre Kranchick, Matt [TE], Penn State	1968 1933 2004-05
Kottler, Martin [8], Centre Kranchick, Matt [TE], Penn State Kreider, Dan [FB], New Hampshire	1968 1933
Kottler, Martin [B], Centre Kranchick, Matt [TE], Penn State Kreider, Dan [FB], New Hampshire Kresky, Joe [G], Wisconsin	1968 1933 2004-05 2000-05 1935
Kottler, Martin [B], Centre Kranchick, Matt [TE], Penn State Kreider, Dan [FB], New Hampshire Kresky, Joe [G], Wisconsin Kriewaldt, Clint [LB], WiscStevens Po	1968 1933 2004-05 2000-05 1935 pint 2003-05
Kottler, Martin [B], Centre Kranchick, Mart [TE], Penn State Kreider, Dan [FB], New Hampshire Kresky, Joe [G], Wisconsin Kriewaldt, Clint [LB], WiscStevens Pc Krisher, Bill [G], Oklahoma	1968 1933 2004-05 2000-05 1935
Kottler, Martin [B], Centre Kranchick, Mart [TE], Penn State Kreider, Dan [FB], New Hampshire Kresky, Joe [G], Wisconsin Kriewaldt, Clim [LB], WiscStevens Po Krisher, Bill [G], Oklahoma Kruczek, Mike [OB], Boston College	1968 1933 2004-05 2000-05 1935 Dint 2003-05 1958 1976-79
Cottler, Martin [8], Centre Kranchick, Mart [18], Penn State Kreider, Dan [F8], New Hampshire Kresky, Joe [6], Wisconsin Kriewaldt, Clint [L8], WiscStevens Po Krisher, Bill [6], Kulshoma Kruczek, Mike [08], Boston College Krupa, Joe [01], Purdue	1968 1933 2004-05 2000-05 1935 pint 2003-05 1958
Kottler, Martin [8], Centre Kranchick, Mart [TE], Penn State Kreider, Dan [FB], New Hampshire Kresky, Joe [6], Wisconsin Kriewaldt, Clint [LB], WiscStevens Po Krisher, Bill [6], Oklahoma Kruczek, Mike [0B], Boston College Krutko, Larry [RB], West Virginia	1968 1933 2004-05 2000-05 1935 2010 2003-05 1958 1976-79 1956-64
Kottler, Martin [8], Centre Kranchick, Matt [1E], Penn State Kreider, Dan [F8], New Hampshire Kresky, Joe [6], Wisconsin Kriewaldt, Clint [L8], WiscStevens Po Krisher, Bill [6], Oklahoma Kruczek, Mike [08], Boston College Krutho, Larry [R8], West Virginia Kurpeikös, Justin [L8], Penn State	1968 1933 2004-05 2000-05 1935 2010 2003-05 1958 1976-79 1956-64 1958-60
Cottler, Martin [8], Centre Kranchick, Matt [TE], Penn State Kreider, Dan [FB], New Hampshire Kresky, Joe [6], Wisconsin Kriewaldt, Clint [LB], WiscStevens Pot Krisher, Bill [6], Oklahoma Kruczek, Mike [0B], Boston College Krutko, Larry [RB], West Virginia Kurpeikis, Justin [LB], Penn State Kurrasch, Roy [E], UCLA	1968 1933 2004-05 2000-05 1935 2010 2003-05 1958-64 1958-64 1958-60 2001-02
Cottler, Martin [8], Centre (rranchick, Mart [1E], Penn State (rreider, Dan [FB], New Hampshire (rresky, Joe [6], Wisconsin (rriewaldt, Clint [18], WiscStevens Pot (rrisher, Bill [6], Oklahoma (ruczek, Mike [08], Boston College (rutko, Larry [R8], West Virginia (xutpeikis, Justin [18], Penn State (xurasch, Roy [E], UCLA (varasch, Roy [E], UCLA (vaternik, Cvonimir [6], Kansas	1968 1933 2004-05 2000-05 1935 2003-05 1956-79 1956-64 1958-60 2001-02
Cottler, Martin [8], Centre Kranchick, Matt [TE], Penn State Kreider, Dan [FB], New Hampshire Kresky, Joe [6], Wisconsin Kriewaldt, Clint [LB], WiscStevens Pot Krisher, Bill [6], Oklahoma Kruczek, Mike [0B], Boston College Krutko, Larry [RB], West Virginia Kurpeikis, Justin [LB], Penn State Kurrasch, Roy [E], UCLA	1968 1933 2004-05 2000-05 1935 2003-05 1956-79 1956-64 1958-60 2001-02
Kottler, Martin [8], Centre Kranchick, Matt [1E], New State Kreider, Dan [F8], New Hampshire Kresky, Joe [6], Wisconsin Kriewaldt, Clint [L8], WiscStevens Po Krisher, Bill [6], Oklahoma Kruczek, Mike [08], Boston College Kruth, Mike [08], Boston College Krutho, Larry [R8], West Virginia Kurpeiküs, Justin [L8], Penn State Kurrasch, Roy [E], UCLA Kvaternik, Cvonimir [6], Kansas	1968 1933 2004-05 2000-05 1935 2003-05 1956-79 1956-64 1958-60 2001-02
Cottler, Martin [8], Centre (rranchick, Mart [1E], Penn State (rreider, Dan [FB], New Hampshire (rresky, Joe [6], Wisconsin (rriewaldt, Clint [18], WiscStevens Pot (rrisher, Bill [6], Oklahoma (ruczek, Mike [08], Boston College (rutko, Larry [R8], West Virginia (xutpeikis, Justin [18], Penn State (xurasch, Roy [E], UCLA (varasch, Roy [E], UCLA (vaternik, Cvonimir [6], Kansas	1968 1933 2004-05 2000-05 1935 2010 2003-05 1956-64 1956-60 2001-02 1948 1934

L	
Lach, Steve [B], Duke	1946-47
LaCrosse, Dave [LB], Wake Forest	1987
Ladygo, Pete [G], Maryland	1952,54
Lajousky, Bill [G], Catholic U.	1936
Lake, Carnell [SS], UCLA	1989-98
Lamas, Joe [G], Mount St. Mary's	1942
Lambert, Frank [K], Mississippi	1965-66
Lambert, Jack [LB], Kent State	1974-84
and the second of the San Albertain	3

Lantz, Montgomery [C], Grove City	1933
Lanza, Chuck [C], Notre Dame	1988-89
Larose, Dan [T], Missouri	1964
Lassann, Lou [E], Western Maryland	1938
Lasse, Dick [LB], Syracuse	1958-59
Lattner, John [B], Notre Dame	1954
Laux, Ted [B], St. Joseph of Penna.	1943*
Law, Hubbard [C], Sam Houston	1942,45
Lawrence, Ben [G], Indiana (Pa.)	1987
Layne, Bobby [OB], Texas	1958-62
Lea, Paul [T], Tulane	1951
Leahy, Bob [QB], Emporia State	1971
Leahy, Gerald [T], Colorado	1957
Lee, Bernard [B], Villanova	1938
Lee, Danzell [TE], Lamar	1987
Lee, Greg [DB], Arkansas State	1988
Lee, Herman [T], Florida A & M	1957
Lee, John [B], Carnegie Tech	1939
Leftridge, Dick [B], West Virginia	1966
Lemek, Ray [G], Notre Dame	1962-65
Lester, Tim [FB], Eastern Kentucky	1995-98
Letsinger, Jim [G], Purdue	1933
Levanti, Lou [G], Illinois	1951-52
Levey, Jim [B]	1934-36
Lewis, Frank [WR], Grambling	1971-77
Lewis, Joe [T], Compton Junior	1958-60
Liddick, Dave [T], George Washington	1957
Lind, Mike [8], Notre Dame	1965-66
Lipps, Louis [WR/KR], So. Mississippi	1984-91
Lipscomb, Gene [T]	1961-62
Little, David [LB], Florida	1981-92
Littlefield, Carl [B], Wash. State	1939
Lloyd, Greg [LB], Fort Valley State	1988-97
Lockett, Charles [WR], Long Beach St.	1987-88
Logan, Charles [E], Northwestern	1964
Logan, Mike [S], West Virginia	2001-05



Long, Bill [E], Oklahoma A & M	1949-50
Long, Terry [G], East Carolina	1984-91
Longnecker, Ken [T], Lebanon Val.	1960
Looney, Don [E], TCU	1941-42
Lott, John [C/G], North Texas State	1987
Loud, Kamil [WR], Cal-Poly San Luis O	bispo 2000
Love, Duval [G], UCLA	1992-94
Lowe, Reggie [LB], Troy State	1999
Lowther, Russ [B], Detroit	1945
Lucas, Jeff [OT], West Virginia	1987
Lucente, John [B], W. Virginia	1945
Luna, Bob [B], Alabama	1959
Lusteg, Booth [K], Connecticut	1968
Lyons, Mitch [TE], Michigan State	1997-99
M	

M		
Mack, Red [B], Notre Dame	1961-63, 65	
Mack, Rico [LB], Appalachian State	1993	
Mackrides, Bill [0B], Nevada	1953	
Maddox, Tommy [0B], UCLA	2001-05	




Magac, Mike [G], Missouri	1965-66
Magulick, George [B], St. Francis	1944**
Maher, Francis [B], Toledo	1941
Malkovich, Joe [C], Duquesne	1935
Mallick, Francis [T]	1965
Malone, Mark [QB], Arizona State	1980-87
Mandich, Jim [TE], Michigan	1978
Mansfield, Ray [C], Washington	1964-76
Manske, Edgar [E], Northwestern	1938
Manuel, Rod [DE], Oklahoma	1997-98
Maples, Bob [C], Baylor	1971
Maras, Joe [C], Duquesne	1938-40
Marchi, Basilio [C], NYU	1934
Marchibroda, Ted [QB], St. Bon'ture & Detro	
Marion, Jerry [B], Wyoming	1967
Marker, Henry [B], W. Virginia	1934
Markland, Jeff [TE], Illinois	1988
Marotti, Lou [G], Toledo	1944**
Marsh, Curtis [WR], Utah	1997
Martha, Paul [B], Pitt	1964-69
Martin, John [B], Oklahoma	1944
Martin, Tee [QB], Tennessee	2000-01
Martin, Vernon [B], Texas	1942, 44**
Masters, Bob [B], Baylor	1939, 43*
Masters, Walt [B], Penn	1944**
Mastrangelo, John [6], Notre Dame	1947-48
Materic, Ed [B], Pitt	1936
Matesic, Joe [T], Arizona State	1954
Mathews, Ray [B], Clemson	1951-59
Mathis, Terance [WR], New Mexico	2002
Mattioli, Fran [G], Pitt	1946
Matuszak, Marv [LB], Tulsa	1953,55-56
Maxson, Alvin [RB], So. Methodist	1977-78
May, Ray [LB], Southern Cal.	1967-69
Mayhew, Hayden [G], Tex. Mines	1936-38
Mays, Alvoid [CB], West Virginia	1995
Mays, Lee [WR], Texas-El Paso	2002-05
Mazzanti, Jerry [E], Arkansas	1967
McAfee, Fred [RB], Mississippi Colle	
	955, 1957-58
McCaffray, Art [T], Pacific	1946
McCall, Don [RB], Southern Cal.	1969
McCarthy, John [B], St. Francis	1944**
McClairen, Jack [E], Bethune-Cookn	nan 1955-60
McClung, Willie [T], Flor. A & M	1955-57
McConnell, Dewey [E], Wyoming	1954
McCullough, Hugh [B], Oklahoma	1939, 43*
McDade, Karl [C], Portland	1938
McDonald, Ed [B], Duquesne	1936
McDonough, Coley [QB], Day 1	939-41,44**
McDonough, Paul [E], Utah	1938
McFadden, Bryant [CB], Florida St.	2005
McFadden, Marv [6], Mich. St.	1953,56
McGee, Ben [E], Jackson State	1964-72
P J desa T	F
THE RESERVE TO A SECOND PORTION AND ADDRESS OF THE PARTY	

coee, Ben [E], Jackson State	1964-72
501	1
50	
FAIL	4
B	EN MCGEE

McGovern, Rob [LB], Holy Cross	1991
McGriff, Tyrone [G], Florida A & M	1980-82

McKyer, Tim [CB], Texas-Arlington	1994
McMakin, John [TE], Clemson	1972-74
McNally, Johnny "Blood" [B].	
St. John of Minnesota	1934, 37-39
McNamara, Ed [T], Holy Cross	1949
McPeak, Bill [E], Pitt	1949-57
McWilliams, Tom [B], Miss St.	1950
Meadows, Ed [E], Duke	1955
Meeks, Bryant [C], S. Carolina	1947-48
Mehelich, Chuck [E], Duquesne	1946-51
Meilinger, Steve [E], Kentucky	1961
Merkovsky, Elmer [T], Pitt 1	944**, 45-46
Merriweather, Mike [LB], Pacific	1982-87
Messner, Max [LB], Cincinnati	1964-65
Meyer, Dennis [DB], Arkansas State	1973
Meyer, Ron [OB], S. Dakota State	1966
Michael, Bill [G], Ohio State	1957
Michaels, Ed [G], Villanova	1943
Michaels, Lou [E], Kentucky	1961-63
Michalik, Art [G], St. Ambrose	1955-56
Middleton, Kelvin [SS], Wichita State	1987
Midler, Lou [6], Minnesota	1939
Miles, Eddie [LB], Minnesota	1990
Miller, Heath [TE], Virginia	2005
Miller, Jim [0B], Michigan State	1995-96
Miller, Josh [P], Arizona	1996-03
Miller, Tom [E], Hampden Sydney	1943
Mills, Ernie [WR], Florida	1991-96
1797 1 7 7 7 7 7 7 7 7 7 7 7 7 7 7 7 7 7	



ERNIE	MILLS
Milons, Freddie [WR], Alabama	2003
Minarik, Henry [E], Michigan State	1951
Miner, Tom [E], Tulsa	1958
Mingo, Gene [K]	1969-70
Minni, Frank [B], San Jose State	1949
Minter, Michael [DT], North Texas St.	1987
Modzelewski, Dick [T], Maryland	1955
Modzelewski, Ed [B], Maryland	1952
Moegle, Dick [B], Rice	1960
Momsen, Tony [C], Michigan	1951
Moore, Bill [B], Loyola of New Orleans	1933
Moore, Red [G], Penn State	1947-49
Morales, Gonzales [B], St. Mary's of Californ	ia 1947-48
Morey, Sean [WR], Brown	2004-05
Morgan, Bob [B], New Mexico	1957-58
Morgan, Quincy [WR], Kansas St.	2005
Moriarty, Tom [S], Bowling Green	1970
Morrall, Earl [QB], Mich. State	1957-58
Morris, Byron "Bam" [RB], Texas Tech	1994-95
Morris, John [B], Oregon	1960
Morse, Steve [RB], Virginia	1975
Moser, Rick [RB], Rhode Island 1978	-79, 81-82
Mosher, Clure [C], Louisville	1942
Mosley, Norm [B], Alabama	1948
Moss, Paul [E], Purdue	1933
Motley, Marion [B], Nevada	1955
Mott, Norm [B], Georgia	1934
Mularkey, Mike [TE], Florida	1989-91


Mulleneaux, Lee [C], Northern Ari	izona 1935-38
Mullins, Gerry [G/OT], Southern C	alif. 1971-79
Murley, Dick [T], Purdue	1958
Murray, Earl [G], Purdue	1952
Musulin, George, Pitt	1938
Myslinski, Tom [OL], Tennessee	1996-97, 2000

Myslinski, Tom [OL], Tennessee 195	6-97, 2000
N	
Nagler, Gern [E], Santa Clara	1959
Naiota, John [B], St. Francis	1942,45
Nardi, Dick [B], Ohio State	1939
Nelsen, Bill [OB], Southern Cal.	1963-67
Nelson, Darrell [TE], Memphis State	1984-85
Nelson, Edmund [NT/DE], Auburn	1982-87
Nery, Carl [G], Duquesne	1940-41
Newberry, Tom [G], Wisconsin-La Cros	se 1995
Newsome, Harry [P], Wake Forest	1985-89
Niccolai, Armand [T/K], Duquesne	1934-42
Nichols, Allen [B], Temple	1945
Nicholas, Bob [T], Stanford	1965
Nickel, Elbie [E], Cincinnati	1947-57
Nickerson, Hardy [LB], California	1987-92
Nicksich, George [G], St. Bonaventure	1950
Nisby, John [G], Pacific	1957-61
Nix, Kent [QB], TCU	1967-69
Nixon, Mike [B], Pitt	1935
Nkwenti, Mathias [01], Temple	2001-03
Nobile, Leo [G], Penn State	1948-49
Nofsinger, Terry [OB], Utah	1951-64
Noppenberg, John [B], Miami	1940-41
Nosich, John [1], Duquesne	1938
Nua, Shaun [DE], BYU	2005
Nutter, "Buzz" [C], VPI	1961-64
Nuzum, Jerry [B], New Mex. A & M	1948-51
C T	

ı	0	
0	Brien, Fran [T], Mich. State	1966-67
E	Brien, John [E], Florida	1954-56
0	Delli, Met [B], Duquesne	1944**, 45
0	dom, Henry [RB], So. Carolina St.	1983
0	Donnell, Neil [DB], Maryland	1990-95
0	kobi, Chukky [C/G], Purdue	2001-05
0	lehler, John [E], Purdue	1933-34
0	elerich, John [B], St. Ambrose	1938
C	Leary, Dan [TE], Notre Dame	2002
-	lidham, Chris [CB], Oregon	1995-99
(lidham, Ray [DB], Middle Tennessee	St. 1978
(llejniczak, Stan [1], Pitt	1935
-	Niver, Clarence [DB], San Diego St.	1969-70
(llsavsky, Jerry [LB], Pittsburgh	1989-97
(Nszewski, Al [E], Penn St. & Pitt.	1945
(Malley, Joe [E], Georgia	1955-56
ţ	Neil, Bob [G], Notre Dame	1956-57
I	Dniskey, Dick [G], Chattanooga	1955
-	Opfar, Dave [DE/NT], Penn State	1987
(Irlando, Bo [S], West Virginia	1998
(Drr, Jim [E], Georgia	1958-60
0	Ortmann, Chuck [OB], Michigan	1951
0	O'Shea, Terry [TE], California [Pa.)	1989-90
(Swald, Paul [C], Kansas	1987
1	Owens, Darrick [WR], Mississippi	1992

1993
1953-54
1948-49
1968-69
2004-05
1995

Paschell, Bill [B],	1940
Pascka, Gordon [G], Minnesota	1943
Pastin, Frank [G], Waynesburg	1942
Patrick, John [B], Penn State	1941, 45-46
Patterson, Bill [QB], Baylor	1940
Pavia, Ralph [G], Dayton	1947
Pavkov, Stonko [G], Idaho	1939-40
Peaks, Clarence [B], Mich. State	1964-65
Pearson, Barry [WR], Northwestern	1972-73
Pearson, Preston [B], Illinois	1970-74
Pegram, Erric [RB], North Texas State	1995-96
Pense, Leon [QB], Arkansas	1945
Perko, John [G], Dug. 1937-40,	44**, 45-47
Perry, Darren [FS], Penn State	1992-98
Perry, Lowell [B], Michigan	1956
Petchel, John [QB], Duquesne	1945
Petersen, Ted [OT/C], E. Illinois	1977-83, 87
Peterson, Todd [K], Georgia	2002
Petrella, John [B], Penn State	1945
Piatukas, George [E], Duquesne	1938-41
Pierre, John [E], Pitt	1945
Pillath, Roger [T], Wisconsin	1966
Pine, Ed [LB], Utah	1965
Pinney, Ray [OT/G/C], Washington 1976-71	8,80-82,85-87
Pirro, Rocco [G], Catholic U.	1940-41
Pittman, Mel [C], Hardin-Simmons	1935
Pokorny, Frank [WR], Youngstown St.	1985
Polamalu, Troy [S], Southern Californ	nia 2003-05
Pollard, Frank [RB], Baylor	1980-88
Popovich, John [B], St. Vincent	1944**-45
Porter, Joey [LB], Colorado State	1999-05



Postus, AI [B], Villanova	194
Poteat, Hank [CB], Pittsburgh	2000-0
Pottios, Myron [LB], Notre Dame	1961-6
Potts, Bill [B], Villanova	193
Pough, Ernest [WR], Texas Southern	1976-7
Pourdanesh, Shar [T], Nevada	1999-0
Powell, Tim [E], Northwestern	196
Powers, John [E], Notre Dame	1962-6
Priatko, Bill [LB], Pitt	195
Putzier, Rollin [DT], Oregon	198

0	
Quatse, Jesse [T], Pitt	1933-34
Quick, Jerry [OT/G], Wichita State	1987
Quinn, Mike [QB], Stephen F. Austin	1997
R	

Raborn, Carroll [C], SMU	1936-37
Rado, Alex [B], New River State	1934-39
Rado, George [G], Duquesne	1935-37
Radosevich, George [C], Pitt	1953
Ragunas, Vince [B], VMI	1949
Rajkovich, Pete [8], Detroit	1934
Randle El, Antwaan [WR], Indiana	2002-05
Randour, Hub, Pitt	1935

Rankin, Walt [B], Texas Tech	1944*
Rasby, Walter [TE], Wake Forest	1994, 200
Raskowski, Leo [1], Ohio State	193
Rasmussen, Randy [C-G], Minnesota	1984-8
Ravotti, Eric [LB], Penn State	1994-9
Raybon, Israel [DE], North Alabama	199
Reavis, Dave [DT], Arkansas	1974-7
Rechichar, Bert [B], Tennessee	196
Recutt, Ray [E], VMI	1943
Reed, Jeff [K], North Carolina	2002-0
Reeder, Dan [RB], Delaware	1986,8
Reese, Jerry [DE], Kentucky	198
Reger, John [LB], Pitt	1955-63
Renfro, Will [G], Memphis State	1960
Repko, Joe [T], Boston College	1946-4
Reutershan, Randy [DB], Pitt	197
Reynolds, Billy [B], Pitt	1958
Reynolds, Jim [B], Oklahoma A & M	194
Rhodes, Don [T], W & J	193
Ribble, Loran [G], Hardin-Simmons	1934-3
Richards, Perry [E], Detroit	1957
Richardson, Huey [LB/DE], Florida	199
Richardson, Terry [RB], Syracuse	1998
Richmond, Rock [DB], Oregon	1987
Ricketts, Tom [OT], Pittsburgh	1989-9:
Riemersma, Jay [TE], Michigan	2003-04
Rienstra, John [G], Temple	1986-90
Riffle, Dick [B], Albright	1941-4
Riley, Avon [LB], UCLA	1987
Riley, Cameron [DB], Missouri	198
Rivera, Gabe [DT], Texas Tech	1983
Rizzo, Tony, Duquesne	1938
Roberts, John [B], Georgia	1934
Robinson, Ed [LB], Florida	199
Robinson, Gil [E], Catawba	193
Robinson, Jack [T], N.E. Mo. St.	1938
Robnett, Marshall [C], Texas A & M	1944*
Rodak, Mike [B], Western Reserve	194
Rodenhauser, Mark [LS/C]	1998
Rodgers, John [TE], La. Tech.	1982-84
Roethlisberger, Ben [QB], Miami, Ohi	
Rogel, Fran [B], Penn State	1950-5
Rogers, Cullen [B], Texas A & M	194
Rorison, Jim [1], Southern Cal.	193
Rosepink, Marty [G], Pitt	194
Ross, Oliver (OL), Iowa State	2000-04
Rostosky, Pete [OT], Connecticut	1984-8
Rouen, Tom [P], Colorado	2003
Rowley, Bob [LB], Virginia	1963
Rowser, John [DB], Michigan	1970-7
Royals, Mark [P], Appalachian State	1992-9
Roye, Orpheus [DE], Florida State	1996-99
Rozzell, Aubrey [LB], Delta State	195
Rucinski, Ed [E], Indiana	1944*
Ruff, Guy [LB], Syracuse	198
Ruple, Ernie [T], Arkansas	1968-6
	63, 1966-7
Ryan, Ed [E], St. Mary's [Cal.]	194
3	

rigan, Eu [E], Sc mary's (car.)	1340
S	
Sader, Steve [B]	1943*
Sadowski, Troy [TE], Georgia	1997-98
Salata, Paul [E], Southern California	1950-51
Sample, John [B], Maryland St.	1961-62
Samuel, Don [B], Oregon State	1949-50
Samuelson, Carl [T], Nebraska	1948-51
Sanchez, Lupe [CB/KR], UCLA	1986-88
Sandberg, Sigurd [T], Iowa Wes.	1935-37
Sandefur, Wayne [B], Purdue	1936-37

Sanders, Chuck [RB], Slippery Rock	1986-87
Sanders, John [G], SMU	1940-42
Sandig, Curt [B], St. Mary of Tex.	1942
Santagamilt time fall timidiana	1957-65
Sapp, Theron [B], Georgia	1963-65
Saul, Bill [LB], Penn State	1964, 66-68
Saumer, Sylvester [B], St. Olaf	1934
Scales, Charles [B], Indiana	1960-61
Scarbath, Jack [08], Maryland	1956
Scales, Charles [B], Indiana	1960-61
Scherer, Bernard [E], Nebraska	1939
Schiechl, John [C], Santa Clara	1941-42
Schmidt, John [C], Carnegie Tech	1940
Schmitz, Bob [LB], Montana St.	1961-66
Schneck, Mike [LS], Wisconsin	1999-04
Schnelker, Bob [E], Bowling Green	1961
Schuelke, Karl [B], Wisconsin	1939
Schultz, Eberle [G], Oregon St.	1941-42
Schwartz, Elmer [B], Wash. St.	1933
Schweder, John [G], Penn	1951-55
Scolnik, Glenn [WR], Indiana	1973
Scot, Wilbert [LB], Indiana	1961
Scott, Chad [CB], Maryland	1997-04
Scudero, Joe [B], San Francisco	1960
Seabaugh, Todd [LB], San Diego St.	1984
Seabright, Charles [QB], W. Virginia	1946-50
Seals, Ray [DE], none	1994-99
Searcy, Leon [OT], Miami (Fla.)	1992-99
Sears, Vic [T], Oregon State	1943
Sebastian, Mike [B], Pitt	1939
Seitz, Warren [TE], Missouri	1986
Semes, Bernard [B], Duquesne	1944**
Seward, Dean [B]	
Sexton, Brent [DB], Elon	1977
Shaffer, George [B], W & J	1933
Shanklin, Ron [WR], N. Tex. St.	1970-74
Sharp, Rick [T], Washington	1970-71
Shaw, Bobby [WR], California	1998-01
Sheffield, Chris [CB], Albany State	1986-87
90	



DOWN	E JIILEE
Shell, Donnie [SS], So. Carolina St.	1974-87
Shelton, Richard [CB], Liberty	1990-93
Shepard, Charles [B], N. Tex. St.	1956
Sheriff, Stan [LB], Cal. Polytech	1954
Sherman, Alex [QB], Brooklyn	1943*
Sherman, Bob [B], Iowa	1964-65
Shields, Burrell [B], John Carroll	1954
Shields, Scott [S], Weber State	1999-00
Shiner, Dick [QB], Maryland	1968-69
Shipkey, Jerry [B], UCLA	1948-52
Shorter, Jim [B], Detroit	1969
Shugarts, Bret [DE], Indiana (Pa.)	1987
Shurtz, Hubert [T], LSU	1948
Shy, Don [B], San Diego St.	1967-68
Simerson, John [T], Purdue	1958
Simien, Tracy [LB], Texas Christian	1989
Simington, Milt [B], Arkansas	1942

PITTSBURGH Steelers

Simmons, Jason [CB], Arizona Stat	te 1998-01
Simmons, Jerry [WR], Bethune-Cook	man 1965-66
Simmons, Kendall [G], Auburn	2002-05
Simms, Bob [E], Rutgers	1962
Simpson, Jack [B], Florida	1961-62
Simpson, Tim [G/C], Illinois	1994
Sims, Darryl [DE], Wisconsin	1985-86
Sinkovitz, Frank [C], Duke	1947-52
Sirochman, George [G], Duquesne	1942
Sites, Vince [E], Pitt	1936-37
Skansi, Paul [WR], Washington	1983
Skladany, Joe [E], Pitt	1934
Skorich, Nick [G], Cincinnati	1946-48
Skoronski, Ed [E], Purdue	1935-36
Skulos, Mike [G], W & J	1938
Slater, Walt [B], Tennessee	1947
Small, Fred [LB], Washington	1985
Smith, Aaron [DE], Northern Color	rado 1999-05
Smith, Ben [E], Alabama	1934-35
Smith, Billy Ray [T], Arkansas	1958-60
Smith, Bob [B], N. Texas State	1966
Smith, Dave [WR], Indiana (Pa.)	1970-72
Smith, Jim (WR), Michigan	1977-82
Smith, Kevin (S), Rhode Island	1991
Smith, Laverne [RB], Kansas	1977
Smith, Marvel [OT], Arizona State	2000-05



Smith, Ron [QB], Richmond	1955
Smith, Steve [E], Michigan	1966
Smith, Stu [08], Bucknell	1937-38
Smith, Truett [08], Wyoming & Mississippi St.	1950-51
Smith, Warren [T], Kansas Wes.	1948
Snell, Ray [0T], Wisconsin	1984-85
Snyder, Bill [6], Ohio U.	1934-35
Sodaski, John [DB], Villanova	1970
Soleau, Bob [LB], Wm. & Mary	1964
Solomon, Ariel [G/OT], Colorado	1991-95
Somers, George [T], LaSalle	1941-42
Sorce, Ross [1], Georgetown	1945
Sortet, Wilbur [E], West Virginia	1933-40
Souchak, Frank [E], Pitt	1939
Spencer, Todd [RB], So. Cat.	1984-85
Spinks, Jack [G], Alcorn A & M	1952
Spizak, Charley [OB], Carn. Tech	1938
St. Pierre, Brian [08], Boston College	2003-04
Staat, Jeremy [DE], Arizona State	1998-00
Staggers, Jon [WR], Missouri	1970-71
Stai, Brenden [G], Nebraska	1995-99
Staley, Duce [RB], South Carolina	2004-05
Stallworth, John [WR], Alabama A&M	1974-87
Stanton, John [B], N. Car. St.	1961
Stark, Rohn [P], Florida State	1995
Starks, Max [T], Florida	2004-05
Starret, Ben [B], St. Mary's of Cal.	1941
Station, Larry [LB], Iowa	1986
Stautner, Ernie [T], Bost. Col.	1950-63
Steed, Joel [NT], Colorado	1992-99

Steele, Ernie [B], Washington	1943*
Stehouwer, Ron [B], Colorado State	1960-64
Stenger, Brian [LB], Notre Dame	1969-72
Stenn, Paul [T], Villanova	1947
Stephens, Jamain [01], North Carolina A&T	1996-98
Steward, Denn [B], Ursinus	1943*
Stewart, Kordell [OB], Colorado	1995-02
Stock, John [E], Pitt	1956
Stock, Mark [WR], Virginia Military	1989
Stofko, Ed [B], St. Francis	1945
Stone, Dwight [WR/RB/KR], Middle Tennessee Stat	e 1987-94
Stoudt, Cliff [OB], Youngstown St.	1977-83
Stough, Glen [T], Duke	1945
Stowe, Tyronne [LB], Rutgers	1987-90
Strand, Eli [G], Iowa State Coll.	1966
Strom, Rick [OB], Georgia Tech	1989-93
Strugar, George [T], Washington	1962
Strutt, Art [B], Duquesne	1935-36
Stryzinski, Dan [P], Indiana	1990-91
Strzelczyk, Justin [OT], Maine	1990-99
Stuvaints, Russell [S], Youngstown State	2003-05
Suhey, Steve [G], Penn State	1948-49
Sulima, George [E], Boston U.	1952-54
Sultivan, Chris [DE], Boston College	2000
Sullivan, Frank [C], Loyola (New Or.)	1940
Sullivan, Robert [B], Holy Cross Iowa	1947
Sutherin, Don [B], Dhio State	1959-60
Sutten, Ricky [DL], Auburn	1993
Swain, John [CB], Miami [Fla.]	1985-86
Swann, Lynn [WR], Southern Cal.	1974-82
Sweeney, Calvin [WR], Southern Cal.	1980-87
Sweeney, Jim [C/G], Pittsburgh	1996-99
Sydnor, Willie [WR/KR], Syracuse	1982
Szot, Walter [T], Bucknell	1949-50

and the second	20,00
T	
Tanguay, Jim [B], NYU	1933
	2-53, 56-63
Tatum, Jesse [E], N. Carolina State	1938
Taylor, Ike [CB], Louisiana-Lafayette	2003-0
Taylor, Jim [LB], Baylor	195
Taylor, Mike [T], Southern Cal.	1968-6
Tepe, Lau [C], Duke	1953-5
Terry, Nat [CB], Florida State	198
Tesser, Ray [E], Carnegie Tech	1933-3
Tharpe, Larry [OT], Tennessee State	200
Thelwell, Ryan [WR], Minnesota	199
Thigpen, Yancey [WR], Winston-Salem Stat	te 1992-9
Thomas, Ben [DE/DT], Auburn	198
Thomas, Clendon [B], Oklahoma	1962-6
Thomas, J.T. [CB/S], Florida St. 1973	3-77,79-8
Thompson, Clarence [B], Minnesota	1937-3
Thompson, Dennel [LB], Wisconsin	200
Thompson, Leroy [RB], Penn State	1991-9
Thompson, Tommy [OB], Tulsa	194
Thompson, Weegie (WR), Florida St.	1984-B
Thornton, Sidney [RB], Northwestern L	a. 1977-8
Thurbon, Bob [B], Pitt	1943*-44*
Tiller, Morgan [E], Denver	194
Tinsley, Sid [B], Clemson	194
Titus, George [C], Holy Cross	194
Titus, Silas [E], Holy Cross	194
Toews, Loren [LB], California	1973-B
Tomasetti, Lou [B], Bucknell	1939-4
Tomasic, Andy [B], Temple	1942-4
Tomczak, Mike [QB], Ohio State	1993-9
Tomlinson, Dick [G], Kansas	1950-5
Tommerson, Clarence [B], Wisconsin	1938-39
Tosi, John [B], Niagara	1939

Tyrrell, Tim [RB], Northern Illinois	1989
Tylski, Rich [G], Utah State	2000-01
Turley, John [QB], Ohio Wesleyan	1935-36
Turk, Dan [C], Wisconsin	1985-86
Tuman, Jerame [TE], Michigan	1999-05
Tuggle, Anthony [CB/S], Nicholls St.	1985,87
Tsoutsouvas, Lou [C], Stanford	1938
Trout, Dave [PK], Pitt	1981,87
Tracy, Tom [B], Tennessee	1958-63
Townsend, Deshea [CB], Alabama	1998-05
Totten, Erik [S], Western Washington	5005

V	
Valentine, Zack [LB], East Carolina	1979-81
Van Dyke, Bruce [G], Missouri	1967-73
Varrichione, Frank [T], Notre Dame	1955-60
Vaughan, John [QB], Ind. St. (Pa.)	1933-34
Veals, Elton [RB], Tulane	1984
Veasey, Craig [DL], Houston	1990-91
Vidoni, Vic [E], Duquesne	1935-36
Vincent, Keydrick [G], Mississippi	2001-04
Vincent, Shawn [CB], Akron	1991
von Oelhoffen, Kimo [DL], Boise State	2000-05
Voss, Lloyd [T], Nebraska	1966-71
Vrabel, Mike [LB], Ohio St.	1997-00

Vrabel, Mike [LB], Ohio St.	1997-00
W	
Wade, Bob [DB], Morgan State	1968
Wade, Tom [DB], Texas	1964-65
Wager, Clint [E], St. Mary's Minn.	1944**
Wagner, Mike [S], Western Illinois	1971-80
Walden, Bob [P], Georgia	1968-77
Walker, Sammy [CB], Texas Tech	1991-92
Wallace, Ray [RB], Purdue	1989
Wallace, Rian [LB], Temple	2005
Walsh, Bill [C], Notre Dame	1949-55
Ward, Hines [WR], Georgia	1998-05
Warren, Buist [B], Tennessee	1945
Warren, Greg [LS], North Carolina	2005
Warren, Xavier [DE/DT], Tulsa	1987
Washington, Anthony [CB], Fresno State	1981-82
Washington, Clarence [DT], Arkansas AM & N	
Washington, Dewayne [CB], N. Car. State	
Washington, Nate [WR], Tiffin	2005
Washington, Robert [OT], Alcorn State	1987
Washington, Sam [CB], Miss. Val. St.	1982-85
Watkins, Tom [B], Iowa State	1968
Watson, Allen [K], Newport (Wales)	1970
Watson, Sid [B], Northeastern	1955-57
Webster, Elnardo [LB], Rutgers	1992
Webster, George [LB], Michigan State	1972-73
Webster, Mike [C], Wisconsin	1974-88
Weed, Thurlow [K], Ohio State	1955
Weinberg, Henry [G], Duquesne	1934
Weinstock, Izzy [B], Pitt	1937-38
Weisenbaugh, Henry [B], Pitt	1935
Wells, Billy [B], Mich. State	1957
Wendlick, Joe [E], Dregon State	1941
Wenzel, Ralph [E], Tulane	1942
Wenzel, Ralph [G], San Diego St.	1966-70
Westfall, Ed [B], Ohio Wesleyan	1933
Wetzel, Damon [B], Ohio State	1935
Wheeler, Ernie [B], N. Dakota State	1939
Whelan, Tom [B], Catholic U.	1933
White, Byron [B], Colorado	1938
White, Dwight [DE], East Texas State	1971-80
White, Paul [B], Michigan	1947
Wiehl, Joe [T], Duquesne	1935
Wiggins, Paul [OT], Oregon	1997



Steelers All-Time Roster/Coaches

Wilburn, J. R. [WR], S. Carolina	1966-70
Wilcots, Solomon [S], Colorado	1992
Wiley, Jack [T], Waynesburg	1946-50
Wilkerson, Eric [RB/WR], Kent State	e 1989
Williams, Albert [LB], UTEP	1987
Williams, Dave [WR], Washington	1973
Williams, Don [G], Texas	1941
Williams, Eric [S], N.C. State	1983-86
Williams, Erwin [WR], Maryland St.	1969
Williams, Gerald [NT/DE], Auburn	1986-94
Williams, Jerrol [LB], Purdue	1989-92
Williams, Joe [LB], Grambling	1987
Williams, Joe [B], Ohio State	1939
Williams, John L. [FB], Florida	1994-95
Williams, Ray [CB], Rhode Island	1987
Williams, Robert [S], Eastern Illinoi	is 1974
Williams, Sidney [LB], Southern	1969
Williams, Warren [RB], Miami [Fla.]	1988-92
Williams, Willie [CB], Western Car. 19	93-96, 2004-05
Williamson, Fred [B], Northwestern	
Willis, Keith [OE], Northeastern 1	
Wilson, Bill [E], Gonzaga	1938
Wilson, Cedrick [WR], Tennessee	2005
Wilson, Frank [TE], Rice	1982
Winfrey, Carl [LB], Wisconsin	1972
Wingle, Blake [G], UCLA	1983-85
Winston, Dennis [LB], Arkansas 1	
Withycombe, Mike [C], Fresno Stat	
Witman, Jon [FB], Penn State	1996-01
Wolf, Jim [DE], Prairie View	1974
Wolfley, Craig [G/DT], Syracuse	1980-89
Wolford, Will [G/T], Vanderbilt	1996-98
Womack, Joe [B], Los Angeles St.	1962
Woodard, Ken [LB], Tuskegee Instit	
Woodley, David [QB], Louisiana St.	
Woodruff, Dwayne [CB], Louisville	
Woods, Rick [S/CB], Boise State	1982-86
Woodson, Mary [B], Indiana	1964-69
Woodson, Rod [DB/KR], Purdue	1987-96
Woolford, Donnell [CB], Clemson	1997
Worley, Tim [RB], Georgia	1989-91, 93
Woudenbeg, John [T], Denver	1940-42
Wren, Lowe [B], Missouri	1960
Wright, Anthony [QB], South Carolin	
Wukits, Al [C], Duquesne	1943*-44*-45
Wydo, Frank [T], Cornell	1947-51

Y	
Young, AI [WR], South Carolina St.	1971-72
Young, Dick [B], Chattanooga	1957
Young, Theo [TE], Arkansas	1987
Younger, Paul [B], Grambling	1958
Yurchey, John [B], Duquesne	1940
reserved to sur In It and account	251

Zaninelli, Silvio [B], Duquesne	1934-37
Zereoue, Amos [RB], West Virginia	1999-03
Zgonina, Jeff [DL], Purdue	1993-94
Zimmerman, Leroy [QB], San Jose St.	1943*
Zombek, Joe [E], Pitt	1954
Zopetti, Frank [B], Duquesne	1941

^{*}Steelers combined with Philadelphia Eagles **Steelers combined with Chicago Cardinals. Current players in bold

Coach (Years)	Overall** Record
Austin, Bill (1966-68)	11-28-3 [.298]
Bach, Joe (1935-36, 52-53)	21-27-0 (.438)
Bell, Bert (1941)	0-2-0 (.000)
Cowher, Bill (1992-05)	153-91-1 (.627)
DiMelio, Luby [1934]	2-10-0 (.167)
Donelli, Aldo [1941]	0-5-0 (.000)
Douds, Forrest (1933)	3-6-2 [.364]
Kiesling, Walt [1939-40, 41-44", 54	1-56] 30-55-5 [.361]
Leonard, Jim (1945)	2-8-0 (.200)

Coach (Years)	Overall** Record
McNally, Johnny "Blood" [1937	39) 6-19-0 (.240)
Michelosen, Johnny [1948-51]	20-26-2(.438)
Nixon, Mike [1965]	2-12-0[.143]
Noll, Chuck (1969-1991)	209-156-1[.572]
Parker, Raymond [1957-64]	51-48-6[.514]
Sutherland, Jock [1946-47]	13-10-1[.563]
Total	23-503-21(.510)
*Kiesling was co-head coach with G [PhilPitt.] and with Phil Handler in ** Record includes postseason.	1944 (CardPitt.)

All-Time Ass April, Bobby Arians, Bruce Archer, Mike Bach, Joe Ball, Herman Blackledge, Ron Bratkowski, Bob Brazil, Dave Bridgers, John	1994-95 2004-05 1996-02	Lewis, Tim McGraw, Thurman	1995-03
April, Bobby Arians, Bruce Archer, Mike Bach, Joe Ball, Herman Blackledge, Ron Bratkowski, Bob Brazil, Dave	1994-95 2004-05		1995-03
Arians, Bruce Archer, Mike Bach, Joe Ball, Herman Blackledge, Ron Bratkowski, Bob Brazil, Dave	2004-05		1995-03
Archer, Mike Bach, Joe Ball, Herman Blackledge, Ron Bratkowski, Bob Brazil, Dave			1958-61
Bach, Joe Ball, Herman Blackledge, Ron Bratkowski, Bob Brazil, Dave	70,000		
Ball, Herman Blackledge, Ron Bratkowski, Bob Brazil, Dave	1025.25	McLaughlin, Leon	1966-68
Blackledge, Ron Bratkowski, Bob Brazil, Dave	1935-36	McPeak, Bill	1956-58
Bratkowski, Bob Brazil, Dave	1955	Meyers, Bill	1984
Brazil, Dave	1982-91	Michelosen, John	1946-47
	1999-00	Mitchell, John	1995-05
Bridgage John	1989-91	Moore, Tom	1977-89
	1969	McNally, Johnny "Blood"	1936
Butler, Jack	1961-63	Mularkey, Mike	1996-03
Butler, Keith	2003-05	Neale, Greasy	*1943
Capers, Dom	1992-94	Nixon, Mike	1961-65
Carson, Bud	1972-77	Ormistan, Ken	1948-50
Cherundolo, Charles	1948-57, 61	Painter, Dwain	1988-91
Clements, Tom	2001-03	Parilli, Babe	1971-73
Coley, Max	1969-71	Patrick, Frank	1948
Craft, Russ	1956	Perles, George	1972-81
Cultey, David	1996-98	Perry, Darren	2003-05
Daniel, James	2004-05	Perry, Lowell	1957
Davis, Robert	1951	Plasman, Dick	1958-61
DePasqua, Carl	1968	Radakovich, Dan	1971,74-77
DiMancheff, Boris	1958-59		1962-64
Dorais, Gus			
	1952	Reese, Cad	1934-36
Doran, Jim	1964-65	Riecke, Lou	1970-79
Datsch, Rollie	1978-81	Ronzani, Gene	1954
Dudley, Bill	1956	Robinson, Willy	2001-03
Dungy, Tany	1981-88	Rooker, Harvey	1948
Eatman, Irv	2000	Rooney, JP	1934-35
Erhardt, Ron	1992-95	Rust, Rod	1989
Evans, Walt	1982-88	Sherman, Ray	1998
Fletcher, Tom	1966-68	Skladany, Joseph	1947
Fitzgerald, Dennis	1982-88	Skorich, Nick	1955-57
Fox, John	1989-91	Snuder, Bob	1955
Fry, Bob	1969-73	Sortet, Wilbur	1940
Furness, Steve	1992-93	Souchak, Frank	1946
Gailey, Chan	1994-97	Spencer, Kevin	2002-05
Gilbride, Kevin	1999-00	Spezzaferro, John	1976
Gilmer, Harry	1957-60	Stautner, Ernie	1963-64
Greene, Joe	1987-91	Stephenson, Kent	1992-00
Grimm, Russ	2001-05	Stewart, George	1989-91
Guy, John	1992-93	Stilley, Ken	1959-63
Hackett, Walter	1969-70	Sumner, Charley	1969-72
Handler, Phil	*1944	Taylor, Hugh	1966-68
Harrison, Bob	1992-93		1970-76
		Taylor, Lionel	
Haslett, Jim	1997-99	Torgeson, LaVerne	1962-68
Hayes, Jay	1999-01	Uram, Paul	1972-81
Hefferle, Ernie	1965	Valesente, Bob	1990-91
Heinrich, Don	1966-68	Walls, Will	1962-63
Henry, Jack	1990-91	Walker, Dick	1978-81
Hoak, Dick	1972-05	Walton, Frank	1947
Hodgson, Pat	1992-95	Walton, Joe	1990-91
Horton, Ray	2004-05	Whipple, Mark	2004-05
Hughes, Jed	1984-88	Whisenhunt, Ken	2001-05
Hunter, Hal	1985-88	Widenhofer, Woody	1973-83
Jackson, Kenny	2001-03	Wray, Lud	1945
Jones, Edgar	1953	Zook, Ron	1996-1998
Keane, Tom	1965	*Kiesling and Neale were ca-he	
Kiesling, Walt	*1938-39, 41, 49-54, 57-61	Pitt in 1943	
Kolb, Jon	1982-91	Kiesling and Handler were co-he	ad coaches of Cord-
Kuharich, Joe	1946	Pitt in 1944	sources uj caru
Layne, Bobby	1964-65	Current coaches in bold	
LeBeau, Dick	1992-96, 04-05	Carrera Couches at bold	
Lebeau, Dick Leonard, Jim	1992-96, 04-05		
Lewis, Art	1960-61		
Lewis, Marvin	1960-61		

STAF

2005



Steelers All-Time Draft Picks

2006 - 32nd overall (? offensive, 2 defensive)

1. Holmes, Santonio (WR), Ohio State *. 3a. Smith, Anthony [FS], Syracuse **. 3b. Reid, Willie [WR], Florida State **. 4a. Colon, Willie (OT), Hofstra (compensatory selection). 4b. Harris, Orien (DE), Miami (Fla.) (compensatory selection). 5a. Jacobs, Omar (DB), Bowling Green. 5b. Davis, Charles (TE), Purdue (compensatory selection). 6. Philip, Marvin (C), California. 7. Humes, Cedric (RB), Virginia Tech.

* Traded up to 25th from 32nd with N.Y. Giants

** Traded with Minnesota Vikings for Steelers second-round pick

2005 - 30th overall (5 offensive, 3 defensive)

1. Miller, Heath (TE), Virginia. 2. McFadden, Bryant (CB), Florida State. 3. Essex, Trai (OT), Northwestern. 4. Gibson, Fred (WR), Georgia. 5. Wallace, Rian (LB), Temple. 6. Kemoeatu, Chris (OG), Utah. 7-a. Nua, Shaun (DE), Brigham Young, 7-b. Herron, Noah (RB), Northwestern.



2004 - 11th overall (5 offensive, 3 defensive)

1. Roethlisberger, Ben (OB), Miami, OH. 2. Colclough, Ricardo (CB), Tusculum. 3. Starks, Max (OT), Florida. 5. Adibi, Nathaniel (LB), Virginia Tech. 6. Lacy, Bo (OT), Arkansas. 6. (from St. Louis) Kranchick, Matt (TE), Penn State. 6. (from N.E.) Caylor, Drew (C/LS), Stanford. 7. Taylor, Eric (DE), Memphis.

2003 - 27th overall (2 offensive, 3 defensive)

1. Polamalu, Troy (S), USC*. Z. Jackson, Alonzo (LB), Florida State. 4. Taylor, Ivan "Ike" (CB), Louisiana-Lafayette. 5. St. Pierre, Brian (QB), Boston College. 7. Wall, J.T. (FB), Georgia. *Traded Up to 16th from 27th with Konsas City

2002 - 30th overall (4 offensive, 4 defensive)

1.Simmons, Kendall (OG), Auburn, 2.Randle El, Antwaan (WR), Indiana. 3. Hope, Chris (S), Florida State. 4. Foote, Larry (LB), Michigan. 5. Haynes, Verron (FB), Georgia. 6. Mays, Lee (WR), Texas-El Paso. 7-a. Glover, LaVar (DB), Cincinnati (choice from Houston for signing of placekicker Kris Brown). 7-b. Keisel, Brett (DE), BYU.

2001 — 19th overall (5 offensive, 3 defensive)

1. Hampton, Casey (NT), Texas*. 2. Bell, Kendrell (LB), Georgia (choice from New England), 3. Forfeited. 4. Nkwenti, Mathias: [0T), Temple. 5. Okobi, Chukky (C/G), Purdue. 6-a. Bailey, Rodney (DE), Ohio State. 6-b. Knight, Roger (LB), Wisconsin. 7. Taylor, Chris (WR), Texas A&M.

* Traded from 16th to 19th with N.Y. Jets. Also received Jets' 4th and 6th round choices.

2000 - 8th overall (5 offensive, 4 defensive)

1. Burress, Plaxico (WR), Michigan State. 2. Smith, Marvel (0T), Arizona State. 3-a. Clancy, Kendrick (0T), Mississippi. 3-b.

Poteat, Hank (CB), Pittsburgh. 4. Farmer, Danny (WR), UCLA.

5-a. Haggans, Clark (LB), Colorado State. 5-b. Martin, Tee (0B), Tennessee (compensatory selection). 6-a. Combs, Chris (DE), Duke. 6-b. Gavadza, Jason (TE), Kent (compensatory selection).

1999 - 13th overall (5 offensive, 5 defensive, 1 kicker)

1. Edwards, Troy (WR), Louisiana Tech. 2. Shields, Scott (S), Weber State. 3-a. Porter, Joey (LB), Colorado State. 3-b. Farris, Kris (OT), UCLA, 3-c. Zereoue, Amos (RB), West Virginia (compensatory selection). 4. Smith, Aaron (DE), Northern Colorado. 5-a. Tuman, Jerame (TE), Michigan. 5-b. Johnson, Malcolm (WR), Notre Dame (compensatory selection). 7-a. Dingle, Antonio (DT), Virginia. 7-b. Kelsay, Chad (LB), Nebraska. 7-c. Brown, Kris (K), Nebraska.

1998 - 26th overall (5 offensive, 5 defensive)

1. Faneca, Alan (OG), Louisiana State. 2. Staat, Jeremy (DE), Arizona State (trade from Philadelphia through N.Y. Jets).
3-a, Conrad, Chris (OT) Fresno State, 3-b. Ward, Hines (WR) Georgia (compensatory selection). 4-a. Townsend, Deshea (CB) Alabama. 4-b. King, Carlos (FB) N.C. State (compensatory selection). 5. Simmons, Jason (CB) Arizona State (trade with Atlanta). 6-a. Fuamatu-Ma'afala, Chris (FB) Utah. 6-b. Olson, Ryan (LB) Colorado (compensatory selection). 7. Rubio, Angel (DE) SE Missouri State (compensatory selection).

1997 - 24th overall [4 offensive, 4 defensive]

 Scott, Chad (CB), Maryland. 2. Blackwell, Will (WR), San Diego State. 3-a. Wiggins, Paul (OL), Oregon. 3-b. Vrabel, Mike (DE), Ohio State (compensatory selection). 4. Choice to St. Louis (Jerome Bettis, RB). 5-a. (choice from San Diego traded to San Diego). 5-b. Jones, George (RB), San Diego State. 6-a. Porter, Daryl (CB), Boston College. 6-b. Manuel, Rod (DE), Oklahoma (compensatory selection). 7-a. (choice from Kansas City traded to San Diego). 7-b. Adams, Mike (WR), Texas.

1996 - 29th overall (4 offensive, 5 defensive)

1. Stephens, Jamain [01], North Carolina A&T. Z. Choice to St. Louis [Jerome Bettis, RB], 3-a, Conley, Steve (LB), Arkansas (choice from St. Louis), 3-b, Witman, Jon (FB), Penn State. 4-a, Holmes, Earl (LB), Florida A&M. 4-b, Arnold, Jahine (WR), Fresno State (compensatory selection), 5, Raybon, Israel (DE), North Alabama. 6-a. Choice to San Diego, 6-b, Roye, Orpheus (DE), Florida State, 6-c, Fischer, Spence (DB), Duke (compensatory selection), 7, Emmons, Carlos (LB), Arkansas State.

1995 - 27th overall (4 offensive, 5 defensive, 1 kicker)

1, Bruener, Mark (TE), Washington. 2. Stewart, Kordell (OB), Colorado. 3. Stai, Brenden [G), Nebraska. 4-a. Gibson, Oliver (DT), Notre Dame (choice from New England). 4-b. Jones, Donta (LB), Nebraska. 5-a. Flowers, Lethon (OB), Georgia Tech (choice from Chicago). 5-b. Brown, Lance (OB), Indiana. 6. Miles, Barron (DB), Nebraska. 7-a. Bailey, Henry (WR/KR), Nevada-Las Vegas. 7-b. Ford, Cole (K), Southern California [compensatory selection].

Steelers All-Time Draft Picks

1994 - 17th overall (5 offensive, 5 defensive)

1, Johnson, Charles (WR), Colorado. 2. Buckner, Brentson (DL), Clemson. 3-a. Gildon, Jason (LB), Oklahoma State (choice from Minnesota). 3-b. Morris, Byron "Bam" (RB), Texas Tech. 4. Faumui, Ta'ase (DL), Hawaii. 5-a. Bell, Myron (S), Michigan State (choice from Chicago). 5-b. Brown, Gary (0T), Georgia Tech. 6-a. Miller, Jim (0B), Michigan State. 6-b. Ravotti, Eric (LB), Penn State (choice from Minnesota). 7. Abrams, Brice (FB), Michigan State.



1993 - 23rd overall (4 offensive, 6 defensive)

1. Figures, Deon (CB), Colorado. 2. Brown, Chad (LB), Colorado (choice from Indianapolis). 3. Hastings, Andre (WR), Georgia. 4. Henry, Kevin (DE), Mississippi State. 5-a. Palelei, Si'ulagi (G), Nevada-Las Vegas. 5-b. Woodard, Marc (LB), Mississippi State (choice from Dallas), 6. Williams, Willie (CB), Western Carolina. 7-a. Zgonina, Jeff (DT), Purdue (choice from Washington). 7-b. Keith, Craig (TE), Lenoir-Rhyne. 8. Van Pelt, Alex (DB), Pittsburgh.

1992 - 11th overall (8 offensive, 6 defensive)

1. Searcy, Leon (OT), Miami. 2. Kirkland, Levon (LB), Clemson. 3. Steed, Joel (NT), Colorado. 4. Davenport, Charles (WR), North Carolina State. 5. Haller, Alan (CB), Michigan State. 6. Choice traded to San Francisco. 7-a. Campbell, Russ (TE), Kansas State. 7-b. Graham, Scottie (FB), Ohio State (choice from San Francisco). 8-a. Perry, Darren (S), Penn State (choice from Green Bay through San Francisco). 8-b. Ismail, Hesham (G), Florida. 8-c. Williams, Nate (DL), Mississippi State (choice from San Francisco). 9. Webster, Elnardo (LB), Rutgers. 10. Saunders, Mike (RB), Jowa. 11. Gammon, Kendall (G/C), Pittsburg State. 12. Benton, Cornelius (OB), Connecticut.

1991 - 15th overall (7 offensive, 5 defensive)

1. Richardson, Huey [LB], Florida. 2. Graham, Jeff (WR), Ohio State. 3. Mills, Ernie (WR), Florida. 4-a. Walker, Sammy (CB), Texas Tech (choice from Denver through New England). 4-b. Cooper, Adrian (EL), Oklahoma (choice from Washington). 5. Choice to New England. 6. Thompson, Leroy (RB), Penn State. 7. Jones, Andre (LB), Notre Dame. 8. Dingman, Dean (G), Michigan. 9. McGonnigal, Bruce (TE), Virginia. 10. Solomon, Ariel (DT), Colorado. 11. Thomas, Efrum (DB), Alabama. 12. Brady, Jeff (LB), Kentucky.

1990 - 21st overall (7 offensive, 6 defensive)

1. Green, Eric (TE), Liberty (choice from Minnesota through Dallas in addition to San Francisco's third-round choice through Dallas). 2. Davidson, Kenny (DE), Louisiana State. 3-a. O'Donnell, Neil (DB), Maryland. 3-b. Veasey, Craig (DT), Houston (choice from San Francisco through Dallas). 4. Calloway, Chris (WR), Michigan. 5. Foster, Barry (FB), Arkansas. 6. Heard, Ron (WR), Bowling Green. 7. Grayson, Dan (LB), Washington State. 8. Dunbar, Karl (DT), Louisiana State. 9. Jones, Gary (S), Texas A&M. 10. Miles, Eddie (LB), Minnesota. 11. Strzelczyk, Justin (DT), Maine. 12. Bell, Richard (RB), Nebraska.

1989 - 7th overall (5 offensive, 8 defensive)

1-a. Worley, Tim (R8), Georgia. 1-b. Ricketts, Tom (OT), Pittsburgh (choice from Minnesota). 2. Lake, Carnell (SS), UCLA. 3. Hill, Derek (WR), Arizona. 4. Williams, Jerrol (LB), Purdue. 5. Arnold, David (DB), Michigan. 6. Stock, Mark (WR), Virginia Military Institute. 7. Johnson, David (CB), Kentucky. 8. Asbeck, Chris (NT), Cincinnati. 9. Jenkins, A.J. (DE), Cal State Fullerton. 10. Olsavsky, Jerry (LB), Pittsburgh. 11. Slater, Brian (WR), Washington. 12. Haselrig, Carlton (NT), Pittsburgh-Johnstown.

1988 - 18th overall (7 offensive, 6 defensive)

1. Jones, Aaron (DE), Eastern Kentucky. 2. Dawson, Dermontti (C/G), Kentucky. 3. Lanza, Chuck (C), Notre Dame. 4. Choice to Kansas City. 5-a. Jordan, Darin (LB), Northeastern (choice from Phoenix), 5-b. Reese, Jerry (DL), Kentucky. 6. Williams, Warren (RB), Miami (Fla.). 7. Zeno, Marc (WR), Tulane. 8-a. Nichols, Mark (DT), Michigan State. 8-b. Hinnant, Mike (TE), Temple (choice from San Diego). 9. Lockbaum, Gordie (RB), Holy Cross. 10-a. Jackson, John (DT), Eastern Kentucky (choice from Tampa Bay). 10-b. Choice to Denver. 11. Dawson, Bobby (SS), Illinois. 12. Earle, James (LB), Clemson.

1987 — 10th overall (6 offensive, 7 defensive)

1. Woodson, Rod (CB), Purdue, 2. Hall, Delton (CB), Clemson. 3. Lockett, Charles (WR), Cal State — Long Beach. 4. Everett, Thomas (FS), Baylor, 5. Nickerson, Hardy (LB), California. 6-a. Johnson, Tim (DE), Penn State [Choice from Tampa Bay], 6-b. Lloyd, Greg (LB), Fort Valley State. 7. Kelley, Chris (TE), Akron. 8. Buchanan, Charles (DE), Tennessee State. 9. Clinkscales, Joey (WR), Tennessee. 10. Hoge, Merril (RB), Idaho State. 11. Oswald, Paul (C), Kansas. 12. Young, Theo (TE), Arkansas.

1986 - 9th overall (6 offensive, 7 defensive)

1. Reinstra, John [6], Temple. 2. Williams, Gerald [07/ NT], Auburn. 3. Brister, Walter "Bubby", [0B], Northeast Louisiana. 4. Callahan, Bill [S], Pittsburgh. 5-a. Tucker, Erroll [CB/KR], Utah. 5-b. Jones, Brent [TE], Santa Clara [Choice from Los Angeles Raiders], 6. Bryant, Domingo [0B], Texas A&M. 7. Carter, Rodney [RB], Purdue. 8. Boso, Cap [TE], Illinois. 9. Henton, Anthony [LB], Troy State. 10. Seitz, Warren [WR/RB], Missouri. 11. Station, Larry [LB], Iowa. 12. Williams, Mike (LB], Tulsa. STAFF

2006

PITTSBURGH Steelers

Steelers All-Time Draft Picks

1985 — 20th overall [4 offensive, 8 defensive, 1 kicker]

Sims, Darryl [DE], Wisconsin, Z. Behning, Mark [0T], Nebraska, 3. Hobley, Liffort [S], Louisiana State. 4. Turk, Dan ©, Wisconsin, S. Jacobs, Cam [LB], Kentucky, 6. Carr, Gregg [LB], Auburn, Z. Andrews, Alan [TE], Rutgers. 8. Newsome Harry [P], Wake Forest. 9-a. Small, Fred (LB), Washington. 9-b. Harris, Andre [CB], Minnesota [Choice from New England], 10. White, Dliver [TE], Kentucky, 11. Matichak, Terry [S], Missouri, 12. Gillespie, Fernandars [RB], William Jewell.

1984 - 23rd overall (10 offensive, 2 defensive)

1. Lipps, Louis (WR), Southern Mississippi. 2. Kolodziejski, Chris (TE), Wyoming. 3. Choice to Miami. 4-a. Thompson, Weegie (WR), Florida State. 4-b. Long, Terry (G), East Carolina (Choice from Washington). 5. Hughes, Van (DT), Southwest Texas State. 6. Brown, Chris (DB), Notre Dame. 7. Campbell, Scott (DB), Purdue. 8. Rasmussen, Randy (C-G), Minnesota; 9. Erenberg, Rich (RB), Colgate. 10. McJunkin, Kirk (G-DT), Texas. 11. Veals, Elton (RB), Tulane. 12. Gillespie, Fernandars (RB), William Jewell.



1983 - 21st overall (9 offensive, 5 defensive)

1. Rivera, Gabriel (NT-DE), Texas Tech. 2. Capers, Wayne (WR), Kansas. 3. Seabaugh, Todd (LB), San Diego State. 4. Metcalf, Isaac (S), Baylor. 5-a. Skansi, Paul (WR), Washington. 5-b. Garrity, Gregg (WR), Penn State (Choice from Washington). 6. Williams, Eric (S), North Carollina State. 7. Kirchner, Mark (G), Baylor. 8-a. Odom, Henry (RB), South Carollina State (Choice from Denver). 8-b. Dunaway, Craig (TE), Michigan. 9. Wingle, Blake (G), UCLA. 10. Straughter, Roosevelt (S), Northeast Louisiana. 11. Raugh, Mark (TE), West Virginia. 12. Wiley, Roger (RB), Sam Houston State.

1982 — 12th overall (6 offensive, 7 defensive, 1 kicker)

1. Abercrombie, Walter (RB), Baylor. 2. Meyer, John (DT), Arizona State. 3. Merriweather, Mike [LB], Pacific, 4. Woods, Rick [S], Boise State. 5. Dallafier, Ken (DT), Minnesota. 6-a. Perko, Mike (DT), Utah State. 6-b. Bingham, Craig (LB), Syracuse (Choice from New Orleans). 7-a. Nelson, Edmund (DT), Aubum (Choice from Washington), 7-b. Boures, Emil (C), Pittsburgh. 8. Goodbon, John (P), Texas. 9. Him, Mike (TE), Central Michigan. 10. Sunseri, Sal (LB), Pittsburgh. 11. Abdul-Saboor, Mikai (G), Morgan State. 12. Hughes, Al (DE), Western Michigan.

1981 - 17th overall (6 offensive, 5 defensive)

1. Gary, Keith (DE), Oklahoma. 2, Washington, Anthony (CB), Fresno State. 3. Donnalley, Rick (C-G), North Carolina. 4. Martin, Robbie (WR-KR), Cal Poly-San Luis Obispo. 5. Martin, Rick (WR), New Mexico. 6. Hinkle, Bryan (LB), Oregon. 7. Little, David (LB), Florida. 8. Wilson, Frank (RB-TE), Rice. 9. Hunter, James (TE-OT), Southern California. 10. Mayock, Mike [S], Boston College. 11. Trocano, Rick (DB), Pittsburgh. 12. Sent to San Francisco as compensation in Willie Fry trade.

1980 - 28th overall (10 offensive, 5 defensive)

1. Malone, Mark (0B), Arizona State. 2-a. Kohrs, Bob (LB), Arizona State (choice from N.Y. Giants), 2-b. Goodman, John (DE), Oklahoma. 3. Sydnor, Ray (TE), Wisconsin. 4. Hurley, Bill (0B), Syracuse. 5. Wolfley, Craig (G), Syracuse. 6. Ilkin, Tunch (C), Indiana State. 7. Johnson, Nate (WR), Hillsdale (Michigan). 8. Walton, Ted (CB) Connecticut. 9. McCall, Ron (WR), Arkansas at Pine Bluff. 10-a. Wilson, Woodrow (CB), North Carolina State (Choice from San Francisco). 10-b. Fritz, Ken (G), Ohio State. 11. Pollard, Frank (RB), Baylor. 12-a. Vaclavik, Charles (DB), Texas (Choice from San Francisco). 12-b. McGriff, Tyrone (G), Florida A & M.

1979 — 28th overall (8 offensive, 6 defensive, 1 kicker)

1. Hawthorne, Greg (RB), Baylor. 2. Valentine, Zack (LB), East Carolina. 3. None. 4-a. Davis, Russell (RB), Michigan (choice from Detroit). 4-b. Sweeney, Calvin (WR), Southern California. 5. Board, Dwaine (DE), North Carolina A & T. 6-a. Murrell, Bill (TE), Winston-Salem (choice from SanDiego). 6-b. Woodruff, Dwayne (CB), Louisville (choice from New England). 6-c. Bahr. Matt (PK), Penn State. 7. Kimball, Bruce (G), Massachuse tts. 8. Graves, Tom (LB), Michigan State. 9. Kirk, Rick (DE), Denison. 10. Thompson, Tod (TE), Brigham Young. 11. Moore, Charlie (C), Wichita State. 12-a. Smith, Ed (LB), Vanderbilt (choice from Philadelphia). 12-b. Almond, Mike (WR), Northwestern Louisiana.

1978 — 22nd overall (6 offensive, 6 defensive, 2 kickers)

 Johnson, Ron (CB), Eastern Michigan. 2, Fry, Willie (DE), Notre Dame. 3. Colquitt, Craig (P.), Tennessee. 4. Anderson, Larry (CB), Louisiana Tech. 5. Choice traded to Green Bay for Dave Pureifory. 6. Reutershan, Randy (WR), Pittsburgh. 7. Dufresne, Mark (TE), Nebraska. 8-a. Moser, Rick (RB), Rhode Island (choice from St. Louis for Marv Kellum). 8-b. Keys, Andre (WR), California Poly. 9. Reynolds, Lance (OT), Brigham Young. 10-a. Becker, Doug (LB), Notre Dame. 10-b. Jurich, Tom [PK], Northern Arizona [choice from Tampa Bay for Ernie Holmes]. 11-a. Terry, Nat (CB), Florida State (choice from Tampa Bay for Ernie Holmes). 11-b. Brzoza, Tom (C), Pittsburgh. 12. Carr, Brad (LB), Maryland.

1977 - 21st overall (10 offensive, 5 defensive)

Cole, Robin [LB], New Mexico. 2. Thornton, Sidney (RB),
 Northwestern Louisiana. 3-a. Beasley, Tom (DT), Virginia
 Tech (choice from New York Jets). 3-b. Smith, Jim (WR),
 Michigan. 4-a. Petersen, Ted (C), Eastern Illinois (choice from
 Green Bay). 4-b. Smith, Laverne (RB), Kansas (choice from

m

PLAYERS



Steelers All-Time Draft Picks

Chicago]. 4-c. Audick, Dan (G), Hawaii. 5-a. Stoudt, Cliff (DB). Youngstown State (choice from Kansas City). 5-b. Courson, Steve (G), South Carolina (choice from Detroit). 5-c. Winston, Dennis (LB), Arkansas. 6. Harris, Paul (LB), Alabama. 7. Frisch, Randy (DT), Missouri. 8. August, Phil (WR), Miami (Fla.). 9. Kelly, Roosevelt (TE), Eastern Kentucky. 10-a. Cowans, Alvin (DB), Florida (choice from Buffalo). 10-b. LaCrosse, Dave (LB), Wake Forest. 11. West, Lou (DB), Cincinnati. 12. Stephens, Jimmy (TE), Florida.

1976 - 28th overall [12 offensive, 10 defensive]

1. Cunningham, Bennie (TE), Clemson. 2-a. Pinney, Ray (C), Washington (choice from Chicago). 2-b. Kruczek, Mike (08), Boston College (choice from Baltimore). 2-c. Files, James (G-C), McNeese State. 3-a. Coder, Ron (DT), Penn State (choice from Green Bay). 3-b. Pough, Ernest (WR), Texas Southern. 4-a. Monds, Wonder (S), Nebraska (choice from Baltimore). 4-b. Bell, Theo (WR), Arizona. 5. Norton, Rodney (LB), Rice, 6-a. Dunn, Gary (DT), Miami (Fla.), (choice from St. Louis). 6-b. Deloplaine, Jack (RB), Salem (W.Va.). 7. Burton, Barry (TE), Vanderbilt. B. McAleney, Ed (DE), Massachusetts. 9. Gaines, Wentford (CB), Cincinnati. 10. Campbell, Gary (LB), Colorado. 11. Fuchs, Rolland (RB), Arkansas, 12. Carroll, Bill (WR), East Texas State. 13. Kain, Larry (LB), Dhio State. 14. Fields, Wayne (DB), Florida. 15. Davis, Mel (DE), North Texas State. 16. Butts, Randy (RB), Kearney State. 17. Kirk, Kelvin (WR), Dayton.

1975 - 26th overall (12 offensive, 9 defensive)

1. Brown, Dave [DB], Michigan. 2. Barber, Bob [DE], Grambling. 3. White, Walter [TE], Maryland. 4. Evans, Harold [LB], Houston. 5. Sexton, Brent [DB], Elon. 6. Crenshaw, Marvin (OT), Nebraska. 7. Mattingly, Wayne [OT], Colorado. 8. Kropp, Tom [LB], Kearney St. (Choice from Kansas City). 8-a. Humphrey, Al (DE], Tulsa. 9. Clark, Eugene [G], UCLA [choice from New England]. 9-a. Reimer, Bruce [RB], No. Dakota St. 10. Heyer, Kirk [OT], Kearney St. (choice from New England). 10-a. Gray, Archie [WR], Wyoming. 11. Little, Randy [TE], W. Liberty St. [WVa.] 12. Murphy, Greg [DE], Penn St. 13. Gaddis, Robert [WR], Mississippi Valley, 14. Collier, Mike [RB], Morgan St. 15. Thatcher, Jim [WR], Langston [choice from Kansas City]. 15-a. Smith, Marty [OT], Louisville. 16. Bassler, Miller [TE], Houston. 17. Hegener, Stan [G], Nebraska.

1974 - 21st overall [10 offensive, 11 defensive]

1. Swann, Lynn (WR), So, California. 2. Lambert, Jack (LB), Kent St. 3. Choice to Dakland. 4-a. Stallworth, John (WR), Alabama A. & M. (choice from New England). 4-b. Allen, Jim (DB), UCLA, S. Webster, Mike (C), Wisconsin. 6-a. Wolf, James (DE), Prairie View (choice from Denver). 6-b. Druschel, Rick (OT), No. Carolina St. 2-a. Sitterle, Allen (OT), No. Carolina St. 2-a. Sitterle, Allen (OT), No. Carolina St. (choice from New England). 7-b. Garske, Scott (TE), Eastern Washington St. 8. Gefert, Mark (LB), Purdue. 9-a. Reamon, Tom (RB), Missouri (choice from Denver). 9-b. Davis, Charlie (DT), Texas Christian. 10-a. Kregel, Jim (6), Ohio St. (choice from New England). 10-b. Atkinson, Dave (DB), Brigham Young. 11. Morton, Dickey (RB), Arkansas. 12. Lickiss, Hugh (LB), Simpson (lowa). 13. Kolch, Frank (DB), Eastern Michigan. 14. Henley, Bruce (DB), Rice. 15. Hunt, Larry (DT), Iowa St. 16. Morgan, Octavus (LB), Illinois. 17. Moore, Larry (DE), Angelo St. (Tex.)

1973 - 24th overall (7 offensive, 13 defensive)

1. Thomas, James (DB), Florida St. 2. Phares, Ken [DB], Mississippi St. 3. Bernhardt, Roger (G), Kansas. 4. Clark, Gail (LB), Michigan St. 5. Reavis, David (DE), Arkansas (choice from New Orleans). 5-a. Clark, Larry (LB), No. Illinois. 6-a. Bell, Ron (RB), Illinois St. (Choice from Denver). 6-b. Scolnik, Glen (WR), Indiana. 7. Dorsey, Nate (DE), Mississippi Valley. 8-b. Toews, Loren (LB), California (choice from Denver). 8-b. Janssen, Bill (OT), Nebraska. 9. Bonham, Bracy (G), No. Carolina Central. 10. Wunderly, Don (DT), Arkansas. 11. White, Bob (DB), Arizona. 12. Lee, Willie (RB), Indiana St. 13. Fergerson, Rick (WR), Kansas St. 14. Cowan, Roger (DT), Stanford. 15. Cross, Charles (DB), lowa. 16. Nardi, Glen (DT), Navy. 17. Shannon, Mike (DT), Dregon St.

1972 — 13th overall (11 offensive, 8 defensive)

1. Harris, Franco (RB), Penn State. 2. Gravelle, Gordon (OT), Brigham Young, 3. McMakin, John (TE), Clemson. 4. Brinkley, Lorenzo (DB), Missouri (choice from NY Giants). 4-a. Bradley, Ed (LB), Wake Forest. 5. Furness, Steve (DE), Rhode Island, 6. Meyer, Dennis (DB), Arkansas. 7. Colquitt, Joe (DE), Kansas St. (choice from NY Giants). 8. Vincent Stahle (RB), Rice. 9. Kelley, Don (DB), Clemson. 10. Brown, Bob (DT), Tampa. 11. Gilliam, Joe (DB), Tennessee St. 12. Curl, Ron (OT), Michigan St. 13. Messmer, Ernie (DT), Villanova. 14. Durrance, Tom (RB), Florida. 15. Hulecki, John (G), Massachusetts (choice from Houston). 15-a. Harrington, Charles (G), Wichita. 16. Hawkins, Nate (WR), Nevada-Las Vegas. 17. Linehan, Ron (LB), Idaho.

1971 — 8th overall (11 offensive, 10 defensive, 1 kicker)

1. Lewis, Frank (WR), Grambling, 2. Ham, Jack (LB), Penn St. 3. Davis, Steve (RB), Delaware St. 4. Mullins, Gerry (G), So. California. 4-a. White, Dwight (DE), E. Texas St. (choice from Baltimore), 5. Brown, Larry (TE), Kansas (choice from New Orleans), 5-a. Holmes, Melvin [OT], No. Car. A&T. 5-b. Anderson, Ralph (DB), W. Texas St. (choice from Miami), 5-c. Brister, Fred (LB), Mississippi (choice from Minnesota), 6. Hanneman, Craig (G), Oregon St. 7. McClure, Worthy (OT-G), Mississippi. 8. Crowe, Larry (RB), Texas Southern (choice from New Orleans). 8-a. Rogers, Paul (K), Nebraska, 8-b. Holmes, Ernie (DT), Texas Southern (choice from Miami). 9. Anderson, Mike (LB), Louisiana St. 10. O'Shea, Jim (LB), Boston College. 11. Wagner, Mike (DB), Western Illinois. 12. (Choice to Baltimore), 13, Young, Alfred (WR), So. Car. St. 14, Evans, McKinney (DB), New Mex. Highlands. 15. Makin, Ray (G). Kentucky, 16. Huntley, Walter [DB], Trinity [Tex.], 17. Ehle, Dan (RB), Howard Payne.



2006

PITTSBURGH Steelers

Steelers All-Time Draft Picks

1970 - 1st overall (12 offensive, 7 defensive)

1. Bradshaw, Terry (OB), Louisiana Tech. 2. Shanklin, Ron (WR), North Texas St. 3. Blount, Mel (DB), Southern. 4. George, Ed (DT). Wake Forest. 4-a. Evenson, Jim (RB), Oregon (choice from New York Giants). 5. Staggers, Jon (WR), Missouri. 6. Barrera, Manuell (LB), Kansas State. 6-a. Kegler, Clarence (OT), So. Carolina St. 7. Griffin, Danny (RB), Texas-Arlington. 8. Smith, Dave (WR), Indiana (Pa.). 9. Crennel, Carl (LB), West Virginia. 10. Brown, Isiah (DB), Stanford. 11. Hunt, Calvin (C), Baylor. 12. Sharp, Rick (OT), Washington. 13. Main, Billy (RB), Oregon St. 14. Askson, Burt (LB), Texas Southern. 15. Keppy, Glen (DT), Platteville (Wis.). 16. Yanossy, Frank (DT), Tennessee. 17. Key, Harry (TE). Mississippi Valley.

1969 - 4th overall (9 offensive, 7 defensive, 1 kicker)

1. Greene, Joe (DT), No. Texas St. 2. Hanratty, Terry (DB), Notre Dame. Z-a. Bankston, Warren (RB), Tulane [choice from San Francisco]. 3. Kolb, Jon (C), Oklahoma St. 4. Campbell, Bob (RB), Penn St. 5. Choice to St. Louis. 6. Choice to Green Bay. 7. Beatty, Charles (DB), No. Texas St. 7-a. Brown, Chadwick (DT), E. Texas St. 8. Cooper, Joe (WR), Tennessee St. 9. Sodaski, John (DB), Villanova. 10. Greenwood, L.C. (DE), Arkansas AM & N. 11. Washington, Clarence (DT), Arkansas AM & N. 12. Fisher, Doug (LB), San Diego St. 13. Lynch, John (LB), Drake. 14. Houmard, Bob (RB), Ohio U. 15. Liberto, Ken (WR), Louisiana Tech. 16. Mosley, Dock (WR), Alcorn A & M. 17. Eppright, Bill (K), Kent St.

1968

1. Taylor, Mike (OT), So. California. 2. Ruple, Ernie (OT), Arkansas. 3. Choice to Cleveland. 3-a. Henderson, Jon (WR), Colorado St. (choice from Minnesota). 3-b. Herbert, Ken (K), Houston (choice from Los Ángeles). 4. Choice to Green Bay. 5. Choice to Green Bay. 6. Choice to Atlanta. 7. Dalton, Doug (RB), New Mexico St. 7-a. Glennon, Bill (OT), Washington (choice from Los Angeles). 8. Holman, Danny (DB), San Jose St. 9. Knight, John (DE), Weber St. 10. Choice to Cleveland. 11. King, Kim (RB), Georgia Tech. 12. Wheeler, Sam [LB], Wisconsin. 13. Roundy, Joe (G), Puget Sound. 14. Harris, Lou (DB), Kent St. 15. Lanning, Bob (DE), No. Montana. 16. Bleier, Rocky (RB), Notre Dame. 17. Cole, Bob (LB), So. Carolina.

1967

1. Choice to Green Bay. 2. Shy, Don (RB), San Diego St. 3. Choice to San Francisco. 3-a. Freitas, Rockne (C), Oregon (choice from Philadelphia). 4. May, Ray (LB), So. California. 5. Choice to Green Bay. 6. Choice to Atlanta. 6-a. Haggerty, Mikey (OT), Miami (Fla.) 7. Choice to Washington. 8. Barnes, Mike (OT), Purdue. 8-a. Foruria, John (DB), Idaho (choice from Minnesota). 9. Otis, Paul (DT), Houston. 10. Wilsey, Bill (LB), Fresno St. 11. Whitcomb, Jim (WR), Emporia St. (Kan.). 12. Choice to Baltimore. 13. Homan, Jim (G), So. California. 14. Anderson, Chet (TE), Minnesota. 15. Love, Mike (RB), Abilene Christian. 16. Smith, Bill (C), Oregon. 17, Davenport, Mike (RB), Wyoming.

1966

1. Leftridge, Dick (RB), West Virginia. 2. Gagner,
Larry (G), Florida. 3. Killorin, Pat (C), Syracuse.
4. Choice to Chicago. 5. Choice to Detroit. 6. Choice to
Minnesota. 7. Boozer, Emerson (RB), Maryland St. 8. Choice
to New York. 9. Stewart, Dale (WR), Pittsburgh. 10. Marion,
Jerry (RB), Wyoming 11. Washington, Charley (RB),
Grambling. 12. Choice to Dallas. 13. Dial, Benjy (OB), Eastern
New Mexico. 14. Novogratz, Joe (LB), Pittsburgh. 15. Dobson,
Joe (OT), Idaho. 16. Long, Jim (WR), Purdue, 17. Brundage,
Mike (OB), Oregon. 18. Lucas, Kenny (OB), Pittsburgh. 19. Neilson, Dave (OB), Albion. 20. Springer, Ron (OT), Albion.

1965

1. Choice to Chicago. 2. Jefferson, Roy [WR], Utah. 3. Choice to New York. 4. Choice to Detroit. 5. Choice to Green Bay. 6. Choice to Green Bay. 7. Browning, Charlie [RB], Washington. 8. Howley, Bill [E], Pittsburgh. 9. Neville, Tom [T], Mississippi St. 10. Tobey, Dave [C], Oregon. 11. Molden, Frank [T], Jackson St. 12. Lofquist, Craig [B], Minnesota. 13. Wilburn, J. R. [B], South Carolina. 14. Butler, Jim [B], Edward Waters. 15. Carrell, John [T], Texas Tech. 16. Dusenbury, Doug [K], Kansas St. 17. Canale, Whit [B], Tennessee. 18. Howard, Bob [B], Stanford. 19. Price, Lonnie [B], Southwestern Louisiana. 20. Fertig, Craig [OB], So. Carolina.



1964

1. Martha, Paul (B), Pittsburgh. 2. Choice to Chicago. 2-a. Kelly, Jim (E), Notre Dame (choice from Chicago). 3. Baker, Ralph (LB), Penn State. 4. McGee, Ben (T), Jackson St. 5. Alley, T. W. (T), William & Mary. 6. Gibson, Tom (G), So. Carolina, 7. Smith, Bobby (B). No Texas St. 8. Eurrington, Bob (B), No. Carolina College. 9. Nichols, Bob (T), Stanford. 10. Choice to Cleveland. 11. Soleau, Bob (G), William & Mary. 12. Sherman, Bob (B), Iowa. 13. Baker, Glenn (T), Washington St. 14. Jenkins, Tom (G), Dhio St. 15. Brown, Barry (E), Florida. 16. Kesler, Ed (B), No. Carolina. 17. Shaw, Dennis (C), Detroit. 18. Dobbins, Oliver (B), Morgan St. 19. Marshall, Don (T), Lehigh. 20. Generalovich, Brian (E), Pittsburgh.

Steelers All-Time Draft Picks

1963

1. Choice to Chicago. 2. Choice to Baltimore. 3. Choice to Green Bay. 4. Choice to Chicago. 5. Choice to Los Angeles. 6. Choice to Chicago. 7. Choice to Green Bay. 8. Atkinson, Frank (T), Stanford. 9. Carrington, Gene (T), Boston College. 10 Nelsen, Bill (QB), So. California. 11. Dixson, Hewritt (B), Florida A & M. 12. Curry, Roy (B), Jackson St. 13. Gray, Hal [LB], Los Angeles St. 14. Dickerson, Bob (E], Bethune-Cookman. 15. Szykowny, Matt (QB), Iowa. 16. Russell, Andy [LB], Missouri. 17. Stein, Tim (C), Miami (Uhio). 18. Bradshaw, Jim (B), Chattanooga. 19. Berg, Roger (T), St. Thomas [Minn.]. 20, Traficant, Jim (QB), Pittsburgh,

1962

1. Ferguson, Bob (B), Ohio St. 2. Choice to Chicago, 3. Choice to Los Angeles. 4. Choice to Detroit. 5. Choice to Baltimore. 6. Choice to San Francisco. 7. Collins, Jack (B), Texas. 8. Ballman, Gary (B), Michigan St. 9. Powers, John (E), Notre Dame. 10. Vignali, Larry (G), Pitt 11. Willis, Bob (E), California. 12. Mudle, Sam (DB), Rutgers. 13. Woodward, Dave (T), Auburn. 14. Whittaker, Jim (E), Nevada. 15. Hatch, Vern (E), No. Carolina College 16. Ply, Bobby (DB), Baylor. 17. Tucker, Nat (B), Florida A & M. 18. Yarbrough, Darrell (T), Northwest Louisiana St. 19. Kuprok, John (E), Pittsburgh. 20. Knight, John (B), Valparaiso.

1961

1. Choice to San Francisco. 2. Pottios, Myron (LB),
Notre Dame. 3. Choice to Baltimore. 6. Choice to San
Francisco. 5. Choice to Baltimore. 6. Choice to Los
Angeles. 7. Hoak, Dick (B), Penn St. 8. Balthazar, George
[T], Tennessee A & L. 9. Choice to San Francisco. 10. Mack,
Bill (B), Notre Dame. 11. Clements, Skip (B),
No. Carolina. 12. Jackunas, Frank (T), Detroit. 13. Choice
to San Francisco. 14. Schmitz, Bob (LB), Montana
St. 15. McConn, Ray (B), West Texas St. 16. Scott, Wilbert (B),
Indiana. 17. Nofsinger, Terry (DB), Utah. 18. Simko, John (E),
Augustana (S.D.) 19. Wyatt, Bernie (B), Iowa. 20. Jones, Mike
[B], San Jose St.

1960

1. Spikes, Jack (B), TCU. 2. Choice to Cleveland. 3. Choice to Los Angeles. 4. Choice to Detroit. 5. Choice to St. Louis. 6. Choice to Los Angeles. 7. Dennis, Lonnie (G), Brigham Young, 8. Lanphear, Dan (G), Wisconsin. 9. Harris, Marshall (B), TCU. 10. Kapele, John (T), Brigham Young. 11. Choice to San Francisco. 12. Butler, Earl (T), No. Carolina. 13. Womack, Joe (B), Los Angeles St. 14. Keys, Brady (B), Colorado St. 15. Essenmacker, Larry (T), Alma. 16. Ames, Dave (B), Richmond. 17, Chamberlain, Dale (B), Miami (Ohio). 18. Lee, Charley (T), Iowa. 19. Turley, Howard (E), Louisville. 20. Harshberger, George (T), Wichita.

1959

1. Choice to San Francisco, 2. Choice to Detroit, 3. Choice to Los Angeles. 4. Choice to Los Angeles. 5. Choice to Green Bay, 6. Choice to Detroit, 7. Choice to Washington, 8. Barnett, Tom (B), Purdue, 9. Davis, Hal (G), Houston, 10. Gunnels, Riley (T), Georgia. 11. Curtis, Overton (B), Utah St. 12. Pavliska, Bill (B), Baylor, 13, Bohling, Dewey (B), Hardin-Simmons, 14. Peppercorn, John (E), Kansas, 15. Brodnax, John (B), LSU. 16. Carrico, Bill (G), No. Texas St. 17. Leeka, Bill (T), UCLA, 18. Seinturier, John (T), So. California, 19. Kocourek, Dave (E), Wisconsin. 20. Hayes, Rudy (B), Clemson. 21. Green, Johnny (QB), Chattanooga, 22. Polk, Burley (T), Hardin-Simmons, 23. Davie, Ernye (B), McMurru (Tex.), 24. Farmer, Wayne (T), Purdue. 25. Miller, Ron (E), Vanderbilt. 26. Scott, John (T), Ohio St. 27. Tolar, Charley (B), Northwestern Louisiana. 28. Hall, Ronnie (B), Missouri Valley. 29. Loncar, Dick (T), Notre Dame, 30, Fierstad, Willus (B), Minnesota

1958

1. Choice to San Francisco, 2. Krutko, Larry [B], West Virginia. 3. Krisher, Bill (G), Oklahoma. 4. Choice to Los Angeles, 5. Choice to Los Angeles, 6. Lasse, Dick (E), Syracuse, 7. Choice to Baltimore, 8. Choice to Detroit, 9. Choice to Detroit, 10, Campbell, Dick (D), Marquette, 11, Aldrich, Larry (E), Idaho, 12. Reed, Leroy (B), Mississippi, 13. Choice to San Francisco. 14. Jennings, Doyle [T], Oklahoma. 15. Sears, Ed (B), Florida. 16, Perkins, John (T), Mississippi Southern. 17. Lewis, Joe (T), Compten JC (Calif.) 18. Choice to Detroit. 19. Keady, Gene (B), Kansas St. 20. Johnson, George (T), Wake Forest, 21. Jones, Everett (G), Utah. 22. Thompson, Bill (E), Duke, 23, Trowbridge, Ken (B), No. Carolina St. 24, Roberts, Norm (E), E. Texas St. 25. Groce, Bill (B), No. Texas St. 26. Evans, Jon (E), Oklahoma A & M. 27, Dellinger, Floyd [B], Texas Tech. 28. Akin, Dean (E), Jacksonville St. (Ala.) 29. Fuguay, Mert (E), Baylor. 30. Scherer, Dick (E), Pittsburgh,

1957

1. Dawson, Lenny (OB), Purdue, 2. Michael, Bill (T), Ohio St. 3. Owens, Don (T), Mississippi Southern. 4. Choice to Washington, 5. Richards, Perry (E), Detroit, 6. Volkert, George (B), Georgia Tech. 7. Johnson, Curley (B), Houston, B. Choice to Chicago Bears. 9. Hutchings, Charley (T), Mlami (Fla). 10. Jelic, Ralph [B], Pittsburgh. 11. Hughes, Dick (B), Tulsa. 12. Ellison, Vern (G), Oregon St. 13. Underwood, Dwaine (T), Oklahoma A & M. 14. Crawford, Jim [B], Wyoming, 15. Canil, Herman [T], Pittsburgh. 16. Choice to Baltimore, 17. Salvaterra, Corny (B), Pittsburgh. 18. Bigbee, Len (E), E. Texas St. 19. Bennett, Phil (E), Miami (Fla.) 20. Szuehan, John (T), No. Carolina St. 21. Cichowski, Gene [QB], Indiana. 22. Thomas, Aurelius (G), Ohio St. 23. Pollock, Bob (T), Pittsburgh. 24. Francis, Gary (E), Illinois. 25. Hinesley, Jim (E), Michigan St. 26. Swann, Bob (T), Vanderbilt. 27. Konkoly, Bob (B), Xavier. 28. Kolinsky, Frank (T), Tennessee. 29. Ramage, Tom (G), Utah St. 30. Serier, Don (E), Arkansas St.

14

STAF

FOOTBALL

PITTSBURGH Steelers

Steelers All-Time Draft Picks

1956

Bonus Choice: Glick, Gary (B), Colorado St. 1. Davis, Art (B), Mississippi St. 2. Krupa, Joe [T], Purdue. 3. Taylor, Jim (C), Baylor. 4. Murley, Dick (G), Purdue. 5. Murakowski, Bill (B), Purdue, 6, Taylor, Ray (B), TCU, 7, Gaspari, Dick (C), George Washington. 8. Wellman, Vere (G), Wichita. 9, Edmonds, Wayne (G), Notre Dame. 10, Baldacci, Lou (B), Michigan, 11. Choice to Detroit, 12. Tarasovic, Phil (E), Yale, 13. Holley, Weldon (B), Baylor, 14. Emmons, Jim (T), Alabama. 15. Choice to San Francisco. 16. Reed, Lionel (B), Cen. Oklahoma St. 17. Schmidt, Bill (G), Pittsburgh. 18. Stephens, John (B), Holy Cross. 19. Jacobs, Jerry (G), Florida St. 20. Glatz, Fred (E), Pittsburgh. 21. Martell, Gene (T), Notre Dame. 22. DiPasquale, Ray [B], Pittsburgh. 23. Neft, Pete [QB], Pittsburgh 24, Engram, Bryan (E), TCU, 25, O'Dell, Bill [B], Clemson, 26. Sweeney, Frank [G], Xavier, 27. Benson, Buddy [B], Arkansas, 28. DeGraaf, Bill (B), Cornell, 29. Thompson, Wes (T), Alabama.

1955

1. Varrichione, Frank (T), Notre Dame, 2. Choice to Los Angeles, 3. Bernet, Ed (E), SMU. 4. Broussard, Fred (C), Texas A & M & Northwestern Louisiana, 5, Mason, George (T), Alabama, 6, Harkey, Lem (B), Empona, 7, Reeve, Hal-(T), Oregon. 8. Choice to Detroit. 9. Unitas, John (OB), Louisville, 10. Boyle, Terry [T], Cincinnati, 11. Eaton, Vic [DB], Missouri, 12. Cooke, Jim (E), Lincoln (Pa.) 13. Whitmer, Bob (B), Purdue. 14. Byrne, John (G), John Carroll. 15. Duckett, Ellis [B], Michigan St. 16. Vincent, Frank [C], Glenville St. (W. Va.) 17. Merchant, Ed (B), Miami (Ohio), 18. Maier, George (G), Marshall. 19. Smith Ed (B), Texas Southern. 20. Matykiewicz, Lou (E), Iowa. 21. Phenix, Rees (T), Georgia Tech. 22. McCabe, Richie [B], Pittsburgh, 23. Holz, Gordy [T]. Minnesota, 24. Mayock, Mike [E], Villanova, 25. Bull, Charlie (G), Missouri. 26. Soltau, Jim (E), Minnesota, 27. Sanford, Bill [B], Hofstra. 28. Williams, Dave [G], Ohio St. 29. Sinclair, Bernie (E), Texas A & M. 30. Caruzzi, Jim (B), Marquette.

1954

1, Lattner, John (B), Notre Dame, 2, Stark, Pat (B), Suracuse, 3. Miner, Tom [E], Tulsa. 4. Choice to Los Angeles, 5. Choice to San Francisco, 6. Pepper, Laurin (8), Mississippi Southern. 7. D'Brien, Jack (E), Florida. 8. Cameron, Paul (B), UCLA. 9. Zombeck, Joe (E), Pittsburgh. 10. Fisher, Bob [T], Tennessee. 11. Cimarolli, Lou [B], Pittsburgh. 12. Fritz, Don (E), Cincinnati, 13, Lattimer, Charley (C), Maryland, 14. Bradford, Roger (E), Waynesburg & Duguesne, 15, Drake, Tom (G), Chattanooga. 16. Krol, Cas [T], Detroit. 17. Fulyier, Joe [C]. Oregon St. 18. Penza, Don (E), Notre Dame. 19. Rydalch, Don (B), Utah. 20. Prender, Fred (B), W. Chester St. 21. Tassotti, Dan (T), Miami (Fla.) 22. Lapsley, John (G), Northeastern. 23. Pascarella, Joe (T), Penn St. 24. Flangagan, Jack (E), Detroit. 25. Barron, Jim (T), Mississippi St. & Tulsa. 26, Varaitis, Joe (B), Penn. 27. Yewcic, Tom (B), Michigan St. 28. Bush Joe (G), Notre Dame, 29, Fagan, Joe (T), John Carroll, 30, Sweatte, Juel (B), Oklahoma.

1953

1. Marchibroda, Ted (OB), Detroit & St. Bonaventure, 2. Johnson, John Henry (B), St. Marys [Cal.] & Arizona St. 3. Matuszak, Mary [LB], Tulsa, 4. Coltergann, Lloud [E]. Maryland, S. Gaona, Bob (T), Wake Forest, 6. Barton, Tom [G], Clemson, 7, Alderton, John [E], Maryland, 8, Perry, Lowell (E), Michigan. 9. Samese, Pat (T), Temple. 10. Holohan, Frank (T), Tennessee. 11. Choice to Chicago Bears, 12. Robertson, Jerry (B), Kansas. 13. Davis, Leo (E), Bradley. 14. Montgomery, Charley (T), Mississippi, 15, D'Neill, Bob (E), Notre Dame, 16, Zacharu, John (B), Miami (Ohio), 17, Ouinn, Reed, [B], Florida. 18. Holben, Carl [T], Duke. 19. Williams, John [B], Louisville, 20, Hayley, Wil Lee [E], Auburn, 21, Earley, Don (G), So. Carolina. 22. O'Connor, Ed (T), Maryland. 23. Correll, Ray (G), Ken-tucky 24 Schneidenbach, Bob (B), Miami (Fla.). 25. Hampel, Vic (E), Houston. 26. McLairen, Jack (E), Bethune-Cookman. 27 Delaney, Jack (B), Cincinnati. 28. Cimini, Joe (T), Mississippi St. 29, Massaro, Art (B), W & J. 30. Tepe, Lou [C], Duke.

1952

1. Modzelewski, Ed (B), Maryland. 2. Tarasovic, George [C], LSU. 3. Wadiak, Steve (B), So. Carolina. 4. Gearding. Jack (T), Xavier. 5. Choice to Chicago Bears. 6. Choice to Los Angeles. 7. Hipps, Claude (B), Georgia. 8. Choice to Chicago Bears, 9. Payne, Herky [B], Tennessee. 10. Gilmartin, George (B), Xavier. 11. Spinks, Jack (B), Alcorn A & M. 12. McFadden, Mary [T], Michigan St. 13. Flood, Dave (B), Notre Dame. 14. Davis June (G), Texas. 15. Pivirotto, Dick (B), Princeton. 16. Ladygo, Pete (G), Maryland. 17. Smithwich, Pat (E), St. Norberts. 18. MacDonald, Andy (B), Cen. Michigan. 19. Kerkorian, Gary (QB). Stanford 20. Simeone, Dan (T), Villanova. 21. Babcock, Harry (E), Georgia. 22. Byrne, Bob (B), Montana St. 23. Pollock, Vic (B), Army, 24. Bestwick, Bob (OB), Pittsburgh, 25. Robinson, Bill (B), Lincoln (Mo.) 26. Wilson, Bobby (B), Alabama. 27. Doyle, Skip (B), Ohio St. 28. Hanifan, Jerry (B), St. Bonaventure, 29. Wariner, Chris (E), Pittsburgh, 30. Kissel, Ed (B), Wake Forest.

1951

1, Avinger, Clarence (B), Alabama. 2, Ortmann, Chuck (B), Michigan. 3 Sulima, George (E), Boston University. 4, French, Barry (1), Purdue, 5. Sampson, Floyd (B), McMurry, 6. Dodril, Dale (G), Colorado A & M. 7, Mathews, Ray (B), Clemson, B. Minarik, Hank. [E], Michigan St. 9. Schweder, John (G), Penn. 10. Salata, Paul (E), So. California, 11 McCitcheon, Joe (G), Washington & Lee, 12, Brandt, Jim (B), St. Thomas (Minn.), 13. Szabo, Bill (T), Bucknell. 14. Mizerany, Mike [G], Alabama. 15. Webb, Clay (B), Kentucky. 16. Oberg, Lambert (C), Trinity (Conn.). 17. Ghelmann, Ted (T), William & Mary, 18. Field, Pat (B), Georgia, 19. Pavilkowski, Bill (B), Boston University, 20. Donnelly, Tom [T], Holy Cross, 21. Cheatham, Ernie (T), Loyola (Cal.) 22. Hendley, Dick (B), Clemson. 23. Minor, Joe (E), John Carroll. 24. Alois, Art (C), San Francisco. 25. Calvin, Tommy (B), Alabama. 26. Pearman, Bill (G), Tennessee. 27, Radcliffe, Bob (B), Wisconsin. 28. Hansen, Howie (B), UCLA. 29. Smith, Fred (E), Tulsa. 30. Gruble, John (E), Tennessee.

Steelers All-Time Draft Picks

1950

1. Chandnois, Lynn (B), Michigan St. 2. Stautner, Ernie (T), Boston College. 3, Hughes, George (G), William & Mary. 4. Choice to Chicago Bears. 5. Allen, Lou [T], Duke, 6. Mattson, Ed (B), Trinity (Texas), 7. Smith, Truett (B), Mississippi St. & Wyoming. 8. Rogel, Fran (B), Penn St. 9. Druen, Max (T), Tulane. 10. Choice to Chicago Cards. 11. Williams, Charley (E), Sam Houston St. 12. Choice to Chicago Cards. 13. Norton, Negley [T], Penn St. 14. Kynes, Jim [C], Florida. 15. Russell, Harry (B), San Jose St. 16. Barkouskie, Bernie (G), Pittsburgh, 17, Bodine, Al (B), Georgia, 18, Powell, Kenneth (E), No. Carolina, 19, Gaul, Frank (T), Notre Dame, 20. DeNoia, Mike [B], Scranton, 21. Tomlinson, Dick [G], Kansas. 22. Burak, Stan [B], George Washington. 23. Kersulis, Walt (E), Illinois. 24. Weaver, John (6), Miami (Ohio), 25. Numbers, Bob (C), Lehigh, 26. Vaccaro, Nick (B), Florida. 27. Kreiser, Elmer (E), Bloomsburg St. 28. Diehl, Jerry (B), Idaho. 29. DePasqua, Carl (B), Pittsburgh. 30. Hudak, Ed [T], Notre Dame

1949

1. Gage, Bobby (B), Clemson. 2. Davis, Harper (B), Mississippi St. 3. Walsh, Bill (C), Notre Dame. 4. Geri, Joe (B), Georgia. 5. Long, Bill (E), Oklahoma A & M. 6. Brightwell, Doug (C), TCU. 7. Talarico, Bill (B), Penn. 8. Brown, George (G), TCU. 9. Breenan, Tom (T), Boston College. 10. Hood, Bob (E), Alabama. 11. Sanders, Al (C), Mississippi Southern. 12. Finks, Jimmy (B), Tulsa. 13. Walston, R. R. [G), No, Texas St. 14. Moon, Dave (B), SMU. 15. Sobczak, Ed (E), Michigan. 16. Snell, Denvard (T), Auburn. 17. Kissell, Veto (B), Höly Cross. 18. Shipman, Clint (T), E. Texas St. 19. McBridge, Jack (E), Rice. 20. Mann, Ben (G), Mississippi, 21. Jackura, Joe (C), Georgia. 22. Johnson, Lloyd (B), W. Texas St. 23. Owens, Jim (E), Okla-homa. 24. Snowden, Ivan (T), Texas A & I. 25. Goff, Bobby (B), Texas A & M.

1948

1. Edwards, Dan (E), Georgia. 2. Nuzum, Jerry (B), New Mexico A & M. 3. Wozniak, John (G), Alabama. 4. Gasparella, Joe (DB), Notre Dame. S. Long, Bill (B), Penn. 6. Cooper, Jim (C), No. Texas St. 7. Ryan, Ed (E), St. Mary's (Cal.) 8. Deranek, Dick [B], Indiana. 9. Redfield, Paul [T], Colgate. 10. Papach, George (B), Purdue, 11, Finical, Tom (E), Princeton, 12, Lane, Clayton (T), New Hampshire. 13. Mazuca, Dick (G), Canisius, 14. McPeak, Bill [E], Pittsburgh, 15. Messoline, Frank (B), Scranton, 16. Lane, Tom (T), Muhlenburg, 17. Barbolak, Pete (T), Purdue. 18. Fogler, Fred (B), Duke. 19. Snyder, Charley [T], Marshall. 20. Stevens, Tally (E), Utah. 21. Norman, Dike (C), Washington & Lee, 22, Simmons, Floyd (B), Notre Dame. 23. Hausser, Paul (T), Wichita. 24. Ramsay, Bob (B), SMU. 25. Whitlow, Felton [T], No. Texas St. 26. Bowen, Dinky (B), Georgia Tech. 27. Gibron, Abe (G), Purdue, 28. Hilkene, Bruce [T], Michigan. 29. Zuchowski, Ted [T], Toledo. 30. De-Matteo, Tony (B), Pittsburgh.

1947

1. Bechtol, Hub [E], Texas. 2. Mastrangelo, John [G], Notre Dame. 3. Wydo, Frank [T], Cornell. 4. Aschenbrenner, Frank [B], Northwestern. 5. Meeks, Bryant [C], So. Carolina, 6. Shipkey, Jerry (B), UCLA. 7. Vander Clute, Bert (G), Wesleyan. 8. Gibson, Paul (E), No. Carolina St. 9. Medd, Jack (C), Wesleyan. 10. Fitch, Jack [B], No. Carolina. 11. Parseghian, Ara (B), Miami [Ohio], 12. Moore, Bill (T), Penn St. 13. Bruno, Larry (B), Geneva. 14. Jenkins, Ralph (C), Clemson. 15. Nickel, Elbie (E), Cincinnati 16, Cregar, Bill (C), Holy Cross. 17. Mulready, Jerry (B), No. Dakota St. 18. Smith, Warren (T), Kansas Wesleyan. 19. Hamilton, Fred [T], Vanderbilt. 20. Taylor, Fred. (E), TCU. 21, Bushmaier, Binks (B), Vanderbilt. 22, Davis, Paul (B), Otterbein, 23. Kalminar, Tommy (B), Pitt & Nevada. 24. Mohr, Don (E), Baldwin-Wallace. 25. Young, Art (6), Dartmouth. 26. Sazio, Ralph (T), William & Mary. 27. Pitzer. Dick (E), Army. 28. Stalloni, Tom (T), Delaware. 29. DiFrancesca, Vince (G), Northwestern. 30, Lahr, Warren (B), Western Reserve.

1946

1. Blanchard, Doc (B), Army. 2. Clark, George (B), Duke. 3. Rowe, Harmond (B), Baylor & San Francisco. 4. Tepsic, Joe [B], Penn St. 5. Seiferling, Jack [B], Utah St. 6. Woods, Marion (G), Clemson. 7. Reinhardt, Tom (T), Minnesota. 8. Ponsetto, Joe [B], Michigan. 9. Evans, Bob (B), Penn. 10. Bonwell, Mel (B), Central lowa, 11, Holloway, Doc (G), William & Mary, 12. Owen, Carroll (B), Catawba, 13. Poppin, George [T], New Mexico. 14. McCain, Bob (E), Mississippi. 15. Tallchief, Tom (T), Oklahoma. 16. Perl, Al (B), Youngstown & Georgia. 17. Lopez, Russ (C), West Virginia. 18. Garrison, Charles [G], Wake Forest, 19, Cloud, Bill (T), Temple, 20, Garbinski, Mike, (B), Penn St. 21. Loiacano, Charley (C), Lafayette, 22. Johnson, George (T), Pittsburgh, 23. Leitheiser, Bill (G), Duke, 24. Adams, Roger (C), Florida. 25. Verkins, Bob (B), Tulsa. 26. Castle Clarence (B), Mississippi. 27. Marino, Marchi (T), Penn State, 28, Hansen, Bob (E), UCLA, 29, Graves, Larry (T), Newberry, 30. Bruce, Gall (E), Washington.

1945

1. Duhart, Paul (B), Florida, 2. Dugger, Jack (E), Ohio St. 3. Dellastatious, Bill (B), Missouri. 4. Adamas, Roger (C), Florida. S. Mehelich, Chuck (E), Duquesne. 6. Browning, Greg (E), Denver, 7. Wolak, Mike (B), Duquesne, 8. Hughes, Tom (T), Purdue & Missouri. 9. Pense, Leon [B], Arkansas. 10. Brandau, Art (C), Tennessee. 11. Ball, Ray (B), Holy Cross. 12. Basi-Ione, Frank (B), Duquesne. 13. Monahan, John (E). Dartmouth. 14. Odelli, Mel (B), Duquesne. 15. Choice to Chicago Bears. 16. Ungles, Jim (B), Kansas St. 17. Itzel, John (B), Pittsburgh, 18. Wizbicki, Alex (B), Holy Cross, 19. Landrigan, Jim (T), Holy Cross & Dartmouth, 20, Lilienthal, Bill (T), Villanova 21. Price, Art (B), Rutgers. 22. Malmberg, Don (B), UCLA. 23. Hartwell, Everette (E), Auburn. 24. Cain, Ed (B), Rice. 25. Carlaccini, Angelo (B), Pittsburgh. 26. Burns, Ed (B), Boston College. 27. Stough, Glen (T), Duke. 28. Marsh, Jim (T), Oklahoma A & M. 29. Grant, Ralph (B), Bucknell, 30. Kondria, John [T], St. Vincent,

PLAYERS



Steelers All-Time Draft Picks

1944

1. Podesto, Johnny (B), St. Mary's Cal. 2. Odell, Bob (B), Penn, 3. Gantt, Bob (E), Duke, 4. McCaffray, Art (T), Santa Clara & College of Pacific, 5, Owen, George (G), Wake Forest, 6, Savage, Dan (B), Brown, 7. Freitas, Jess (B), Santa Clara, 8. Titus, George (C), Holy Cross. 9. Stofko, Ed (B), St. Francis. 10. Jansa nte, Val (E), Duquesne. 11 Buda, Carl (G), Tulsa. 12. Gray, Sam (E), Tulsa, 13. Longacre, Bob (B), William & Mary, 14. Zetty, Les (E), Muhlenberg, 15, Myers, Jim (G), Tennessee, 16, Gottlieb, Joe (8), Duquesne. 17. Davis, Hugh (8), Michigan St. 18. Sullivan, Bill (E), Villanova. 19. Woodside, Jimmy (C), Temple, 20. Miller, Bill (B), Penn. 21. Lawson, Bob (E), Holy Cross. 22. Caver, Hank (B), Presbyterian. 23. Carter, Paul (T), Michigan St. 24. Holben, Dick (T), Muhlenberg. 25. Tippee, Howard (B), Iowa St. 26. Maimberg, Charley (T), Rice. 27. Ashbaugh, Russ (B), Notre Dame. 28. Petroski, Pat (G), Miami (Fla.) 29. Tosti, Joe (E), Scranton. 30. Seelinger, Len (B), Wisconsin.

1943

1. Daley, Bill (B), Minnesota. 2. Russell, Jack (E), Baylor. 3. Connolly, Harry (B), Boston College. 4. Sossamon, Lou (C), So. Carolina. 5. Ratto, Al (C), St. Mary's (Cal.) 6. Curry, Ray (E), St. Mary's (Cal.) 7. Murphy, Ed (E), Holy Cross, 8, Dwelle, Dick (B), Rice, 9, Wukits, Al (C), Duquesne: 10. Repko, Joe (T), Boston College, 11. Boltrek, Pete (T), No. Carolina St. 12, Shiekman, Mort (G), Penn. 13. Crain, Milt (B), Baylor. 14. Kielbasa, Max (B), Duquesne. 15. Skorich, Nick (G), Cincinnati, 16. Field, Jackie (B), Texas, 17. Bucek, Felix [G], Texas A & M. 18, Welsh, Johnny (B), Penn. 19, Compagno, Tony (B), St. Mary's (Cal.) 20. Zapalac, Willie (B), Texas A & M. 21. Bain, George (T), Dregon St. 22. Wynne, Clay [T], Arkansas. 23. Cibulas, Joe (T), Duquesne. 24. Yambrick, Bill (C), Western Mich-igan. 25. Freeman, Jack (G), Texas, 26, Goode, Joe (B), Duquesne, 27, Durishan, Jack (T), Pittsburgh, 28. Lobpries, Fritz (G), Texas, 29. Jones, Art (B), Haverford, 30, Ruman, Bob (B), Arizona.

1942

1. Dudley, Bill (B), Virginia. 2. Martin, Vern (B), Texas. 3. Casanega, Ken(B), Santa Clara. 4. Kutner, Mal (E), Texas. 5. Sandig. Curt (B), St. Mary's (Tex.) 6. Greene, Charley (T), Tulsa. 7. Butler, Johnny (B), Tennessee. 8. Spendlove, Floyd (T), Utah. 9. Chase, Rayburn (B), Missouri. 10. Steele, Ernie (B), Washington. 11. Wood, Thornley (B), Columbia. 12. Roach, Bill (E), TCU. 13. Holt, Wayne (G), Tulsa. 14. Mosher, Clure (C), Louisville. 15. Law, Hubbard (B), Sam Houston. 16. Tomasic, Andy (B), Temple. 17. Chamberlain, Garth (T), Brigham Young. 18. Rokisky, John (E), Duquesne. 19. Jenkins, Ray (B), Colorado. 20. Kapriva, Frank (G), Wake Forest.

1941

1. Gladchuk, Chet (C), Boston College. 2. Knolla, Johnny (B), Creighton. 3. Ringgold, Jim (B), Wake Forest. 4. Sears, Vic (T), Oregon St. 5. Suffridge, Bob (G), Tennessee. 6. Robert, Jim (C), Marshall. 7. Elrod, Ervin (E), Mississippi St. 8. Fritz, Ralph (G), Michigan. 9. Uremovich, Emil (T), Indiana. 10. Severin, Paul (E), No. Carolina, 11, Cotton, Russ (B), Texas Mines, 12, Goree, J. W. (G), LSU, 13. Eibner, John (T), Kentucky. 14. McAfee, Wes (B), Duke, 15. Fox, Terry (B), Miami (Fla.) 16. Cornwall, Bill (T), Furman, 17. Kerr, George (G), Boston College, 18. Bjorcklund, Bob (E), Minnesota, 19. Castiglia, Jim (B), Georgetown, 20. Landsberg, Mort (B), Cornell.

1940

1. Eakin, Kay (B), Arkansas. 2, Wenzel, Ralph (E), Tulane. 3. Kiick, George (B), Bucknell. 4. Ivy, Frank [E], Oklahoma. 5. Goff, Clark (T), Florida. 6. Bykowski, Frank (G), Purdue. 7. Cignetti, Pete (B), Boston College. 8. Nery, Carl (G), Duquesne. 9. Boisseau, Dick (T), Washington & Lee. 10. Shu, Paul (B), VMI. 11. Cox, Cary (C), Alabama. 12. Pirro, Rocco (B), Catholic. 13. Noppenberg, John (B), Miami (Fla.) 14. Stublar, Nick (T), Santa Clara. 15. McCarthy, Ray (B), Santa Clara. 16. Gajecki, Leon (C), Penn St. 17. Sullivian, Mike (E), No. Carolina St. 18. Daly, Seaton (T), Gonzaga. 19. Harvey, Thad (T), Notre Dame. 20. Katzenstein, Marvin (T), Colorado Mines.

1939

1. Choice to Chicago Bears. 2. Choice to Brooklyn. 3. Patterson, Bill (B), Baylor. 4, McCullough, Hugh (B), Oklahoma. 5. Wheeler, Ernie (B), No. Dakota St. 6. Boyd, Sam (E), Baylor. 7. Palumbo, Eddie (B), Detroit. 8. Nelson, Ole (E), Michigan St. 9. Petro, Steve (G), Pittsburgh. 10. Lee, Jack (B), Carnegie Tech. 11. Tomasetti, Lou (B), Bucknell. 12. Cochran, Denny (B), St. Louis. 13. Hoffman, Fabian (E), Pittsburgh. 14. Clary, Ed (B), So. Carollina. 15. Tosi, John (C), Niagara. 16. Lezouski, Al (G), Pittsburgh. 17. Longhi, Ed (C), Notre Dame. 18. Shrik, Dave (E), Kansas. 19. Peters, Frank (E), Washington. 20. Sheldrake, Tom (E), Washington. 20. Sheldrake, Tom (E), Washington.

1938


1. White, Byron (B), Colorado. 1-a. Filchock, Frankie (B), Indiana. 2. Choice to New York. 2-a. Choice to Detroit. 3. Midler, Lou (T), Minnesota. 4. Platukis, George (E), Duquesne. 5. King, Ray (E), Minnesota. 6. Burnette, Tom (B), No. Carolina. 7. McDonough, Paul (E), Utah. B. McCarty, Pat (C), Notre Dame. 9. Choice to Cleveland. 10. Choice to Chicago Cards,

1937

1. Basrak, Mike (C), Duquesne. 2. Finley, Bob (B), SMU. 3. Breeden, Bill (E), Oklahoma. 4. Hewes, Bo (B), Oklahoma. 5. Free, Jack (B), Missouri. 6. Roach, Walt (E), TCU. 7. Haines, Byron (E), Washington. 8. Kordick, Marty (G), St. Mary's (Cal.). 9. Patanelli, Matt (E), Michigan. 10. Nevers, Stan (T), Kentucky.

1936

1. Shakespeare, Bill (B), Notre Dame. 2. Barnum, Lee (B), West Virginia. 3. Grayson, Bobby (B), Stanford. 4, Spain, Truman(T), SMU. 5. Sandefur, Wayne (B), Purdue. 6. Orr, Maurice (T), SMU. 7. Peters, Marty (E), SMU. B. Karpowich, Ed (T), Catholic. 9. Meglen, Joe (B), Georgetown.



2006 PLAYERS

Steelers All-Time Individual Leaders

PITTSBURGH Steelers

	Player	Att.	Comp.	Yards	Pct.	TDs	Int.	Rtg.
1.	Terry Bradshaw (1970-83)	3,901	2,025	27,989	51.9	212	210	71.1
2.	Kordell Stewart (1995-02)	2,107	1,190	13,328	56.4	70	72	72.3
3.	Neil O'Donnell [1990-95]	1,871	1,069	12,867	57.1	68	39	81.6
4.	Bubby Brister (1986-92)	1,477	776	10,104	52,5	51	57	69.8
5.	Bobby Layne (1958-62)	1,156	569	8,983	49.2	67	81	70.7
6.	Jim Finks (1949-55)	1,382	661	8,854	47.8	55	88	48.5
7.	Mark Malone [1980-87]	1,374	690	8,582	50.2	54	68	62.1
8.	Tommy Maddox (2001-05)	1,036	603	7,139	58.2	42	40	76.7
9.	Mike Tomczak (1993-99)	973	546	6,649	56.1	37	42	72.0
10.	Ed Brown [1962-65]	736	339	5,821	44.7	30	50	57.7
11.	Ben Roethlisberger (2004-05)	563	364	5,006	64.7	34	20	98,3
12.	Bill Nelsen [1963-67]	589	274	4,440	46.5	28	30	67.0
13.	Dick Shiner (1968-69)	513	245	3,278	47.8	25	27	54.7
14.	Cliff Stoudt (1977-83)	479	244	3,217	50.9	14	28	57.9
15.	David Woodley (1984-85)	339	179	2,630	52.8	14	21	66.2
16.	Kent Nix [1967-69]	451	217	2,597	48.1	14	33	46.1
17.	Terry Hanratty (1969-75)	417	159	2,428	38.1	24	34	42.6
18.	Earl Morrall [1957-58]	335	145	2,175	43.3	12	19	53.9
19.	Joe Gilliam [1972-75]	331	147	2,103	44.4	9	17	53.3
20.	Ted Marchibroda (1953, 55-56)	340	157	1,931	46.2	15	24	49.3

Ste	elers All-Time Rushing Le	aders			
	Player	Att.	Yds.	Avg.	TDs
1.	Franco Harris [1972-83]	2,881	11,950	4.1	91
2.	Jerome Bettis (1996-05)	2,683	10,571	3.9	78
3.	John Henry Johnson [1960-65]	1,025	4,383	4.3	26
4.	Frank Pollard [1980-88]	953	3,989	4.2	-20
5.	Dick Hoak [1961-70]	1,132	3,965	3.5	2
6.	Barry Foster (1990-1994)	915	3,943	4.3	26
7.	Rocky Bleier [1968, 1970-80]	928	3,865	4.2	2:
8.	Walter Abercrombie (1982-87)	842	3,343	4.0	- 23
9.	Fran Rogel (1950-57)	900	3,271	3.6	17
0.	Merril Hoge (1987-93)	819	3,115	3.8	2:
1.	John Fuqua (1970-76)	699	2,942	4.2	2:
2.	Tom Tracy (1958-63)	727	2,712	3.7	15
13.	Kordell Stewart [1995-02]	496	2,561	5.2	36
4.	Terry Bradshaw (1970-83)	444	2,255	5.1	32
5.	Preston Pearson (1970-74)	573	2,243	3.9	
6.	Lynn Chandnois (1950-56)	593	1,934	3.2	17
7.	Earnest Jackson (1986-88)	470	1,921	4.1	
8.	Amos Zereoue (1999-03)	434	1,698	3.9	
9.	Sidney Thornton (1977-82)	356	1,512	4.2	18
20.	Bill Dudley (1942, 1945-46)	343	1,505	4.4	14

	Player	TDs	PATs	FGs	Pts
1.	Gary Anderson [1982-93]	0	416	309	1,343
2.	Roy Gerela (1971-78)	0	293	146	73:
3.	Franco Harris [1972-83]	100	0	.0	600
4.	Jerome Bettis [1996-05]	80	**1	0	482
5.	Norm Johnson [1995-98]	0	137	105	452
6.	Jeff Reed (2002-05)	0	126	92	402
7.	John Stallworth [1974-87]	#64	0	0	#384
8.	Kris Brown (1999-01)	0	98	80	336
9.	Hines Ward (1998-05)	53	**4	0	326
10.	Lynn Swann (1974-82)	+53	0	0	+318
1.	Mike Clark [1964-67]	0	116	572	287
12.	Lou Michaels (1961-63)	0	91	622	277
13.	Louis Lipps [1984-91]	*46	0	0	*276
14.	Ray Mathews [1951-59]	43	1	0	@261
15.	Buddy Dial (1959-63)	42	0	0	252
	Kordell Stewart (1995-02)	++42	0	0	252

[#] Includes 1 rushing TD @ Includes 1 Safety ++ Includes 5 receiving TDs + Includes 1 TD on Punt Return

^{*} Includes 4 rushing TDs, 3 TDs on Punt Returns ** Includes 1 2-pt. Conversion

PITTSBURGH Steelers 🐳

Steelers All-Time Individual Leaders

Ste	elers All-Time Receiving L	eaders	a marine		
	Player	NO.	Yds.	Avg.	TDs
1.	Hines Ward (1998-05)	574	7,030	12.2	52
2.	John Stallworth [1974-87]	537	8,723	16.2	63
3.	Louis Lipps (1984-91)	358	6,018	16.8	39
4.	Lynn Swann (1974-82)	336	5,462	16.3	51
5.	Elbie Nickel [1947-57]	329	5,133	15.6	37
6.	Franco Harris (1972-83)	306	2,284	7.5	9
7.	Plaxico Burress (2000-04)	261	4,164	16.0	22
8.	Charles Johnson (1994-98)	250	3,400	13.5	15
9.	Merril Hoge (1987-93)	241	2,054	8.5	13
10.	Ray Mathews (1951-59)	230	3,919	16.1	34
11.	Buddy Dial (1959-63)	229	4,723	20.6	42
12.	Yancey Thigpen (1992-97)	222	3,641	16.4	21
13.	Bennie Cunningham [1976-85]	202	2,879	14.3	20
14.	Roy Jefferson (1965-69)	199	3,671	18.4	29
15.	Eric Green (1990-94)	198	2,681	13.5	24
16.	Ron Shanklin (1970-75)	166	3,047	18.4	24
17.	Lynn Chandnois (1950-56)	163	2,062	12.6	8
18.	Courtney Hawkins (1997-00)	160	1,829	11.4	5
19.	Antwaan Randle El (2002-05)	159	1,985	12.5	7
20.	Gary Ballman (1962-66)	154	2,949	19.2	22
21.	Dwight Stone [1987-94]	152	2,460	16.2	12
22.	Fran Rogel (1950-57)	150	1,087	7.2	2
23.	Dick Hoak [1961-70]	146	1,452	9.9	8
24.	Val Jansante (1946-51)	144	2,214	15.4	13
25.	Andre Hastings (1993-96)	143	1,566	10.9	9

Ste	elers All-Time Interception Leaders				
	Player	Int.	Yds.	Avg.	TDs
1.	Mel Blount (1970-83)	57	736	12.9	5
2.	Jack Butler (1951-59)	52	827	15.9	4
3.	Donnie Shell [1974-87]	51	450	8.8	2
4.	Rod Woodson (19987-97)	38	779	20.5	5
5.	Dwayne Woodruff (1979-85, 87-90)	37	689	18.6	3
6.	Mike Wagner (1971-80)	36	491	13.6	0
7.	Jack Ham (1971-82)	32	218	6.8	1
	Darren Perry (1992-98)	32	574	17.9	1
9.	Jack Lambert (1974-84)	28	243	8.7	0
10.	Glen Edwards (1971-77)	25	652	26.1	1
	Howard Hartley [1949-52]	25	267	10.7	0

	Player	QB Sacks
1.	Jason Gildon (1994-03)	77.0
2.	L.C. Greenwood (1969-81)	73.5
3.	Joe Greene (1969-81)	66.0
4.	Keith Willis [1982-87,89-91]	59.0
5.	Greg Lloyd (1988-97)	53.5
6.	Joey Porter (1999-05)	53.0
7.	Dwight White [1971-80]	46.0
8.	Ernie Holmes (1972-77)	40.0
9.	Kevin Green (1995-95)	35.5
10.	Gary Dunn (1977-87)	35.0
11.	Steve Furness (1972-80)	32.0
12.	Mike Merriweather (1982-87)	31.0
13.	Chad Brown (1993-97)	30.0
14.	Aaron Smith (1999-05)	29.5
15.	Robin Cole (1977-87)	27.0
16.	Jack Ham [1971-82]	25.5
17.	Keith Gary [1983-88]	25.0
18.	Gerald Williams [1986-94]	24.5
19.	Jack Lambert (1974-84)	23.5
20.	Bryan Hinkle (1982-93)	22.5
	Clark Haggans (2001-05)	22.5

	Player	Fum. Rec.	TD
1.	Ernie Stautner [1950-63]	23	1
2.	Jack Ham (1971-82)	21	
2.	Jack Ham [1971-82]	21	

Steelers All-Time Fumble Recovery Leaders

e Stautner [1950-63]		
CO.0001 [1030.03]	23	0
k Ham (1971-82)	21	0
nie Shell (1974-87)	19	1
nell Lake (1989-98)	16	2
Greene (1969-81)	16	0
in Cole (1977-87)	14	0
Greenwood (1969-81)	14	0
Lloyd [1988-97]	14	0
Blount (1970-83)	11	1
e Wagner (1971-80)	11	0
	e Statuter (1950-53) k Ham (1971-82) nie Shell (1974-87) niel Lake (1989-98) Greene (1969-81) in Cole (1977-87) g Lloyd (1988-97) Blount (1970-83) e Wagner (1971-80)	k Ham (1971-82) 21 nie Shell (1974-87) 19 nell Lake (1989-98) 16 Greene (1969-81) 16 Greenwood (1969-81) 14 Greenwood (1969-81) 14 g Lloyd (1988-97) 14 Blount (1970-83) 11

PITTSBURGH Steelers

Steelers All-Time Individual Leaders

Steelers All-Time Service

MOST SEASONS

- 15 Mike Webster [1974-88]
- 14 Donnie Shell [1974-87]
- John Stallworth (1974-87)
- Larry Brown (1971-84)
 - Mel Blount (1970-83)
 - Terry Bradshaw (1970-83)
- Ernie Stautner (1950-63)
- 13 Tunch Ilkin (1980-92)
- Joe Greene (1969-81)
- L.C. Greenwood (1969-81)
 - Jon Kolb [1969-81]
 - Sam Davis (1967-79)
 - Ray Mansfield [1964-76]
 - Gary Anderson (1982-94)
 - Dermontti Dawson [1988-00]

MOST GAMES

- 220 Mike Webster [1974-88]
- 201 Donnie Shell [1974-87]
- 200 Mel Blount (1970-83)
- 197 Gary Anderson (1982-94)
- 182 Ray Mansfield (1964-76)
- 81 Dermontti Dawson (1988-00) Joe Greene (1969-81)
- 179 David Little (1981-92)
- 177 Jon Kolb (1969-81)
- 176 Tunch Ilkin (1980-92)
- 174 L.C. Greenwood [1969-81]
- 173 Ernie Stautner (1950-63)

MOST CONSECUTIVE GAMES PLAYED

- 177 Mike Webster [1974-85]
- 170 Dermontti Dawson (1988-99)
- 168 Ray Mansfield [1964-76]

Steelers All-Time Scoring

MOST TOTAL POINTS

CAREER:

- 1,343 Gary Anderson (1982-94), 416 PATs, 309 FGs
- 731 Roy Gerela (1971-78), 293 PATs, 146 FGs
- 600 Franco Harris (1972-83), 100 TDs
- 482 Jerome Bettis (1996-05), 80 TDs, 2-PT
- 452 Norm Johnson (1995-97), 116 PATs, 79 FGs
- 402 Jeff Reed (2002-05), 126 PATs, 92 FGs
- 384 John Stallworth (1974-87), 64 TDs

SEASON

- 141 Norm Johnson (1995), 39 PATs, 34 FGs
- 139 Gary Anderson (1985), 40 PATs, 33 FGs Kris Brown (2001) 34 PATs, 30 FGs
- 123 Roy Gerela (1973), 36 PATs, 29 FGs
- 119 Gary Anderson (1983), 38 PATs, 27 FGs Roy Gerela (1972), 35 PATs, 28 FGs
- 118 Gary Anderson (1988), 34 PATs, 28 FGs
- 117 Jeff Reed (2005), 45 PATs, 24 FGs
 - Gary Anderson [1984], 45 PATs, 24 FGs

GAME:

24 Roy Jefferson (11/3/68 at Atlanta), 4 TDs Ray Mathews (10/17/54 vs. Cleveland), 4 TDs

MOST TOUCHDOWNS

CAREER

- 100 Franco Harris [1972-83]
- 80 Jerome Bettis [1996-05]
- 64 John Stallworth (1974-87)

- 53 Hines Ward (1998-05)
- Lynn Swann (1974-82)
- 46 Louis Lipps (1984-91) 43 Ray Mathews (1951-59)
- 13 Kay Mathews (1951-59) 12 Kordell Stewart (1995-02)
- Buddy Dial (1959-63)
- 37 Elbie Nickel (1947-57)

SEASON

- 15 Louis Lipps [1985]
- 14 Franco Harris [1976]
- 13 Jerome Bettis (2004)
- 12 Hines Ward (2002)
 - Franco Harris (1979)
 - Roy Jefferson (1968)
 - Buddy Dial (1961)

GAME:

- 4 Roy Jefferson (11/3/68 at Atlanta)
 - Ray Mathews [10/17/54 vs. Cleveland]
- 3 Jerome Bettis (1/1/06 vs. Detroit)
 - Jerome Bettis (9/12/04 vs. Oakland)
 - Richard Huntley (9/12/99 at Cleveland)
 Charles Johnson (11/1/98 vs. Tennessee)
 - Yancey Thigpen [12/7/97 vs. Denver]
 - Jerome Bettis [11/30/97 at Arizona] [0T]
 - Bam Morris (11/19/95 at Cincinnati)
 - Erric Pegram (11/5/95 at Chicago)
 - Ernc regram (11/5/95 at Chicago)
 - Barry Foster (9/27/93 at Atlanta) Merril Hoge (10/29/90 vs. L.A. Rams)
 - Eric Green (10/14/90 at Denver)
 - Merril Hoge (11/26/89 at Miami)
 - Walter Abercrombie [12/13/86 at N.Y. Jets]
 - Weegie Thompson [11/2/86 vs. Green Bay]
 - Louis Lipps (9/8/85 vs. Indianapolis)
 - John Stallworth (11/25/84 vs. San Diego)
 - John Stallworth (11/25/64 vs. 3an blege
 - John Stallworth [11/4/84 vs. Houston]
 - Jim Smith (9/28/80 vs. Chicago)
 - Rocky Bleier (12/5/76 vs. Tampa Bay)
 - Steve Davis [9/22/74 at Denver]
 - Franco Harris (10/29/72 at Buffalo) Earl Gros (12/21/69 vs. New Orleans)
 - John Henry Johnson [10/10/64 at Cleveland]

MOST FIELD GOALS

CAREER:

- 309 Gary Anderson (1982-94)
- 146 Roy Gerela (1971-78)
- 92 Jeff Reed (2002-05)
- 83 Norm Johnson (1995-98)
- 80 Kris Brown [1999-01]

SEASON

- 34 Norm Johnson (1995)
- 33 Gary Anderson (1985)
- 30 Kris Brown (2001)
- 29 Roy Gerela (1973)
- 28 Jeff Reed [2004]
 - Gary Anderson [1993]
 - Gary Anderson (1992)
 - Gary Anderson (1988)
- Roy Gerela (1972) 27 Gary Anderson (1983)

GAME:

6 Jeff Reed [12/1/02 vs. Jacksonville]

Gary Anderson (12/23/88 vs. Denver)

PITTSBURGH Steelers 🐳

Steelers All-Time Individual Leaders

	ST FIELD GOAL ATTEMPTS	44		
	EER:	40	Jeff Reed (2004)	
	Gary Anderson (1982-94)		Norm Johnson (1997)	
227			Gary Anderson (1985)	
127			Roy Gerela (1976)	
	Jeff Reed (2002-05)	GAM		
	Lou Michaels (1961-63)	8	Gary Kerkorian [11/30/52 vs. N.Y. Giants]	
	SON:		ST EXTRA POINT ATTEMPTS	
44			EER:	
43	Roy Gerela (1973)		Gary Anderson (1982-94)	
	Gary Anderson (1985)		Roy Gerela (1971-78)	
41	Norm Johnson (1995)		SON:	
	Roy Gerela (1972)		Matt Bahr (1979)	
	Lou Michaels (1963)	GAN 8		
	SAME:		Gary Kerkorian (11/30/52 vs. N.Y. Giants)	
8	Lou Michaels (12/2/62 at St. Louis)		ST CONSECUTIVE EXTRA POINTS MADE	
	IGEST FIELD GOALS		EER:	
55	Gary Anderson (11/25/84 vs. San Diego)		Gary Anderson [began 9/11/83 at Green Bay to 12/4/88 a	
20	Kris Brown (10/14/01 at Kansas City)	137	Norm Johnson (began 9/3/95 vs. Detroit to 12/20/98 vs.	Cincinnati)
54	Gary Anderson [12/8/91 at Houston]	Con	eelers All-Time Rushing	
53	Gary Anderson [10/21/84 at Indianapolis]	311	An armine reasoning	
52	Kris Brown [11/12/00 vs. Philadelphia]	MO	ST YARDS RUSHING	
	Norm Johnson [11/9/97 at Baltimore]	CAR	EER:	
	Gary Anderson [11/13/88 vs. Philadelphia]	1.	Franco Harris (1972-83)	11,950
	Gary Anderson (11/22/87 at Cincinnati)	2.	Jerome Bettis (1996-05)	10,571
	Gary Anderson (11/17/85 at Houston)	3.	John Henry Johnson (1960-65)	4,383
51	Jeff Reed (9/14/03 at Kansas City)	4.	Frank Pollard (1980-88)	3,989
	Kris Brown [10/25/99 vs. Atlanta]	5.	Dick Hoak (1961-70)	3,965
50	Jeff Reed (12/1/02 at Jacksonville)	6.	Barry Foster (1990-94)	3,943
	Norm Johnson (11/19/95 at Cincinnati)	7.	Walter Abercrombie (1982-87)	3,343
	Gary Anderson (9/13/87 vs. San Francisco)	8.	Rocky Bleier (1968, 1970-80)	3,271
	Gary Anderson (11/6/94 at Houston)		Fran Rogel (1950-57)	3,271
	Lou Michaels (9/15/63 at Philadelphia)	10.	Merril Hoge (1987-93)	3,115
	HEST FIELD GOAL PERCENTAGE	11,	John "Frenchy" Fuqua (1970-76)	2,942
	EER:	12.	Tom Tracy (1958-63)	2,712
	Jeff Reed (2002-05) (92-111)	13.	Kordell Stewart (1995-02)	2,561
	Norm Johnson [1995-98] [105-127]	14.	Terry Bradshaw (1970-83)	2,255
	Gary Anderson (1982-94) (309-395)	15.	Preston Pearson [1970-74]	2,243
	Kris Brown (1999-01) [81-104]	16.	Lynn Chandnois (1950-56)	1,934
	Roy Gerela (1971-78) (146-227)	17.	Earnest Jackson (1986-88)	1,921
	SON:	18.	Amos Zereoue [1999-03]	1,698
	Gary Anderson (1993) (28-30)	19.	Sidney Thornton (1977-82)	1,512
	Jeff Reed (2002) [17-19]	20.	Bill Dudley (1942, 1945-46)	1,505
	Norm Johnson (1997) [22-25]		SON:	4 000
	Kris Brown (1999) (25-29) Gary Anderson (1983) (27-31)	1.	Barry Foster (1992)	1,690
	Jeff Reed (2004) (28-33)	2.	Jerome Bettis (1997)	1,665
	Kris Brown (2000) (25-30)	3.	Jerome Bettis (1996)	1,431
03.0	Gary Anderson (1982) (10-12)	4,	Jerome Bettis (2000)	1,341
829	Norm Johnson (1995) (34-41)	5.	Franco Harris (1975)	1,246
	Jeff Reed (2005) (24-29)	6.	Willie Parker (2005)	1,202
02.0	Gary Anderson (1994) (24-29)	7.	Franco Harris (1979)	1,186
MO	ST CONSECUTIVE FIELD GOALS MADE	8.	Jerome Bettis (1998) Franco Harris (1977)	1,162
22	Jeff Reed (2004-05)	9.	John Henry Johnson (1962)	1,141
1.5	Gary Anderson (1994)	GAN		1,141
19		1.	John Fuqua (12/20/70 at Philadelphia)	218
	ST EXTRA POINTS EER:	2.	John Henry Johnson (10/10/64 at Cleveland)	200
		3.	Barry Foster (9/13/92 vs. New York Jets)	190
	Gary Anderson (1982-94)	4.	John Henry Johnson (12/11/60 vs. Philadelphia)	182
293		5.	Franco Harris (11/20/77 vs. Dallas)	179
	Jeff Reed (2002-05)	3.	Barry Foster [9/18/94 vs. Indianapolis]	179
116	A SECTION OF THE PROPERTY OF T	7.	Barry Foster (11/22/92 vs. Indianapolis)	168
	Matt Bahr (1979)	8.	Dick Hoak (10/20/69 vs. New Orleans)	166
	Light ball [Tal a]	J.		-30
50 45	Jeff Reed (2005)	9.	Jerome Bettis (10/12/97 vs. Indianapolis)	164

Steelers All-Time Individual Leaders

PITTSBURGH Steelers

MO	ST 100-YARD RUSHING GAMES		5.	John Henry Johnson (1960-65)	26
CAR	EER:			Barry Foster (1990-94)	26
1.	Jerome Bettis (1996-05)	50	7.	Dick Hoak (1961-70)	25
2.	Franco Harris (1972-83)	47	В.	Rocky Bleier (1968, 1970-80)	23
3.	Barry Foster (1990-94)	20	9.	Walter Abercrombie (1982-87)	22
4.	John Henry Johnson (1960-65)	15	10.	Merril Hoge [1987-93]	21
5.	Earnest Jackson (1986-88)	7		Frenchy Fuqua (1970-76)	21
	John Fuqua (1970-76)	7	GAN		
SEA	SON:		1.		3
1.	Barry Foster (1992)	12		Jerome Bettis [9/12/04 vs. Oakland	3
2.	Jerome Bettis (1997)	10		Jerome Bettis [11/30/97 at Arizona]	3
	Jerome Bettis (1996)	10		Bam Morris (11/19/95 at Cincinnati)	3
4.	Jerome Bettis (2000)	7		Barry Foster [9/27/93 at Atlanta]	3
	Franco Harris (1972)	7		Merril Hoge (11/26/89 at Miami)	3
6.	Jerome Bettis (1998, 2004)	6		Rocky Bleier (12/5/76 at Tampa Bay)	3
	Franco Harris (1976)	6		Earl Gros [12/21/69 at New Orleans]	3
	Franco Harris (1975)	6		John Henry Johnson (10/10/64 at Cleveland)	3
	Franco Harris (1974)	6	HIG	HEST RUSHING AVERAGE	
10.	Willie Parker (2005)	5	CAR	EER: (MINIMUM 1,500 YARDS)	
	Jerome Bettis (2001)	5	1.	Kordell Stewart (1995-02)	5.23
	Franco Harris (1979, 1983)	5	2.	Terry Bradshaw (1970-83)	5.05
мα	ST RUSHING ATTEMPTS		3.	Bill Dudley (1942, 1945-46)	4.39
	EER:		4.	Barry Foster (1990-94)	4.31
1.	The state of the s	2,881	5.	John Henry Johnson (1960-65)	4.28
2.	Jerome Bettis (1996-05)	2,683	6.	Sidney Thornton (1977-82)	4.25
3.	Dick Hoak [1961-70]	1,132	7.	Frenchy Fugua (1970-76)	4.21
4.	John Henry Johnson [1960-65]	1,025	8.	Frank Pollard (1980-88)	4.18
5.	Frank Pollard (1980-88)	953	9.	Rocky Bleier (1968, 1970-80)	4.16
6.	Rocky Bleier (1968, 1970-80)	928	10.	Franco Harris (1972-83)	4.15
7.	Barry Foster (1990-94)	915		SOM:	71.4.0
		900	1.	Kordell Stewart (2001)	5.8
8.	Fran Rogel (1950-57) Walter Abercrombie (1982-87)	842	2.	Franco Harris (1972)	5.6
9.		819	3.		5.0
10.	Merril Hoge (1987-93)	919	3,	Frenchy Fuqua (1970)	5.0
	SON:	200	5.	Dick Hoak (1968)	4.9
1.	Barry Foster (1992)	390	6.	Franco Harris (1975)	4.8
2.	Jerome Bettis (1997)	375	0,	Franco Harris (1974)	4.8
3.	Jerome Bettis (2000)	355	8.	Willie Parker (2005)	4.7
4.	Jerome Bettis (1996)	320	0.	Rocky Bleier (1976)	4.7
5.	Jerome Bettis (1998)	316	10		4,6
6.	Franco Harris (1978)	310	10.	Frank Pollard (1981)	4,0
7.	A STATE OF THE STA	300	St	eelers All-Time Passing	
8.	Jerome Bettis [1999]	299			
9.	Franco Harris [1976]	289		ST YARDS PASSING	
10.	Willie Parker (2005)	255		EER	52425
GAN		44	1.	Terry Bradshaw [1970-83]	27,989
1.	Franco Harris [10/17/76 vs. Cincinnati]	41	2.	Kordell Stewart [1995-02]	13,328
2.	Amos Zereoue (11/10/02 vs. Atlanta)	37	3.	Neil O'Donnell (1990-95)	12,867
3.	Jerome Bettis [12/18/04 at New York Giants]	36	4.	Bubby Brister [1986-92]	10,104
7.	Jerome Bettis (11/30/97 at Arizona)	36	5.	Bobby Layne (1958-62)	8,983
5.	Rocky Bleier [10/26/75 at Green Bay]	35	6.	Jim Finks (1949-55)	8,854
6.	Jerome Bettis [11/9/98 vs. Green Bay]	34	7.	Mark Malone [1980-87]	8,582
	Jerome Bettis (10/19/97 at Cincinnati)	34	8.	Tommy Maddox (2001-05)	7,139
8.	Jerome Bettis (11/7/04 vs. Philadelphia)	33	9.	Mike Tomczak (1993-99)	6,649
	Jerome Bettis (10/22/00 vs. Cleveland)	33	10.	Ed Brown (1962-65)	5,821
	Jerome Bettis (12/26/99 vs. Carolina)	33	SEA	SON:	
	Jerome Bettis (10/26/98 at Kansas City)	33	1.	Terry Bradshaw (1979)	3,724
	Barry Foster [12/6/92 vs. Seattle]	33	2.	Tommy Maddox (2003)	3,414
	Barry Foster (9/13/92 vs. New York Jets)	33	3.	Terry Bradshaw (1980)	3,339
MO	ST RUSHING TOUCHDOWNS		4.	Neil O'Donnell (1993)	3,208
	EER:		5.	Kordell Stewart (2001)	3,109
1.		91	6.	Kordell Stewart (1997)	3,020
2.	Jerome Bettis (1996-05)	78	7.	Ed Brown (1963)	2,982
3.	Kordell Stewart (1995-02)	37	8.	Neil O'Donnell (1995)	2,970
			9.	Terry Bradshaw [1978]	2,915
4.	Terry Bradshaw (1970-83)	32	٥.	leng biadshaw [15] of	6,515

PITTSBURGH Steelers 🐳

Steelers All-Time Individual Leaders

GAME	Er .		МП	ST PASSES COMPLETED	
	Tommy Maddox [11/10/02 vs. Atlanta]	473		REER:	
	Bobby Layne [12/13/58 vs. Chicago Cards]	409	1.		2,025
	Ben Roethlisberger (12/4/05 vs. Cincinnati)	386	2.	Kordell Stewart (1995-02)	1,190
	Neil O'Donnell (11/13/95 at Cincinnati)	377	3.		1,069
	Mark Malone (9/30/85 vs. Cincinnati)	374	4.		776
	Terry Bradshaw (11/25/79 vs. Cleveland)	364			
	Neil O'Donnell (10/19/95 vs. Cincinnati)		5.	Control Control of the State of	690
		359	6.	Jim Finks (1949-55)	661
	Neil O'Donnell (10/24/93 at Cleveland)	355	7.		603
	Bubby Brister [10/14/90 at Denver]	353	8.	Bobby Layne (1958-62)	569
	Mark Malone (12/21/86 vs. K.C.)	351	9.		546
	T 300-YARD PASSING GAMES		10.	Control of the Contro	364
CARE				SON:	
	Tommy Maddox (2001-05)	6	1.		298
2.	Neil 0'Donnell (1990-95)	5	2.	Neil O'Donnell (1993)	270
3,	Terry Bradshaw (1970-83)	4	3.	Kordell Stewart (2001)	266
4.	Mike Tomczak (1993-99)	3	4.	Terry Bradshaw (1979)	259
	Kordell Stewart (1995-02)	3	5,	Kordell Stewart (1998)	252
	Bubby Brister (1986-92)	3	6.	Neil O'Donnell (1995)	246
	Jim Finks (1949-55)	3	7.		236
	Ben Roethlisberger (2004-05)	2	8.	Tommy Maddox (2002)	234
	Mark Malone (1980-87)	2	9.		223
SEAS	The state of the s		10.	Mike Tomczak (1996)	222
	Tommy Maddox (2003)	4	GAI		
			1.		34
	Neil 0'Donnell (1995)	4			
	Terry Bradshaw (1979)	3	2.	Neil O'Donnell (12/24/95 at Green Bay)	33
	Tommy Maddox (2002)	2	3,	The state of the s	31
	Kordell Stewart (1997)	2	-	Joe Gilliam (9/22/74 at Denver)	31
	Bubby Brister (1988)	2	5.		30
MOS	T PASSING ATTEMPTS			Terry Bradshaw [11/25/79 vs. Cleveland]	30
CARE	ER:			Neil O'Donnell (10/19/95 vs. Cincinnati)	30
1.	Terry Bradshaw (1970-83)	3,901	8.	Ben Roethlisberger (12/4/05 vs. Cincinnati)	29
	Kordell Stewart (1995-02)	2,107		Terry Bradshaw (9/19/82 vs. Cincinnati)	29
	Neil 0'Donnell [1990-95]	1,871	10.	Tommy Maddox [11/10/02 vs. Atlanta]	28
	Bubby Brister (1986-92)	1,477		Tommy Maddox (9/14/03 at Kansas City)	28
	Jim Finks (1949-55)	1,382		Tommy Maddox (11/30/03 vs. Cincinnati)	28
	Mark Malone (1980-87)	1,374		Kent Nix (10/22/67 vs. Dallas)	28
			мп	ST CONSECUTIVE PASSES COMPLETED	
	Bobby Layne (1958-62)	1,156	1.		15
	Tommy Maddox (2001-05)	1,036			
	Mike Tomczak (1993-99)	973	2.		
	Ed Brown (1962-65)	736	3.		11
SEAS		2.03		Bubby Brister [12/27/92 vs. Cleveland]	11
	Tommy Maddox (2003)	519		Neil O'Donnell (10/11/92 at Cleveland)	11
2.	Neil O'Donnell (1993)	486		Mark Malone (11/25/84 vs. San Diego)	11
3.	Terry Bradshaw (1979)	472	HIE	SHEST COMPLETION PERCENTAGE	
4.	Kordell Stewart (1998)	458	CAF	REER: (Minimum 500 Attempts)	
5.	Kordell Stewart (2001)	442	1.	Ben Roethlisberger (364-563, 2004-05)	64.7%
6.	Kordell Stewart (1997)	440	2.	Tommy Maddox [603-1,036, 2001-05]	58.2%
7.	Mark Malone [1986]	425	3.		57.1%
	Terry Bradshaw (1980)	424	4.		56.1%
	Neil O'Donnell (1995)	416	5.		56.4%
	Mike Tomczak (1996)	401	6.	Bubby Brister (776-1,477, 1986-92)	52.5%
GAME		102	7.		51.9%
	Tommy Maddox [12/8/02 vs. Houston]	57			50.2%
	Neil O'Donnell (12/24/95 at Green Bay)	55	8.	Mark Malone (690-1,374, 1980-87)	
				Bobby Layne (569-1,156, 1958-62)	49.2%
	Neil O'Donnell (10/19/95 vs. Cincinnati)	52	10.		47.8%
	Joe Gilliam (9/22/74 at Denver)	50		Dick Shiner (245-513, 1968-69)	47.8%
	Bobby Layne (12/13/58 vs. Chicago Cards)	49		SON: [Minimum 250 Attempts]	25000
	Jim Finks (11/5/55 at Chicago Cards)	49	1.		66.4%
	Kordell Stewart [12/13/97 at N.E.]	48	2.	Ben Roethlisberger (168-268, 2005)	62.7%
	Mark Malone [9/15/86 vs. Denver]	48	3.	Tommy Maddox (234-377, 2002)	62.1%
9.	Tommy Maddox (9/14/03 at Kansas City)	47	4.	Kordell Stewart [266-442, 2001]	60.2%
	Tommy Maddox (9/28/03 vs. Tennessee)	47	5.	Neil O'Donnell (185-313, 1992, 246-416, 1995)	59.1%
			6.	Kordell Stewart (160-275, 1999)	58.2%
			7.		57.7%



Steelers All-Time Individual Leaders

	HEST COMPLETION PERCENTAGE Continued	d		Ed Brown (10/27/63 vs. Dallas)	4
AR	EER: (Minimum 500 Attempts) Continued			Jim Finks (10/17/54 vs. Cleveland)	4
8.	Bubby Brister (223-387, 1990)	57.6%		Jim Finks (11/30/52 vs. N.Y. Giants)	4
9.	Tommy Maddox (298-519, 2003)	57.4%		Jim Finks (11/16/52 at Cleveland)	4
10.	Neil O'Donnell (212-370, 1994)	57.3%		ST PASSES HAD INTERCEPTED	
11.	Terry Bradshaw (207-368, 1978)	56.3%	CAR	EER:	
12.	Neil O'Donnell (270-486, 1993)	55.6%	1.	Terry Bradshaw (1970-83)	210
13.	Mike Tomczak (222-401, 1996)	55.4%	2.	Jim Finks (1949-55)	88
14.	Kordell Stewart [252-458, 1998]	55.0%	3.	Bobby Layne (1958-62)	81
15.	Terry Bradshaw (259-472, 1979)	54.9%	4.	Kordell Stewart (1995-02)	72
GAM	E: [Minimum 20 Attempts]		5.	Mark Malone (1980-87)	68
1.	Kordell Stewart (22-26, 11/24/02 vs. Cincinnnati)	84.6%	SEAS	SON:	
2.	Ben Roethlisberger (21-25, 10/17/04 at Dallas)	84.0%	1.	Jim Finks (1955)	26
	Neil O'Donnell (21-25, 9/19/93 vs. Cincinnati)	84.0%	2.	Terry Bradshaw (1979)	25
4.	Ben Roethlisberger (14-17, 12/5/04 at Jacksonville)	82.5%	3.	Terry Bradshaw (1970)	24
5.	Mark Malone (18-22, 11/25/84 vs. San Diego)	81.8%	4.	Terry Bradshaw (1971)	22
6.	Mike Tomczak (22-27, 10/27/96 at Atlanta)	81.5%		Terry Bradshaw [1980]	22
7.	Kordell Stewart [22-28, 11/15/98 at Tennessee]	78.6%	GAM	E:	
8.	Neil O'Donnell (25-32, 10/11/92 at Cleveland)	78.1%	1.	Tommy Wade (12/12/65 vs. Philadelphia)	7
9.	Bubby Brister (21-27, 10/1/89 at Detroit)	77.8%	2.	Mark Malone (9/20/87 at Cleveland)	5
10.	Neil O'Donnell (24-31, 11/19/95 at Cincinnati)	77.4%	-	Terry Bradshaw (11/18/79 at San Diego)	5
11.	Ben Roethlisberger [16-21, 10/10/04 vs. Cleveland]			Terry Bradshaw [10/30/77 at Baltimore]	5
12.	Neil O'Donnell (19-25, 9/27/93 at Atlanta)	76.0%		John Gildea (12/1/35 at Boston)	5
13.	Bubby Brister (22-29, 9/15/91 vs. New England)	75.9%	6.	Mike Tomczak (12/18/99 at Kansas City)	4
14.	Ben Roethlisberger (18-24, 10/31/04 vs. New England)		0.	Neil O'Donnell (9/25/94 at Seattle)	4
14.		75.0%		Kordell Stewart (12/30/01 at Cincinnati)	4
	Tommy Maddox (18-24, 10/27/02 at Baltimore)	75.0%		그리고 있다. 그 사이 사이를 가게 되었다. 그 사이를 가는 것이 되었다.	4
	Bubby Brister [18-24, 11/25/90 at New York Jets]	75.0%		HEST PASSER RATING (among qualifiers)	
	Bubby Brister [21-28, 10/14/90 at Denver]			EER:	
	Terry Bradshaw (15-20, 12/5/82 vs. Kansas City)	75.0%	1.	Ben Roethlisberger (2004-05)	98.3
	Terry Bradshaw (18-24, 10/22/79 vs. Denver)	75.0%	2.	Neil D'Donnell (1990-95)	81.6
	Terry Bradshaw (21-28, 9/21/75 at San Diego)	75.0%	3.	Tommy Maddox (2001-05)	76.7
MO	ST TOUCHDOWN PASSES		4.	Kordell Stewart (1995-02)	72.3
CAR	EER:		5.	Mike Tomczak (1993-99)	72,0
1.	Terry Bradshaw (1970-83)	212	6.	Terry Bradshaw (1970-83)	71.1
2.	Kordell Stewart (1995-02)	70	7.	Bobby Layne (1958-62)	70.7
3.	Neil O'Donnell (1990-95)	68	8.	Bubby Brister (1986-92)	69.8
4.	Bobby Layne (1958-62)	67	9.	Bill Nelsen (1963-67)	67.0
5.	Jim Finks (1949-55)	55		SON:	
6.	Mark Malone (1980-87)	54	1.	Ben Roethlisberger (2005)	98.6
7.	Bubby Brister (1986-92)	51	2.	Ben Roethlisberger (2004)	98.1
8.	Tommy Maddox (2001-05)	42	3.	Terry Bradshaw [1975]	87.8
9.	Mike Tomczak (1993-98)	37	4.	Neil O'Donnell (1995)	87.7
10.	Ben Roethlisberger (2004-05)	34	5.	Tommy Maddox (2002)	85.2
	SON:		6.	Terry Bradshaw (1978)	84.8
1.	Terry Bradshaw (1978)	28	7.	Terry Bradshaw (1981)	84.0
	Control of the Contro	26	8.		83.6
2.	Terry Bradshaw (1979)	24		Neil D'Donnell (1992)	
3.	Terry Bradshaw (1980)	22	9.	Kordell Stewart [2001]	81.7
4.	Terry Bradshaw (1981)		10.	Bubby Brister [1990]	81.6
5.	Kordell Stewart [1997]	21	Ste	eelers All-Time Pass Receiving	
	Ed Brown (1963)	21		Colors All Mills I doo keepining	
7.		20	MO	ST RECEPTIONS	
	Bubby Brister [1990]	20	CAR	EER:	
	Bobby Layne (1959)	50	1.	Hines Ward (1998-05)	574
	Jim Finks (1952)	50	2.	John Stallworth (1974-87)	537
GAI	4E:		3.	Louis Lipps (1984-91)	358
1.	Mark Malone (9/8/85 vs. Indianapolis)	5	4.	Lynn Swann [1974-82]	336
	Terry Bradshaw (11/15/81 at Atlanta)	5	5.	Elbie Nickel (1947-57)	329
3.	Tommy Maddox (11/10/02 vs. Atlanta)	4	6.	Franco Harris (1972-83)	306
	Bubby Brister [12/23/90 vs. Cleveland]	4	7.	Plaxico Burress (2000-04)	261
	Bubby Brister (10/29/90 vs. L.A. Rams)	4	8.	Charles Johnson (1994-98)	250
	Bubby Brister (10/14/90 at Denver)	4			241
	Mark Malone (11/25/84 vs. San Diego)	4	9.	Merril Hoge (1987-93)	
	The state of the s		10.	Ray Mathews [1951-59]	230
	Terry Bradshaw [9/28/80 vs. Chicago]	4	4.4	D., 44., Diat (4000 03)	200
	Terry Bradshaw (9/28/80 vs. Chicago) Terry Bradshaw (11/4/79 vs. Washington)	4	11.	Buddy Dial (1959-63) Yancey Thigpen (1992-97)	229



Steelers All-Time Individual Leaders

13.	The state of the s	202	10.		1,098
14.	Roy Jefferson (1965-69)	199	11.	Roy Jefferson (1969)	1,079
15.	Eric Green (1990-94)	198	12.		1,074
EA	SON:		13.	Plaxico Burress (2001)	1,008
1.	Hines Ward (2002)	112		Charles Johnson (1996)	1,008
2.	Hines Ward (2003)	95	15.	A CONTRACT OF THE CONTRACT OF	1,003
3.	Hines Ward (2001)	94	GAN		
4.	Yancey Thigpen (1995)	85	1.	Plaxico Burress (11/10/02 vs. Atlanta)	253
5.	John Stallworth (1984)	80	2.	Buddy Dial (10/22/61 vs. Cleveland)	235
	Hines Ward (2004)	80	3.	Jimmy Orr [12/13/58 vs. Chicago Cardinals]	205
7.	Yancey Thigpen (1997)	79	4.	Elbie Nickel [12/14/52 at Los Angeles Rams]	202
8.	Plaxico Burress (2002)	78	5.	Roy Jefferson (11/3/68 at Atlanta)	199
9.	John Stallworth (1985)	75	6.	Yancey Thigpen (10/26/97 vs. Jacksonville)	198
O.	Andre Hastings (1996)	72	7.	Jeff Graham [12/19/93 vs. Houston]	192
11.	John Stallworth (1979)	70		Lynn Swann (12/2/79 vs. Cincinnati)	197
12.	Hines Ward (2005)	69	9.	Louis Lipps (9/2/84 vs. Kansas City)	183
13.	Roy Jefferson (1969)	67	10.	Yancey Thigpen (12/7/97 vs. Denver)	175
4.	Courtney Hawkins (1998)	66	MO	ST 100-YARD RECEIVING GAMES	
	Plaxico Burress (2001)	66		REER:	
16.	Charles Johnson (1998)	65	1.	John Stallworth [1974-87]	25
7.	Eric Green (1993)	63	2.	Louis Lipps (1984-91)	16
	John Stallworth (1981)	63	3.	Hines Ward (1998-05)	14
19.	Elbie Nickel (1953)	62	4.	Plaxico Burress (2000-04)	11
20.	Hines Ward (1999)	61	5.		
-	Troy Edwards (1999)	*61	3.		10
	Lynn Swann (1978)	61		Yancey Thigpen (1992-97)	10
GAN		- 01			
1.	A STATE OF THE PARTY OF THE PAR	14	1.		1
			2.	Yancey Thigpen (1997)	8
2.	Hines Ward (11/30/03 vs. Cincinnati)	13	3.	THE PERSON NAMED AND ADDRESS OF THE PERSON NAMED AND ADDRESS O	
3.	J.R. Wilburn (10/22/67 vs. Dallas)	12	4.	Hines Ward (2005)	4
4.	Hines Ward (11/10/02 vs. Atlanta)	11		Hines Ward (2002)	114
	Yancey Thigpen [10/26/97 vs. Jacksonville]	11		Plaxico Burress (2002)	
	John Stallworth [9/30/85 vs. Cincinnati]	11		Charles Johnson (1996)	14
	Roy Jefferson [11/3/68 at Atlanta]	11		Yancey Thigpen (1995)	4
8.	Hines Ward (12/9/01 vs. N.Y. Jets)	10		Louis Lipps (1985)	1
	Hines Ward [11/17/02 at Tennessee]	10		John Stallworth (1981)	4
	Yancey Thigpen (9/24/95 vs. Minnesota)	10		Theo Bell (1980)	- 4
	Yancey Thigpen [11/5/95 at Chicago]	10	MO	ST TOUCHDOWNS RECEIVING	
	Andre Hastings [9/18/95 at Miami]	10	CAR	REER:	
	Dick Compton (10/7/67 at Cleveland)	10	1.	John Stallworth (1974-87)	63
	Elbie Nickel (12/14/52 at Los Angeles)	10	2.	Hines Ward (1998-05)	52
	Val Jansante [10/30/49 vs. Philadelphia]	10	3.	The state of the s	51
MO	ST YARDS RECEIVING		4.	Buddy Dial (1959-63)	42
CAF	EER:		5.	Louis Lipps (1984-91)	39
1.	John Stallworth (1974-87)	8,723	Б.	Elbie Nickel (1947-57)	37
2.	Hines Ward (1998-05)	7,030	7.		34
3.	Louis Lipps [1984-91]	6,016	8.	Roy Jefferson (1965-69)	29
4.	Lynn Swann (1974-82)	5,462	9.		24
5.	Elbie Nickel (1947-57)	5,133	4.	Jim Smith (1977-82)	24
6.	Buddy Dial (1959-63)	4,723		Ron Shanklin (1970-75)	24
7.	Plaxico Burress (2000-04)	4,164	SEA	SON:	-
8.	Ray Mathews (1951-59)	3,919	1.		12
9.	Roy Jefferson (1965-69)	3,671		Louis Lipps (1985)	12
10.	Yancey Thigpen (1992-97)	3,641		Buddy Dial (1961)	12
	SON:	34575	4		
1.	Yancey Thigpen (1997)	1,398	4.	Hines Ward (2005)	11
2.	John Stallworth (1984)	1,395		John Stallworth (1984)	
3.	Hines Ward (2002)	1,395		Lynn Swann (1978, 1975)	11
				Roy Jefferson (1968)	11
4.	Plaxico Burress (2002)	1,325	8.		10
5.	Yancey Thigpen (1995)	1,307		Ron Shanklin [1973]	10
6.	Buddy Dial (1963)	1,295	10.		18
7.		1,183		Jim Smith (1980)	
8.	Hines Ward (2003)	1,163		John Stallworth (1978)	
9.	Louis Lipps (1985)	1,134		Roy Jefferson (1969)	1

STEELERS HISTORY

PITTSBURGH Steelers

Steelers All-Time Individual Leaders

GAN	ST TOUCHDOWNS RECEIVING Continued	1	Steelers All-Time Punt Returns	
1.	Roy Jefferson [11/3/68 at Atlanta]	4	MOST PUNT RETURNS	
5.	Charles Johnson (11/1/98 vs. Tennessee)	3	CAREER:	
6.7		3	1. Rod Woodson (1987-96)	256
	Yancey Thigpen (12/7/97 vs. Denver)	3	2. Antwaan Randle El [2002-05]	16
	Eric Green (10/14/90 at Denver)		3. Theo Bell (1976, 1978-80)	
	Weegie Thompson [11/2/86 vs. Green Bay]	3		139
	Louis Lipps (9/8/85 vs. Indianapolis)	3		107
	John Stallworth [11/4/84 vs. Houston; 11/25/84 vs.		5. Glen Edwards (1971-77)	99
	Jim Smith [9/28/80 vs. Chicago]	3	6. Jim Smith (1977-82)	98
	Ray Mathews (10/17/54 vs. Cleveland)	3	7. Andre Hastings (1993-96)	87
	ST CONSECUTIVE GAMES CAUGHT PA		8. Hank Poteat (2000-02)	70
1.	Hines Ward (began 11/9/98 vs. Green Bay to p	resent) 119	9. Rick Woods (1982-86)	70
Ste	elers All-Time Punting		10. Lynn Chandnois (1950-56) SEASON	66
			1. Louis Lipps (1984)	53
10	ST PUNTS		2. Andre Hastings (1995)	48
AR	EER:		3. Antwaan Randle El (2003)	4!
1.	Bobby Walden (1968-77)	716	Theo Bell (1979)	4
2.	Josh Miller (1996-03)	574		
3.	Craig Colquitt (1978-81, 1983-84)	429	5. Antwaan Randle El (2005)	4
4.	Harry Newsome (1985-89)	375	6. Paul Skansi [1983]	4
5.	Mark Royals (1992-94)	259	7. Antwaan Randle El (2004)	4:
EA	SON:		Rod Woodson [1993]	4.
1.	Mark Royals (1994)	97	Lynn Swann [1974]	4.
2.	Josh Miller (2000)	90	10. Rod Woodson (1994)	3
3.	Mark Royals (1993)	89	Theo Bell (1976)	3
4.	Harry Newsome (1986)	86	GAME	
5.	Josh Miller (1999)	84	 Theo Bell [12/16/79 vs. Buffalo] 	11
	Josh Miller (2003)	84	MOST YARDS PUNT RETURNS	
	Craig Colquitt (1981)	84	CAREER:	
8.	Harry Newsome (1989)	82	1. Rod Woodson (1987-96)	2,362
9.		81	2. Antwaan Randle El [2002-05]	1,59
	Josh Miller (1998)		3. Theo Bell [1976, 1978-80]	1,259
0.	Craig Colquitt (1983)	80	4. Louis Lipps (1984-91)	1,21
	Pat Brady (1953)	80	5. Glen Edwards (1971-77)	94
	Last Mills Tagranian . Ct. ()	15	6. Bill Dudley (1942, 1945-46)	838
1.	Josh Miller (10/15/00 vs. Cincinnati)	12	7. Hank Poteat (2000-02)	788
2,	Mark Royals (12/5/93 vs. New England)	11	8. Ray Mathews (1951-59)	779
	Mark Royals (11/6/94 at Houston)	11	9. Lynn Swann [1974-82]	739
4.	Harry Newsome [11/9/86 at Buffalo]	10	10. Jim Smith (1977-82)	73
	Harry Newsome (9/16/85 at Cleveland)	10	SEASON:	13
	Bobby Walden [12/7/69 vs. Dallas]	10	1. Louis Lipps [1984]	656
HG	HEST PUNTING AVERAGE		2. Lynn Swann [1974]	527
AF	EER:		3. Antwaan Randle El (2003)	
1,	Bobby Joe Green (1960-61)	45.7	The state of the s	474
2.	Pat Brady (1952-54)	44.5		
3.	Chris Gardocki (2004-05)	42.4	5. Hank Poteat (2000)	467
	Josh Miller (1996-03)	42.4	6. Antwaan Randle El (2005)	448
5.	Mark Royals (1992-94)	41.5	7. Louis Lipps (1985)	437
6.	Harry Newsome (1985-89)	41.4	8. Walt Slater (1947)	435
7.	Bobby Walden (1968-77)	41.1	9. Rod Woodson [1990]	391
	SON:	1000	10. Theo Bell (1976)	390
1.	Bobby Joe Green [1961]	47.0	Most Touchdowns Punt Returns	
2.	Pat Brady (1953)	46.9	CAREER:	
3.	Josh Miller (1999)	45.2	1. Antwaan Randle El (2002-05)	
4.	Bobby Walden (1970)	44.2	2. Louis Lipps (1984-91)	-8
5.	Bobby Walden (1971)	43.9	Ray Mathews (1951-59)	
6.	Josh Miller (2000)	43.8	SEASON:	
		43.0	1. Antwaan Randle El (2005)	3
	IGEST PUNT	0.5	Antwaan Randle El (2003)	
1,	Joe Geri (11/20/49 at Green Bay)	82	Louis Lipps (1985)	0
2.	Josh Miller (12/2/99 at Jacksonville)	75	Ray Mathews (1952)	
	Bobby Joe Green (1960)	75	GAME:	
4.	Craig Colquitt [12/7/81 at Oakland]	74	Several, last time by Antwaan Randle El (1/1/	06 vs. Detroit
	Bob Cifers [1947]	74	29 minimal manage Ci (1/ 1/1	- Tan Businity
6.	Josh Miller (9/20/98 at Miami)	73		



	Steele	rs /	411-	Time Individual Lea	ders
416	HEST PUNT RETURN AVERAGE		4.	Dwight Stone (1987-94)	2,086
	EER:		5.	Will Blackwell (1997-01)	1,772
1.		14.9	6.	Ernie Mills (1991-96)	1,753
2.	Bill Dudley (1942, 1945-48)	14.4	7.	Antwaan Randle El (2002-05)	1,727
3.	Courtney Hawkins (1997-99)	12.8	8.	Gary Ballman (1963-66)	1,711
٠.	Ray Mathews (1951-59)	12.8	9.	Jim Butler (1965-67)	1,191
5.	Lynn Swann (1974-78)	12.3	10.	Preston Pearson (1970-74)	1,177
6.	Larry Anderson (1978-81)	10.4		SON:	-1-1-1
7.	Hank Poteat (2000-02)	10.3	1.	Ernie Mills [1995]	1,306
8.	Antwaan Randle El (2002-05)	9.5	2.	Rod Woodson (1989)	982
U.	Glen Edwards (1971-77)	9.5	3.	Larry Anderson (1978)	930
	THE RESERVE AND ADDRESS OF THE PARTY OF THE		4.	Rod Woodson [1991]	880
CEA	Jon Staggers [1971]	9.5	5.	Rod Woodson (1988)	850
		100	6.	Ike Taylor (2003)	831
1.	Bobby Gage (1949)	16.0			
2.	Walt Slater [1947]	15.5	7.	Larry Anderson (1981)	825
3.	Ray Mathews (1951)	15.4	8.	Will Blackwell (1997)	791
4.	Lynn Swann (1974)	14.1	9.	Rod Woodson [1990]	764
5.	Hank Poteat (2000)	13.0	10.	Henry Odom (1983)	758
Б.	Antwaan Randle El [2003]	12.0	MO	ST TOUCHDOWNS KICKOFF RETURNS	
LON	IGEST PUNT RETURNS		CAR	EER:	
1.	Brady Keys (9/20/64 vs. N.Y. Giants)	90	1.	Lynn Chandnois (1950-66)	.3
2.	Antwaan Randle El (10/26/03 vs. St. Louis)	84t	2.	Larry Anderson [1978-81]	2
3.	Brady Keys (9/22/63 vs. N.Y. Giants)	82		Will Blackwell [1997-01]	2
4.	Antwaan Randle El [1/1/06 vs. Detroit]	81t	SEA	SON:	
5.	Rod Woodson [10/25/92 at Kansas City]	80t	1.	Lynn Chandnois [1952]	2
	Roy Jefferson (11/10/68 at St. Louis Cardinals)	80t	GAN		
7.	Louis Lipps [11/19/84 at New Orleans]	76t		Several, last time by Antwaan Randle EI (10/13/02 at 0	incinnatil 1
8.	Andre Hastings (9/10/95 at Houston)	72t	MIC	HEST KICKOFF RETURN AVERAGE	industrial 2
9.	Louis Lipps (11/10/85 at Kansas City)	711		EER:	
10.					20.5
10.	Ray Mathews [10/19/52 vs. Washington; 10/26/52 at Chicago Cards]	700	1.	Lynn Chandnois (1950-56)	29.6
Ste	eelers All-Time Kickoff Returns		2.	Gary Ballman (1963-66)	26.7
		_	3.	Mel Blount (1970-83)	25.8
MO	ST KICKOFF RETURNS		4.	David Dunn (1998)	25.0
CAR	EER:		5.	Brady Keys (1961-67)	23.8
1.	Rod Woodson (1987-96)	220	6.	Larry Anderson (1978-81)	23.5
2.	Larry Anderson (1978-81)	122	7.	Ernie Mills (1991-96)	23.1
3.	Dwight Stone [1987-94]	109	8.	Will Blackwell [1997-01]	22.7
4.	Lynn Chandnois (1950-56)	92	9.	Antwaan Randle El [2002-05]	22.6
5.	Will Blackwell (1997-01)	78	10.	Ike Taylor (2003)	22.5
6.	Ernie Mills (1991-96)	76	SEA	SON:	
7.	Antwaan Randle El (2002-05)	75	1.	Lynn Chandnois (1952)	35.2
8.	Gary Ballman (1963-66)	64	2.	Lynn Chandnois (1951)	32.5
9.	Preston Pearson (1970-74)	52	3.	Mel Blount (1970)	29.7
10.	Rich Erenberg (1984-86)	49	4.	Lynn Chandnois (1953)	29.0
	SON:	45	5.	Will Blackwell (2000)	28.1
		r	6.	Larry Anderson (1980)	27.1
1.	Ernie Mills (1995)	5	7.	Quincy Morgan (2005)	25.3
2.	Rod Woodson (1991)	44	8.	Larry Anderson (1978)	25.1
3.	Henry Odom (1983)	39	9.	David Dunn (1998)	25.0
4.	Rod Woodson (1988)	37			
	Larry Anderson (1978, 1981)	37	10.	Antwaan Randle El (2002)	22.9
6.	Rod Woodson (1989)	36		GEST KICK RETURNS	242
7.	Rod Woodson (1990)	35	1.	Don McCall (11/23/69 at Minnesota)	101t
8.	Larry Anderson (1979)	34	2.	Antwaan Randle El (10/13/02 at Cincinnati)	99t
9.	Antwaan Randle El (2002)	32	3.	Will Blackwell (12/24/00 at San Diego)	98t
	Lee Mays (2002)	32	4.	Will Blackwell (10/9/97 at Baltimore)	97t
	Will Blackwell (1997)	32	5.	Billy Wells (10/13/57 vs. Chicago Cardinals)	96t
GAN	A CONTRACTOR OF THE PROPERTY O		6.	Larry Anderson [11/25/79 vs. Cleveland]	95t
	Rich Erenberg [9/2/84 vs. Kansas Citu]	7	7.	Mike Collier (10/26/75 at Green Bay)	941
	Jack Deloplaine (9/26/76 vs. New England)	7	8.	Jim Butler (10/30/66 at Dallas)	93
мо	ST YARDS KICKOFF RETURNS			Gary Ballman (11/17/63 at Washington)	93
	EER:			Lynn Chandnois (10/3/53 vs. NY Giants)	93
	The state of the s	4 004		Lynn Chandnois (10/12/52 at Philadelphia)	93
1.	una managani (1301-30)	4,894		And the second s	

2,866 2,720

2.

Larry Anderson (1978-81) 3. Lynn Chandnois (1950-56)

Steelers All-Time Individual Leaders

St	eelers All-Time Interceptions			Dewayne Washington (1998-03)	2
				Donnie Shell (1974-87)	2
	ST INTERCEPTIONS			Sam Washington [1982-85]	2
	HEER:	67		Mel Blount (1970-83)	2
	Mel Blount (1970-83)	57		SON:	
2.	Jack Butler (1951-59)	52	1.		2
3.	Donnie Shell (1974-87)	51		Dewayne Washington (1998)	2
4.	Rod Woodson (1987-96)	38		Rod Woodson (1994)	2
5.		37		Jack Butler (1954)	5
6.	Mike Wagner [1971-80]	36		Tony Compagno (1947)	2
7.		32	GAN		
	Jack Ham (1971-82)	32	1.	Dewayne Washington [11/22/98 vs. Jacksonville; 78, 5	
9.	Jack Lambert [1974-84]	28	2.	Several, last time by Deshea Townsend (12/21/03 vs. San I	-
10.	Glen Edwards (1971-78)	25	MO	ST CONSECUTIVE GAMES INTERCEPTING A F	PASS
	Howard Hartley (1949-52)	25	1.	Mel Blount (1975)	6
	SON:		Lon	gest Interception Returns	
	Mel Blount (1975)	11	1.	Martin Kottler (9/27/33 vs. Chicago Cardinals)	99
2.	Jack Butler (1957)	10	2	Glen Edwards (9/30/73 at Houston)	86
	Howard Hartley (1951)	10	3.	Tony Compagno (11/7/48 vs. Green Bay)	821
	Bill Dudley (1946)	10	4.	Russ Craft (10/17/54 vs. Cleveland)	81
5.	Rod Woodson (1993)	8	5.	Dewayne Washington (11/22/98 vs. Jacksonville)	78
	Mike Wagner (1973)	8	6.	Deon Figures (9/27/93 at Atlanta)	78
	Johnny Sample (1961)	8	0.	Dwayne Woodruff [12/18/88 vs. Miami]	781
8.	Willie Williams (1995)	7	8.	John Rowser (12/15/73 at San Francisco)	71
	Darren Perry (1994)	7	9.	Harvey Clayton (10/10/83 at Cincinnati)	70
	Donnie Shell (1980, 1985)	7	3.		70
	Dean Derby (1959)	7		John Rowser (11/21/71 vs. New York Giants)	70
	Paul Cameron (1954)	7	St	eelers All-Time Sacks	
	Art Jones [1941]	7		The state of the s	_
GA	Æ;			ST QUARTERBACK SACKS	
1.	Jack Butler [12/13/53 at Washington]	4		EER:	
2.	Many with 3; last time by Darren Perry [9/11/94:	at Cleveland) 3	1.	Jason Gildon (1994-03)	77.0
3.	Several with 2; last time by Troy Polamalu (11/14/04)		2.	L.C. Greenwood (1969-81)	73.5
	ST INTERCEPTION RETURN YARDS		3.	Joe Greene (1969-81)	66
	EER:		4.	Keith Willis [1982-87, 1989-91]	59
1.		827	5.	Greg Lloyd (1988-97)	53.5
2.	Rod Woodson (1987-96)	779	6.	Joey Porter (1999-05)	53
3.	Mel Blount (1970-83)	736	7.	Dwight White (1971-80)	46
4.	Dwayne Woodruff (1979-85, 1987-90)	689	8.	Ernie Holmes (1972-77)	40
5.	Glen Edwards (1971-78)	652	9.	Kevin Greene (1993-95)	35.5
6.	Darren Perry (1992-98)	505	10.	Gary Dunn (1977-87)	35
7.		491	11.	Steve Furness (1972-80)	32
	1000 110 0 100 120 12 2 2 0 V		12.	Mike Merriweather (1982-87)	31
8.	Donnie Shell (1974-87)	450	13.	Chad Brown (1993-97)	30
9.	Chad Scott [1997-04]	368	14.	Aaron Smith (1999-05)	29.5
10.	Dewayne Washington [1998-03]	311	15.	Jack Ham (1971-82)	25.5
	SON:	212	SEA	SON:	
1.		242	1.	Mike Merriweather [1987]	15
2.	Chad Scott (2001)	204	2.	Kevin Greene (1994)	14
3.	Glen Edwards [1973]	186		Keith Willis (1983)	14
4.	Tony Compagno (1948)	179	4.	Jason Gildon (2000)	13.5
5.	Dewayne Washington (1998)	178	5.	Chad Brown [1996]	13
	ST TOUCHDOWNS ON INTERCEPTION	S	6.	Kevin Greene (1993)	12.5
	REER:		7.		12
1.		5		Keith Willis (1986)	12
2.	Chad Scott [1997-04]	4	9.	Ernie Holmes [1974]	11.5
	Jack Butler (1951-59)	4	10.	Jason Gildon (1998)	11
4.	Dwayne Woodruff [1979-85, 1986-90]	3	251	L.C. Greenwood (1973)	11
	Tony Compagno (1946-48)	3		are definition for all	4.1
	Deshea Townsend (1998-05)	2			



iab	E:		Sta	eelers All-Time Fumble Recover	inc
1. 2. 4.	Joe Greene (12/10/72 at Houston) Chad Brown (10/13/96 vs. Cincinnati) L.C. Greenwood (11/25/79 vs. Cleveland) Joey Porter (10/14/01 at Tampa Bay) Jerrol Williams (12/22/91 vs. Cleveland) Edmund Nelson (9/16/84 vs. LA Rams) ST CONSECUTIVE GAMES WITH A SACK Greg Lloyd (1994)	5 4.5 4.5 4 4 4	1. 2. 3. 4.	EER: Ernie Stautner (1950-63) Jack Ham (1971-82) Donnie Shell (1974-87) Carnell Lake (1989-98) Joe Greene (1969-81) Jack Lambert (1974-84) SON:	23 21 19 16 16
4.	Joe Greene (1974) Ernie Holmes (1974) Jason Gildon (1998) Dwight White (1972)	6 5 5	1. 2.	Jack Lambert (1976) Carnell Lake (1989) Donnie Shell (1978) Joe Greene (1978) L.C. Greenwood (1971) John Reger (1955, 1957) Gans Gliek (1957)	6 5 5 5 5

Steelers All-Time Individual Leaders

	Ste	eiers /	411-	Time Opponent R	ecoras
To	Ten Opponent Performances				
TOP	10 RUSHING PERFORMANCES		TOP	10 PASSING PERFORMANCES	
GAN	Ea		GAN	E:	
1.	Fred Taylor [11/19/00 vs. Jacksonville]	30-234-3	1.	Doug Williams [9/11/88 at Washington]	52-30-430-2-1
2.	0.J. Simpson [9/28/75 vs. Buffalo]	23-227-0	2.	Dan Marino (1/6/85 at Miami)	32-21-421-4-1
3.	Steve Van Buren [11/27/49 at Philadelphia]	27-205-0	3.	Steve Bartkowski [11/15/81 at Atlanta]	50-33-416-2-2
4.	John David Crow (12/18/60 at St. Louis)	24-203-0	4.	Bernie Kosar (11/23/86 at Cleveland)	46-28-414-2-1
5.	Joe Morris (12/21/85 at N.Y. Giants)	36-202-0	5.	Jon Kitna (12/30/01 at Cincinnati)	68-35-411-2-1
6.	O.J. Simpson [10/29/72 at Buffalo]	22-189-0	6.	Boomer Esiason [11/22/87 at Cincinnati]	53-30-409-0-3
7.	Emmitt Smith [9/4/94 vs. Dallas]	31-179-1	7.	Rich Gannon (9/15/02 vs. Oakland)	64-43-403-1-2
8.	Curtis Martin (12/14/03 at N.Y. Jets)	30-174-0	8.	Gifford Nielson [12/20/81 at Houston]	37-24-377-3-2
9.	Terry Allen (12/20/92 vs. Minnesota)	33-172-0	9,	Marc Bulger [10/26/03 vs. St. Louis]	37-22-375-1-0
10.	Gary Anderson [12/11/88 at San Diego]	26-170-0	10.	Tom Brady (9/25/05 vs. New England)	41-31-372-0-1
TOP	10 RECEIVING PERFORMANCES			Dan Fouts (12/8/85 at San Diego)	33-21-372-3-3

6-258-3

7-216-2

9-193-1

6-190-2

8-188-0

11-177-1

7-174-1

10-171-0

5-169-3

13-204-1

Oadry Ismail [12/12/99 vs. Baltimore]

Eddie Brown [11/6/88 at Cincinnati]

Carl Pickens (10/11/98 at Cincinnati)

Terry Glenn [12/6/98 vs. New England]

Otis Taylor [10/18/71 at Kansas City]

Rob Moore (11/30/97 at Arizona/0T)

Steve Watson [12/30/84 at Denver]

Kellen Winslow (12/22/80 at San Diego)

James Lofton (9/11/83 at Green Bay)

Torry Holt (10/26/03 vs. St. Louis)

STAF



Steelers Team Records

Games Won

SEASON: 15 (2004)

MOST CONSECUTIVE: 16 (2004-05)

MOST CONSECUTIVE (One Season): 14 (2004)

Scoring

MOST POINTS

GAME: 63 (11/30/52 vs. New York Giants)

SEASON: 416 (1979)

MOST POINTS ALLOWED

GAME: 54 (12/8/85 at San Diego; 11/23/41 at Green Bay)

SEASON: 421 (1988)

FEWEST POINTS

GAME: 0 [many times, last time 12/14/03 at New York Jets]

SEASON: 51 (1934 - 12 games) 202 (1965 - 14 games)

263 (1998 - 16 games) FEWEST POINTS ALLOWED

GAME: D [many times, last time 12/24/05 at Cleveland]

SEA50N: 117 (1946 - 11 games) 138 (1976 - 14 games) 195 (1978 - 16 games)

MOST POINTS, COMBINED

GAME: 98 [12/8/85, San Diego 54, Pittsburgh 44]

SEASON: 757 (1988)

FEWEST POINTS, COMBINED

GAME: 0 [10/22/33, Pittsburgh 0, Cincinnati 0]

SEASON: 238 [1940 - 11 games] 339 [1957 - 12 games] 480 [1976 - 14 games]

524 (1992 - 16 games)

MOST TOUCHDOWNS

GAME: 9 (11/30/52 vs. New York Giants)

SEASON: 52 (1979)

MOST TOUCHDOWNS ALLOWED

GAME: 8 [12/8/85 vs. San Diego; 11/23/41 vs. Green Bay]

SEASON: 50 (1969; 1968)

FEWEST TOUCHDOWNS ALLOWED

GAME: 0 (several times, last time 12/24/05 at Cleveland)

SEASON: 14 [1976 · 14 games] 22 [1978 · 16 games]

MOST RUSHING TOUCHDOWNS

GAME: 5 [9/20/81 vs. New York Jets; 11/7/76 at Kansas City]

SEASON: 33 (1976)

MOST RUSHING TOUCHDOWNS ALLOWED

GAME: 6 [10/24/53 vs. Green Bay; 10/14/34 at Boston]

SEASON: 20 [1988; 1947]

FEWEST TOUCHDOWNS RUSHING AGAINST

GAME: 0 (many times, last 12/24/05 at Cleveland)

SEASON: 5 (1997; 2001)

MOST PASSING TOUCHDOWNS

GAME: 5 [11/3/96 vs. St. Louis; 9/8/85 vs. Indianapolis;

11/5/81 at Atlanta; 10/7/79 vs. Washington; 11/30/52 vs. New York Giants]

SEASON: 28 (1978)

MOST PASSING TOUCHDOWNS ALLOWED

GAME: 6 [9/8/91 vs. Buffalo]

SEASON: 34 (1962)

FEWEST PASSING TOUCHDOWNS ALLOWED

GAME: 0 (many times, last 12/24/05 at Cleveland)

SEASON: 9 (1990; 1976; 1975; 1972)

MOST DEFENSIVE TOUCHDOWNS

GAME: 3 [10/10/83 vs. Cincinnati] SEASON: 7 [1987; 1983]

MOST POINTS AFTER TOUCHDOWN

GAME: 9 [11/30/52 vs. New York Giants]

SEASON: 45 [2005; 1984]

MOST POINTS AFTER TOUCHDOWN ALLOWED

GAME: 7 [9/8/91 at Buffalo] SEASON: 49 [1969; 1968]

GAME: 6 [10/23/88 vs. Denver; 12/11/02 at Jacksonville]

SEASON: 34 (1995)

MOST FIELD GOALS

MOST FIELD GOALS ALLOWED

GAME: 7 [9/24/67 vs. St. Louis Cardinals]

SEASON: 29 [1997 & 2000]

First Downs

MOST FIRST DOWNS

GAME: 36 [11/25/79 vs. Cleveland]

SEASON: 344 (1995)

MOST FIRST DOWNS BY OPPONENTS

GAME: 35 [11/23/86 at Cleveland]

SEASON: 344 [1995]

MOST FIRST DOWNS, COMBINED

GAME: 58 [11/25/79; Pittsburgh 36 Cleveland 22]

SEASON: 641 (1981)

MOST RUSHING FIRST DOWNS

GAME: 21 [11/7/76 at Kansas City]

SEASON: 163 (1976)

MOST RUSHING FIRST DOWNS ALLOWED

GAME: 18 [11/9/69 vs. Chicago Bears]

SEASON: 122 (1965)

MOST PASSING FIRST DOWNS

GAME: 21 [12/13/58 vs. Chicago Cardinals]

SEASON: 193 (1995)

MOST PASSING FIRST DOWNS ALLOWED

GAME: 22 [12/5/48 vs. New York Giants]

SEASON: 194 [1991]

MOST FIRST DOWN PENALTIES

GAME: 6 [10/16/05 vs. Jacksonville; 11/16/86 vs. Houston;

at 0akland 10/25/70) SEASON: 34 (1995; 1978)

MOST FIRST DOWN PENALTIES BY OPPONENTS

GAME: 9 [10/30/77 at Baltimore]

SEASON: 40 (1978)

Net Yards

MOST NET YARDS GAINED

GAME: 683 [12/13/58 vs. Chicago Cardinals]

SEASON: 6,258 (1979)

FEWEST NET YARDS GAINED

GAME: 53 (9/10/89 vs. Cleveland)

SEASON: 3,354 (1965)

MOST NET YARDS GAINED BY OPPONENT

GAME: 559 (11/6/88 at Cincinnati)

SEASON: 5,805 [1988]

FEWEST NET YARDS GAINED BY OPPONENT

SEASON: 3,074 [1974 - 14 games] 4,115 [1990 - 16 games]

Rushing

MOST YARDS GAINED RUSHING

GAME: 361 [10/7/79 at Cleveland]

SEASON: 2,971 (1976)

FEWEST YARDS GAINED RUSHING

GAME: 7 [10/30/66 at Dallas]

SEASON: 1,092 (1966)

MOST YARDS GAINED RUSHING BY OPPONENTS

GAME: 426 [11/4/34 at Detroit]

SEASON: 2,193 [1954]

FEWEST YARDS GAINED RUSHING BY OPPONENTS

GAME: -33 [10/2/43 vs. Brooklyn]

SEASON: 1,125 [1953 - 12 games]

1,377 [1967 - 14 games]

1,195 (2001 - 16 games) 1,299 (2004 - 16 games)

FEWEST YARDS RUSHING ALLOWED (PER GAME)

SEASON: 74.7 [2001]

MOST RUSHING ATTEMPTS

GAME: 60 [10/3/50 vs. Boston]

SEASON: 653 (1976)

FEWEST RUSHING ATTEMPTS

GAME: 13 [12/6/98 vs. New England]

SEASON: 368 [1954 - 12 games] 375 (1966 - 14 games)

394 (1991 - 16 games)

MOST RUSHING ATTEMPTS BY OPPONENTS

GAME: 64 [10/18/36 at Chicago Bears]

SEASON: 449 (2003)

FEWEST RUSHING ATTEMPTS BY OPPONENTS

SAME: 6 [10/31/04 vs. New England]

SEASON: 357 [2004]

Passing

MOST YARDS GAINED PASSING

GAME: 472 [12/13/58 vs. Chicago Cardinals]

SEASON: 4,093 (1995)

FEWEST YARDS GAINED PASSING

GAME: 16 [10/17/65 vs. St. Louis Cardinals]

SEASON: 652 [1945 - 11 games]

1,711 [1972 - 14 games]

2,178 (1989 - 16 games)

MOST YARDS GAINED PASSING BY OPPONENTS

GAME: 422 [9/11/88 vs. Washington]

SEASON: 3,941 (1988)

FEWEST YARDS GAINED PASSING BY OPPONENTS

GAME: -28 [12/7/58 at Washington]

SEASON: 1,466 [1974-14 games]

2,394 (1978 - 16 games)

MOST PASSES ATTEMPTED

SAME: 57 [12/19/93 vs. Houston Oilers;

12/8/02 vs. Houston Texans)

SEASON: 554 [1997]

FEWEST PASSES ATTEMPTED

GAME: 0 [11/13/49 vs. Los Angeles; 11/16/41 vs. Brooklyn]

SEASON: 277 (1976 - 14 games)

358 [2004 - 16 games]

MOST PASSES ATTEMPTED BY OPPONENTS

GAME: 68 [12/30/01 at Cincinnati 01]

SEASON: 573 (2002)

FEWEST PASSES ATTEMPTED BY OPPONENTS

Steelers Team Records

GAME: 8 (12/14/74 vs. Cincinnati; 12/1/57 at Philadelphia)

SEASON: 162 (1946 - 11 games)

339 [1974 - 14 games]

442 (1978 - 16 games)

MOST PASSES ATTEMPTED, COMBINED

GAME: 95 [12/19/93; Pittsburgh 57, Houston 38]

SEASON: 1,124 (2002)

MOST PASSES COMPLETED

GAME: 38 [11/1/98 vs. Tennessee]

SEASON: 350 (2002)

FEWEST PASSES COMPLETED

GAME: 0 (11/13/49 vs. Los Angeles; 11/16/41 vs. Brooklyn)

SEASON- 42 (1941 - 11 games)

140 (1973 · 14 games)

198 [1987 - 16 games]

MOST PASSES COMPLETED BY OPPONENTS

GAME: 43 [9/15/02 vs. Dakland]

SEASON: 336 (2002)

FEWEST PASSES COMPLETED BY OPPONENTS

GAME: 3 (several times; last 12/8/02 vs. Houston)

SEASON: 64 [1946 - 11 games]

147 (1974 - 14 games

221 (1978 - 16 games)

Sacks

MOST SACKS

GAME: 10 (4 times, last time on 10/21/01 at Tampa Bay)

SEASON: 55 (2001, 1994)

MOST SACKS ALLOWED

GAME: 12 [11/20/66 vs. Dallas]

SEASON: 52 (1983: 1969)

Interceptions

MOST INTERCEPTIONS

GAME: 7 [10/13/74 at Kansas City;

11/30/52 vs. New York Giants

SEASON: 37 (1973)

FEWEST INTERCEPTIONS

GAME: 0 [many times, last 12/24/05 at Cleveland]

SEASON: 9 (1994)

MOST INTERCEPTIONS BY OPPONENTS

GAME: 9 [12/12/65 vs. Philadelphia]

SEASON: 35 (1965)

FEWEST INTERCEPTIONS BY OPPONENTS GAME: 0 (many times, last 1/1/06 vs. Detroit)

SEASON: 9 (2000; 1994)

MOST YARDS INTERCEPTIONS RETURNED

GAME: 147 [10/17/54 vs. Cleveland]

SEASON: 673 [1973]

FEWEST YARDS INTERCEPTIONS RETURNED GAME: -1 (12/15/02 vs. Carolina)

SEASON: 96 (1964 - 14 games)

MOST YARDS INTERCEPTIONS RETURNED BY OPPONENTS

GAME: 172 [12/12/65 vs. Philadelphia]

SEASON: 535 [1969]

FEWEST YARDS INTERCEPTIONS RETURNED BY OPPONENTS

GAME: 0 (several times, last 12/24/06 at Cleveland) SEASON: 47 (1975 - 14 games)

MOST TOUCHDOWNS BY INTERCEPTIONS

GAME: 2 [11/22/98 vs. Jacksonville;

10/1/95 vs. San Diego; 12/18/88 vs. Miami)

AYER

9

П



Steelers Team Records

MOST TOLICHDOWNS BY INTERCEPTIONS Continued

GAME: 2 (10/1/84 vs. Cincinnati: 10/10/83 at Cincinnati: 9/30/73 at Houston; 10/17/54 vs. Cleveland)

SEASON: 5 (1987)

MOST TOUCHDOWNS BY INTERCEPTIONS BY OPPONENTS

GAME: 3 (9/29/68 vs. Baltimore: 12/12/65 vs. Philadelphia) SEASON: 6 [1965; 1964]

Punting MOST PUNTS

GAME: 12 [10/15/00 vs. Cincinnati]

SEASON: 97 [1994]

FEWEST PUNTS

GAME: 0 (3 times, last time on 12/26/04 vs. Baltimore)

SEASON: 6 [1965; 1964]

FEWEST PUNTS BY OPPONENTS

GAME: 0 (9/17/89 at Cincinnati)

SEASON: 54 (1960)

HIGHEST PUNTING AVERAGE

SEASON: 47.0 [1961]

HIGHEST PUNTING AVERAGE BY OPPONENTS

SEASON: 46.4 [1959]

Punt Returns

MOST PUNT RETURNS

GAME: 10 [12/16/79 vs. Buffalo]

SEASON: 71 (1976)

MOST PUNT RETURNS BY OPPONENTS

GAME: 10 [12/5/93 vs. New England]

SEASON: 51 [1970]

MOST YARDAGE BY PUNT RETURNS

GAME: 178 [11/29/42 vs. Brooklyn]

SEASON: 774 [1974]

MOST YARDAGE BY PUNT RETURNS BY OPPONENTS

GAME: 166 (10/24/93 at Cleveland)

SEASON: 678 [1993]

MOST TOUCHDOWNS BY PUNT RETURNS

GAME: 1 (several times, last time 1/1/06 vs. Detroit)

SEASON: 2 (2005; 2003; 1952)

MOST TOUCHDOWNS BY PUNT RETURNS BY OPPONENTS

GAME: 2 [10/24/93 at Cleveland;

11/1/59 at Chicago Cardinals)

SEASON: 3 (1993; 1959)

Kickoff Returns

MOST KICKOFF RETURNS

GAME: 8 [12/8/85 at San Diego]

SEASON: 74 [1988]

MOST KICKOFF RETURNS BY OPPONENTS

GAME: 9 (12/8/85 at San Diego)

SEASON: 88 (1995)

MOST KICKOFF RETURN YARDAGE

GAME: 266 [11/17/68 vs. Cleveland]

SEASON: 1,575 [1988]

HIGHEST KICKOFF RETURN AVERAGE [PER GAME]

SEASON: 28.9 [1952]

MOST KICKOFF RETURN YARDAGE BY OPPONENTS

GAME: 259 [12/18/04 at N.Y. Giants]

SEASON: 1,671 [2002]

MOST TOUCHDOWNS BY KICKOFF RETURNS

GAME: 1 [last time at Cincinnati 10/13/02]

* Since 1970

SEASON: 2 [1988; 1952]

MOST TOUCHDOWNS BY KICKOFF RETURNS BY OPPONENTS

GAME: 1 [many times, last time at NY. Giants 12/18/04]

SEASON: 2 [1988: 1952]

Penalties

MOST PENALTIES

GAME: 17 [10/30/77 at Baltimore]

SEASON: 122 [1977]

MOST PENALTIES BY OPPONENTS

GAME: 13 [12/18/05 at Minnesota; 10/27/02 at Baltimore;

11/17/85 at Houston) SEASON: 120 (2005)

MOST PENALTIES COMBINED, BOTH TEAMS

GAME: 25 [12/18/05 at Minnesota]

SEASON: 219 (2005: 1984)

FEWEST PENALTIES COMBINED, BOTH TEAMS

GAME: 0 [11/10/40 vs. Philadelphia; 10/28/34 at Brooklyn]

SEASON: 98 (1941; 1962; 1965)

MOST PENALTY YARDS

GAME: 154 [9/17/89 at Cincinnati]

SEASON: 1,005 (2003)

MOST PENALTY YARDS BY OPPONENTS

GAME: 134 [10/1/95 vs. San Diego]

SEASON: 960 (1981)

MOST PENALTY YARDS COMBINED, BOTH TEAMS

GAME: 239 [10/25/70 at Oakland]

SEASON: 1,897 [1978]

FEWEST PENALTY YARDS COMBINED, BOTH TEAMS

GAME: 0 [11/10/40 vs. Philadelphia; 10/28/34 at Brooklyn]

SEASON: 858 (1941-11 games)

941 [1965 - 14 games]

1,322 [2001 - 16 games]

Fumbles

MOST FUMBLES

GAME: 10 [10/9/43 vs. New York Giants]

SEASON: 47 (1979)

MOST FUMBLES BY OPPONENTS

GAME: 9 [12/23/90 vs. Cleveland]

SEASON: 42 (1976)

MOST FUMBLES LOST

GAME: 7 [10/14/79 at Cincinnati]

SEASON: 29 [1950 - 12 games]

28 (1977 - 14 games)

26 (1979 - 16 games)

MOST FUMBLES LOST BY OPPONENTS

GAME: 8 [12/23/90 vs. Cleveland]

SEASON: 24 (1976)

Net Yards

MOST SHUTOUTS

SEASON: 5 (1976)

MOST SHUTOUTS AGAINST

SEASON: 6 (1934)

CONSECUTIVE QUARTERS WITHOUT SCORING A TD*

9 [9/23/90 - 10/7/90]

CONSECUTIVE QUARTERS WITHOUT ALLOWING A TO®

22 (10/10/76 - 11/21/76)

21 [10/1/00 - 11/12/00]

Steelers Year-By-Year First Downs

									-				
Year		G	Tot.	Run	Pass	Pen.	Year		G	Tot.	Run	Pass	Pen
1969	Diff.	14	210	81	115	14	1988	Off.	16	292	125	140	27
	Def.	14	260	101	142	17		Def.	16	319	110	181	28
1970	Dff.	14	206	84	97	25	1989	Off.	16	244	106	117	21
	Def.	14	225	91	120	14		Def.	16	323	112	177	34
1971	Off.	14	226	98	111	17	1990	Off.	16	263	93	150	20
	Def.	14	225	81	132	12		Def.	16	257	102	130	25
1972	Off.	14	228	131	79	18	1991	Off.	16	254	82	158	14
	Dof.	14	228	79	116	24		Dof.	16	320	98	194	28
1973	Off.	14	217	111	89	17	1992	Off.	16	284	119	143	22
	Def.	14	210	95	91	24		Dof.	16	266	99	146	21
1974	Off.	14	251	136	98	17	1993	Off.	16	307	116	180	11
	Def.	14	200	87	83	30		Def.	16	267	74	163	30
1975	Dff.	14	288	149	125	14	1994	Off.	16	307	138	148	21
	Def.	14	214	91	97	26		Def.	16	262	76	156	30
1976	Dff.	14	271	163	94	14	1995	Off.	16	344	117	193	34
	Det.	14	182	69	96	17		Def.	16	272	67	181	24
1977	Dff.	14	266	122	124	20	1996	Off.	16	296	138	146	12
	Def.	14	228	80	112	36		Def.	16	286	80	174	32
1978	Off.	16	316	133	149	34	1997	Off.	16	326	154	157	15
	Def.	16	264	105	119	40		Def.	16	286	80	174	32
1979	Off.	16	337	141	179	17	1998	Off.	16	268	106	135	27
	Def.	16	260	95	135	30		Def.	16	266	88	155	23
1980	Dff.	16	308	111	177	20	1999	Off.	16	295	111	159	25
	Def.	16	302	101	171	30		Def.	16	260	92	142	28
1981	Dff.	16	318	137	156	25	2000	Dff.	16	283	124	128	31
	Def	16	323	114	181	28		Def.	16	252	82	153	17
1982	Off.	9	171	69	91	11	2001	Dff.	16	314	148	150	18
	Def	9	174	49	111	14		Def.	16	254	70	160	-24
1983	Dff.	16	312	156	141	15	2002	Off.	16	343	119	200	24
	Def	16	278	100	151	27		Def.	16	279	77	178	24
1984	Off.	16	302	117	167	18	2003	Off.	16	275	77	174	24
	Def.	16	282	87	167	28		Def.	16	270	89	155	28
1985	Dff.	16	315	125	165	25	2004	Off.	16	310	134	147	29
	Def.	16	273	105	144	24		Def.	16	248	79	146	23
1986	Off.	16	292	125	140	27	2005	Off.	16	297	120	144	33
-3-5	Def.	16	303	97	176	30	91.00	Def.	16	275	75	179	21
1987	Off.	15	263	114	126	23							
1000	Def	15	289	94	170	25							

Steelers Year-By-Year Offensive/Defensive Statistics

	Tot	al Offe	nse		tushin	g			Passing		
	Yards	Plays	Avg.	Yards	Att.	Avg.	Net	Sacks	Gross	Att/Cmp/Int	Po
1969	3,626	843	4.3	1,542	400	3.9	2,084	52/374	2,458	391/176/29	45
	4,401	898	4.9	1,732	455	3,8	2,669	33/304	2.973	410/227/25	55
1970	3,752	844	4.4	1,715	432	4.0	2.037	28/275	2,312	384/150/32	39
	3,396	906	4.4	1,679	487	3,4	2,317	26/238	2,555	393/191/23	48
1971	3,882	867	4.5	1,758	416	4.2	2,124	37/322	2,446	414/214/26	51
1972	4,248	B81 B53	4.8 5.0	1,482	440 97	3.4 5.1	2,766	33/294	3,060	408/235/17	57
TALC	4,231 3,771	896	4.2	2,520 1,715	445	3.9	1,711 2,056	32/247 40/337	1,958 2,393	324/156/12 411/206/28	48. 50.
1973	4,070	894	4.6	2143	555	3.9	1,927	30/230	2,157	309/140/28	45
77.	3,324	880	3.8	1,652	488	3.8	1,672	33/251	1,923	359/164/37	45
1974	4,375	950	4.6	2,417	546	4.4	1,958	18/196	2,154	386/166/21	43
	3,074	863	3.6	1,608	472	3.4.	1,466	52/406	1,872	339/147/25	43
1975	4,887	949	5,1	2,633	581	4.5	2,254	31/290	2,544	337/191/12	56
	3,661	870	4.2	1,825	431	4.2	1,836	43/358	2,194	396/183/27	46
1975	4,637	957	4.8	2,971	653	4.5	1,666	27/269	1,935	277/143/12	51
	3,322	866	3,8	1,457	452	3.2	1,865	41/313	2,178	373/158/22	42
977	4,645	949	4.9	2,258	581	3.9	2,387	27/245	2,632	341/173/21	50
200	3,692	882	4.2	1,723	493	3.5	1,969	32/285	2,254	357/157/31	44
1978	4,987	1,046	4.8	2,297	641	3.6	2,690	25/271	2,961	380/212/22	55
979	4,168 6,258	1,080	5.8	1,774 2,603	513 561	3,5	2,394 3,655	44/361 27/222	2,755 3,877	442/221/27	55
ara	4,270	1,035	4.1	1,709	506	3.4	2,561	49/351	2.912	480/226/27	4
980	5,554	1,033	5.4	1,986	512	3.9	3,568	37/264	3,832	484/250/24	51
-	5,134	1,036	5.0	1,762	486	3,6	3,372	18/145	3,517	532/280/26	57
1861	5,598	1,042	5.4	2,372	554	4.3	3.226	27/231	3,457	461/247/19	5
	5,652	1.084	5.2	1,869	500	3.7	3,783	40/325	4,107	542/302/30	5
586	2,970	583	5.1	1,187	289	4.1	1,783	19/139	1,922	275/141/16	5
	2,874	599	4.B	762	236	3.2	2,112	34/273	2,385	329/176/17	5.
983	5,014	1,075	4.7	2,610	614	4.3	2,404	52/350	2,754	409/211/23	5
	4,728	1,006	4.7	1,833	509	3.6	2,895	50/361	3,256	447/238/28	5
594	5,420	1,052	5.2	2,179	574	3.8	3,241	35/278	3,519	443/240/25	5
	4,916	1,016	4.8	1,617	454	3.6	3,299	47/390	3,689	515/299/31	5
905	5,350	1,085	4.9	2,177	541	4.0	3,173	33/224	3,397	512/254/27	4
	4,659	989	4.7	1,876	470	4.0	2,783	36/305	3,088	484/287/20	- 55
986	4,811	1,075	4.5	2,223	564	3.9	2,588	20/159	2,747	491/238/20	4
	5,252	1,049	5.0	1,872	470	4.0	3,380	43/289	3,669	536/311/20	51
1987	4,410	973	4,5	2,144	517 455	3.5	2,266	27/198	2,464	429/198/25 481/290/27	41
989	4,920 5,204	1,030	5.1	1,610	499	4.5	3,310 2,976	26/196 42/331	3,506	489/226/20	41
. 500	5,805	1,067	5.4	1,864	516	3.6	3,941	19/145	4,086	532/309/20	51
1989	3,996	955	4.2	1,818	500	3.6	2,178	51/484	2,662	404/210/13	5
	5,549	1,077	5.2	2,008	498	4.0	3,541	31/180	3,721	548/290/21	5
990	4,525	897	5.0	1,880	456	4.1	2,645	33/242	2,887	408/237/15	5
***	4,115	940	4.4	1,615	446	3.6	2,500	35/258	2,728	460/236/24	5
931	4,581	915	5.0	1,627	394	4.1	2,954	45/359	3,313	476/259/16	5
	5,168	1,039	5.0	1,582	466	3.4	3,586	38/257	3,843	535/334/19	6
892	4,906	989	5.0	2,156	518	4.2	2,750	40/296	3,046	431/249/14	5
	4,658	949	4.9	1,841	435	-4.2	2,817	36/248	3,065	478/252/22	5
993	5,235	1,079	4.9	2,003	491	4.1	3,232	48/374	3,606	540/299/12	5
	4,531	962	4.7	1,368	399	3.4	3,163	42/277	3,440	521/277/24	5
994	5,144	1,048	4.9	2,180	546	4.0	2,964	39/283	3,247	463/266/9	5
002	4,326	1,008	4.3	1,452	421	3.5	2,874	55/382	3,256	532/280/17	5
995	5,769 4,561	1,110	5.2 4.8	1,852	370	3.7	3,917	24/176	4,093	592/348/21	5
995	5,140	1,002	5.1	1,321	525	4.4	2,841	21/149	2,990	456/246/19	5
946	4,362	1,002	4.3	1,415	411	3.4	2,947	51/369	3,316	547/322/23	5
997	5,542	1,058	5.2	2,479	572	4.3	3,063	20/152	3,215	466/253/19	5
-	4,705	1,005	4.7	1,318	403	3.3	3,387	48/294	3,681	554/295/20	5
998	4,586	1,014	4.5	2,034	490	4.2	2,552	35/229	2,781	489/274/20	5
	4,953	1,002	5.0	1,642	479	3.4	3,321	41/238	3,559	482/268/16	5
918	4,874	1,067	4.6	1,991	495	4.0	2,883	37.235	3,118	535/301/18	5
	4,878	953	5.1	1,958	450	4.4	2,920	40/247	3,167	463/245/14	5
000	4,766	1,009	4.7	2,248	527	4.3	2,518	43/220	2,738	439/217/10	- 4
	4,713	985	4.8	1,693	425	4.0	3,020	39/229	3,249	521/280/17	5
001	5,887	1,065	5.5	2,774	580	4.8	3,113	31/182	3,295	442/274/12	6
	4,137	919	4.5	1,195	339	3.5	2,942	55/367	3,309	525/295/16	5
200	5,952	1,097	5.4	2,120	512	4.1	3,832	34/204	4,036	551/350/22	6
	4,835	982	4.9	1,375	359	3.B	3,460	50/313	3,773	573/336/19	5
003	4,792	1,020	4.7	1,488	446	3.3	3,304	42/244	3,548	532/306/17	5
100*	4,783	968	4.9	1,741	449	3.9	3,042	35/203	3,245	484/294/14	6
004	5,184	1,012	5.1	2,464	518	4.0	2,720	36/250	2,970	295/196/11	6
2005	4,134	882	4.7	1,299	357 549	3.6 4.0	2,835	41/225	3,060	484/269/19	6
C-12 M-C	5,149	960	5.4 4.6	2,223 1,376	402	3.4	2,926 3,168	32/178 47/312	2,969 3,480	379/228/14 549/312/15	5

FOOTBALL STAFF

Steelers Miscellaneous Offensive/Defensive Statistics

Year	Punt-Avg.	Pen-Yds.	Fum-Lost	Tot Pts.	TD	Run	Pass	Ret.	PATS	FGs	T.O.P.
1969	65-40,1	67-659	36-20	218	26	8	17	1	26/26	12/25	
-	65-40.1	74-772	25-16	404	50	17	27	6	49/50	17/25	
1970	78-44.2	82-835	30-16	210	56	13	12	1	24/26	10/28	
1971	85-41.9 79-43.9	76-790 88-898	29-15 37-16	272	32	8	21	3	29/32	15/32	
Tact	77-41,5	81-784	27-18	246 292	35	10	15	3	27/28 30/32	17/27 22/35	
1972	66-43.6	81-728	27-14	343	37	55	12	3	35/37	28/41	
200.0	74-40.3	77-712	37-20	175	18	6	9	3	17/18	15/27	
1973	62-41.1	84-817	36-14	347	37	12	20	5	36/37	29/43	
	75-42.4	86-757	41-18	210	55	8	11	3	21/21	19/29	
1974	78-39.0	104-978	33-19	305	35	19	12	.4	33/35	20/29	
	91-41.2	76-575	38-22	189	55	7.	14	1	21/55	12/12	
1975	69-39.4	89-756	34-23	373	46	55	21	3	44/46	17/21	
1976	90-40.1 76-39.2	85-700 111-836	22-10 40-19	162	43	33	9	2	15/19	11/18	
*468	94-37.4	80-637	42-24	342 138	14	5	10	0	40/43	14/26	
1977	73-36,3	122-973	41-28	283	37	20	17	0	34/37	9/14	
	79-40.3	82-784	28-13	243	29	9	15	4	27/29	14/21	
1976	55-40,0	108-943	35-17	356	46	16	28	2	44/45	12/26	
	82-39.4	106-954	33-21	195	22	11	10	1	21/22	14/26	
1979	68-40.2	108-866	47-26	415	52	25	26	1	50/52	18/30	
	100-40.0	95.744	32-15	262	31	9	19	3	28/31	16/26	
1980	66,40.2	111-933	38-18	352	42	15	26	1	39/42	19/28	
1981	73-40.7 B4-43.3	93-806	23-14	313	37	9	25	3	34/37	19/29	
PAGY.	78-42.1	97-840 112-960	39-22	356 297	47 35	10	25	1	38/46	12/17	
SREE	49-40.4	59-459	18-9	204	25	7	17	3	22/23	10/12	
	53-38.1	44-345	17-8	146	17	5	12	0	17/17	9/14	
1983	80-41.9	99-836	42-20	355	39	17	15	7	38/39	27/31	
	88-41.1	96-782	34-17	303	32	14	19	4	36/37	15/20	
1984	70-41.2	112-948	40-15	387	45	13	25	7	45/45	24/32	30:33
	90-42.4	107-945	30-11	310	35	12	19	4	34/35	22/28	29:27
1985	79-39.1	85-565	31.9	379	40	14	23	3	40/40	33/42	30:52
	86-40.9	89-679	34-15	355	43	19	18	6	40/41	19/25	29:08
1986	89-38.7	105-876	28-16	307	35	18	16	1	32/34	21/32	29:45
1907	B2-39.0	107-876	31-13	336	39	10	55	7	36/38	55/39	30:15
1985	82-40.2 70-39.2	105-801 95-771	37-8 41-17	285	34	8	13	4	31/31 31/34	20/26	30:16
1988	71-41.5	99-803	40-19	336	36	17	15	4	34/36	28/36	28:31
	67-40.7	79-705	35-13	421	49	50	25	4	47/49	26/32	31:29
1989	83-40.6	116-986	32-18	265	29	17	1,0	2	28/29	21/30	28:50
	69-40.5	96-785	40-21	326	38	16	17	5	37/38	19/27	31:10
1990	66-37.2	110-928	40-17	292	33	11	20	2	32/33	20/25	30:06
	54-40.9	89-719	33-18	240	56	1.3	9	4	26/26	18/28	29:54
1991	75-39.9	116-933	37-14	292	32	8	20	4	31/31	23/33	27:06
Anna	55-41.6	84-685	27-11	344	38	14	21	3	38/38	26/41	32:55
1992	74-42.1	106-941	28-18 34-21	299 225	31 24	6	15	3	29/31	28/36 19/28	32:05 27:55
1983	89-42.5	100-861	28-15	308	32	13	15	3	32/32	28/30	32:15
	82-43.9	22-652	37-14	281	30	6	16	8	29/30	24/29	27:45
1994	97-39.7	119-974	18-8	316	35	15	17	3	32/32	24/29	31:58
	97-42.2	91-763	31-14	234	23	7	12	4.	55/55	24/29	28:02
1995	59-40.1	109-839	24-13	407	44	17	21	6	39/39	34/41	32:36
	85-43.3	101-931	30-12	327	37	9	24	4	34/34	23/25	27:24
1995	72-40.7	84-665	27-14	344	39	18	15	6	37/37	23/30	30:08
1007	86-43.8	97-746	28-17	257	27	7	17	3	26/26	21/26	29:52
1097	64-42.6 66-42.5	95-861 90-708	25-14 26-14	372 307	31	19	22	3	40/40 26/26	22/25	32:05 27:55
1998	82-43.5	79-690	18-12	263	26	8	13	5	23/23	26/32	30:20
	76-45.8	106-854	28-13	303	30	8	17	5	23/24	32/41	29:40
1988	84-45.2	119-945	19-7	317	35	14	19	2	30/31	25/29	31:28
	92-40.6	101-813	29-14	320	36	10	20	6	34/35	20/26	28:32
5000	91-43.3	81-667	24-11	321	35	19	12	4	32/33	25/30	31:27
	81-43.3	105-876	25-18	255	24	9	1.3	2	24/24	29/34	28:33
2001	63-41.4	86-737	28-9	352	38	17	16	5	34/37	30/44	34:10
	87.42,3	71-585	27-12	212	56	5	19	2	23/24	9/20	25:50
5005	63-41.0	90-712	26-14	390	43	15	26	2	35/37	29/40	32:47
2002	77-40.3 94.41.4	106-927	22-17	345	41	16	19	6	37/38	20/26	27:13
2003	91-40.6	111-1,005 96-709	24-11	300 327	33	10	19	4	31/32	23/32	30:42 29:18
2004	67-43.0	99-837	8-05	372	41	16	50	5	40/40	28/33	34:00
-4-4	79-42.7	104-875	28-13	251	26	8	14	4	24/24	23/27	26:01
2005	69-41.7	99-876	22-9	389	45	15	21	3	45/45	24/29	31:16
	80-43.3	120-1,031	30-15	258	27	10	15	2	24/25	24/30	28:44

FOOTBALL STAFF

Steelers Year-By-Year Leaders

Rush	ing					
ear	Player	Att	Yards	Avg	LG	Т
334	Warren Heller	132	528	4.0	_	
35	Art Strutt	92	323	3.5		
36	Warren Heller	106	322	3.0	-	
137	John Karcis	128	511	4.0		
	Byron White (rookie)	152	567#	3.7		
138					_	
939	Boyd Brumbaugh	111	343	3.1	_	
940	Lou Tomasetti	68	246	3.6	-	
341	Dick Riffle	109	388	3.6	54	
942	Bill Dudley (rookie)	162	696#	4.3	42	
343	Jack Hinkle	116	571	4.9	-	
344	John Grigas	185	610	3.2	-	
945	Buist Warren	96	285	3.0	75	
345	Bill Dudley	145	604#	4.1	42	
947	Johnny Clement	129	670	5.2	43	
148	Bob Cifers	112	361	3.2	21	
949	Jerry Nuzum	139	611	4.4	64	
950	Joe Geri	188	705	3.8	45	
951	Fran Rogel	109	385	3.5	51	
952	Ray Mathews	66	315	4.7	36	
153	Fran Rogel	137	527	3.8	58	
154	Fran Rogel	111	415	3.8	16	
155	Fran Rogel	168	588	3.5	19	
356	Fran Rogel	131	476	3.6	40	
357	Billy Wells	154	532	3.5	51	
158	Tom Tracy	169	714	4.2	64	
959		199	794	4.2	51	
	Tom Tracy					
960	Tom Tracy	192	680	3.4	28	
361	John Henry Johnson	213	787	3.9	44	
165	John Henry Johnson	251	1,141	4.5	40	
163	John Henry Johnson	186	775	4.2	48	
164	John Henry Johnson	235	1,048	4.7	45	
165	Dick Hoak	131	425	3.2	42	
966	Bill Asbury	169	544	3.3	45	
167	Don Shy (rookie)	99	341	3.4	33	
968	Dick Hoak	175	858	4.9	77t	
169	Dick Hoak	151	531	3.5		
					13	
970	John Fuqua	138	691	5.0	85	
176	John Fuqua	155	625	4.0	30	
372	Franco Harris (rookie)	188	1,055	5.6*	75t	
173	Franco Harris	188	698	3.7	35	
974	Franco Harris	208	1,006	4.8	54	
175	Franco Harris	262	1,246	4.8	36	
176	Franco Harris	289	1,128	3.9	30	
	Rocky Bleier	550	1,036	4.7	58	
75	Franco Harris	300	1,162	3.9	61t	
378	Franco Harris	310	1,082	3.5	37	
979	Franco Harris	261	1,186	4.4		
					71	
180	Franco Harris	508	789	3.8	26	
81	Franco Harris	242	987	4.1	50	
182	Franco Harris	140	604	4.3	21	
183	Franco Harris	279	1,007	3.6	19	
184	Frank Pollard	213	851	4.0	52	
185	Frank Pollard	233	991	4.3	56	
186	Earnest Jackson	216	910	4.2	31	
187	Earnest Jackson	180	696	3.9	39	
88	Merril Hoge	170	705	4.1	20	
189	Tim Worley (rookie)	195	770	3.9	38	
90	Merril Hoge	203	772	3.8		
					411	
91	Merril Hoge	165	610	3.7	24	
92	Barry Foster	390*#	1,690*†	4.3	69	
93	Leroy Thompson	205	763	3.7	36	
194	Barry Foster	216	851	3.9	29t	
195	Erric Pegram	213	813	3.8	38	
96	Jerome Bettis	320	1,431	4.5	50t	
197	Jerome Bettis	375	1,665	4.4	34	
998	Jerome Bettis	316	1,185	3.8	42	
99	Jerome Bettis	299	1,091	3.6		
		355			35	
000	Jerome Bettis		1,341	3.8	30	
001	Jerome Bettis	225	1,072	4.8	48	
200	Amos Zereoue	193	762	3.9	42	
003	Jerome Bettis	246	811	3,3	21	
004	Jerome Bettis	250	941	3.8	29	
005	Willie Parker	255	1,202	4.7	80t	

FOOTBALL STAFF

PITTSBURGH Steelers 🐳

		0,00.	ers Year-By-Yea	. = 9/10/1/2/2/2
Total	Yards From Scrimmage			
Year	Player	Total Yards	Rush. Yards	Rec. Yards
1947	Johnny Clement	676	670	6
1948	Val Jansante	620	3	623
1949	Jerry Nuzum	692	611	81
1950	Joe Geri	738	705	33
1951	Lynn Chandnois	822	332	490
1952	Elbie Nickel	884	0	884
1953	Lynn Chandnois	882	470	412
1954	Ray Mathews	894	242	652
1955 1956	Ray Mathews	949	187	762
1955	Fran Rogel	564	476 0	88
1958	Jack McClairen Tom Tracy	530 1,249	714	630 535
1959	Tom Tracy	1,067	794	273
1960	Tom Tracy	1,025	680	345
1961	John Henry Johnson	1,111	787	324
1962	John Henry Johnson	1,367	1,141	226
1963	Buddy Dial	1,295	0	1.295
1964	John Henry Johnson	1,117	1,048	69
1965	Gary Ballman	905	46	859
1966	Roy Jefferson	808	36	772
1967	J.R. Wilburn	767	0	767
1968	Roy Jefferson	1,131	57	1,074
1969	Roy Jefferson	1,125	46	1,079
1970	Frenchy Fuqua	980	691	289
1971	Frenchy Fuqua	1,052	625	427
1972	Franco Harris (rookie)	1,235	1.055	180
1973	Franco Harris	767	698	69
1974	Franco Harris	1,206	1,006	200
1975	Franco Harris	1,460	1,246	214
1976	Rocky Bleier	1,330	1,036	294
1977	Franco Harris	1,224	1,162	62
1978	Franco Harris	1,226	1,082	144
1979	Franco Harris	1,477	1,186	291
1980	Franco Harris	985	789	196
1981	Franco Harris	1,237	987	250
1982	Franco Harris	853	604	249
1983	Franco Harris	1,285	1,007	278
1984	John Stallworth	1,395	0	1,395*
1985	Frank Pollard	1,241	991	250
1986	Walter Abercrombie	1,272	877	395
1987	Earnest Jackson	748	696	52
1988	Merril Hoge	1,192	705	487
1989	Louis Lipps	1,124	180	944
1990	Merril Hoge	1,114	772	342
1991	Merril Hoge	989	610	379
1992	Barry Foster	2,034*	1,690*	344
1993	Leroy Thompson	1,022	763	259
1994	Byron "Bam" Morris (rookie)	1,040	836	204
1995	Yancey Thigpen	1,308	1	1,307
1996	Jerome Bettis	1,553	1,431	122
1997	Jerome Bettis	1,775	1,665	110
1998	Jerome Bettis	1,275	1,185	90
1999	Jerome Bettis	1,201	1,091	110
2000	Jerome Bettis	1,438	1,341	97
2001	Jerome Bettis	1,120	1,072	48
2002	Hines Ward	1,471	142	1,329
2003	Hines Ward	1,224	61	1,163
2004	Hines Ward	1,029	25	1,004
2005	Willie Parker	1,420	1,202	218

Steelers Year-By-Year Leaders

Passi	"5						
ear	Player	Att	Comp	Yards	TDs	Ints	1
934	Warren Heller	112	31	511	1.52	15	
935	Warren Heller	41	9	88	_	-	
936	Ed Matesic	138	54	850		16	
937	Ed Fiske	43	17	318			
					-	4	
338	Frank Filchok (rookie)	101	41	469	-	11	
939	Hugh McCullough (reakie)	100	32	443	2	12	1
940	Bill Patterson	117	34	529	5-0	15	
941	Boyd Brumbaugh	41	13	260	2	8	3
942	Bill Dudley (rookie)	94	35	438	2	5	3
943		124	43	846	9	17	4
	Roy Zimmerman						
944	Johnny Grigas	131	50	690	6	21	-
945	Buist Warren	92	36	368	0	10	1
946	Bill Dudley	90	32	452	2	9	- 2
947	Johnny Clement	123	52	1,004	7	9	
948	Ray Evans	137	64	924	5	17	4
949	Joe Geri (rookie)	77	31	554	5	5	0
950		113	41	866	6		
	Joe Geri					15	4
951	Chuck Ortmann (rookie)	139	56	671	3	13	-
952	Jim Finks	336	158	2,307	2#	19	1
953	Jim Finks	292	131	1,484	8	14	1.7
954	Jim Finks	306	164	2,003	14	19	- 1
955	Jim Finks	344	165	2,270	10	26*	
956	Ted Marchibroda	275	124	1,585	12	19	- 7
957	Earl Morrall	289	139	1,900	111	12	- 1
958	Bobby Layne	268	133	2,339	14	12	4
959	Bobby Layne	297	142	1,986	20	21	
960	Bobby Layne	503	103	1,814	13	17	
961	Rudy Bukich	156	89	1,253	11		
						16	
962	Bobby Layne	233	116	1,686	9	17	3
963	Ed Brown	362	168	2,982	21	20	
964	Ed Brown	272	121	1,990	12	19	
965	Bill Nelsen	270	121	1,917	8	17	-
366	Ron Smith	181	79	1,249	8	12	
967	Kent Nix	268	136		8		
				1,587		19	
968	Dick Shiner	304	148	1,856	18	17	1
969	Dick Shiner	209	97	1,422	7	10	
970	Terry Bradshaw (rookie)	218	83	1,410	Б	24	
971	Terry Bradshaw	373	503	2,259	13	22	
972	Terry Bradshaw	308	147	1,887	12	12	
973	Terry Bradshaw	180	89				
				1,183	10	15	
974	Joe Gilliam	212	96	1,274	4	8	13
	Terry Bradshaw	148	67	785	7	8	1
975	Terry Bradshaw	586	165	2,055	18	9	8
976	Terry Bradshaw	192	92	1,177	10	9	
977	Terry Bradshaw	314	162	2,523	17	19	
978	Terry Bradshaw	368	207				
				2,915†	28*	50	- 0
979	Terry Bradshaw	472	259	3,724*	56	25	
980	Terry Bradshaw	424	218	3,339	24	55	
981	Terry Bradshaw	370	201	2,887	55	14	
982	Terry Bradshaw	240	127	1,768	17	11	83
983	Cliff Stoudt	381	197	2,553	12	21	
984	Mark Malone	272	147	2,137	16	17	
985	Mark Malone	233	117	1,428	13	7	
986	Mark Malone	425	216	2,444	15	18	
387	Mark Malone	336	156	1,896	6	19	
988	Bubby Brister	370	175	2,634	11	14	
989	Bubby Brister	342	187	2,365	9	10	
990	Bubby Brister	387	223	2,725	20	14	-
991	Neil O'Donnell	286	156				
231				1,963	11	7	
	Bubby Brister	190	103	1,350	9	9	
992	Neil O'Donnell	313	185	2,283	13	9	
993	Neil D'Donnell	486	270	3,208	14	7	
994	Neil O'Donnell	370	212	2,443	13	9	
995	Neil O'Donnell	416	246	2,970	17	7	
996							
	Mike Tornczak	401	222	2,767	15	17	
997	Kordell Stewart	440	236	3,020	21	17	4
998	Kordell Stewart	458	252	2,560	11	18	
999	Mike Tomczak	258	139	1,625	12	8	
000	Kordell Stewart	289	151	1,860	11	8	
001	Kordell Stewart	442	266				
				3,106	14	11	- 1
200	Tommy Maddox	377	234	2,836	20	16	1
003	Temmy Maddox	519*	598.	3,414	18	17	- 1
004	Ben Roethlisberger (rookie)	295	196	2,621	17	11	-
	Ben Roethlisberger	568	168	2,385	17	9	

			Steelers \	ear-by-	rear Lea	iaer
ass	Receiving					
ear	Player	No	Yards	Avg	LG	TE
934	Ben Smith	12	190	15.8	-	
935	Jim Levey	11	112	10.2	-	
936	Wilbur Sortet	14	197	14.1	-	
337	Johnny Blood	10	168	16.8	-	
38	Bill Davidson	12	229	19.1	-	
139	Sam Boyd (rookie)	21	423	20.1	-	
40	George Piatukas	15	290	19.3	-	
41	Don Looney	10	186	18.6	66	
42	Walt Kichefski	15	189	12.6	26	
43	Tony Bova	17	419	24.7	51	
44	Ed Rucinski	22	284	12.9	40	
45	Tony Bova	15	220	14.7	52	
46	Val Jansante	10	136	13.6	34	
47	Val Jansante	35	599	17.1	46	
48	Val Jansante	39	623	16.0	66	
49	Val Jansante	29	445	15.3	47	
50	Val Jansante	26	353	13.6	40	
51	Hank Minarik (rookie)	35	459	13.1	37	
52	Elbie Nickel	55	884	16.1	54	
53	Elbie Nickel	62	743	12.0	40	
54	Ray Mathews [RB]	44	652	14.8	78	
55	Ray Mathews (RB)	42	762	18.1	61	
56	Ray Mathews (RB)	31	540	17.4	64	
57	Jack McClairen	46	630	13.7	48	
58	Jimmy Orr	33	910	27.6	78	
59	Jimmy Orr	35	604	17.3	43	
50	Buddy Dial	40	972	24.3	70	
51	Buddy Dial	53	1.047	19.8	88	1
52	Buddy Dial	50	981	19.6	62	
63	Buddy Dial	60	1,295	21.6	83	
64	Gary Ballman (RB)	47	935	19.9	47	
55	Gary Ballman (RB)	40	859	21.5	88	
66	John Hilton (TE)	46	603	13.1	32	
57	J.R. Wilburn	51	767	15.0	66	
68	Roy Jefferson	58	1,074	18.5	62	
69	Roy Jefferson	67	1,079	16.1	63	4
70		30	691	23.0	81	
71	Ron Shanklin (rookie) Ron Shanklin	49	652	13.3	42	
rı.		49	427	8.7	40	
72	John Fuqua (RB) Ron Shanklin	38	669	17.6	57	
73	Ron Shanklin	30	711	23.7	67	
74			365	12.2	31	
	Frank Lewis	30 49	781	15.9	43	
75	Lynn Swann		576	20.6	47	
76	Lynn Swann	28	789	15.8	47	
	Lynn Swann	50	880	14.4	62	
78	Lynn Swann	61				
79	John Stallworth	70	1,183	16.9	65t 68t	
80	Lynn Swann	44	710	16.1 17.4	55	
81	John Stallworth	63	1,098		20	
92	Franco Harris [RB]	31	249	8.0 14.8	42	
83	Calvin Sweeney	39	577 1,395	17.4	51	
84 85	John Stallworth	80 75	937	12.5	41	
	John Stallworth Walter Abercrombie [RB]	47	395	8.4	27	
36 37		41	521	12.7	45	
38	John Stallworth Louis Lipps	50	973	19.5	89t	
90			487	9.7	40	
on-	Merril Hoge (RB)	50	944	18.9	79t	
89	Louis Lipps	50				
90	Louis Lipps	50	682	13.6	37	
91	Louis Lipps	55	671	12.2	51	
32	Jeff Graham	49	711	14.5		
93	Eric Green (TE)	63+	942+	15,0	711	
94	John L. Williams	51#	378	7.4	43	
95	Yancey Thigpen	85	1,307	15.4		
96	Andre Hastings	72	739	10.3	38	
97	Yancey Thigpen	79	1,398*	17.7	691	
98	Courtney Hawkins	66	751	11.4	53	
99	Troy Edwards (rookie)	61	714	11.7	41	
	Hines Ward	61	638	10.5	42	
00	Hines Ward	48	672	14.0	771	
01	Hines Ward	94	1,003	10.7	34	
	Plaxico Burress	66	1,008	15.3	43	
02:	Hines Ward	112*	1,329	11.9	721	1
03	Hines Ward	95	1,163	12.2	50	
04	Hines Ward	80	1,004	12.6	58	
05	Hines Ward	69	975	14.1	85t	

Steelers Year-By-Year Leaders

ear F	Player	TDs	PATs	FGs	
935	Armand Niccolai	0	10	6	
	Armand Niccolai	D	7	7	
	Johnny "Blood" McNally	5	0	0	
	Byron White (rookie)/Bill Sortet	4	0	0	
		0	15	3	
	Armand Niccolai				
	Armand Niccolai	0	6	6	
	Art Jones	5	0	.0	
	Bill Dudley (rookie)	6	0	0	
943	Ernie Steele/Bob Thurbon	6	0	0	
944 1	Bob Thurbon	5	0	.0	
	Bill Dudley	3	2	0	
	Bill Dudley	5	12	2	
	Steve Lach	g	0	0	
	Joe Glamp	3	26	4	
	Joe Geri (rookie)	5	12	1	
950 .	Joe Geri	3	22	8	
951 .	Joe Geri	4	22	7	
952	Elbie Nickel	9	0	D	
	Nick Bolkovac	1	27	4	
	Ray Mathews	В	0	0	
		7	0		
	Ray Mathews			0	
956	Elbie Nickel/Lynn Chandnois	5	0	0	
	Earl Girard	4	2	1	
	Tom Miner	0	31	14	
	Bobby Layne	2	32	11	
	Tom Tracy	9	0	3	
	Buddy Dial	12	0	0	
	Lou Michaels	0	32	26	
	Lou Michaels	0	32		
				21	
	Mike Clark	.0	28	13	
	Mike Clark	0	19	11	
966	Mike Clark	0	34	21	
967	Mike Clark	0	35	12	
968	Roy Jefferson	12	0	0	
	Gene Mingo	D	26	12	
	John Fuqua	9	0		
				0	
	Roy Gerela	0	27	17	
	Roy Gerela	0	35	28	-1
973	Roy Gerela	0	36	29	-
974	Roy Gerela	0	33	20	
975	Roy Gerela	0	44	17	
	Franco Harris	14	0	0	
	Franco Harris	11	0	0	
	Roy Gerela	0	44		
				17	
	Matt Bahr (rookie)	0	50*	18	-1
	Matt Bahr	0	39	19	
	Dave Trout (rookie)	0	38	12	
	Gary Anderson (rookie)	0	22	10	
983 (Gary Anderson	0	38	27	1:
	Gary Anderson	0	45	24	î
	Gary Anderson	0	40	33#	1
	Gary Anderson	0	32		1.
				21	
	Gary Anderson	0	21	22	
	Gary Anderson	0	34	28	4
	Gary Anderson	0	28	21	
90 (Gary Anderson	0	32	20	
91 (Gary Anderson	0	31	23	1
92 (Gary Anderson	0	29	28	1
	Gary Anderson	.0	32	28	-
	Gary Anderson	0	32	24	1
	Norm Johnson	0	39	34"	
					14
	Norm Johnson	0	37	23	1
	Norm Johnson	0	40	55	1
	Norm Johnson	0	21	26	
999 H	Kris Brown (rookie)	0	30	25	1
	Kris Brown	0	32	25	1
	Kris Brown	0	34	30	
	Hines Ward				1
		12	0	0	
	Jeff Reed	0	31	23	1
	Jeff Reed	0	40	28	1
005	Jeff Reed	0	45	24	1

terc	eptions				
	Player	No	Yards	LG	TD
6	Bill Dudley	10#	242	80t	
7	Tony Compagno	4	168	64t	2
	Walt Slater	4	38	38	
8	Tony Compagno	7t	79	82t	
9	Howard Hartley	6	63	41	
0	Howard Hartley	5	84 69	38	
2	Howard Hartley	10	168	23 41	
3	Jack Butler Jack Butler	9	147	28	
4	Paul Cameron (rookie)	7	118	32	
5	Richie McCabe (rookie)	3	29	25	
6	Jack Butler	6	113	34	
7	Jack Butler	10	85	20	
8	Jack Butler	9	81	19	
9	Dean Derby	7	127	24	
0	Dick Moegle	6	49	31	
1	John Sample	8	141	42	
2	Clendon Thomas	7	48	15	
3	Clendon Thomas	8	122	32	
4	Brady Keys	2	11	11	
4	Dick Haley	2	11	8	
	Willie Daniel	2	4	4	
5	Jim Bradshaw	5	117	82t	
6	Mary Woodson	4	91	56t	
6	Jim Bradshaw	4	82	28	
	Brady Keys	4	0	0	
7	Mary Woodson	7	49	24	
8	Paul Martha	3	43	23	
	Ray May	3	31	251	
	Mary Woodson	3	23	12	
9	Bob Hohn	5	64	24	
	Paul Martha	5	37	15	
0	Lee Calland	7	38	21	
1	John Rowser	4	94	70t	
5	Jack Ham	7	83	32t	
3	Mike Wagner	8°	134	38	
4	Glen Edwards		153	59	
	J.T. Thomas Jack Ham	5	22	14 10	
5	Mel Blount	11#*	121	47	
6	Glen Edwards	6	95	55	
O	Mel Blount	6	75	28	
7	Mel Blount	6	65	37	
8	Tony Dungy	6	95	65	
9	Jack Lambert	6	29	23	
10	Donnie Shell	7	135	67	
1	Mel Blount	6	106	50t	
	Jack Lambert	6	76	31	
2	Dwayne Woodruff	55	53	30	
	Donnie Shell	5§	27	18	
13	Rick Woods	5	53	31	
	Donnie Shell	5	18	18	
4	Donnie Shell	7	71	52t	
15	Dwayne Woodruff	5	80	33	
16	Lupe Sanchez	3	71	67t	
	Eric Williams	3	44	25	
	Donnie Shell	3	29	17	
	Rick Woods	3	26	23	
	Harvey Clayton	3	18	14	
	Bryan Hinkle	3	7	6	
7	Dwayne Woodruff	5	91	33t	
81	Dwayne Woodruff	4	109	.78t	
	Rod Woodson	4	.98	29	
9	Dwayne Woodruff	4	57	35	
10	Rod Woodson	5	67	34	
1	Thomas Everett	4	53	27	
12	Darren Perry (rookie)	6	69	34	
13	Rod Woodson	8 7	138 112	63t 42	
14	Darren Perry				
15	Willie Williams	7† 6	122	631	
16	Rod Woodson Donnell Woolford		91	43t 34	
17	Darren Perry	4	77	42	

Steelers Year-By-Year Leaders

Inter	ceptions Continued				
1998	Dewayne Washington	5	178	78t	2
1999	Scott Shields (rookie)	4	75	25	0
	Dewayne Washington	4	1	1	0
2000	Dewayne Washington	5	59	31	0
	Chad Scott	5	49	33	0
2001	Chad Scott	5	204	62	2
2002	Joey Porter	4	153	84	0
	Brent Alexander	4	37	25	0
2003	Brent Alexander	4	63	34	.0
2004	Troy Polamalu	5	58	26t	1
2005	Chris Hope	3	60	55	0

Year	Player	No.	Year	Player	No
1972	Joe Greene	11.0	1989	Greg Lloyd	7.0
1973	L.C. Greenwood	8.5	1990	Gerald Williams	6.0
1974	Ernie Holmes	11.5	1991	Jerrol Williams	9.0
1975	Ernie Holmes	8.5	1992	Greg Lloyd	6.5
1976	Joe Greene	6.0	1993	Kevin Greene	12.5
1977	Steve Furness	8.5	1994	Kevin Greene	14.0
1978	L.C. Greenwood	9.0	1995	Kevin Greene	9,0
1979	L.C. Greenwood	7.0	1996	Chad Brown	13.0
	Steve Furness	7.0	1997	Carnell Lake	6.0
1980	L.C. Greenwood	5.0	1998	Jason Gildon	11.0
1981	Gary Dunn	8.0	1999	Jason Gildon	8.9
1982	Tom Beasley	6.0	2000	Jason Gildon	13.5
	Gary Dunn	6.0	2001	Jason Gildon	12.0
1983	Keith Willis	14.0	2002	Jason Gildon	9.0
1984	Mike Merriweather	15.0*		Joey Porter	9.0
1985	Keith Willis	12.0	5003	Kimo von Oelhoffen	8.0
1986	Keith Willis	5.5	2004	Aaron Smith	8.0
1987	Mike Merriweather	5.5	2005	Joey Porter	10.9
1988	Tim Johnson	4.0			

†AFC Leader *Tied for NFL lead & Tied for AFC lead *Team record + Team record for TE +Team record for RB # NFL leader

No.

15

3

Норе

Smith McFadden Team

Polamalu Townsend Porter Harrison Colclough

FOOTBALL STAF

2005 Final Regular-Season Statistics (Won 11, Lost 5)

Date	W-L	Score	Opponent	Attendance
9/11	W	34-7	Tennessee	62,931
9/18	W	27-7	at Houston	70,742
9/25	L	23-20	New England	64,868
10/10	W	24-22	at San Diego	68,537
10/16	L	23-17(DT)	Jacksonville	63,891
10/23	W	27-13	at Cincinnati	66,104
10/31	W	20-19	Baltimore	64,178
11/6	W	20-10	at Green Bay	70,607
11/13	W	34-21	Cleveland	63,491
11/20	L	16-13(01)	at Baltimore	70,601
11/28	L	26-7	at Indianapolis	57,442
12/4	L	38-31	Cincinnati	63,044
12/11	W	21-9	Chicago	61,237
12/18	W	18-3	at Minnesota	64,136
12/24	W	41-0	at Cleveland	73,136
1/1	W	35-21	Detroit	63,794

Pittsburgh

297

120

144

33

68/192

35.4%

5/12

41.7%

31:15

5149

321.8

Opponent

275 75

179

21

39.7%

6/17

35.3%

28:44

4544

Team Statistics

Total First Downs

3rd Down: Made/Att

4th Down: Made/Att

3rd Down Pct.

4th Down Pct.

Possession Avg.

Total Net Yards

Avg. Per Game

Rushing

Passing

Penalty

	TD	Ru	Pa	Rt	PAT	FG	2Pt	Pt
Reed	0	0	0	0	45/45	24/29	0	11
Ward	11	0	11	0	0/0	0/0	0	6
Bettis	9	9	0	0	0/0	0/0	0	5
Miller	6	0	6	0	0/0	0/0	0	3
Parker	5	4	1	0	0/0	0/0	0	3
Randle El	3	0	1	2	0/0	0/0	0	1
Roethlisberge	er 3	3	0	0	0/0	0/0	0	1
Haynes	3	3	0	0	0/0	0/0	0	1
Morgan	5	0	2	0	0/0	0/0	0	1
Staley	1	1	0	0	0/0	0/0	0	1
Polamalu	1	0	0	1	0/0	0/0	0	9
Batch	1	1	0	0	0/0	0/0	D	
Foote	0	0	0	0	0/0	0/0	D	
Team	45	21	21	3	45/45	24/29	0	38
Opponents	27	10	15	2	24/25	24/30	0	25
Sacks: Port	er 10).5, H	agga	ins	9.0, Vo	n Delho	ffen	3.5
Polamalu 3.	O, To	wns	end :	3.0,	Foote 3	.O. Keis	sel 3	D,
Harrison 3.0), Fai	rior i	2.0.4	Sn	nith 2.0	. McFac	den	1.0

Kirschke 1.0, Carter 1.0, Frazier 1.0, Colclough 1.0,

2-Pt. Conversions: Team 0/0, Opponents: 0/1

Team: 47.0, Opponents: 32.0

Opponents		14	19
Puntin	g		
	No.	Yds	Avg
Gardocki	67	2803	41.8
Roethlisberge	er 2	72	36.0
Team	69	2875	41.7
Opponents	80	3463	43.3

TD	Long	Avg	Yds
0	55	20.0	60
0	36	21.0	42
0	26	13.0	26
0	9	4.5	9
0	25	25.0	25
0	14	14.0	14
D	3	3.0	3
D	0	0.0	0
0	0	0.0	0
0	0	0.0	0
0	55	11.9	179
1	41t	13.9	194

	No.	Yds	Avg	Net	TB	In	Lg	B
Gardocki	67	2803	41.8	34.7	7	25	65	0
Roethlisberge	1 2	72	36.0	26.0	1	1	39	0
Team	69	2875	41.7	34.5	8	23	65	0
Opponents	80	3463	43.3	34.7	11	19	58	0

Rushing	L.,				
	No.	Yds	Avg	Long	TD
Parker	255	1202	4.7	80t	4
Bettis	110	368	3.3	39	9
Haynes	74	274	3.7	20	3
Staley	38	148	3.9	17	- 1
Randle El	12	73	6.1	43	0
Roethlisberger	31	69	2.2	13	3
Batch	11	30	2.7	15	1
Maddox	8	26	3.3	16	0
Kreider	3	21	7.0	12	0
Ward	3	10	3.3	7	10
Herron	3	2	0.7	1	0
Wilson	1	0	0.0	0	0
Team	549	2223	4.0	80t	21
Opponents	402	1376	3,4	36	10

Yds

43 6.1

34 5.7 9 0

40 10.0 15 0

6 6.0

3104 13.6

69 975 141

39

35 558 15.9 63t

26 451 17.3 46 12.1 10.3

11 113

9 150 16.7 31t 2

4

228

Ward

Randle El

Wilson

Haynes

Morgan

Kreider

Staley

Bettis

Tuman

Opponents

Avg Long

RSt 11

18 D

B5t 21

0

o

	Ret	FC	Yds	Avg	Long	TD
Randle El	44	12	448	10.2	811	2
Taylor	1	0	19	19.0	19	0
lwuoma	1	0	3	3,0	3	0
Harrison	0	1	0	0	0	U
Team	46	13	470	10.2	81t	2
Opponents	37	12	336	9.1	36	

	No.	Yds	Avg	Long	TO
Morgan	23	583	25.3	74	0
Colclough	22	473	21.5	63	0
Taylor	3	59	19.7	24	0
Wilson	3	53	17.7	29	0
Keisel	2	23	11.5	12	E
Randle El	1	15	16.0	16	0
Kreider	1	3	3.0	3	0
Hamson	1	-2	-2.0	.2	0
Team	56	1208	21.6	74	0
Opponents	77	1685	21.9	94	0

Field G	oals				
	1-19	20-29	30-39	40-49	50+
J.Reed	0/0	9/9	9/9	6/9	0/2
Team	0/0	9/9	9/9	6/9	0/2
Opponents	0/0	8/8	5/8	11/13	0/1
Reed: [446, [406] [296, 246, 518] [- [236] [] [2	46N) 42G, 3	[276, 39 36, 448]	G) (42G, (44G, 37	376) (32 G) (41N)	
Opponents: 32G, 41G) [[47N]	[][53N	486,35	G, 43G) (3	

496, 476), (406, 31N) [) [476, 256, 446) [296,

486, 446, 286) [306] [296] [206, 328] []

Total Plays	960	998
Avg. Per Play	5.4	4.6
Net Yards Rushing	2223	1376
Avg. Per Game	138.9	86.0
Total Rushes	549	402
Net Yards Passing	2926	3168
Avg. Per Game	182.9	198.0
Sacked/Yards Lost	32/178	47/312
Gross Yards	3104	3480
Attempts/Completions	379/228	549/315
Completion Pct.	60.2%	57.4%
Had Intercepted	14	15
Punts/Average	69/41.7	80/43,3
Net Punting Avg.	34.5	34.7
Penalties/Yards	99/876	120/1031
Fumbles/Ball Lost	22/9	30/15
Touchdowns	45	27
Rushing	21	10
Passing	21	15
Returns	3	2

	01	02	03	04	OT	Pts
Team	99	121	103	66	0	389
Opponents	78	49	54	68	9	258

	Att	Cmp	Yds	Cmp%	TD	Int	Long	Sack/Lost	Rating
B.Roethlisberger	268	168	2385	62.7%	17	9	85t	23/129	98.6
T.Maddox	71	34	406	47.9%	2	4	32	8/43	51.7
C.Batch	36	23	246	63.9%	1	1	43	1/6	81.5
A.Randle El	3	3	67	100.0%	1	0	51t	0/0	158.3
C.Gardocki	1	0	0	0.0%	0	0	0	0/0	39.6
Team	379	228	3104	60.2%	21	14	85t	32/178	89.4
Opponents	549	315	3480	57.4%	15	15	80t	47/312	74.0

PLAYER

2006

2005



2004 Final Regular-Season Statistics (Won 15, Lost 1)

Date	W-L	Score	Opponent	Attendance
9/12	W	24-21	Dakland	60,147
9/19	L	30-13	at Baltimore	69,859
9/26	W	13-3	at Miami	72,225
10/3	W	28-17	Cincinnati	62,402
10/10	W	34-23	Cleveland	63,609
10/17	W	24-20	at Dallas	64,162
10/31	W	34-20	New England	64,737
11/7	W	27-3	Philadelphia	64,975
11/14	W	24-10	at Cleveland	73,703
11/21	W	19-14	at Cincinnati	65,780
11/28	W	16-7	Washington	63,707
12/5	W	17-16	at Jacksonville	76,877
12/12	W	17-6	N.Y. Jets	63,581
12/18	W	33-30	at N.Y. Giants	78,838
12/26	W	20-7	Baltimore	64,227
1/2	W	29-24	at Buffalo	73,414

	Pittsburgh	Opponent
Total First Downs	310	248
Rushing	134	79
Passing	147	146
Penalty	29	23
3rd Down: Made/Att	94/219	63/193
3rd Down Pct.	42.9	32.6
4th Down: Made/Att	7/12	7/13
4th Down Pct.	59.3	53.8
Possession Avg.	34:00	26:01
Total Net Yards	5184	4134
Avg. Per Game	324.0	258.4
Total Plays	1012	882
Avg. Per Play	5.1	4.7
Net Yards Rushing	2464	1299
Avg. Per Game	154.0	81.2
Total Rushes	618	357
Net Yards Passing	2720	2835
Avg. Per Game	170.0	177.2
Sacked/Yards Lost	36/250	41/225
Gross Yards	2970	3060
Att_/Completions	358/228	484/269
Completion Pct.	63.7	55.6
Had Intercepted	13	19
Punts/Average	67/43.0	79/42.7
Net Punting Avg.	67/37.4	79/36,3
Penalties/Yards	99/837	104/875
Fumbles/Ball Lost	20/8	28/13
Touchdowns	41	26
Rushing	16	8
Passing	20	14
Returns	5	4

	01	02	03	04	OT	Pts
Team	123	90	47	112	0	372
Opponents	79	42	66	64	0	251

Passing									
	Att	Cmp	Yds	Cmp%	TD	Int	Long	Sack/Lost	Rating
Roethlisberger	295	196	2621	66.4	17	11	58	30/213	98.1
Maddox	60	30	329	50.0	1	5	39	5/37	58.3
Bettis	1	1	10	100.0	1	0	10t	0/0	147.9
Randle El	1	1	10	100.0	1	0	10t	0/0	147.9
St. Pierre	1	D	0	0.0	0	0	0.0	0/0	39.6
Team	358	228	2970	63.7	20	13	58	36/250	93.2

Scorin	g		1					
	TD	Ru	Pa	Rt	PAT	FG	2Pt	Pts
Reed	D	0	0	0	40/40	28/33	0	124
Bettis	13	13	0	0	0/0	0/0	0	78
Burress	5	0	5	0	0/0	0/0	0	30
Ward	5	1	4	0	0/0	0/0	0	30
Randle El	3	0	3	0	0/0	0/0	0	18
Tuman	3	0	3	0	0/0	0/0	0	18
Haynes	2	0	5	0	0/0	0/0	0	12
Riemersma	3 2	0	2	0	0/0	0/0	0	12
Farrior	1	0	0	1	0/0	0/0	0	6
Harrison	1	0	0	1	0/0	0/0	0	6
Kreider	1	0	1	0	0/0	0/0	0	6
Polamalu	1	0	0	1	0/0	0/0	0	6
Roethlisberg	er 1	1	0	0	0/0	0/0	0	6
Staley	1	1	0	0	0/0	0/0	0	6
Stuvaints	1	0	0	1	0/0	0/0	0	6
Townsend	1	0	0	1	0/0	0/0	0	6
Team	41	16	20	5	40/40	28/33	1	372

Opponents 26 8 14 4 24/24 23/27 0 251
Sacks: A. Smith B.O.Porter 7.0.Haggans 6.0,
Oromsend 4.0, Farrior 3.0, Fotor 3.0, Colclough 1.5,
Harrison 1.0.Hoke 1.0, Kirschke 1.0, Polamalu 1.0,
von Delhoffen 1.0, Williams 1.0, Knewaldt 0.5, Team
41.0, Opponents 36.0

2-Pt. Conversions: Team: 0-1, Opponents: 1-2

	No.	Yds	Avg	Long	TD
Bettis	250	941	3.8	29	13
Staleg	192	830	4.3	38	1
laynes	55	272	4.9	18	0
Parker	32	186	5.8	58	Ü
Roethlisberger	56	144	2.6	20	1
landle El	8	34	4.3	12	0
Vard	7	25	3.6	161	1
reider	4	18	4.5	6	0
Maddox	9	15	1.7	10	0
rown TM	-1	2	2.0	2	0
t. Pierre	4	-3	8	2	0
eam	618	2464	4.0	58	16
pponents	357	1299	3.6	35	8

Receivi	ng	3			
	No.	Yds	Avg	Long	TD
ard	80	1004	12.6	58	4
andle El	-43	601	14.0	39	3
urress	35	698	19.9	48	5
aynes	18	142	2.9	26	2
reider	10	75	7.5	13	1
lays	9	137	15.2	46	0
man	9	89	9.9	26	3
iemersma	2	82	11.7	26t	2
taley	6	55	9.2	21	0
ettis	6	45	7.7	50	0
asby LG	5	52	10.4	13	0
arker	3	15	5.3	12	0
ushing	1	17	17.0	17	0
orey	1	8	8.0	В	0
am	228	2970	13.0	58	20
pponents	269	3060	11.4	58t	14

	No.	Yds	Avg	Long	TD
Polamalu	5	58	11.6	26t	1
Farrior	4	113	28.3	41	1
Townsend	4	54	13.5	39t	1
Hope	1	41	41.0	41	0
Scott	1	23	23.0	23	0
Porter	1	3	3.0	3	0
Faate	1	1	1.0	1	0
I. Taylor	1	0	0.0	0	0
Williams	1	D	0,0	0	0
Team	19	293	15.4	41	3
Opponents	13	190	14.6	51t	3

	0							
	No.	Yds	Avg	Net	TB	In	Lg	В
Gardocki	67	2879	43.0	37.4	6	24	61	0
Team	67	2879	43.0	37.4	6	24	61	0
Opponents	79	3375	42.7	36.3	7	26	63	0

Punt Re	eturr	ıs				
	Ret	FC	Yds	Avg	Long	TD
Randle El	42	13	347	8.3	60	0
Colclough	1	0	13	13.0	13	D
Haynes	1	0	5	5.0	5	0
Team	44	13	365	8.3	60	0
Opponents	34	8	252	7.4	33	0

	No.	Yds	Avg	Long	TO
Colclough	26	566	21.8	48	0
Randle El	21	527	25.1	41	0
I. Taylor	11	184	16.7	22	0
Cushing	3	45	15.0	20	0
Kirschke	1	13	13.0	13	0
Team	62	1335	21.5	48	0
Opponents	74	1595	21.6	91t	1

rield G	oals				
	1-19	20-29	30-39	40-49	50+
Reed	1/1	8/9	12/13	5/8	2/2
Team	1/1	8/9	12/13	5/8	2/2
Opponents	0/0	7/8	11/12	5/6	0/1
Reed: [426]	(48N)	40G,44I	N,45N,51	G)()(47G	,26G)
[51G][19G,					
[336,366,37	26)(37	G) (34G)	(33G.210	366,286	5)
(236,406)[2	226,21	G,31G,3	76,336]		
Opponents:	[28G,3	8G)(350	,276,34	G)[34G]	
[346][246,3	346,46	G][476,	396)(436	(25G)(33	3G]
[31G)[][][3:	20,200	,296,36	G,60N) (4	3G,41G]	

[22G][44N][37G,28N]

114

Opponents

34 261 251

75t

8 27 69 1

0 0 0

2003 Final Regular-Season Statistics (Won 6, Lost 10)

Date	W-L	Score	Opponent	Attendance
9/7	W	34-15	Baltimore	63,157
9/14	1	41-20	at Kansas City	78,416
9/21	W	17-10	at Cincinnati	64,596
9/28	L	30-13	Tennessee	63,244
10/5	t	33-13	Cleveland	64,599
10/12	L	17-14	at Denver	75,974
10/26	L	33-21	St. Louis*	62,665
11/2	L	23-16	at Seattle	66,507
11/9	W	28-15	Arizona	59,520
11/17	L	30-14	at San Francisco	67,877
11/23	W	13-6	at Cleveland	73,658
11/30	L	24-20	Cincinnati	58,797
12/7	W	27-7	Oakland	53,079
12/14	L	6.0	at New York Jet	s 77,900
12/21	W	40-24	San Diego	52,527
12/28	L	13-10/01	at Baltimore	70,001

Pittsburgh

275

77

174

24

82/227

36.1

11/22

50.0

30:42

4792

36.0

111/1005

24/11

33

10

19

4

Opponent

270

89

155

26

340

2/15

43.8

29:18

4783

32.1 96/709

24/11

38

14

20

4

Team Statistics

Total First Downs

3rd Down: Made/Att

4th Down: Made/Att

3rd Down Pct.

4th Down Pct.

Possession Avg.

Total Net Yards

Ava Dar Cama

Net Punting Avg.

Penalties/Yards

Touchdowns

Rushing

Passing

Fumbles/Ball Lost

Rushing

Passing

Penalty

	TD	Ru	Pa	Rt	PAT	FG	2Pt	Pts
Reed	0	0	0	0	31/32	23/32	0	100
Ward	10	0	10	0	0/0	0/0	0	60
Bettis	7	7	0	0	0/0	0/0	1	44
Burress	4	0	4	0	0/0	0/0	0	24
Randle El	3	0	1	2	0/0	0/0	0	18
Zereoue	2	S	0	0	0/0	0/0	0	12
Bruener	1	0	1	0	0/0	0/0	0	6
Doering	1	0	1	0	0/0	0/0	0	6
Норе	1	0	1	0	0/0	0/0	0	6
Kreider	1	1	0	0	0/0	0/0	0	6
Riemersma	1	0	1	0	0/0	0/0	0	6
Scott	1	0	0	1	0/0	0/0	0	6
Townsend	1	0	0	1	0/0	0/0	0	6
Team	33	10	19	4	31/32	23/32	1	300
Opponents	38	14	20	4	32/35	21/24	1	327
Sacks: vont	Delh	offer	8.0	, Gil	don6.0	Bell 5	.0. Po	orter
5.0, Bailey	2.0,	Pola	malu	2.0	, Smith	2.0, Ale	exan	der
1.0, Haggar	s 1.	0, Ha	mpt	on	1.0, Log	gan 1.0		
Townsend 1	.0,1	feam	35.	0,0	ppone	nts 42.	0	
			-					4.0

Rushing				_	-
	No.	Yds	Avg	Long	TD
Bettis	246	811	3.3	21	7
Zereoue	132	433	3.3	22	2
Randle El	15	75	5.0	35	0
Haynes	20	63	3.2	15	0
Ward	11	61	5.5	25	0
Kreider	7	29	4.1	9	1
Maddox	13	12	0.9	6	0
Batch	1	11	11.0	11	0
Burress	1	-7	-7.0	-7	0
Team	446	1488	3,3	32	10
Opponents	449	1741	3.9	78t	14

eam.	446	1488	3.3	32	10
Opponents	449	1741	3.9	78t	14
Receiving	ng				
	No.	Yds	Avg	Long	TD
Ward	95	1163	12.2	50	10
Burress	60	860	14,3	47	4
Lereoue	40	310	7.8	29	D
Randle El	37	364	9.8	321	1
Doering	18	240	13.3	53	1
Bettis	13	86	6,6	16	0
luman	12	113	9,4	23	0
Riemersma	10	138	13.8	24	1
Creider	9	107	11.9	26	0
Haynes	7	57	8.1	13	0
Mays	2	17	8,5	9	0
Bruener	2	12	6.0	11	1
Норе	1	81	81.0	811	1
leam .	306	3548	11.6	811	19
Opponents	294	3245	11.0	51t	20

		No.	Yd	S	Av	g
Alexander		4	6	3	15.	8
Scott		3	5	0	16.	7
Townsend		3	2	4	8.	0
Bell		1	6	1	61.	0
Farrior		1		9	9.	0
Washington		1		7	7.	0
Gildon		1		1	1.	0
Team		14	21	5	15.	4
Opponents		17	38	6	22.	7
Punting	,					
	lo.	Yds	Avg	Ť,	Net	TE
Miller	84	3518	41.9	3	6.0	- 8

Punt Returns						
	Ret	FC	Yds	Avg	Long	TD
Randle El	45	12	542	12.0	B4t	2
Doering	0	0	9	0	9	0
Team	45	12	551	12.2	841	2
Opponents	47	12	296	6.3	45	0

84 3518 41.9 36.0

Opponents 91 3694 40.6 32.1 11 23 61 0

	No.	Yds	Avg	Long	TD
Taylor	37	831	22.5	53	0
Randle El	24	466	19.4	34	0
Mays	4	79	19.8	27	0
Kreider	3	29	9.7	15	0
Team	68	1405	20,7	53	0
Opponents	66	1359	20.6	100t	1

	1-19	20-29	30-39	40-49	504
Reed	0/0	9/12	6/7	7/12	1/1
Team	0/0	9/12	6/7	7/12	1/1
Opponents	1/1	7/7	5/5	8/9	0/2
Reed: (296,: 30CR)(306,:	37G)[2	4G,26G)	()(496,33	36,216)(2	3WL
(45WR)[45V					G,485
H,40G][43W	L,20W	L][476,	406][426	5)	

Opponents: [][][446][][196,226][476][47WL,20 6,226][366,466,346][206][326,226,446][276,316] [446][][286,416][316][466,525H,515H,476]

Avg. rer dame	200,0	6,00,0
Total Plays	1020	968
Avg. Per Play	4.7	4.9
Net Yards Rushing	1488	1741
Avg. Per Game	93.0	108.9
Total Rushes	446	449
Net Yards Passing	3304	3042
Avg. Per Game	206.5	190,1
Sacked/Yards Lost	42/244	35/203
Gross Yards	3548	3245
Att/Completions	532/306	484/294
Completion Pct.	57.5	60.7
Had Intercepted	17	14
Punts/Average	85/41.4	91/40 6

Score By Periods

	UI	UZ	Ų3	Ų4	UI	Pts	
Team	50	94	93	63	0	300	
Opponents	61	98	71	94	3	327	

Passing									
	Att	Cmp	Yds	Cmp%	TD	Int	Long	Sack/Lost	Rating
Maddox	519	298	3414	57.4	18	17	53	41/242	75.3
Miller	1	1	81	100.0	1	0	81t	0/0	158.3
Batch	8	4	47	50.0	0	0	55	1/2	68.2
Randle El	4	_3	.6	75.0	0	0	9	0/0	77.1
Team	532	306	3548	57.5	19	17	81t	42/244	76,4
Opponents	484	294	3245	60.7	20	14	61t	35/203	82.4

STEELERS

PITTSBURGH Steelers

2002 Final Regular-Season Statistics (Won 10, Lost 5, Tied 1)

Date	W-L	Score	Opponent	Attendance
9/9	L	30-14	at New England	68,438
9/15	L	30-17	Dakland	62,260
9/29	W	16-13/0T	Cleveland	62,864
10/6	L	32-29	at New Orleans	67,734
10/13	W	34-7	at Cincinnati	63,900
10/21	W	28-10	Indianapolis	62,800
10/27	W	31-18	at Baltimore	69,638
11/3	W	23-20	at Cleveland	73,718
11/10	T	34-34/0T	Atlanta	62,779
11/17	L	31-23	at Tennessee	68,804
11/24	W	29-21	Cincinnati	60,473
12/1	W	25-23	at Jacksonville	55,260
12/8	Ł	24-6	Houston	58,551
12/15	W	30-14	Carolina	58,586
12/23	W	17-7	at Tampa Bay	65,684
12/29	W	34-31	Baltimore	61,961

	TD	Ru	Pa	Rt	PAT	FG	2Pt	Pts
Ward	12	0	12	0	0/0	0/0	0	78
Peterson	0	0	0	0	25/26	12/21	0	61
Reed	0	0	0	0	10/11	17/19	0	61
Bettis	9	9	0	0	0/0	0/0	0	54
Burress	7	0	?	0	0/0	0/0	0	44
Zereoue	4	4	0	0	0/0	0/0	0	24
Randle El	3	0	2	1	0/0	0/0	0	18
Mathis	2	0	2	0	0/0	0/0	0	12
Stewart	5	2	0	0	0/0	0/0	0	12
Kreider	1	0	1	0	0/0	0/0	0	В
Tuman	1	0	1	0	0/0	0/0	0	6
Scott	1	0	0	1	0/0	0/0	0	6
Bruener	1	0	1	0	0/0	0/0	.0	6
Team	43	15	26	2	35/37	29/40	0	390
Opponents	s 41	16	19	6	37/38	20/26	0	345
Sacks: Por	ter 9.	O, Gi	ldon	9.0	Hagga	ns 6.5	Smi	th
5.5, Bailey	5.5,	Bell	4.0,	Flow	vers 4.0	, von D	elho	ffen
3.0, Hamp	ton 2	0. Al	exa	nder	1.0, Le	gan 0.	5,	
Team 50.0	, Opp	one	nts 3	4.0				
2-Pt. Conv	ersio	ns:\	Ward	-3.1	Burress	. Kreid	er,	
Team 5-6.	Орро	nent	\$ 1-3	3				

eam 5-6, 0p	eam 5-6, Opponents 1-3								
Rushing									
	No.	Yds	Avg	Long	TD				
ereoue	193	762	3,9	42	4				
Bettis	187	666	3.6	41t	9				
tewart	43	191	4.4	281	2				

12 142 19 134 7.1 Randle El 115 10 51 5.1 20 Maddox 19 43 2.3 21 D 6 16 2.7 2120 512 4.1 42 15 359 1375 3.8 59t Opponents

Receiving										
	No.	Yds	Avg	Long	TD					
Ward	112	1329	11.9	72t	12					
Burress	78	1325	17.0	62t	7					
Randle El	47	489	10.4	36	2					
Zereque	42	341	8.1	54	0					
Mathis	23	218	9,5	22	2					
Kreider	18	122	5,8	15	1					
Bruener	13	66	5.1	10	1					
Bettis	7	57	8.1	15	0					
Tuman	-4	63	15,8	27	1					
Haynes	3	10	3,3	7	D					
Fuamatu-Ma'a	fala 2	12	6.0	6	0					
Cushing	1	4	4.0	4	.0					
Team	350	4036	11.5	72t	26					
Opponents	336	3773	11.2	64	19					

Interceptions									
	No.	Yds	Avg	Long	TD				
Parter	4	153	38.3	84	0				
Alexander	4	37	9.3	25	0				
Washington	3	51	17.0	28	0				
Townsend	3	3	1.0	2	0				
Flowers	2	31	15.5	25	0				
Scott	2	30	15.0	30t	1				
Logan	1	46	46.0	46	0				
Team	19	351	18.5	84	1				
Opponents	22	421	19.1	70t	2				

Puntin	g	1					9	Ī
	No.	Yds	Avg	Net	TB	In	Lg	E
Miller	55	2267	41.2	33.1	5	14	62	3
Rouen	.7	316	45.1	38.7	1	1	55	
leam .	63	2583	41.0	33.2	6	15	62	1
Opponents	77	3102	40.3	35.0	6	17	63	1

Punt Returns									
Ret	FC	Yds	Avg	Long	TD				
42	13	347	8.3	60	0				
1	.0	13	13.0	13	0				
1	0	5	5.0	5	0				
44	13	365	8.3	60	0				
34	8	252	7.4	33	0				
	Ret 42 1 1 44	Ret FC 42 13 1 0 1 0 44 13	Ret FC Yds 42 13 347 1 0 13 1 0 5 44 13 365	Ret FC Yds Avg 42 13 347 8.3 1 0 13 13.0 1 0 5 5.0 44 13 365 8.3	Ret FC Yds Avg Long 42 13 347 8.3 60 1 0 13 13.0 13 1 0 5 5.0 S 44 13 365 8.3 60				

Kickoff Returns									
	No.	Yds	Avg	Long	TD				
Randle El	35	733	22.9	99t	1				
Mays	32	671	21.0	35	0				
Poteat	5	103	20.6	25	0				
Kreider	1	18	18.0	18	0				
Bailey	1	12	12.0	12	0				
Alfred.	1	7	7.0	7.	0				
Team	72	1544	21.4	99t	1				
Opponents	78	1671	21.4	96t	1				

Fleid G	oals				
	1-19	20-29	30-39	40-49	50+
T. Peterson	1/1	2/3	5/10	3/7	0/0
J Reed	0/0	5/5	5/5	6/7	1/2
Team	1/1	7/8	11/15	9/14	1/2
Opponents	0/0	7/7	2/3	11/15	0/1
Peterson:(3 32WL,30G)(40RU,34G,4	485H) 88)(3	(34G)(43 LWR,37W	G,41WR,	285,426) [](][]	[346.
Reed:[][][][10100	111111133	G.515H.	436,456	[25G.

Read:[][][][][][][][][][][36,515H,436,456][256, 296,306,466,336,506][406,316,435H][366,416, 236][266][236,486]

Opponents: (456,286,276) [416,456,46WL,276] [286,286,455H] [406,486,316,486] [465H] [485H, 416] [286] [] [366,406,568] [39WR,436] [] [] [436]

	Pittsburgh	Opponen
Total First Downs	343	279
Rushing	119	77
Passing	200	178
Penalty	24	24
3rd Down: Made/Att	94/223	98/225
3rd Down Pct.	42.2	43.6
4th Down: Made/Att	14/23	7/13
4th Down Pct.	60.9	53.8
Possession Avg.	32:47	27:13
Total Net Yards	5952	4835
Avg. Per Game	372.0	302,2
Total Plays	1097	982
Avg. Per Play	5.4	4.9
Net Yards Rushing	2120	1375
Avg. Per Game	132.5	85.9
Total Rushes	512	359
Net Yards Passing	3832	3460
Avg. Per Game	239.5	216.3
Sacked/Yards Lost	34/204	50/313
Gross Yards	4036	3773
Att./Completions	551/350	573/336
Completion Pct.	63.5	58.6
Had Intercepted	22	19
Punts/Average	63/41.0	77/40.3
Net Punting Avg.	33.2	35.0
Penalties/Yards	90/712	106/927
Fumbles/Ball Lost	26/14	22/17
Touchdowns	43	41
Rushing	15	16
Passing	26	19
Returns	2	6

Score By Periods

01 02 03 04 0T Pts
Feam 113 124 61 89 3 390
Dpponents 79 73 86 107 0 345

Passing									
7-11-4	Att	Cmp	Yds	Cmp%	TD	Int	Long	Sack/Lost	Rating
Maddox	377	234	2836	62.1	20	16	72t	26/148	85.2
Stewart	166	109	1155	65.7	6	6	64t	7/46	82.8
Randle El	8	7	45	87.5	0	0	25	1/10	90.1
Team	551	350	4036	63.5	26	22	72t	34/204	84.6
Opponents	573	336	3773	58.6	19	19	64	50/313	75.6

2001 Final Regular-Season Statistics (Won 13, Lost 3)

PAT

6 0 6 0 0/0 0/0 0 36

0 0 34/37 30/44 0 124

FG 2Pt Pts

Scoring

Burress

Date	W-L	Score	Opponent	Attendance
9/9	L	21-3	at Jacksonville	63,785
9/30	W	20-3	at Buffalo	72,874
10/7	W	16-7	Cincinnati	62,335
10/14	W	20-17	at Kansas City	78,413
10/21	W	17-10	at Tampa Bay	65,588
10/29	W	34-7	Tennessee	63,763
11/4	L	13-10	Baltimore	62,906
11/11	W	15-12/07	at Cleveland	73,218
11/18	W	20-7	Jacksonville	62,644
11/25	W	34-24	at Tennessee	68,801
12/2	W	21-16	Minnesota	62,661
12/9	W	18-7	New York Jets	62,884
12/16	W	26-21	at Baltimore	69,506
12/23	W	47-14	Detroit	62,809
12/30	L.	26-23/0T	at Cincinnati	63,751
1/6	W	28-7	Cleveland	59,189

Pittsburgh

314

148

150

15

106/232

45.7

6/12

50.0

34:10

5887

367.9

1065

5.5

2774

173.4

580

3113

194.6

31/182

3295

454/274

12 63/41,4

85/737

28/9

38 17

16

5

254

160

24

68/199

34.2

4/17

23.5

25:50

4137

258.6

919

4.5

1195

74.7

339 2942

183.9

3309 525/295

87/42.3

71/585

27/12

5

19

2

Team Statistics

Total First Downs

3rd Down: Made/Att

4th Down: Made/Att

3rd Down Pct

4th Down Pct.

Total Net Yards

Avg. Per Game

Total Plays

Avg. Per Play

Avg Per Game

Avg. Per Game

Gross Yards

Net Yards Rushing

Net Yards Passing

Sacked/Yards Los

Att./Completions

Completion Pct. Had Intercepted

Punts/Average

Net Punting Avg. Penalties/Yards

Fumbles/Ball Lost

Touchdowns

Rushing Passing

Possession Avg.

Rushing

Passing

Penalty

Stewart	5	5	0	0	0/0	0/0	0	30
Bettis	4	4	0	0	0/0	0/0	0	24
Fuamatu-Ma'afal	4	3	1	0	0/0	0/0	0	24
Ward	4	0	4	0	0/0	0/0	0	24
Edwards	2	1	0	1	0/0	0/0	0	12
Scott	2	0	0	2	0/0	0/0	0	12
Shaw	2	0	5	0	0/0	0/0	0	12
Zereoue	2	1	1	0	0/0	0/0	0	12
Bowers	1	1	0	0	0/0	0/0	0	6
Cushing	1	0	. 1	0	0/0	0/0	0	6
Gildon	1	0	0	1	0/0	0/0	0	E
Kreider	1	1	0	0	0/0	0/0	0	E
Maddox	1	1	0	0	0/0	0/0	0	6
Tuman	1	0	1	0	0/0	0/0	0	6
Washington	1	0	0	1	0/0	0/0	0	6
Team	38	17	16	5	34/37	30/44	0	352
Opponents	26	5	19	22	23/24	9/20	2	212
Sacks: Gildo	n I	,0.5	Bell S	0.0, F	orter S	0.0, A. S	mith	
8.0, von Delf	noff	en 4	.O. Al	exar	ider 2.	O, Baile	y 2.	J,
Holmes 2.0,	Log	gan 2	.O. To	wns	end 2	O, Flow	ers	1.0,
Hampton 1.0	J, W	ashi	ngto	1.0),			
Team 55.0, (Эрр	oner	its 3	1.0				
2.Pt Conver	rein	ne. I	nam	n.i	Donor	onte t.	2	

TD Ru Pa Rt

0 0

	No.	Yds	Avg	Long	TD
Bettis	225	1,072	4.8	48	4
Stewart	96	537	5.6	48t	5
Fuamatu-Ma'afala	120	453	3.8	45	3
Zereoue	85	441	5.2	32	1
Bowers	18	84	4.7	21t	1
Ward	10	83	8.3	36	0
Kreider	7	29	4.1	12	1
Edwards	5	28	5.6	121	1
Witman	5	24	4.8	14	0
Maddox	6	9	1.5	8	1
Martin	1	8	8.0	8	0
Team	578	2768	4.8	48t	17
Opponents	339	1195	3.5	36	5

allamana			400	1	
Receiving	g				
	No.	Yds	Avg	Long	TD
Ward	94	1003	10.7	34	4
Burress	66	1008	15.3	43	6
5haw	24	409	17.0	9Dt	2
Edwards	19	283	14.9	57	0
Fuamatu-Ma'afala	16	127	7.9	54	1
Zereque	13	154	11.8	62	1
Bruener	12	98	8.2	21	0
Bettis	8	48	5.0	16	0
Tuman	7	96	13.7	32t	1
Witman	Б	32	5.3	12	0
Cushing	5	24	4.8	9	1
Kreider	2	5	2.5	5	0
Blackwell	1	8	8.0	В	0
Bowers	1	0	0.0	0	0
Team	274	3295	12.0	90t	16
Opponents	295	3309	11.2	80t	19

	No.	Yds	Avg	Long	TD
Scott	5	204	40.8	53	5
Alexander	4	39	9.8	22	0
Townsend	2	7	3.5	7	0
Logan	2	2	1.0	5	0
Washington	1	15	15.0	15	0
Clancy	1	3	3.0	3	0
Gildon	1	0	0.0	0	0
Team	16	270	16.9	62	2
Opponents	12	101	8.4	39	0

	No.	Yds	Avg	Net	TB	In	Lg	B
Miller	59	2505	42.5	34.9	5	23	54	1
K. Brown	3	106	35.3	27.3	0	0	46	0
Team	63	2611	41.4	34.6	5	23	64	1
Opponents	87	3677	42.3	36.3	5	28	57	0

	Ret	FC	Yds	Avg	Long	TD
Poteat	36	14	292	8.1	39	0
Edwards	10	0	83	8.3	28	U
Shaw	4	1	45	11.3	23	0
Team	50	15	420	8.4	39	0
Opponents	28	14	334	11.9	62	0

	No.	Yds	Avg	Long	TD
Edwards	20	462	23.1	81	0
Poteat	16	250	15.6	30	0
Jackson	6	125	8.05	25	0
Blackwell	2	36	18.0	20	0
Logan	1	9	9.0	9	0
Shaw	1	2	2.0	5	Ü
Team	46	884	19.2	81	0
Opponents	73	1561	21.4	95t	1

	1-19	20-29	30-39	40-49	504
K. Brown	0/0	7/7	15/20	6/15	2/2
Team	0/0	7/7	15/20	6/15	2/2
Opponents	0/0	3/5	4/6	2/7	0/2
(31G,27G,3; 37G)(40N)((22G,33G,3;	26G,33 2N)[48	6,40N,4 N.37G,3	4N,38G, 8N,31G)	206)	

	01	02	03	04	OT	Pts
Team	60	108	102	79	3	352
Opponents	33	81	13	82	3	212

Passing	sing								
	Att	Cmp	Yds	Cmp%	TD	Int	Long	Sack/Lost	Rating
Stewart	442	266	3109	60.2	14	11	90t	29/175	81.7
Maddox	9	7	154	77.8	1	1	57	1/4	116.2
Bettis	2	1	32	50.0	1	0	32t	0/0	135.4
Ward	1	0	0	0.0	0	0	0	1/3	39.6
Team	454	274	3295	60.4	16	12	90t	31/182	83.4
Opponents	525	295	3309	56.2	19	16	BOt	55/367	74.5

Total First Downs

3rd Down: Made/Att

3rd Down Pct. 4th Down: Made/Att

4th Down Pct.

Possession Avg.

Total Net Yards

Avg. Per Game

Net Yards Rushing

Net Yards Passing

Sacked/Yards Lost

Att/Completions

Completion Pct.

Had Intercepted

Punts/Average

Net Punting Avg.

Penalties/Yards

Rushing

Passing

Fumbles/Ball Lost

Avg. Per Game

Total Rushes

Avg. Per Game

Gross Yards

Total Plays Avg. Per Play

Rushing

Passing

Penaltu

2000 Final Regular-Season Statistics (Won 9, Lost 7)

Date	W-L	Score	Opponent	Attendance
9/3	L	16-0	Baltimore	55,049
9/17	L	23-20	at Eleveland	73,018
9/24	L	23-20	Tennessee	51,769
10/1	W	24-13	at Jacksonville	64,351
10/8	W	20-3	at N.Y. Jets	78,441
10/15	W	15-0	Cincinnati	54,328
10/22	W	55-0	Cleveland	57,659
10/29	W	9-6	at Baltimore	69,405
11/5	1	9.7	at Tennessee	68,498
11/12	L	26-23/01	Philadelphia	56,702
11/19	L	34-24	Jacksonville	50,925
11/26	W	48-28	at Cincinnati	63,925
12/3	W	21-20	Dakland	55,811
12/10	L	30-10	at N.Y. Giants	78,164
12/15	W	24-3	Washington	58,183
12/24	W	34-21	at San Diego	50,809

Pittsburgh

283

128

31

86/229

5/10

50.0

31:27

4766

297.9

4.7

2248

527

251B

157.4

43/220

2738

439/217

49.4

10

91/43.3

91/37.5

81/667

24/11

19

12

Opponent

252

82

153

17

78/222

8/17

47.1

4713

2946

4.8

1693

105.8

425

3020

188.8

39/229

3249

521/280

53.7

17

84/43.3

105/876

25/18

24

9

13

2

	TD	Ru	Pa	Rt	PAT	FG	2Pt	Pts
Brown	0	0	0	0	32/33	25/30	D	107
Bettis	8	8	0	0	0/0	0/0	D	48
Stewart	7	7	0	0	0/0	0/0	D	42
Shaw	4	0	4	0	0/0	0/0	0	24
Ward	4	0	4	0	0/0	0/0	0	24
Huntley	3	3	0	0	0/0	0/0	0	20
Bruener	3	0	3	0	0/0	0/0	0	18
Porter	1	0	0	1	0/0	0/0	1	8
Blackwell	1	0	0	1	0/0	0/0	0	6
Fuamatu-Ma'af	ala 1	1	0	0	0/0	0/0	0	6
Gildon	1	0	0	1	0/0	0/0	0	6
Hawkins	1	0	1	0	0/0	0/0	0	6
Poteat	1	0	0	1	0/0	0/0	0	6
Team	35	19	12	4	32/33	25/30	1	321
Opponents	24	9	13	2	24/24	29/34	0	255
Sacks: Gild	on 1	3.5,	Porte	or 1	0.5, A. S	mith 4	.0.	
Townsend :	3.5,	lexa	nde	1.5	, Battle	es 1.0,	Flow	ers
1.0. Holme	51.0	vor	Del	hoff	en 1.0,	Vrabel	1.0,	
Team 39.0	Орр	oner	nts 4	3.0				
2-Pt. Conv					-			No.

	No.	Yds	Avg	Long	TO
Bettis	355	1341	3.8	30	8
Stewart	78	436	5.6	45t	7
Huntley	46	215	4.7	30t	3
Fuamatu-Ma'ar	fala 21	149	7.1	23	1
Ward	4	53	13.3	23	0
Kreider	2	24	12.0	55	ō
Zereque	6	14	2,3	11	0
Graham	8	7	0.9	7	0
Witman	3	5	1.7	2	0
Edwards	3	4	1,3	15	0
Miller	1	0	0.0	0	0
Team	527	2248	4.3	45t	19
Opponents	425	1693	4.0	45	9

Receiving					
receiving	No.	Yds	Avg	Long	TD
Ward	48	672	14.0	77t	4
Shaw	40	672	16.8	45t	4
Burress	22	273	12,4	39	0
Hawkins	19	238	12.5	33	1
Edwards	18	215	11.9	27	0
Bruener	17	192	11.3	30t	3
Bettis	13	97	7.5	25	0
Fuamatu-Ma'afal	9 11	107	9.7	25	0
Huntley	10	91	9.1	19	0
Kreider	5	42	8.4	14	0
Witman	5	33	6.6	11	0
Cushing	4	17	4.3	5	0
Geason	3	66	22.0	36	0
Blackwell	2	23	11.5	14	0
Team	217	2738	12.6	77t	12
Opponents	280	3249	11.6	79	13

	No.	Yds	Avg	Long	TD
Washington	5	59	11.8	31	.0
Scott	5	49	9.8	33	0
Alexander	3	31	10.3	15	0
Codie	1	14	14.0	14	0
Kirkland	1	1	1.0	1	0
Flowers	1	0	0.0	0	.0
Porter	1	0	0.0	0	0
Team	17	154	9.1	33	0
Opponents	10	150	15.0	63t	2

Punting								
	No.	Yds	Avg	Net	TB	In	Lg	E
Miller	90	3944	43.8	37.5	8	34	67	1
Team	91	3944	43.3	37.5	8	34	67	1
Opponents	84	3641	43.3	35.5	8	29	65	(

Punt Re	eturr	15				
	Ret	FC	Yds	Avg	Long	TD
Poteat	36	7	467	13.0	54	1
Hawkins	4	11	15	3.8	9	0
Shaw	2	1	17	8.5	10	0
Edwards	0	1	0	-	-	0
Team	42	20	499	11.9	54	1
Opponents	44	14	371	8.4	27	0

	No.	Yds	Avg	Long	TD
Poteat	24	465	19.4	31	0
Edwards	15	298	19.9	37	.0
Blackwell	10	281	28.1	981	1
Ward	7	186	26.6	57	.0
Kreider	1	0	0.0	0	0
Tuman	1	-1	-1.0	-1	0
Shaw	0	-8	-	-8	0
Team	58	1221	21.1	98t	1
Opponents	69	1496	21.7	62	0

	1-19	20-29	30-39	40-49	50+
K. Brown	1/1	8/8	9/10	6/9	1/2
Team	1/1	8/8	9/10	6/9	1/2
Opponents	2/2	9/11	6/7	11/13	1/1
Brown:[45N 29G][36G,2 [38G,52G,40 44N][28G][86)(44 06)(40	G,20G,3 G,42N][16,266,3	36)[246)()

Opponents: [236,266,336] [236,286,196] [246, 406,406][196,486][298,406][][42N][51G,496] [21G,24N,31G,29G)[26G,45G,38N,42G,42G)[36G, 336)()(406,426,44N)(386,406,21G)(32G)()

Score	By	Per	ods

QЗ 58 99 67 97 0 321 Opponents 50 59

Passing											
	Att	Cmp	Yds	Cmp%	TD	Int	Long	Sack/Lost	Rating		
Stewart	289	151	1860	52,2	11	8	451	30/150	73.6		
Graham	148	66	878	44.6	1	1	771	13/70	63.4		
Bettis	2	0	0	0.0	0	1	0	0/0	0.0		
Team	439	217	2738	49.4	12	10	77t	43/220	68.9		
Opponents	521	280	3249	53.7	13	17	79	39/229	67.6		

MEDIA INFORMATION

1999 Final Regular-Season Statistics (Won 6, Lost 10)

Date	W-L	Scare	Opponent	Attendance
9/12	W	43-0	at Cleveland	73,138
9/19	W	23-20	at Baltimore	68,965
9/26	L	29-10	Seattle	57,881
10/3	L	17-3	Jacksonville.	57,308
10/10	L	24-21	at Buffalo	71,038
10/17	W	17-3	at Cincinnati	59,669
10/25	W	13-9	Atlanta	58,141
11/7	W	27-6	at San Francisco	68,657
11/14	L	16-15	Cleveland	58,213
11/21	L	16-10	at Tennessee	66,619
11/28	L	27-20	Cincinnati	50,907
12/2	L	20-6	at Jacksonville	68,80
12/12	L	31-24	Baltimore	45,719
12/18	L	35-19	at Kansas City	78,697
12/26	W	30-20	Carolina	39,428
1/2	L	47-36	Tennessee	48,025

Scorin	ng							
	TD	Ru	Pa	Rt	PAT	FG	2Pt	Pts
Brown	0	0	0	0	30/31	25/29	0	105
Huntley	8	5	3	0	0/0	0/0	0	48
Ward	7	0	7	0	0/0	0/0	0	44
Bettis	7	7	0	0	0/0	0/0	0	44
Edwards	5	0	5	0	0/0	0/0	0	30
Shaw	3	0	3	0	0/0	0/0	0	18
Stewart	3	2	1	0	0/0	0/0	0	18
Davis	1	0	0	1	0/0	0/0	0	6
Porter	1	0	0	1	0/0	0/0	0	6
Team	35	14	19	2	30/31	25/29	0	317
Opponent	s 36	10	20	6	34/35	20/26	5	320
Sacks: Gile	don B	5, E	mme	ns	6.0, Flo	wers 5	.D. R	oye
4.5, Oldha	m 3.0	, Ste	ed 3	.0,1	Kirklan	d 2.0, P	orter	2.0,
Vrabel 2.0	L. Br	own	1.0,	Hen	ry 1.0,	Shield	\$ 1.0	
Team 39.0	, Opp	one	nts 3	7.0				
2-Pt. Conv	ersio	ns: W	lard,	Tea	m 1-4,	Oppone	ents	0-1

Rushing

Rettis

Huntley

7ereoue

Tomrzak

Ward

Team

Gonzalez

Opponents

Edwards

Hawkins

Blackwell

Witman

Stewart

Lyons

Cushing

Johnson

Team

Cline

Shaw

Receiving

No. Yds

299 1091

> 93 567 258 4.6 21 2.7 8

18 4B

1 A

495 1991

451 1958 4.3 82t 10

No.

61 714

61 638 10.5 42

30

28 387 13.8

27 253 9.4 5.2

21

20 185 9.3 26 O

18 176 9.8

12 106 8.8 38 a

4 45

2 29

2 17 8.5 14 0

Avg Long

3.6 35

6.1

4.0

4.0

Avg Long

11.7

9.5 23

10.1

11.3

14.5 23

30 0

22 0

49 19

52 14

41 5

19 1.2 3.0

5. -1.0

-3 -1.5 .9 .4.5

Yds

285

113 12.6

301 3118 10.4

	No.	Yds	Avg	Long	TD
Shields	4.	75	18.8	25	0
Washington	4	1	0.3	1	0
Kirkland	1	23	23.0	23	0
Emmons	1	22	22.0	22	0
Scott	1	16	16.0	16	0
Oldham	1	9	9.0	9	.0
Roye	1	2	2.0	2	0
Davis	1	1	1.0	1	0
Team	14	149	10.6	25	0
Opponents	18	304	16.9	58t	3

Team	84	3795	45.	2 3	8.1	10	27	75	0
Opponents	92	3737	40.	6 3	4.3	10	32	78	0
Punt F	leti	urns							١
	R	et f	C	Yds	Av	g	Long		TD
Edwards	3	25	4	234	9.	4	48		0
Hawkins	-	11	6	49	4.	5	14		0
Shaw		4	3	53	13.	3	17		0
Blackwell		1	1	39	39.	0	39		0
Ward		1	0	2	2	0	2		0

n

Ö

TD

0

n

	Ret	FC	Yds	Avg	Long	TE
Edwards	25	4	234	9.4	48	0
Hawkins	11	6	49	4.5	14	0
Shaw	4	3	53	13.3	17	.0
Blackwell	1	1	39	39.0	39	C
Ward	1	0	2	2.0	2	0
Team	42	14	377	9.0	48	0
Opponents	39	13	392	10.1	94t	1

84 3795 45.2 38.1 10 27 75 0

	No.	Yds	Avg	Long	TD
Huntley	15	336	22.4	41	0
Blackwell	14	282	20.1	37	0
Edwards	13	234	18.0	44	0
Zereoue	7	169	24.1	35	0
Lyons	3	42	14.0	17	.0
Cline LG	2	8	4.0	8	0
Cline TM	2	8	4.0	8	0
Fuamatu-Ma'afa	la 1	9	9.0	9	0
Vrabel	1	6	6.0	6	0
Ward	1	24	24.0	24	0
Team	57	1,110	19.5	44	0
Opponents	67	1,209	18.0	75	0

Team		57	1,1	10	19.5	44	0
Opponents		67	1.2	9	18.0	75	0
Field G	oals						
	1-19	20	-29	30	-39	40-49	50+
K. Brown	2/2		5/5	9	/10	8/11	1/1
Team	2/2		5/5	9	/10	8/11	1/1
Opponents	2/2		8/9		4/6	5/8	1/1
K. Brown: (1	96,28	G,19	G][3	26,	28G,3	6G)(336	;)
(48G)[][430							
475)[44N,2	46][35	56,3	36)[400	386)	[316,46	N)
[426,498,47	PG)(46	G)[

Opponents: ()[456,286)[456,516,416,266,30N, 38G)(27G.41G)(29G.36N)(37G.41N)(47N)(19G,

20G,49N)[39G][][29G]

	Pittsburgh	Opponent
Total First Downs	295	260
Rushing	111	92
Passing	159	142
Penalty	25	26
3rd Down: Made/Att	90/234	64/203
3rd Down Pct.	38.5	31.5
4th Down: Made/Att	7/24	8/16
4th Down Pct.	29.2	50.0
Possession Avg.	31:28	28:32
Total Net Yards	4874	4884
Avg. Per Game	304.6	305.3
Total Plays	1067	953
Avg. Per Play	4.6	5.1
Net Yards Rushing	1991	1958
Avg. Per Game	124.4	122.4
Total Rushes	495	451
Net Yards Passing	2883	2926
Avg. Per Game	180.2	182.9
Sacked/Yards Lost	37/235	39/241
Gross Yards	3118	3167
Att./Completions	535/301	463/245
Completion Pct.	56.3	52.9
Had Intercepted	18	14
Punts/Average	84/45.2	92/40.6
Net Punting Avg.	91/37.5	84/35.5
Penalties/Yards	119/945	101/813
Fumbles/Ball Lost	19/7	29/14
Touchdowns	35	36
Rushing	14	10
Passing	19	50
Returns	2	6

neturns			£.		6		Opp	onents	2	45	316
Score By	Perio	ds		Ŧ			-				-
	01	02	03	04	DT	Pts					
Team	102	72	60	83	0	317					
Opponents	100	102	59	59	0	320					
Passing				30							
	Att		mp	-	Yds	Cm	p%	TD	Int	L	ong
Stewart	275		160	1	464	58	3.2	6	10		42

	Att	Cmp	Yds	Cmp%	TD	Int	Long	Sack/Lost	Rating
Stewart	275	160	1464	58.2	Б	10	42	22/131	64.9
Tomczak	258	139	1625	53.9	12	8	49	15/104	75.8
Bettis	1	1	21	100.0	1	0	21t	0/0	158.3
Gonzalez	1	1	8	100.0	0	0	8	0/0	100.0
Team	535	301	3118	56.3	19	18	49	37/235	71.1
Opponents	463	245	3167	52.9	20	14	88t	40/247	76.5

1998 Final Regular-Season Statistics (Won 7, Lost 9)

Date	W-L	Score	Opponent	Attendance
9/6	W	20-13	at Baltimore	68,847
9/13	W	17-12	Chicago	59,084
9/20	L	21-0	at Miami	73,948
9/27	W	13-10	Seattle	58,413
10/11	L	25-20	at Cincinnati	59,979
10/18	W	16-6	Baltimore	58,620
10/26	W	20-13	at Kansas City	79,431
11/1	L	41-31	Tennessee	58,222
11/9	W	55-50	Green Bay	60,507
11/15	L	23-14	at Tennessee	41,104
11/22	W	30-15	Jacksonville	59,124
11/26	L	19-16/0T	at Detroit	78,139
12/6	C	23.9	New England	58,632
12/13	L	16-3	at Tampa Bay	65,339
12/20	1	25-24	Cincinnati	52,017
12/28	L.	21-3	at Jacksonville	74,143

	Pittsburgh	Opponent
Total First Downs	268	266
Rushing	106	88
Passing	135	155
Penalty	27	23
3rd Down: Made/Att	87/224	89/236
3rd Down Pct	38.8	37.7
4th Down: Made/Att	3/15	8/18
4th Down Pct.	20.0	44.4
Possession Avg.	30:20	29:40
Total Net Yards	4586	4963
Avg. Per Game	286.6	310.2
Total Plays	1014	1002
Avg. Per Play	4.5	5.0
Net Yards Rushing	2034	1642
Avg. Per Game	1.751	102.6
Total Rushes	490	479
Net Yards Passing	2552	3321
Avg. Per Game	159.5	207,6
Sacked/Yards Lost	35/229	41/238
Gross Yards	2781	3559
Att/Completions	489/274	482/268
Completion Pct.	56.0	55.6
Had Intercepted	20	16
Punts/Average	82/43.5	76/45.8
Net Punting Avg.	82/36.8	76/38.9
Penalties/Yards	79/691	106/854

Score By Periods

Fumbles/Ball Lost

Touchdowns

Rushing

Passing

01 02 03 04 0T Pts
Team 40 86 70 67 0 263
Opponents 24 112 63 101 3 303

18/12

30

12

26

5

	TO	Ru	Pa	Rt	PAT	FG	2Pt	Pts
N. Johnson	0	0	0	D	21/21	26/31	0	99
C. Johnson	7	0	7	0	0/0	0/0	0	46
Bettis	3	3	.0	0	0/0	0/0	0	18
Fuamatu-Ma'afal	13	2	1	0	0/0	0/0	0.	18
Bruener	2	0	5	0	0/0	0/0	0	12
Stewart	2	2	0	0	0/0	0/0	0	12
Washington	2	0	0	2	0/0	0/0	0	12
Blackwell	1	0	1	0	0/0	0/0	0	8
Coleman	1	0	1	0	0/0	0/0	0	6
Hawkins	1	0	1	0	0/0	0/0	0	6
Huntley	1	1	0	0	0/0	0/0	0	6
Lake	1	0	0	1	0/0	0/0	0	6
McAfee	1	0	0	1	0/0	0/0	0	6
Oldham	1	0	0	1	.0/0	0/0	0	6
George	0	0	0	0	2/2	0/1	0	. 2
Team	26	8	13	5	23/23	26/32	0	263
Opponents	30	8	17	5	23/24	32/41	0	303

Sacks: Gildon 11.0, Henry 4.0, Emmons 3.5, Harrison 3.5, Roye 3.5, D. Jones 3.0, Kirkland 2.5, Vrabel 2.5, Gibson 2.0, Holmes 1.5, Flowers 1.0, Lake 1.0, Steed 1.0, Oldham 0.5, Perry 0.5, Team 41.0, Opponents 35.0

2-Pt. Conversions: C. Johnson Z. Blackwell, Team 3-3, Opponents 2-6

No.	Yds	Avg	Long	TD
316	1185	3.8	42	3
81	406	5.0	56	2
55	242	4.4	4B	1
18	111	6.2	14	0
10	41	4.1	14	0
ala 7	30	4.3	10t	5
1	13	13.0	13	0
1	4	4.0	4	0
1	2	2.0	5	0
490	2034	4.2	56	8
479	1642	3.4	37t	8
	316 81 55 18 10 ala 7 1 1 1	316 1185 81 406 55 242 18 111 10 41 ala 7 30 1 13 1 4 1 2	316 1185 3.8 81 406 5.0 55 242 4,4 18 111 6.2 10 41 4.1 ala 7 30 4.3 1 13 13.0 1 4 4.0 1 2 2.0 490 2034 4.2	316 1185 3.8 42 81 406 5.0 56 55 242 4.4 48 18 111 62 14 10 41 41 14 ala 7 30 4.3 10t 1 13 13.0 13 1 4 4.0 4 1 2 2.0 2 490 2034 4.2 56

Receivi	ng				
	No.	Yds	Avg	Long	TD
Hawkins	66	751	11.4	53	1
C. Johnson	65	815	12.5	55t	7
Blackwell	32	297	9,3	24t	1
Bruener	19	157	8.3	20	2
Bettis	15	90	5.6	26	0
Ward	15	246	16.4	45	0
Witman	13	74	5.7	15	0
Dunn	9	87	9.7	24	D
Fuamatu-Ma'a	afala 9	84	9.3	26t	1
Lester	9	46	5.1	9	0
McAfee	9	27	3,0	11	0
Coleman	4	49	12,3	131	1
Lyons	3	19	6,3	11	0
Huntley	3	18	6.0	7	0
Stewart	1	17	17.0	17	D
Bishop	1	4	4.0	4	0
Team	274	2781	10.1	SSt	13

3559 13.3 86t

	No.	Yds	Avg	Long	TO
Washington	5	178	35.6	78t	5
Lake	4	33	8.3	27	1
Perry	5	59	34.5	40	0
Holmes	1	36	36.0	36	0
Oldham	1	14	14.0	14	0
Emmons	1	2	2.0	2	0
Flowers	1	2	2.0	2	0
Kirkland	1	1	1.0	1	0
Team	16	335	20.9	78t	3
Opponents	20	169	8.5	33	2

Punting

Punt Re	eturr	15				
	Ret	FC	Yds	Avg	Long	TD
Hawkins	15	8	175	11.7	47	0
Coleman	10	3	53	5.3	12	0
Arnold	4	1	19	4.8	8	0
Blackwell	4	4	22	5.5	13	0
Team	33	16	269	8.2	47	0
Deponents	20	10	210	10.2	AC	n

Kickoff I	Retur	ns			
	No.	Yds	Avg	Long	TD
Dunn	21	525	25.0	44	0
Blackwell	20	385	19.1	43	0
Huntley	6	119	19.8	56	0
Arnold	3.	78	26.0	31	0
Lyons	2	-4	0.5-	6	0
Gibson	1	9	9.0	9	0
McAfee	1	10	10.0	25	D
Roye	1	0	0.0	0	D
Bruener	0	-7.	-	-7	0
Team	55	1112	20.2	44	0
Opponents	64	1212	18.9	53	0

1-19 20-29 30-39 40-49 0/0 10/10 5/5 11/14 0/2 George 0/0 0/1 0/0 10/10 5/6 11/14 0/2 Opponents 1/1 9/9 9/10 12/17 N. Johnson: [276,496)[496][478](336,42N,256] [40G,40G][41G,42G,40G][34G,22G][52N][45G, 21G][][38G,29G,41G][30G,38G,53N,25G][49G, 26G,43G][27G][22G][47N,24G]

Passing									
	Att	Cmp	Yds	Cmp%	TD	Int	Long	Sack/Lost	Rating
Stewart	458	252	2560	55.0	11	18	55t	33/211	62.9
Tomczak.	30	21	204	70.0	2	2	42	2/18	83.2
Ward	1	1	17	100.0	0	0	17	0/0	118.8
Team	489	274	2781	56.0	13	20	55t	35/229	64.3
Opponents	482	268	3559	55.6	17	16	86t	41/238	77.1

Opponents

1997 Final Regular-Season Statistics (Won 11, Lost 5)

Date	W-L	Score	Opponent	Attendance
8/31	L	37-7	Dallas	60,396
9/7	W	14-13	Washington	58,059
9/22	L	30-21	at Jacksonville	73,016
9/28	W	37-24	Tennessee	57,507
10/5	W	42-34	at Baltimore	64,421
10/12	W	24-22	Indianapolis	57,925
10/19	W	26-10	at Cincinnati	60,020
10/26	W	23-17/07	Jacksonville	57,011
11/3	L	13-10	at Kansas City	78,301
11/9	W	37-0	Baltimore	56,669
11/16	W	20-3	Cincinnati	55,226
11/23	L	53-50	at Philadelphia	67,166
11/30	W	26-20/0T	at Arizona	66,341
12/7	W	35-24	Denver	59,739
12/13	W	24-21/0T	at New England	60,013
12/21	L	16-6	at Tennessee	50,677

Pittsburgh

326

154

157

15

98/216

44.7

11/18

61.1

32:05

346.4

1058

57

2479

154.9

572

3063

191.4

20/152

3215

466/253

54.3

19

64/42.6

64/35.0

95/881

25/14

44

19

22

3

01 02

67 98 86 106 15 372

106

Opponent

285

82

26

102/228

44.7

7/13 53.8

27:55

294.1

1005

4.7

1318

82.4

403

3387

211.7 48/294

3681

554/295

53.2

66/42.5

66/37.9

90/708

31

5

24 2

Pts

03 04 07

Team Statistics

Total First Downs

3rd Down: Made/Att

4th Down: Made/Att

3rd Down Pct.

4th Down Pct.

Possession Avg.

Total Net Yards Avg. Per Game

Total Plays

Avg. Per Play

Avg. Per Game

Total Rushes

Avg. Per Game

Gross Yards

Net Yards Rushing

Net Yards Passing

Sacked/Yards Lost

Att./Completions

Completion Pct

Had Intercepted

Net Punting Avg.

Penalties/Yards

Touchdowns

Rushing

Passing

Returns

Team Opponents

Fumbles/Ball Lost

Rushing

Passing Penalty

	TD	Ru	Pa	Rt	PAT	FG	2Pt	Pts
N. Johnson	0	0	0	0	40/40	22/25	0	106
Stewart	11	11	0	0	0/0	0/0	0	66
Bettis	9	7	5	0	0/0	0/0	0	54
Thigpen	7	0	7	0	0/0	0/0	0	44
Bruener	6	0	6	0	0/0	0/0	0	36
Hawkins	3	0	3	0	0/0	0/0	0	18
Blackwell	2	0	1	1	0/0	0/0	0	12
C. Johnson	2	0	2	0	0/0	0/0	0	12
Jones	2	1	1	0	0/0	0/0	0	12
Gildon	1	0	0	1	0/0	0/0	0	6
Lake	1	0	0	1	0/0	0/0	0	6
Team	44	19	22	3	40/40	22/25	0	372
Opponents	31	5	24	2	28/28	29/35	1	307
Sacks: Lake	6.0	, Gile	ion 5	0.	Kirklan	d 5.0, H	lenn	1
4.5, Conley	4.0,	Harr	ison	4.0	, Holme	es 4.0,	Oldh	am
4.0, Lloyd 3	5. E	ell 1	5. V	rabi	el 1.5. F	uller 1	0.	

Gibso	n	1.	0,	Per	ry	1.	0,	R	oy	6	1,	ļ
Team	41	8.0	0,	Opp	100	10	nt	s	20	.0)	

2-Pt. Conversions: Thigpen, Team 1-2, Opponents 2-3

	No.	Yds	Avg	Long	TD
Bettis	375	1665	4.4	34	7
Stewart	88	476	5.4	74t	11
Jones	72	235	3.3	32	1
McAfee	13	41	3.2	9	0
Hawkins	5	17	3.4	11	0
Blackwell	2	14	7.0	11	0
Tomczak	7	13	1.9	17	.0
Witman	5	11	2.2	4	0
Lester	2	9	4.5	6	0
Thigpen	1	3	3.0	3	0
Marsh	1	2	2,0	2	.0
Miller	1	-7	-7.0	-7	0
Team	572	2479	4.3	741	19
Opponents	403	1318	3.3	47	5

Miller	1	-7	-7.0	-7	0
Team	572	2479	4.3	741	19
Opponents	403	1318	3.3	47	5
Receivin	ng				
	No.	Yds	Avg	Long	TD
Thigpen	79	1398	17.7	69t	7
Johnson	45	568	12.3	49	2
Hawkins	45	555	12.3	44t	3
Bruener	18	117	6.5	18t	6
Jones	16	96	6.0	25	1
Bettis	15	110	7.3	19t	2
Blackwell	12	168	14.0	46	1
Lester	10	51	5.1	14	0
Lyons	4	29	7.3	13	0
McAfee	2	44	22.0	30	0
Marsh	2	14	7.0	8	0
Adams	1	39	39.0	39	0
Sadowski	1	12	12.0	12	0
Botkin	1	11	11.0	11	0
Witman	1	3	3.0	3	0
Team	253	3215	12.7	69t	22
Opponents	295	3681	12.5	55	24

	No.	Yds	Avg	Long	TO
Woolford	4	91	22.8	34	0
Perry	4	77	19.3	42	0
Lake	3	16	5.3	11	0
Oldham	2	16	8.0	8	0
Kirkland	2	14	7.0	11	C
Scott	5	-4	-2.0	0	0
Henry	1	36	36.0	36	0
Bell	1	10	10.0	7	0
Conley	1	-3	3.0	3	0
Team	20	253	12.7	42	0
Opponents	19	270	14.2	43	0

runting									
	No.	Yds	Avg	Net	TB	In	Lg	В	
Miller	64	2729	42.5	35.0	11	17	72	0	
Team	54	2729	42.6	35.0	11	17	72	0	
Opponents	66	2804	42.5	37.9	4	17	59	0	

	Ret	FC	Yds	Avg	Long	TD
Blackwell	23	6	149	6.5	15	0
Coleman	5	2	5	1.0	5	0
Hawkins	4	2	58	17.0	30	0
Team	32	10	222	6.9	30	0
Opponents	23	6	271	11.8	38	0

	No.	Yds	Avg	Long	TE
Blackwell	32	791	24.7	97t	1
Coleman	24	487	20.3	58	
Adams	10	215	21.5	31	
Vrabel	1	0	0.0	0	
Witman	1	10	10.0	10	
Team	67	1493	22.3	971	1
Opponents	74	1556	21.0	97t	1

					_
Field G	oals				
	1-19	20-29	30-39	40-49	50
N. Johnson	1/1	6/6	8/8	6/8	1/2
Team	1/1	6/6	8/8	6/8	1/2
Opponents	1/1	13/14	11/12	3/6	1/2
N. Johnson: (436,326)(1 (466,406)(4 (236,366)	196)(2 106,39	7G)(52G G)(51N)	(36G,34	G)(346,2 G,31G)	5G)
Opponents: 45G,38N,27 35G,42N][3	G)[43]	N,37G,47	G,28G)[346)[376	,276

Passing									
	Att	Cmp	Yds	Cmp%	TD	Int	Long	Sack/Lost	Rating
Stewart	440	236	3020	53.6	21	17	69t	20/152	75.2
Tomczak	24	16	185	66.7	1	2	28t	0/0	68.9
Quinn	2	1	10	50.0	0	0	10	0/0	64.6
Team	466	253	3215	54.3	22	19	69t	20/152	74.8
Opponents	554	295	3681	53.2	24	50	55	48/294	73.5

STEELERS

1996 Final Regular-Season Statistics (Won 10, Lost 6)

Date	W-L	Score	Opponent	Attendance
9/1	L	24-9	at Jacksonville	70,210
9/8	W	31-17	Baltimore	57,241
9/16	W	24-6	Buffalo	59,002
9/29	W	30-16	Houston	58,608
10/7	W	17.7	at Kansas City	79,189
10/13	W	20-10	Cincinnati	58,879
10/20	L	23-13	at Houston	50,337
10/27	W	20-17	at Atlanta	58,760
11/3	W	42-6	St. Louis	58,148
11/10	L	34-24	at Cincinnati	57,265
11/17	W	28-3	Jacksonville	58,879
11/25	W	24-17	at Miami	73,489
12/1	L	31-17	at Baltimore	51,822
12/8	W	16-3	San Diego	56,368
12/15	L	25-15	San Francisco	59,823
12/22	L	18-14	at Carolina	72,217

10/22 L 10-14	at Caronna	16,611
Team Statisti	CS	
	Pittsburgh	Opponent
Total First Downs	296	286
Rushing	138	80
Passing	146	174
Penalty	12	32
3rd Down: Made/Att	84/208	77/213
3rd Down Pct.	40.4	35.2
4th Down: Made/Att	4/10	4/11
4th Down Pct.	40.0	36,4
Possession Avg	30:08	29:52
Total Net Yards	5140	4362
Avg. Per Game	321.3	272.6
Total Plays	1002	1009
Avg. Per Play	5.1	4.3
Net Yards Rushing	2299	1415
Avg. Per Game	143.7	88.4
Total Rushes	525	411
Net Yards Passing	2841	2947
Avg. Per Game	177.6	184.2
Sacked/Yards Lost	21/149	51/369
Gross Yards	2990	3316
Att./Completions	456/246	547/322
Completion Pct.	53.9	58.9
Had Intercepted	19	23
Punts/Average	72/40.7	86/43.8
Net Punting Avg.	72/33.7	86/38.1
Penalties/Yards	84/665	97/746
Fumbles/Ball Lost	27/14	28/17
Touchdowns	39	27
Rushing	18	7
Passing	15	17
Returns	6	3

Score By	Perio	ds				
	01	02	03	04	DT	Pts
Team	84	115	92	53	0	344
Opponents	67	85	42	63	0	257

	TD	Ru	Pa	Rt	PAT	FG	2Pt	Pts
N. Johnson	0	0	0	0	37/37	23/30	0	106
Bettis	11	11	0	0	0/0	0/0	0	66
Stewart	8	5	3	0	0/0	0/0	0	48
Hastings	6	0	6	0	0/0	0/0	0	36
. Johnson	3	0	3	0	0/0	0/0	0	20
Lake	2	0	0	2	0/0	0/0	0	12
Pegram	2	1	0	1	0/0	0/0	0	12
Thigpen	1	0	0	.1	0/0	0/0	0	12
Woodson	5	0	0	5	0/0	0/0	0	12
Lester	1	1	0	0	0/0	0/0	0	6
Mills	1	0	1	0	0/0	0/0	0	6
Perry	1	0	0	1	0/0	0/0	0	6
Bruener	0	0	0	0	0/0	0/0	0	2
Team	39	18	15	6	37/37	23/30	0	344
Opponents	27	7	17	3	26/26	21/26	3	257

votti 2.0, Oldham 2.0, Henry 1.5, Perry 1.0, Williams 1.0, Woodson 1.0, Johnson 1.0, Jones 1.0, Holmes 1.0, Lloyd 1.0, Raybon 1.0, Olsavsky 0.5, TM 1.0, Team 51.0, Opponents 21.0

2-Pt. Conversions: C. Johnson, Bruener, Team 2-2, Opponents 0-1

	No.	Yds	Avg	Long	TD
Bettis	320	1431	4.5	50t	11
Pegram	97	509	5.2	27	1
Stewart	39	171	4.4	80t	5
Hastings	4	71	17,8	37	0
Witman	17	69	4.1	15	0
Mills	.2	24	12,0	15	0
Lester	8	20	2.5	5t	1
McAfee	7	17	2.4	5	0
Richardson	5	17	3.4	8	0
Arnold	1	-3	-3.0	-3	0
Miller	2	-4	-2.0	0	0
Tomczack	55	-7	-0,3	6	0
Edge	1	-16	-16.0	-16	0
Team	525	2299	4.4	80t	18
Opponents	411	1415	3.4	33t	7

	No.	Yds	Avg	Long	TD
Hastings	25	739	10,3	38	6
C. Johnson	50	1008	15.8	70t	3
Bettis	55	122	5.5	15	0
Stewart	17	293	17.2	48	3
Pegram	17	112	6.6	14	0
Thigpen	12	244	20.3	39	2
Bruener	12	141	11.8	36	0
Mills	7	92	13.1	55	1
Lester	7	70	10.0	19	0
Arnold	5	76	12.7	26	0
McAfee	5	21	4.2	9	0
Batkin	4	36	9.0	17	0
Witman	2	15	7.5	11	0
Hayes	2	14	7.0	7	0
Holliday	1	.7	7.0	7	0
Team	246	2990	12.2	70t	15
Opponents	322	3316	10.3	53	17

		Inter
Pt	Pts	
0	106	Woodson
0	66	Perry
0	48	Kirkland
0	35	Brown
0	20	Figures
0	12	Lake
0	12	Olsavsky
0	12	Williams
0	12	Fuller
0	6	Team
0	6	Opponent
0	6	Phone at
0	2	Punti
0	344	
3	257	Miller
Buc	kner	Edge
O,R	la-	Team

Fullen	runting										
	No.	Yds	Avg	Net	TB	In	Lg	В			
Miller	55	2256	41.0	33.6	8	18	61	0			
dge	17	675	39.7	34.1	3	7	48	0			
leam	72	2931	40.7	33.7	11	25	61	0			
Opponents	86	3771	43.8	38.1	12	25	64	0			
	-	_		-				-			

No. Yds

> 121 20.2 43t 1 28

115 23.0

12 3.0 6

13 6.5 47 47.0 471

5.0

1.0 0.0 0 23

471

611

334 14.5

234 12.3

TO

1

Avg Long

	Ret	FC	Yds	Avg	Long	TD
Hastings	37	12	242	6.5	33	0
Arnold	S	0	6	3.0	5	0
Jones	1	0	3	3.0	3	0
Team	40	12	250	6.3	33	0
Opponents	32	15	284	8.9	46	0

		No.	Yds	Avg	Long	TD
An	nold	19	425	22.4	30	0
Pe	gram	17	419	24.6	911	1
Mi	lls.	8	146	18.3	27	0
Jo	hnson	6	111	18.5	31	0
Ha	stings	1	42	42.0	42	0
Pe	my	1	8	8.0	8	0
W	tman	1	20	20.0	20	D
Te	am	53	1171	22.1	911	1
Op	ponents	69	1509	21.9	90t	1

	1-19	20-29	30-39	40-49	50
N. Johnson	0/0	10/12	8/10	5/7	0/
Team	0/0	10/12	8/10	5/7	0/
Opponents	1/1	7/7	6/7	6/9	1/

[336,366,366)[216,326,288,436][336,226][266, 38N.296)[27G,20G][][46G,42N][51N][47G,47N] [226][496,396,216]

Opponents: [52G] [29G] [31G,45G] [47N] (43N)[19G)[22G,32G,48G)[41G][25G,27G] [32G,34G][40G][56N,41G,48N][40G][25G] [39N.22G][35G,30G,29G]

Passing									
	Att	Cmp	Yds	Cmp%	TD	Int	Long	Sack/Lost	Rating
Tomczak	401	222	2767	55.4	15	17	70t	16/105	71.8
Stewart	30	11	100	36.7	0	2	15	3/37	18.8
Miller	25	13	123	52.0	0	0	17	2/7	65.9
Team	456	246	2990	53.9	15	19	70t	21/149	68.0
Opponents	547	322	3316	58.9	17	23	53	51/369	69.2

1995 Final Regular-Season Statistics (Won 11, Lost 5)

Date	W-L	Score	Opponent	Attendance
9/3	W	23-20	Detroit	58,002
9/10	W	34-17	at Houston	44,122
9/18	L	23-10	at Miami	72,874
9/24	L	44-24	Minnesota	57,853
10/1	W	31-15	San Diego	57,012
10/8	L	20-16	at Jacksonville	72,042
10/19	L	27-9	Cincinnati	56,684
10/29	W	24.7	Jacksonville	54,518
11/5	W	37-34	at Chicago	61,838
11/13	W	20-3	Cleveland	58,675
11/19	W	49-31	at Cincinnati	54,638
11/26	W	20-17	at Cleveland	67,269
12/2	W	21-7	Houston	56,013
12/10	W	29-10	at Oakland	53,516
12/16	W	41-27	New England	57,158
12/24	L	24-19	at Green Bay	60,649

Team Statistics

	TD	Ru	Pa	Rt	PAT	FG	2Pt	Pts
N. Johnson	0	0	O	0	39/39	34/41	0	141
Morris	9	9	D	D	0/0	0/0	0	54
Mills	8	0	8	0	0/0	0/0	0	48
Pegram	6	5	1	0	0/0	0/0	0	38
Thigpen	5	0	5	0	0/0	0/0	0	30
Bruener	3	0	3	0	0/0	0/0	0	18
Hastings	2	0	1	1	0/0	0/0	0	12
Stewart	2	1	1	D	0/0	0/0	0	12
Avery	1	0	1	0	0/0	0/0	0	6
Buckner	1	0	0	1	0/0	0/0	0	6
Lake	1	0	0	1	0/0	0/0	0	6
Lester	1	1	0	0	0/0	0/0	0	6
Mays	1	0	0	1	0/0	0/0	0	6
McAfee	1	1	0	D	0/0	0/0	0	6
Oldham	1	0	0	1	0/0	0/0	0	6
J. Williams	1	0	1	0	0/0	0/0	0	6
W. Williams	1	0	0	1	0/0	0/0	0	6
Team	44	17	21	6	39/39	34/41	0	407
Opponents	37	9	24	4	34/34	23/25	0	327

Kirkland 1.0, Olsavsky 1.0, Steed 1.0,	
Team 42.0, Opponents 24.0	
2-Pt. Conversions: Thiopen, Team 1-5, Oppo	nents 1

2-Pt.	Conversions:	Thigpen, Team	n 1-5, Opponents	1

Avg Long 5

3.8 31 0

3.0

2.0

0

0

2

-10

86 5.7 22t 1

2

1 1.0

-10 -10.0

No.

213 813 3.8 38

148 559 3.8 30t

39 156 4.0 22t 1

29

15

24 45 1.9 14 0

5 39 7.8 20 0

11 25 2.3

1 14 14.0 14

5 9 1.8

McAfee

Stewart

Mills

D'Donnell

Tomczak

Hastings

Lester

Avery

Thigpen

C. Johnson

Miller

J. Williams

	Pittsburgh	Upponent
Total First Downs	344	272
Rushing	117	67
Passing	193	181
Penalty	r 34	24
3rd Down: Made/Att	97/230	68/202
3rd Down Pct.	42.2	33.7
4th Down: Made/Att	11/20	8/13
4th Down Pct.	55.0	61.5
Possession Avg.	32:36	27:24
Total Net Yards	5769	4561
Avg. Per Game	360.6	285.1
Total Plays	1110	943
Avg. Per Play	5.2	4.8
Net Yards Rushing	1852	1321
Avg. Per Game	115.8	82.6
Total Rushes	494	370
Net Yards Passing	3917	3240
Avg. Per Game	244.8	202.5
Sacked/Yards Lost	24/176	42/272
Gross Yards	4093	3512
Att/Completions	592/348	531/314
Completion Pct.	58.8	59.1
Had Intercepted	21	22
Punts/Average	59/40.1	85/43.3
Net Punting Avg.	59/33.3	85/36,3
Penalties/Yards	109/839	101/931
Fumbles/Ball Lost	24/13	30/12
Touchdowns	44	37
Rushing	17	9
Passing	21	24
Returns	Б	4

02

Opponents

03 Q4 OT 72 137 60 135 3 407

33 124 109 61 0 327

leam	494	1852	3.1	38	10
Opponents	370	1321	3.6	58t	9
Receivin	ng				
	No.	Yds	Avg	Long	TD
Thigpen	85	1307	15.4	43	5
Hastings	48	502	10.5	36	1
Mills	39	679	17.4	62t	8
C. Johnson	38	432	11,4	33	0
Bruener	26	238	9.2	29	3
Pegram	26	206	7.9	22	1
J. Williams	24	127	5,3	20	1
McAfee	15	88	5.9	18	0
Stewart	14	235	16.8	71t	1
Hayes	11	113	10.3	32	0
Avery	11	82	7,5	18t	1
Morris	8	36	4.5	13	0

3

348

48 16.0

4093 11.8

25 0

71t 21

				Op	ponents	3	14 3512	11.2 7	6t 24
Passing	-				1				×(1)
	Att	Cmp	Yds	Cmp%	TD	Int	Long	Sack/Lost	Rating
D'Donnell	416	245	2970	59.1	17	?	711	15/126	87.7
Tomczak	113	65	666	57.5	1	9	29	6/42	44.3
Miller	56	32	397	57.1	5	5	42t	2/8	53.9
Stewart.	7	5	50	71.4	1	0	32	0/0	136.9
Team	592	348	4093	58.8	21	21	71t	24/176	76.9
Opponents	531	314	3512	59.1	24	55	76t	42/272	76.7

	No.	Yds	Avg	Long	TD
W. Williams	7	122	17.4	63t	1
Perry	4	71	17.8	26	0
Lloyd	3	85	28.3	52	0
Mays	5	35	17.5	32t	1
Bell	5	4	2.0	4	0
Lake	1	32	32.0	32t	1
Oldham	1	12	12.0	12	0
Greene	.1	0	0.0	0	0
Seals	1	0	0.0	0	0
Team	55	361	16.4	631	3
Opponents	21	185	8.8	60t	3

	No.	Yds	Avg	Net	TB	In	Lg	B
Stark	59	2368	40.1	33.3	11	20	64	0
Team	59	2368	40.1	33.3	11	20	54	0
Opponents	85	3682	43.3	36.3	6	19	66	0

	Ret	FC	Yds	Avg	Long	TD
Hastings	48	8	474	9.9	72t	1
Team	48	8	474	9.9	72t	1
Opponents	22	9	186	8.5	16	0

	No.	Yds	Avg	Long	TD
Mills	54	1306	24.2	57	0
McAfee	5	56	11.2	25	0
Pegram	4	85	21.3	28	0
Bruener	2	19	9.5	10	0
Johnson	2	47	23.5	40	0
Gibson	1	10	10.0	10	0
T. Greene	1	7	7.0	7	0
Team	69	1530	22.2	57	0
Opponents	88	1544	17.5	62	0

Field G	oals				
	1-19	20-29	30-39	40-49	50+
N. Johnson	1/1	10/10	14/16	8/13	1/1
Team	1/1	10/10	14/16	8/13	1/1
Opponents	0/0	8/8	7/7	7/8	1/2
N. Johnson:	(396,	45N,47G	,31G)[42	6,406][4	[0G]
[45N,47N,37	26,350	[25G][41G,19G	,226][39	N.
36N,25G,28	G,38G	(366)[4	06,466,2	24G][48N	,38N
346)(506,2	6G)(33	36,276)[][416,35	6,326,20	OG,
22G][43N,3	26,32	5)[33G,2	5G)		
Opponents:	436,3	66)[436][376,39	9G,52N,2	1G)

[336,436,406][286][536,326][316,236][][406, 27G,44N][29G][27G][44G][][39G][23G,22G][47G]

O'Dannell

Tomczak

Opponents

1994 Final Regular-Season Statistics (Won 12, Lost 4)

Date	W-L	Score	Opponent	Attendance
9/04	L	56-8	Dallas	55,049
9/11	W	17-10	at Cleveland	73,018
9/18	W	31-21	Indianapolis	51,769
9/25	L	30-13	at Seattle	64,351
10/3	W	30-14	Houston	78,441
10/16	W	14-10	Cincinnati	54,328
10/23	W	10-6	at N.Y. Giants	57,659
10/30	L	20-17/0T	at Arizona	69,405
11/5	W	12-9/0T	at Houston	68,498
11/14	W	23-10	Buffalo	56,702
11/20	W	16-13/DT	Miami	50,925
11/27	W	21-3	at L.A. Raiders	63,929
12/4	W	38-15	at Cincinnati	55,811
12/11	W	14-3	Philadelphia	78,154
12/18	W	17-7	Cleveland	58,183
12/24	10	37-34	at San Diego	50,809

	Pittsburgh	Opponent
Total First Downs	307	262
Rushing	138	76
Passing	148	156
Penalty	21	30
3rd Down: Made/Att	B9/22B	72/225
3rd Down Pct.	39.0	32.0
4th Down: Made/Att	4/10	11/19
4th Down Pct.	40.0	57.9
Possession Avg.	31:58	28:02
Total Net Yards	5144	4326
Avg. Per Game	321.5	270,4
Total Plays	1048	1008
Avg. Per Play	4.9	4.3
Net Yards Rushing	2180	1452
Avg. Per Game	135.3	90.8
Total Rushes	546	421
Net Yards Passing	2964	2874
Avg. Per Game	185.3	179.6
Sacked/Yards Lost	39/283	55/382
Gross Yards	3247	3256
Att/Completions	463/265	532/280
Completion Pct.	57.5	52.6
Had Intercepted	9	17
Punts/Average	97/39.7	97/42.2
Net Punting Avg.	97/35.7	97/37.0
Penalties/Yards	119/974	91/763
Fumbles/Ball Lost	18/8	31/14
Touchdowns	35	23
Rushing	15	7
Passing	17	12
Returns	3	4

Score By Periods								
01	02	03	04	OT	Pts			
64	106	20	120	6	316			
50	86	31	64	3	234			
	01 64	01 02 64 106	01 02 03 64 106 20	01 02 03 04 64 106 20 120	01 02 03 04 0T 64 106 20 120 6			

Att

370

93

463

532

Cmp

212

266 3247

280 3256

54 804

Yds

2443

Cmp%

57.3 13 9 60t

58.1 4 0 841

57.5

52.6

TD

17 9 84t

	TD	Ru	Pa	Rt	PAT	FG	2Pt	Pts
Anderson	0	0	0	0	32/32	24/29	0	104
Morris	7	7	0	0	0/0	0/0	0	42
Foster	5	5	0	0	0/0	0/0	0	30
Green	4	0	4	0	0/0	0/0	0	24
Thigpen	.4	0	4	0	0/0	0/0	0	24
Johnson	3	0	3	0	0/0	0/0	0	18
J. Williams	3	1	2	0	0/0	0/0	0	18
Hastings	2	0	2	D	0/0	0/0	0	12
McAfee LG	2	2	0	0	0/0	0/0	0	12
McAfee TM	1	1	D	0	0/0	0/0	0	8
Woodson	2	0	0	5	0/0	0/0	D	12
Hayes	1	0	1	0	0/0	0/0	0	6
Mills	1	0	1	0	0/0	0/0	0	6
O'Donnell	1	1	0	D	0/0	0/0	0	6
G. Williams	1	0	0	1	0/0	0/0	0	6
Stone	0	0	0	0	0/0	D/D	D	2
Team	35	15	17	3	32/32	24/29	0	316
Opponents	23	7	12	4	22/22	24/29	0	234

2.0, Steed 2.0, Williams 1.5, Figures 1.0, Lake 1.0, Team 55.0, Opponents 39.0 2-Pt. Conversions: Stone, Team 1-3, Opponents 1-1

	No.	Yds	Avg	Long	TD
Foster	216	851	3.9	291	5
Morris	198	836	4.2	20	7
J. Williams	68	317	4.7	23	1
O'Dennell'	31	80	2.6	18	1
McAfee LG	18	51	2.8	13	2
McAfee TM	16	56	3.50	13	1
Tomczak	4	22	5.5	13	0
Mills	3	18	6.0	17	0
Stone	5	7	3.5	4	0
Avery	5	4	0.5	5	0
Anderson	1	3	3.0	3	0
Johnson	4	-1	- 2	7	0
Royals	1	-13	-13.0	-13	0
Team	546	2180	4.0	29t	15

	No.	Yds	Avg	Long	TD
J. Williams	51	378	7.4	23	2
Green	46	618	13.4	46	4
Johnson	38	577	15.2	841	3
Thigpen	36	546	15.2	60t	4
Morris	55	204	9.3	49	0
Hastings	20	281	14.1	46	5
Foster	20	124	5.2	27	0
Mills	19	384	20.2	43	1
Stone	7	81	11.6	25	0
Hayes	5	50	10.0	17	1
McAfee LG	1	- 4	4.0	4	0
Avery	1	2	2.0	2	0
Keith	1	2	2.0	2	0
Team	266	3247	12.2	84t	17
Opponents	280	3249	11.6	76t	12

Long

Sack/Lost

35/250

39/283

55/382

4/33 100.8

Rating

83.3

65.6

	No.	Yds	Avg	Long	TD
Perry	?	117	16.0	42	0
Woodson	-4	109	27.3	37t	5
Kirkland	2	0	0.0	0	0
Brown	1	9	9.0	9	0
Lloyd	1	8	8.0	8	0
Lake	1	2	2.0	2	0
G. Jones	1	0	0.0	0	0
Team	17	240	14.1	42	2
Opponents	9	105	11.8	35t	1

Puntin	g											
	No.	Yds	Avg	Net	TB	In	Lg	E				
Royals	97	3849	39.7	35.7	5	35	64	1				
Team	97	3849	39.7	35.7	5	35	64	(
Opponents	97	4096	42.2	37.0	4	31	59	(

Punt Returns									
	Ret	FC	Yds	Avg	Long	TD			
Woodson	39	9	319	8.2	42	0			
Johnson	15	7	90	6.0	15	.0			
Hastings	2	0	15	7.5	12	0			
Team	56	16	424	7.6	42	0			
Opponents	39	23	263	6.7	19	0			

	No.	Yds	Avg	Long	TD
Johnson	16	345	21.5	71	0
Woodson	15	365	24.3	54	0
Stone	11	182	16.5	31	0
McAfee LG	7	113	16.1	29	0
Thigpen	5	121	24.2	31	0
Morris	4	114	28.5	45	0
Mills	2	6	3.0	6	0
Zgonina	2	8	4.0	8	0
Team	55	1141	20.7	71	0
Opponents	68	1530	22.5	951	2

	1-19	20-29	30-39	40-49	50
Anderson	1/1	7/8	8/9	7/9	1/
Team	1/1	7/8	8/9	7/9	1/
Opponents	1/1	4/5	10/13	7/8	2/

Anderson: [416][466,250][466][316,366][426, 256,226][()[266][236][506,396,376,406][396, 396,306][196,486,396][498,548,278][416][() [496,328][286,286] Opponents: [406,316,216,326][236,328)][(]316,

Opponents: [406,316,216,326][236,32N][[316, 406,316][48N][476][196,496][206,26N,516] [326,496,386][526,328][346,36N,486][326][] [216][)[376,406,326]

No. Yds Avg Long

Wondson

loboson

Figures

Perry

Lake

8

3 51 17.0 26

1

138 17.3

31 7.8 26 0

78 78.0 78 0

15.3

1

0

п

E31

1993 Final Regular-Season Statistics (Won 9, Lost 7)

Date	W-L	Score	Opponent	Attendance
9/5	L	24-13	San Francisco	57,502
9/12	L	27.0	at L.A. Rams	50,588
9/19	W	34-7	Cincinnati	53,682
9/27	W	45-17	at Atlanta	65,477
10/10	W	16-3	San Diego	55,264
10/17	W	37-14	New Orleans	56,056
10/24	L	28-23	at Cleveland	78,118
11/7	W	24-16	at Cincinnati	51,202
11/15	W	23-0	Buffalo	60,265
11/21	1	37-13	at Denver	74,840
11/28	L	53-3	at Houston	61,238
12/5	W	17-14	New England	51,358
12/13	W	21-20	at Miami	70,232
12/19	L	26-17	Houston	57,592
12/26	L	16-6	at Seattle	51,814
1/2	W	16-9	Eleveland	49,208

Pittsburgh

307

115

11

92/235

39.1

327.2

1079

4.9

2003

125.2

491

3232

202.2

48/374

3606

540/299

55.4

89/42.5

89/34.2

100/861

28/15

32

16

3

01 02

ZE 102

03 04

38 110 79 81 0 308

40 64

Opponent

267

74

163

30

68/201

33.8

4531

962

4.7

1368

85.5

399

3163

197.7

42/277

3440

521/277

53.2

24

82/43.9

82/38.1

37/14

30

6

16

8

OT

n 201

Team Statistics

Total First Downs

3rd Down: Made/Att

3rd Down Pct.

Total Net Yards

Avg. Per Game

Total Plays

Avg. Per Play

Avg. Per Game

Total Rushes

Avg. Per Game

Net Yards Passing

Sacked/Yards Lost Gross Yards

Att./Completions

Completion Pct.

Had Intercepted Punts/Average

Net Punting Avg.

Penalties/Yards

Touchdowns

Rushing Passing

Returns

Fumbles/Ball Lost

Net Yards Rushing

Rushing

Passing Penalty

	TD	Ru	Pa	Rt	PAT	FG	2Pt	Pts
Anderson	0	0	0	0	32/32	28/30	0	116
Foster	9	8	1	0	0/0	0/0	0	54
Green	5	0	5	D	0/0	0/0	0	30
Hoge	5	1	4	0	D/O	0/0	0	30
Stone	3	1	2	0	0/0	0/0	0	18
Thigpen	3	0	3	0	0/0	0/0	D	18
Thompson	3	3	0	0	0/0	0/0	0	18
Davidson	1	0	0	1	0/0	0/0	0	6
Kirkland	1	0	0	1	0/0	0/0	0	6
Mills	1	0	1	D	0/0	0/0	0	6
Woodson	1	0	0	1	0/0	0/0	0	6
Team	32	13	16	3	32/32	28/30	0	308
Opponents	30	6	16	8	29/30	24/29	0	281
Sacks: Gree	ne i	12.5.	Eya	ns E	.5, Llo	yd 6.0,	Lake	5.0,
Brown 3.0,	Davi	dsor	2.5	Wo	odson	2.0, Ste	ed 1	.5,
Kirkland 1.l), G.	Willia	ems	1.0,	Henry	1.0,		

Opponents 3		6 8 29			281
Sacks: Greene					
Brown 3.0, Da	vidson 2	5, Wood	son Z.C), Steed	1.5.
Kirkland 1.0, (William	s 1.0, He	enry 1.	0,	
Team 42.0, 0p	penents	48.0			
Rushing		-		4	
	No.	Yds	Avg	Long	TD
Thompson	205	763	3.7	36	3
Foster	177	711	4.0	38	8
Hoge	51	249	4.9	30	1
Stone	12	121	10.1	381	1
O'Donnell	56	111	4.3	27	0
Worley	10	33	3.3	8	0
Mills	3	12	4.0		0
Cuthbert	1	7	7.0	7	0
Woodson	1	0	0.0	0	0
Tomczak	5	-4	-0.8	2	D
Team	491	2003	4.1	38t	13
Opponents	399	1368	3.4	37	6
Receiving	ng				
	No.	Yds	Avg	Long	TD
Green	63	942	15.0	71t	5
Stone	41	587	14.3	44	2
Graham	38	579	15.2	51	0
Thompson	38	259	6,8	28	0
Hoge	33	247	7.5	18	4
Mills	29	386	13.3	30	1
Foster	27	217	8.0	21	1
Thigpen	9	154	17.1	391	3
Cooper	9	112	12.4	38	0
Davenport	4	51	12,8	19	0
Hastings	3	44	14.7	18	0
Worley	3	13	4.3	9	D
Jorden	1	12	12.0	12	0
Euthbert	1	3	3.0	3	0
Team	299	3606	12.1	71t	16

277

3440 12.4

Davidson		4							
Davidson		1		6	6,0	,	6		0
Team		24	38	86	16.1		78		1
Opponents		12	21	16	18.0	1	97t		2
Puntin	g			7					
	No.	Yds	Avg		Net	TB	In	Le	В
Royals	89 37						28	-	
Team	89 3	781	42.5	3	4.2	3	28	61	0
Opponents	82 36	00	43.9	3	8.1	6	23	58	0
Punt R	etur	ns							
	Ret		C Y	ds	Av	g	Long	3	TD
Woodson	41	1	1 3	38	8	2	35	3	0
Figures	5		2	15	3	0	6	5	0
Team	46	1	3 3	53	7.	7	35	3	0
Opponents	50	1	6 6	78	13.	6	911	t	3
Kickof	f Ret	tur	ns						
	1	No.	Yo	is	Avg		Long		TD
Woodson		15	29	94	19.6		44		0
Hastings		12	17	7	14.8	t	25		0
Stone		11	16	8	15.3		30		0
Thompson		4	7	7	19.3		27		D
Worley		4	8	35	21.3	1	26		0
Hoge		3	3	33	11.0		15		0
Cooper		1		2	2.0	1	5		0
Thigpen		1	2	23	23,0		23		0
Williams		1	-1	9	19.0	ì	19		0
Team		52	87	8	16.9	1	44		0
Opponents		54	116	55	21.6		97t		1
Field G	oals							Ĭ	
	1-19	20	1-29	30	-39	4	0-49	5	0+
Anderson	1/1		8/9	14	/14		5/6	1	0/0
Team	1/1		8/9	14	/14		5/6	(0/0
Opponents	0/0		7/7	9	9/10		6/9	2	2/3

Passing										
	Att	Cmp	Yds	Cmp%	TD	Int	Long	Sack/Lost	Rating	
D'Donnell	486	270	3208	55,6	14	7	71t	41/331	79.5	
Tomczak	54	29	398	53.7	2	5	391	7/43	51.3	
Team	540	299	3606	55.4	16	12	71t	48/374	76.7	
Opponents	521	277	3440	53.2	16	24	66t	42/277	64.9	

1992 Final Regular-Season Statistics (Won 11, Lost 5)

Date	W-L	Score	Opponent	Attendance
9/6	W	29-24	at Houston	63,713
9/13	W	27-10	N.Y. Jets	56,050
9/20	W	23-6	at San Diego	45,127
9/27	1	17-3	at Green Bay	58,724
10/11	L	17-9	at Cleveland	78,080
10/19	W	20-0	Cincinnati	55,411
10/25	W	27-3	at Kansas City	76,175
11/1	W	21-20	Houston	58,074
11/B	ı	28-20	at Buffalo	80,924
11/15	W	17-14	Detroit	52,242
11/22	W	30-14	Indianapolis	51,101
11/29	W	21-9	at Cincinnati	54,253
12/6	W	20-14	Seattle	47,015
12/13	L	30-6	at Chicago	52,904
12/20	L	6-3	Minnesota	53,613
12/27	W	23-13	Cleveland	53,776

	Pittsburgh	Opponent
Total First Downs	284	266
Rushing	119	99
Passing	143	145
Penalty	22	21
3rd Down: Made/Att	73/211	65/195
3rd Down Pct.	34.6	33.3
Total Net Yards	4906	4658
Avg. Per Game	306.6	291.1
Total Plays	989	949
Avg. Per Play	5.0	4.9
Net Yards Rushing	2156	1841
Avg. Per Game	134.8	115.1
Total Rushes	518	425
Net Yards Passing	2750	2817
Avg. Per Game	171.9	175.1
Sacked/Yards Lost	36/248	40/296
Gross Yards	3046	3065
Att/Completions	431/249	478/252
Completion Pct.	57.8	52.7
Had Intercepted	14	22
Punts/Average	74/42.1	74/42.0
Net Punting Avg.	74/35,6	84/34.4
Penalties/Yards	106/941	104/814
Fumbles/Ball Lost	28/18	34/21
Touchdowns	31	24
Rushing	13	6
Passing	15	15
Returns	3	3

Score By	Perio	ds				
	01	02	Q3	04	OT.	Pts
Team	58	90	51	100	0	299
Opponents	33	86	56	50	0	225

Opponents	33	86 55	50 0	225					
Passing									
	Att	Cmp	Yds	Cmp%	TD	Int	Long	Sack/Lost	Rating
O'Donnell	313	185	5583	59.1	13	9	51	27/208	83.6
Brister	116	63	719	54.3	2	5	42	13/88	61.0
Foster	1	0	0	0,0	0	0	0	0/0	39.6
Royals	1	1	44	100.0	0	D	44	0/0	118.8
Team	431	249	3046	57.8	15	14	51	40/296	77.7
Opponents	478	252	3065	52.7	15	22	81	36/248	64.0

	TD	Ru	Pa	Rt	PAT	FG	2Pt	Pts
Anderson	0	0	0	0	29/31	28/35	0	113
Foster	11	11	0	0	0/0	0/0	0	56
Cooper	3	0	3	0	0/0	0/0	0	18
Mills	3	0	3	0	D/D	0/0	D	18
Stone	3	0	3	0	0/0	0/0	0	18
Green	5	0	2	0	0/0	0/0	D	12
Jorden	2	0	5	0	0/0	0/0	0	12
Davenport	1	0	0	1	0/0	0/0	0	E
Graham	1	0	1	0	0/0	0/0	0	E
Griffin	1	0	0	1	0/0	0/0	0	8
Hoge	1	0	1	0	0/0	0/0	0	E
O'Dannell	1	1	0	0	0/0	0/0	0	6
Thompson	1	1	0	0	0/0	0/0	0	E
Woodson	0	O	0	1	0/0	0/0	0	6
Team	31	13	15	3	29/31	28/36	0	299
Opponents	24	6	15	3	24/24	19/28	0	225

Rushing					
	No.	Yds	Avg	Long	TD
Foster	390	1590	4.3	69	11
Thompson	35	157	4.5	25	1
Hoge	41	150	3,7	15	0
Stone	12	118	9.8	30	0
Mills	1	20	20.0	50	0
Brister	10	16	1.6	8	0
D'Donnell	27	5	0.2	9	1
Williams	2	0	0.0	2	0
Team	518	2156	4.2	69	13
Opponents	435	1841	4.2	44	6

2.0 Jones 2.0, Davidson 2.0, Howe 2.0 Team 40.0,

P.F. C. C.	1				_
Receivi	ng				
	No.	Yds	Avg	Long	TD
iraham	49	711	14.5	51	1
oster	36	344	9.6	42	0
tone	34	501	14.7	49	3
tills	30	383	12.8	22	3
loge	28	231	8.3	20	1
hampson	22	278	12.5	29	0
coper	16	197	12.3	27	3
reen	14	152	10.9	24	2
lavenport	9	136	15.1	31	0
orden	6	28	4.7	8	2
lidio	3	39	13,0	18	0
Villiams	1	44	44.0	44	0
higpen	1	2	0.5	2	0
eam	249	3046	12.2	51	15
pponents	252	3065	12.2	81	15

Intercep	Interceptions							
	No.	Yds	Avg	Long	TD			
Perry	6	69	11.5	34	0			
Johnson	5	67	13.4	35	0			
Woodson	4	90	22.5	57	0			
Griffin	3	98	32.7	65t	1			
Little	2	8	3.0	6	0			
Lloyd	1	35	35,0	35	0			
Williams	1	4	4.0	4	0			
Shelton	0	15	-	15	0			
Team	22	384	17.5	65t	1			
Opponents	14	235	16.8	77t	1			

	No.	Yds	Avg	Net	TB	In	Lg	В
Royals	73	3119	42.7	35.6	9	22	58	1
Team	74	3119	42.1	35.6	9	22	58	1
Opponents	74	3107	42.0	34.4	10	12	84	1

	Ret	FC	Yds	Avg	Long	TD
Woodson	32	13	364	11.4	80t	1
Team	32	13	364	11.4	80t	1
Opponents	39	7	308	7.9	36	0

	No.	Yds	Avg	Long	TD
Woodson	25	469	18.8	32	0
Stone	12	219	18.3	28	0
Thompson	2	51	25.5	33	0
Thigpen	2	44	0.55	29	0
Hoge	2	28	14.0	17	0
Bentley	1	17	17.0	17	0
Mills	1	11	11.0	11	0
Cooper	1	8	8.0	8	0
Campbell	1	0	0.0	0	0
Williams	1	0	0.0	0	0
Team	48	847	17.6	33	0
Opponents	52	1052	20,2	48	0

Field G					
	1-19	20-29	30-39	40-49	50+
Anderson	0/0	12/13	12/15	4/6	0/2
Team	0/0	12/13	12/15	4/6	0/2
Opponents	1/1	5/7	8/11	3/7	2/2

1991 Final Regular-Season Statistics (Won 7, Lost 9)

FG 2Pt Pts

Date	W-L	Score	Opponent	Attendance
9/1	W	26-20	San Diego	55,848
9/8	L	52-34	at Buffalo	79,545
9/15	W	20-6	New England	53,703
9/22	L	23-14	at Philadelphia	65,511
10/6	W	21-3	at Indianapolis	55,383
10/14	L	23-20	N.Y. Giants	57,608
10/20	1	27-7	Seattle	54,678
10/27	L	17-14	at Cleveland	78,285
11/3	L	20-13	at Denver	70,973
11/10	W	33-27/0T	at Cincinnati	55,503
11/17	L	41-14	Washington	56,813
11/24	W	26-24	Houston	45,795
11/28	L	20-10	at Dallas	62,253
12/8	L	31-5	at Houston	59,225
12/15	W	17-10	Cincinnati	35,420
12/22	W	17-10	Cleveland	47,070

Pittsburgh

254

82

158

62/197

31.5

4581

286.3

915

5.0

101.7

394

2954

186.4

45/359

3313

476/259

54.4

19

75/39.9

75/36.3

116/933

32

8

20

4

Oppone

320

98

194

28

94/21

43.1

5168

323.0

1039

5.0

98.9

466

224.1

38/257

3843

535/334

62.4

16

65/41.6

84/35.3

84/685

38

14

21

3

Team Statistics

Total First Downs

3rd Down: Made/Att

3rd Down Pct.

Total Net Yards

Avg. Per Game

Total Plays

Avg. Per Play

Total Rushes

Avg. Per Game

Gross Yards

Net Yards Rushing Avg. Per Game

Net Yards Passing

Sacked/Yards Lost

Att./Completions

Completion Pct.

Had Intercepted

Punts/Average Net Punting Avg.

Penalties/Yards Fumbles/Ball Lost

Touchdowns

Rushing

Passing

Returns

Rushing

Passing

Penalty

					444				
848	Anderson	0	0	0	0	31/31	23/33	0	100
545	Green	6	0	6	0	0/0	0/0	0	36
703	Stone	5	0	5	.0	0/0	0/0	0	30
511	W. Williams	4	4	0	0	0/0	0/0	0	24
383	Hoge	3	-2	1	0	0/0	0/0	0	18
808	Cooper	2	0	2	0	0/0	0/0	D	12
678	Foster	2	1	1	0	0/0	0/0	D	12
285	Lipps	2	0	2	0	0/0	0/0	0	12
973	Mills	2	0	1	1	0/0	0/0	0	12
503	Calloway	1	0	1	0	0/0	0/0	0	6
813	Cash	1	0	1	0	0/0	0/0	0	6
795	Hinkle	1	0	0	1	0/0	0/0	0	6
253	0'Donnell	1	1	0	0	0/0	0/0	0	6
225	Sheltan	1	0	0	1	0/0	0/0	0	6
420	J. Williams	1	0	0	1	0/0	0/0	0	6
070	Team	32	8	20	4	31/31	23/33	0	292
	Opponents Sacks: J. W								344 kle
ent	2.0,G. Willia								
2116	2.0, Nickers								9
	Woodson 1								
	Rushin	ng							
8			No		Yd		g Lo		TD
	Dinne		9.07		C 4	0 2	7 .	2.4	- 2

	No.	Yds	Avg	Long	TD
Höge	165	610	3.7	24	2
Foster	96	488	5.1	56t	1
Williams	57	262	4.6	21	4
Worley	22	117	5.3	16	0
O'Donnell	18	82	4.6	55	1
Thompson	20	60	3.0	14	0
Brister	11	17	1.5	8	0
Stone	1	2	2.0	2	D
Stryzinski	4	-11	-2.8	0	0
Team	394	1627	4.1	56t	8
Opponents	466	1582	3.4	33	14

	No.	Yds	Avg	Long	TO
Lipps	55	671	12.2	35	2
Hoge	49	379	7.7	25	1
Green	41	582	14.2	49	6
Stone	32	549	20.3	891	5
Calloway	15	254	16.9	33t	1
W. Williams	15	139	9.3	29	0
Thompson	14	118	8.4	32	0
Cooper	11	147	13.4	47t	2
Foster	9	117	13.0	31	1
Cash	7	90	12.9	20	.1
Mularkey	6	67	11.2	21	0
Mills	3	79	26.3	351	1
Graham	2	21	10.5	15	0
Team	259	3313	12.8	89t	20
Opponents	334	3843	11.5	66t	21

	No.	Yds	Avg	Long	TD
Everett	4	53	13.3	27	0
Woodson	3	72	24.0	41	0
Shelton	3	57	19.0	57t	1
Hinkle	2	68	34.0	57t	1
Vincent	2	52	26.0	27	0
Griffin	1	22	22,0	22	0
Little	1	5	5.0	5	0
Janes	1	0	0.0	0	0
Johnson	1	0	0.0	0	0
Lloyd	1	0	0.0	0	0
Team	19	329	17.3	57t	2
Opponents	16	182	11.4	40	2

ріттявикон Steelers 🐳

Opponents	65 27	05 4	1.6 3	5.3 2	17 5	9 0
Punt Re	eturr	15				
	Ret	FC	Yds	Avg	Long	TD
Woodson	28	12	320	11.4	40	0
Graham	8	2	46	5,8	13	0
Cash	1	0	6	6.0	6	0
Mills	1	0	0	0,0	Ot	1
Vincent	1	0	1	1.0	1	0
Team	39	14	373	9.6	40	1
Opponents	29	27	210	7.2	24	0

Yds Avg Net TB In.

74 2996 39.9 36.3

3 10 63 1

3 10 63 1

Struzinski 74 2996 40.5 36.3

	No.	Yds	Avg	Long	TD
Woodson	44	880	20.0	47	0
Mills	11	284	25.8	54	0
Stone	6	75	12.5	25	0
Graham	3	48	16.0	23	D
McGovern	1	0	0.0	0	0
Thompson	1	8	B.0	8	0
Williams	1	19	19.0	19	0
Team	67	1314	19.6	54	0
Opponents	43	825	19.2	63	0

	1-19	20-29	30-39	40-49	50+
Anderson	0/0	8/10	9/11	5/6	1/6
Team	0/0	8/10	9/11	5/6	1/6
Opponents	3/3	8/9	7/12	7/13	1/4

	01	02	03	04	OT	Pt
Team	42	53	67	124	6	29
Opponents	61	116	54	113	0	34

Passing							- 512		
	Att	Cmp	Yds	Cmp%	TD	Int	Long	Sack/Lost	Rating
O'Donnell	286	156	1953	54.5	11	7	89t	30/214	78.8
Brister	190	103	1350	54.2	9	9	65t	15/145	72.9
Team	476	259	3313	54.4	20	16	89t	45/359	76.4
Opponents	535	334	3843	62.4	21	19	66t	38/257	82.3
Opponents	535	334	3843	62.4	21	19	66t	38/257	

1990 Final Regular-Season Statistics (Won 9, Lost 7)

Date	W-L	Score	Opponent	Attendance
9/9	L	13-3	at Cleveland	78,298
9/16	W	20.9	Houston	54,814
9/23	L	20-3	at L.A. Raiders	50,657
9/30	L	28-5	Miami	54,691
10/7	W	36-14	San Diego	53,486
10/14	W	34-17	at Denver	74,285
10/21	L	27-7	at San Francisc	64.301
10/29	W	41-10	L.A. Rams	56,466
11/4	W	21-9	Atlanta	57,093
11/18	L	27-3	at Cincinnati	60,064
11/25	W	24.7	at N.Y. Jets	57,808
12/2	L	16-12	Eincinnati	58,200
12/9	W	24-3	New England	48,354
12/16	W	9-6	at New Orleans	68,582
12/23	W	35-0	Cleveland	51,665
12/30	L	34-14	at Houston	56,908

	TD	Ru	Pa	Rt	PAT	FG	2Pt	Pts
Anderson	0	0	0	0	32/33	20/25	0	92
Hoge	10	7	3	0	0/0	0/0	0	60
Green	7	0	7	0	0/0	0/0	0	42
W. Williams	4	3	1	0	0/0	0/0	0	24
Lipps	3	Q	3	0	0/0	0/0	0	18
Mularkey	3	0	3	0	0/0	0/0	0	18
Bell	1	0	1	0	0/0	0/0	0	6
Calloway	1	Ů.	1	0	0/0	0/0	0	6
Foster	1	1	0	0	0/0	0/0	0	6
Johnson	1	0	0	1	0/0	0/0	0	6
Stone	1	0	1	0	0/0	0/0	.0	6
Woodson	1	0	0	- 1	0/0	0/0	0	6
Stowe	0	0	0	D.	0/0	0/0	1	2
Team	33	11	20	2	32/33	20/25	1	292
Opponents	26	13	9	4	26/26	18/26	2	240
Sacks: G. W	fillia	ms 6	O, W	fillis	5.0, LI	oyd 4.5	5.	
Davidson 3	5.E	vans	3,0,	Fre	eman a	2.0, Jer	kins	2.0,
Hinkle 2.0	Mirk	pren	n 21	1 1	mac 2	n L Wi	liam	0

	No.	Yds	Avg	Long	TI
Woodson	5	67	13.4	34	1
Griffin	4	75	18.8	36	- 1
Woodruff	3	110	36.7	59	1
Everett	3	2	0.7	2	1
Johnson	2	60	30.0	34	-
Little	1	35	35.0	35	
Hinkle	1	19	19.0	19	1
Lloyd	1	9	9.0	9	1
Willis	1	5	5.0	5	1
Jones	1	3	3.0	3	1
Hall	1	0	0.0	0	1
Lake	1	0	0.0	0	1
Team	24	385	16.0	59	
Opponents	15	124	8.3	24	- 1

Yds Avg

66 2454 37.2 34.1 Opponents 64 2616 40.9 33.7

	Pittsburgh	Opponent
Total First Downs	263	257
Rushing	93	102
Passing	150	130
Penalty	20	25
3rd Down: Made/Att	74/187	81/205
3rd Down Pct.	39.6	39.5
Total Net Yards	4525	4115
Avg. Per Game	282.8	257.2
Total Plays	897	940
Avg. Per Play	5.0	4.4
Net Yards Rushing	1880	1615
Avg. Per Game	117.5	100.9
Total Rushes	456	446
Net Yards Passing	2645	2500
Avg. Per Game	165.3	156.3
Sacked/Yards Lost	33/242	34/228
Gross Yards	2887	2728
Att./Completions	408/237	460/236
Completion Pct.	58.1	51,3
Had Intercepted	20	9
Punts/Average	66/37.2	64/40.9
Net Punting Avg.	66/34.1	64/33.7
Penalties/Yards	110/928	89/719
Fumbles/Ball Lost	40/17	33/18
Touchdowns	33	26
Rushing	11	13
Passing	20	9
Returns	2	4

	No.	Yds	Avg	Long	TD
Hoge	203	772	3,8	41t	7
Worley	109	418	3.8	38	0
Williams	68	389	5.7	70t	3
Foster	36	203	5.6	38	1
Brister	25	64	2.6	11	0
Bell	5	18	3.6	12	0
Stryzinski	3	17	5.7	9	0
Strom	4	1.0	2,5	10	0
Lipps	1	.5	-5.0	-5	0
Stane	.2	-6	-3.0	10	0
Team	456	1880	4.1	70t	11
Opponents	446	1615	3.6	31	13

1.0, Lake 1.0, Team 34.0, Opponents 33.0

Punt Re	eturr	ıs				- 3
	Ret	FC	Yds	Avg	Long	TD
Woodson	38	8	398	10.5	52t	1
Hill	1	0	0	0.0	0	0
Team	39	8	398	10.2	52t	1
Opponents	16	32	105	6.6	39	0

Gross tards		65	an.		cre	20	
Att/Completions		408	/237		460/	236	
Completion Pct.		5	58.1		51,3		Lipps
Had Intercepted		- 4	20		9		Hoge
unts/Average		66	37.2		64/4	0.9	Green
Net Punting Avg.		66/	34.1		64/3	3.7	Mular
Penalties/Yards		110	/928		89/7	19	Hill
rumbles/Ball Lost		40/17 33/18		18	Stone		
ouchdowns			33 26		5	Bell	
Rushing		11 13		3	Callov		
Passing	Passing		20 9			Worle	
Returns			2		-4		W. Wil
Cassa Bu B		-		-	-		D'She
Score By Po	erio	as					Foste
	01	02	03	04	OT	Pts	Team
Team	64	71	54	103	0	292	Орро
Opponents	58	86	56	40	0	240	
Contract of the last	-		-		_		

Opponents	446	1615	3.6	31	13
Receivin	ng				
	No.	Yds	Avg	Long	TD
Lipps	50	682	13.6	37	3
Hoge	40	342	8.6	27	3
Green	34	387	11.4	46	7
Mularkey	32	365	11.4	28	3
Hill	25	391	15,6	66	0
Stone	19	332	17.5	90	1
Bell	12	137	11.4	43	1
Calloway	10	124	124	105	1
Worley	8	70	8.8	27	0
W. Williams	5	42	8,4	13	1
D'Shea	1	13	13.0	13	0
Foster	1	2	2.0	2	0
Team	237	2887	12.2	90	20
Opponents	236	2728	11.6	66t	9

	No.	Yds	Avg	Long	TO
Woodson	35	764	21.8	49	0
Stone	5	91	18.2	24	0
J. Williams	3	31	10.3	20	0
Foster	3	29	9.7	13	0
Griffin	2	16	8,0	14	0
Green	1	15	16.0	16	0
Lipps	1	9	9.0	9	0
Team	50	956	19.1	49	0
Opponents	56	1245	22.2	99t	1

Att	Cmp	Yds	Cmp%	TD	Int	Long	Sack/Lost	Rating
387	223	2725	57.6	50	14	90	28/213	81.6
21	14	162	66.7	0	1	22	5/29	69.9
408	237	2887	58.1	20	15	90	33/242	81.0
460	236	2728	51.3	9	24	66t	34/228	54.3
	387 21 408	387 223 21 14 408 237	387 223 2725 21 14 162 408 237 2887	387 223 2725 57.6 21 14 162 66.7 408 237 2887 58.1	387 223 2725 57.6 20 21 14 162 66.7 0 408 237 2887 58.1 20	387 223 2725 57.6 20 14 21 14 162 66.7 0 1 408 237 2887 58.1 20 15	387 223 2725 57.6 20 14 90 21 14 162 66.7 0 1 22 408 237 2887 58.1 20 15 90	387 223 2725 57.6 20 14 90 28/213 21 14 162 66.7 0 1 22 5/29 408 237 2887 58.1 20 15 90 33/242

	1-19	20-29	30-39	40-49	50+
Anderson	1/1	3/3	8/8	8/11	0/2
Team	1/1	3/3	8/8	8/11	0/2
Opponents	0/0	4/4	4/5	9/17	1/2

1989 Final Regular-Season Statistics (Won 9, Lost 7)

Date	W-L	Score	Opponent	Attendance
9/10	L	51-0	Cleveland	57,928
9/17	L	41-10	at Cincinnati	53,885
9/24	W	27-14	Minnesota	50,744
10/1	W	23-3	at Detroit	43,804
10/8	·L	26-16	Cincinnati	52,785
10/15	W	17-7	at Cleveland	78,840
10/22	L	27-0	at Houston	59,091
10/29	W	23-17	Kansas City	54,194
11/5	L	34-7	at Denver	74,739
11/12	L	20-0	Chicago	56,509
11/19	W	20-17	San Diego	44,203
11/26	W	34-14	at Miami	59,936
12/3	L	23-16	Houston	40,541
12/10	W	13-0	at N.Y. Jets	41,037
12/17	W	28-10	New England	26,594
12/24	W	31-22	at Tampa Bay	29,690

Pittsburgh

244

106

117

21

66/209

31.6

2178

249.8

955

1818

113.6

500

157.4

43/220

2738

404/210

52.0

13

83/40.6

83/34.1

116/986

32/18

29

17

10

2

01 02

Opponent

323

112

34

106/229

46.3

346.8

1077

2008

125.5

498

188.8

39/229

3249

548/290 52.9

21

69/40.5

84/33.8

96/785

40/21

38

16

17

5

03 04 OT Pts

Team Statistics

Total First Downs

3rd Down: Made/Att

3rd Down Pct

Total Net Yards

Avg. Per Game

Total Plays

Avg. Per Play Net Yards Rushing

Avg. Per Game

Total Rushes

Avg. Per Game

Gross Yards

Net Yards Passing

Sarked/Yards Lost

Att/Completions

Completion Pct.

Had Intercepted

Punts/Average

Net Punting Avg.

Penalties/Yards

Touchdowns

Rushing

Passing

Returns

Fumbles/Ball Lost

Rushing

Passing

Penalty

	TD	Ru	Pa	Rt	PAT	FG	2Pt	Pts
Anderson	0	0	0	0	28/28	21/30	0	91
Hoge	8	8	0	0	0/0	0/0	0	48
Lipps	6	1	5	0	0/0	0/0	0	36
Worley	5	5	0	0	0/0	0/0	0	30
Carter	4	1	3	0	0/0	0/0	0	24
Hall	1	0	1	0	0/0	0/0	0	6
Mularkey	1	0	1	0	0/0	0/0	0	6
W. Williams	1	1	0	0	0/0	0/0	0	6
Wallace	1	1	0	0	0/0	0/0	0	6
Woodruff	1	0	0	1	0/0	0/0	0	6
Woodson	1	0	0	1	0/0	0/0	.0	6
Team	29	17	10	2	28/29	21/30	0	265
Opponents	38	15	17	5	37/38	19/27	2	326
Sacks: Lloy								20
J. Williams : Lake 1.0, 0							anes	2.0

Rushing	0				
	No.	Yds	Avg	Long	TD
Worley	195	770	3.9	38	5
Hoge	186	621	3.3	31	В
Lipps	13	180	13.8	581	1
W. Williams	37	131	3.5	13	1
Stone	10	53	5.3	32	0
Brister	27	25	0.9	15	0
Blackledge	9	20	2.2	11	0
Carter	11	16	1.5	7.	1
Wallace	5	10	2.0	5	1
Tyrrell	1	3	3.0	3	0
Strom	4	-3	-0.8	0	0
Newsome	2	-8	-4.0	0	0
Team	500	1818	3.6	58t	17
Opponents	498	2008	4.0	65t	16

icam	200	1010	3.0	301	- 41
Opponents	498	2008	4.0	65t	16
Receivin	ng				
	No.	Yds	Avg	Long	TD
Lipps	50	944	18.9	79t	5
Carter	38	267	7.0	25t	3
Hoge	34	271	8.0	22	0
Hill	28	455	16.3	53	1
Mularkey	22	326	14.8	34	1
Worley	15	113	7.5	19	0
Stone	7	92	13.1	15	0
W. Williams	6	48	8.0	15	0
Stock	4	74	18.5	27	0
Thompson	4	74	18.5	28	0
D'Shea	1	8	8.0	8	0
Brister	1	-10	-10.0	-10	0
Team	210	2662	12.7	79t	10
Opponents	290	3721	12.8	66t	17

Team	57	91	72	45	0	265	opponents	2	an are	1 12.0 0	or Th
Opponents	78	110	60	78	0	326					
Passing											
	Att		mp	Ye	5	Cmp%	TD	Int	Long	Sack/Lost	Rating
Brister	342		187	236	5	54.7	9	10	79t	45/452	73.1
Blackledge	60		22	-28	2	36.7	1	3	30	4/25	36.9
Carter	1		1	1	5	100.0	0	0	15	2/7	118.8
Strom	1		0		0	0.0	0	0	0	0/0	39.6
Team	404		210	266	2	52.0	10	13	79t	51/484	67.7
Opponents	548	11 13	290	372	1	52.9	17	21	56t	31/180	68.8

	No.	Yds	Avg	Long	TO
Woodruff	4	57	14.3	35	0
Everett	3	68	22.7	32	0
Lloyd	3	49	15.3	31	0
Woodson	3	39	13.0	39	0
Little	3	23	7.7	13	0
Griffin	1	15	15.0	15	0
Hall	1	6	5.0	6	0
Hinkle	1	4	4.0	4	0
Johnson	1	0	0.0	0	0
Lake	1	0	0.0	0	0
Team	21	261	12.4	39	0
Opponents	13	103	7.9	21	1

Newsome	82	3300	-	1.1	34	. 1	2	15	21	1
Team	83	3368	4	0.6	34	.1	9	15	57	1
Opponents	69	2793	4	0.5	33	.8	9	16	62	0
Punt F	etı	ırns		Ţ						
	R	et	FC	Y	s	Avg	'n	Long	3	TD
Woodson	2	9	2	50	7	7,1		20)	0
Hill		5	0	. 2	2	4.4		12	2	0
Lipps		4	0	2	7	6.8	Ċ	9	1	0

Yds Avg Net TB

In Lg B

	Ret	FC	Yds	Avg	Long	TD
Woodson	29	2	207	7.1	20	0
Hill	5	0	22	4.4	12	0
Lipps	4	D	27	6.8	9	0
Johnson	2	0	22	11.0	13	0
Team	40	2	278	7.0	20	0
Opponents	45	19	361	8.0	42	0
Kickoff	Ret	urn	S			

Kickoff	Retur	ns			
	No.	Yds	Avg	Long	TO
Woodson	36	982	27.3	84t	1
Stone	7	173	24.7	73	0
Thompson	4	41	10.3	15	0
J. Williams	4	31	7.8	22	0
J. Johnson	3	43	14.3	19	.0
Griffin	1	21	21.0	21	0
Hinnant	1	13	13.0	13	0
Team	56	1304	23.3	84t	1
Opponents	53	1096	20.7	42	0

Field G	oals				
	1-19	20-29	30-39	40-49	50+
Anderson	2/2	5/5	5/8	9/15	0/0
Team	2/2	5/5	5/8	9/15	0/0
Opponents	0/0	11/11	3/8	3/6	2/2

1988 Final Regular-Season Statistics (Won 5, Lost 11)

Date	W-L	Score	Opponent	Attendance
9/4	W	24-21	Dallas	56,813
9/11	L	30-29	at Washington	54,083
9/18	L	17-12	Cincinnati	56,647
9/25	L	36-28	at Buffalo	78,735
10/2	Ł	23-9	Cleveland	56,410
10/9	L	31-14	at Phoenix	53,278
10/1	6 L	34-14	Houston	52,229
10/2	3 W	39-21	Denver	49,811
10/3	0 L	24-20	at N.Y. Jets	64,862
11/6	L	42-7	at Cincinnati	56,403
11/1	3 L	27-26	Philadelphia	46,026
11/2	0 L	27.7	at Cleveland	77,131
11/2	7: W	16-10	Kansas City	42,057
12/4	W	37-34	at Houston	47,79
12/1	1 L	20-14	at San Diego	33,816
12/1	8 W	40-24	Miami	36,05

	Pittsburgh	Opponent
Total First Downs	292	319
Rushing	120	110
Passing	150	181
Penalty	22	28
3rd Down: Made/Att	78/216	98/225
3rd Down Pct.	36.1	43.6
Total Net Yards	5204	5805
Avg. Per Game	325.3	362.8
Total Plays	1030	1067
Avg. Per Play	5.1	5.4
Net Yards Rushing	2228	1864
Avg. Per Game	139.3	116.5
Total Rushes	499	516
Net Yards Passing	2976	3941
Avg. Per Game	186.0	246,3
Sacked/Yards Lost	42/331	19/145
Gross Yards	3307	4086
Att./Completions	489/226	532/309
Completion Pct.	46.2	58.1
Had Intercepted	20	20
Punts/Average	71/41.5	67/40.7
Net Punting Avg.	71/32.8	67/35.0
Penalties/Yards	99/803	79/705
Fumbles/Ball Lost	40/19	35/13
Touchdowns	36	49
Rushing	17	20
Passing	15	25
Returns	4	4

	01	02	03	04	OT	Pts
Team	85	94	47	110	0	336
Opponents	64	138	103	116	0	421

	TD	Ru	Pa	Rt	PAT	FG	2Pt	Pts
Anderson	0	0	0	0	34/35	28/36	0	118
Brister	6	6	0	0	0/0	0/0	0	36
Hoge	6	3	3	0	0/0	0/0	0	36
Lipps	6	1	5	0	0/0	0/0	0	36
Carter	5	3	2	0	0/0	0/0	0	30
Jackson	3	3	0	0	0/0	0/0	0	18
Stone	2	0	1	1	0/0	0/0	0	12
Blackledge	1	1	0	0	0/0	0/0	. 0	
Gothard	1	0	1	0	0/0	0/0	0	E
Jordan	1	0	0	1	0/0	0/0	0	E
Lockett	1	0	1	0	0/0	0/0	0	E
Thompson	1	0	1	0	0/0	0/0	0	6
W. Williams	1	0	1	0	0/0	0/0	0	Ę
Woodruff	1	0	D	1	0/0	0/0	0	
Woodson	1	0	0	1	0/0	0/0	0	
Team	36	17	15	4	34/36	28/36	1	336
Opponents	49	20	25	4	47/49	26/32	1	421

Sacks: Johnson 4.0, Nickerson 3.5, G. Williams 3.5, Carr 3.5, Jones 1.5, Reese 1.0, Woodson 0.5, Lloyd 0.5, Hinkle 0.5, Thomas 0.5,

Team 19.0, Opponents 42.0

Rushing					
	No.	Yds	Avg	Long	TD
Hoge	170	705	4.1	20	3
Williams	87	409	4.7	33	0
Jackson	74	315	4.3	29t	3
Carter	36	215	6.0	64t	3
Brister	45	209	4.6	20	6
Lipps	6	129	21.5	39t	1
Stone	40	127	3,2	11	0
Pollard	31	93	3.0	7	0
Blackledge	.8	25	3.1	10	1
Newsome	2	0	0.0	. 0	0
Team	499	2228	4.5	64t	17
Opponents	516	1864	3.6	64	20
Receivin	ng.				-7

Receivin	Receiving					
	No.	Yds	Avg	Long	TI	
Lipps	50	973	19.5	89t	1	
Hoge	50	487	9.7	40	3	
Carter	32	363	11.3	33	-	
Lockett	55	365	16.6	44	9	
Thompson	16	370	23,1	50	1	
Gothard	12	121	10.1	26	1	
Stone	11	196	17.8	72t	1	
W. Williams	11	66	6.0	21	1	
Johnson	10	237	23.7	50	1	
Jackson	9	84	9.3	24	-	
Pollard	2	22	11.0	19	-	
Hinnant	1	23	23.0	23	1	
Team	226	3307	14.6	89t	1	
Opponents	309	4086	13.2	86t	2	

Passing									
	Att	Cmp	Yds	Cmp%	TD	Int	Long	Sack/Lost	Rating
Brister	370	175	2634	47,3	11	14	89t	36/292	65.3
Blackledge	79	38	494	48.1	2	3	34	4/25	60.8
BoNo.	35	10	110	28.5	1	S	15	1/8	25.9
Carter	3	2	56	55.7	0	0	40	0/0	109.7
Lipps	2	1	13	50.0	1	1	13t	1/6	70.8
Team	489	226	3307	46.2	15	20	B9t	42/331	62.0
Opponents	532	309	4086	58.1	25	50	86t	19/145	82.5

	No.	Yds	Avg	Long	TD
Woodruff	4	109	27,3	78t	1
Woodson	4	98	24,5	29	0
Everett	3	31	10.3	29	0
Griffin	2	63	31.5	33	0
Jordan	1	28	28.0	28t	1
Carr	1	27	27.0	27	0
Gowdy	1	24	24.0	24	0
Hinkle	1	1	1,0	1	.0
Little	1	0	0.0	0	0
Nickerson	1	0	0.0	0	0
Sanchez	1	0	0.0	0	0
Team	20	381	19.1	78t	2
Opponents	20	367	18.4	75t	1

	No.	Yds	Avg	Net	TB	In.	Lg	В
Newsome	65	2950	45.4	N/A	10	9	62	0
Team	71	2950	41.5	32.8	10	9	62	6
Opponents	67	2726	40.7	35.0	3	16	63	0

Punt Returns									
	Ret	FC.	Yds	Avg	Long	TO			
Woodson	33	6	281	8.5	28	0			
Lipps	4	2	30	7.5	11	0			
Sanchez	2	4	11	5.5	6	0			
Team	39	12	322	8.3	28	0			
Opponents	40	9	418	10.5	32	0			

Kickoff F	10000	-		-	
	No.	Yds	Avg	Long	TD
Woodson	37	850	23.0	92t	1
Stone	29	610	21.0	921	1
Sanchez	4	71	17.8	19	0
Boyle	1	19	19.0	19	0
Jackson	1	10	10.0	10	0
W. Williams	1	10	10.0	10	0
Blankenship	1	5	5.0	5	0
Team	74	1575	21.3	92t	.2
Opponents	63	1351	21.4	90t	1

Field Goals								
	1-19	20-29	30-39	40-49	50+			
Anderson	1/1	11/11	9/10	6/12	1/2			
Team	1/1	11/11	9/10	6/12	1/2			
Opponents	3/3	6/7	9/10	7/10	1/2			

1987 Final Regular-Season Statistics (Won 8, Lost 7)

Date W-L Score Opponent	Attendance
3/13 W 30-17 San Francis	55,735
9/20 L 34-10 at Cleveland	d 79,543
9/27 Cancelled N.Y. Jets	(Player Strike)
10/4 W 28-12 at Atlanta	16,667
10/11 L 31-21 at L.A. Ram	s 20,219
10/18 W 21-7 Indianapoli	s 34,627
10/25 W 23-20 Cincinnati	53,692
11/1 L 35-24 at Miami	52,578
11/8 W 17-16 at Kansas C	ity 45,249
11/15 L 23-3 Houston	56,177
11/22 W 30-16 at Cincinna	ti 59,910
11/29 L 20-16 New Orlean	s 47,896
12/6 W 13-9 Seattle	48,881
12/13 W 20-16 at San Dieg	0 51,605
12/20 L 24-16 at Houston	38,683
12/26 L 19-13 Cleveland	56,394

	Pittsburgh	Opponent
Total First Downs	263	289
Rushing	114	94
Passing	126	170
Penalty	23	25
3rd Down: Made/Att	86/229	78/222
3rd Down Pct.	39.5	34.0
Total Net Yards	4410	4920
Avg. Per Game	294.0	328.0
Total Plays	973	962
Avg. Per Play	4.5	5.1
Net Yards Rushing	2144	1610
Avg. Per Game	142.9	107.3
Total Rushes	517	455
Net Yards Passing	2266	3310
Avg. Per Game	151.1	220.7
Sacked/Yards Lost	27/198	26/196
Gross Yards	2464	3506
Att./Completions	429/198	481/290
Completion Pct.	46,2	60.3
Had Intercepted	25	27
Punts/Average	82/40.2	70/39.2
Net Punting Avg.	82/31.2	70/33.4
Penalties/Yards	105/801	95/771
Fumbles/Ball Lost	37/8	41/17
Touchdowns	31	34
Rushing	11	8
Passing	13	22
Returns	7	4

Score By	Perio	ds				
	01	02	03	04	OT	Pts
Team	50	88	51	96	0	285
Opponents	45	79	77	98	0	299

	TD	Ru	Pa	Rt	PAT	FG	2Pt	Pts
Anderson	0	0	0	0	21/21	22/27	0.	87
Carter	3	0	3	0	0/0	0/0	0	18
Malone	3	3	0	0	0/0	0/0	0	18
Pollard	3	3	0	0	0/0	0/0	0	18
Abercrombie	2	2	0	0	0/0	0/0	0	17
Alston	2	0	5	0	0/0	0/0	0	12
Hall	2	0	0	2	0/0	0/0	0	12
Shell	2	0	D	2	0/0	0/0	0	12
Stallworth	2	0	2	0	0/0	0/0	0	17
Trout	0	0	0	0	10/10	0/2	0	10
BoNo.	1	1	0	.0	0/0	0/0	0	6
Clinkscales	1	0	1	0	0/0	0/0	0	
Gothard	1	0	1	0	0/0	0/0	0	E
Gowdy	1	0	0	1	0/0	0/0	0	E
Hairston	1	0	1	Ó	0/0	0/0	0	
Hoge	1	0	1	0	0/0	0/0	0	-
Jackson	1	1	D	0	0/0	0/0	0	
Lockett	1	0	1	0	0/0	0/0	0	6
Sanders	1	1	0	0	0/0	0/0	0	E
Thompson	1	0	1	Q	0/0	0/0	0	ŧ
Woodruff	1	0	0	1	0/0	0/0	0	6
Woodson	1	0	0	1	0/0	0/0	0	E
Carr	0	0	0	0	0/0	0/0	1	- 1
Team	31	11	13	7	31/31	22/29	1	285
Opponents	34	8	22	4	31/34	20/26	2	299
Sacks: Mem 3.0, Hinkle 2 1.0, J. William	we:	ather leam	5.5,	Gar Litt	y 4.0, V le 1.5, (Villis 3.0 Cole 1.0	, Car , Daw	

	No.	Yds	Avg	Long	TD
Jackson	180	696	3,9	39	1
Pollard	128	536	4.2	33	3
Abercrombie:	123	459	3.7	28t	2
Malone	34	162	4.8	421	3
Stone	17	135	7.9	51	0
Sanders	11	65	5.9	14	1
BoNo.	8	27	3.4	23	1
Collier	4	20	5.0	12	0
Newsome	5	16	8.0	16	0
Carter	5	12	2.4	4	0
Hoge	3	8	2.7	5	0
Reeder	2	8	4.0	4.	0
Team	517	2144	4.1	51	11
Opponents	455	1610	3.5	58	8

Receivil	ъ				
	No.	Yds	Avg	Long	1
Stallworth	41	521	12.7	45	
Abercrombie	24	209	8.7	24	
Thompson	17	313	18.4	63	
Sweeney	16	217	13.6	34	
Carter	16	180	11.3	26t	
Pollard	14	77	5.5	17	
Clinkscales	13	240	18.5	57	
Lee	12	124	10.3	24	
Lipps	11	164	14.9	27	
Lockett	.7	116	16.6	25	
Team	198	2464	12.4	63	1
Opponents	290	3506	12.1	52t	2

Passing									
	Att	Cmp	Yds	Cmp%	TD	Int	Long	Sack/Lost	Rating
Malone	336	156	1896	45.4	6	19	63	18/151	45.7
BoNo.	74	34	438	45.9	5	2	57	6/30	76.3
Brister	12	4	20	33.3	0	3	10	2/14	2.8
Collier	7	4	110	57.1	2	1	49	1/3	101.8
Team	429	198	2464	46.2	13	25	63	27/198	50.3
Opponents	481	290	3506	60.3	22	27	52t	26/196	74.6

	No.	Yds	Avg	Long	TO
Woodruff	5	91	18.2	33t	- 1
Half	3	29	9.7	251	1
Everett	3	22	7.3	21	0
Hinkle	3	15	5.0	8	0
Gowdy	2	50	25.0	451	1
Merriweather	2	26	13.0	15	0
Griffin	2	2	1.0	2	0
Shell	1	50	50.0	50t	1
Woodson	1	45	45.0	45t	1
Riley	1	4	4.0	4	0
Sheffield	1	2	2.0	2	0
Cole	1	0	0.0	0	0
Edwards	1	0	0.0	0	0
Williams	1	0	0.0	0	.0
Team	27	336	12.4	50t	5
Opponents	25	330	13.2	49	1

	No.	Yds	Avg	Net	TB	In	Lg	8
Newsome	64	2678	41.8	N/A	13	8	57	. 1
BruNo.	16	619	38.7	N/A	4	5	56	1
Team	82	3297	40.2	31.2	17	13	57	2
Opponents	70	2741	39.2	33.4	8	17	55	0
-					_		-	

	Ret	FC	Yds	Avg	Long	TD
Woodson	16	1	135	8.4	20	0
Lipps	7	1	46	6.6	12	0
Anderson	7	1	38	5.4	10	.0
Everett	4	2	22	5.5	11	0
Lockett	2	1	3	1.5	5	.0
Team	36	6	244	6.8	20	0
Opponents	46	7	395	8.6	44	0

	No.	Yds	Avg	Long	TO
Woodson	36	982	27.3	84t	1
Stone	7	173	24.7	73	
Thompson	4	41	10.3	15	0
J. Williams	4	31	7.8	55	0
J. Johnson	3	43	14.3	19	E
Griffin	1	21	21,0	21	0
Hinnant	1	13	13.0	13	0
Team	56	1304	23.3	84t	1
Opponents	53	1096	20.7	42	0

Field G	oals				
	1-19	20-29	30-39	40-49	50+
Anderson	0/0	8/9	4/4	8/12	2/2
Trout	0/0	0/1	0/1	0/0	0/0
Team	0/0	8/10	4/5	8/12	2/2
Opponents	0/0	6/6	10/10	4/7	0/3
	Anderson Trout Team	1-19 Anderson 0/0 Trout 0/0 Team 0/0	Anderson 0/0 8/9 Trout 0/0 0/1 Team 0/0 8/10	1-19 20-29 30-39 Anderson 0/0 8/9 4/4 Trout 0/0 0/1 0/1 Team 0/0 8/10 4/5	1.19 20-29 30-39 40-49 Anderson 0/0 8/9 4/4 8/12 Trout 0/0 0/1 0/1 0/0 Team 0/0 8/10 4/5 8/12

PITTSBURGH Steelers

1986 Final Regular-Season Statistics (Won 6, Lost 10)

Date	W-L	Score	Opponent	Attendance
9/7	L	30-0	at Seattle	51,451
9/15	L	21-10	Denver	57,305
9/21	L	31.7	at Minnesota	56,795
9/28	W	22-15	at Houston	42,001
10/5	L	27-24	Eleveland	57,327
10/13	L	24-22	at Cincinnati	54,283
10/19	L	34-0	New England	54,743
10/26	W	30-9	Cincinnati	50,815
11/2	W	27-3	Green Bay	52,831
11/9	L	16-12	at Buffalo	72,000
11/16	W	21-10	Houston	49,724
11/23	L	37-31	at Cleveland	76,452
11/30	L	13-10	at Chicago	61,425
12/7	W	27-17	Detroit	45,042
12/13	W	45-24	at N.Y. Jets	58,044
12/21	L	24-19	Kansas City	47,150

	Pittsburgh	Opponent
Total First Downs	292	303
Rushing	125	97
Passing	140	176
Penalty	27	30
3rd Down: Made/Att	86/232	81/228
3rd Down Pct.	37.1	35.5
Total Net Yards	4811	5252
Avg. Per Game	300.7	328.3
Total Plays	1075	1050
Avg. Per Play	4.5	5.0
Net Yards Rushing	2223	1872
Avg. Per Game	138.9	117.0
Total Rushes	564	471
Net Yards Passing	2588	3380
Avg. Per Game	161.8	211.3
Sacked/Yards Lost	20/159	43/289
Gross Yards	2747	3669
Att./Completions	491/238	536/311
Completion Pct.	48.5	58.0
Had Intercepted	20	20
Punts/Average	89/38.7	82/39.0
Net Punting Avg.	89/30.6	82/31.0
Penalties/Yards	104/853	108/899
Fumbles/Ball Lost	28/16	31/13
Touchdowns	35	39
Rushing	18	10
Passing	16	22
Returns	1	7

Score By	Perio	ds			-	
	01	02	03	04	OT	Pt
Team	51	83	90	77	6	30
Opponents	67	129	54	77	9	33
	_		-		-	

Score by	Letio	uə					Pollard		2 15	1.3	10	u
	01	02	03	04	OT	Pts	Reeder		5 4	2.0	3	0
Team	51	83	90	77	6	307	Team	23	38 2747	11.5	58	16
Opponents	67	129	54	77	9	336	Opponents	3	11 3669	11.8	55t	55
Passing												
	Att	-	Cmp		Yds	Cmp*	C TD	Int	Long	Sack/Lo	st	Rating
Malone	425		216	2	444	50.8	15	18	48	13/	97	62.5
Brister	60		21	- 1	291	35.0	0 0	2	58	6/	57	37.6
Campbell	4		0		0	0.0	0 0	0	0	1	/5	39.6
Newsome	2		2		12	50.0	0 1	0	12t	D	/0	108.3
Team	491		238	2	747	48.5	5 16	20	58	20/1	59	59.7
Opponents	536		311	3	669	58,0	22	20	55t	43/2	89	77.1

	TD	Ru	Pa	Rt	PAT	FG	2Pt	Pts
Anderson	D	0	0	0	32/32	21/32	0	95
Abercrombi	e 8	6	2	0	0/0	0/0	0	48
Jackson	5	5	0	0	0/0	0/0	0	30
Malone	5	5	0	0	0/0	0/0	0	30
Thompson	5	0	5	0	0/0	0/0	0	30
Erenberg	4	1	3	0	0/0	0/0	0	24
Lipps	3	2	1	0	0/0	0/0	0	18
Brister	1	1	D	0	0/0	0/0	0	8
Gothard	1	0	1	0	0/0	0/0	0	6
Sanchez	1	0	0	1	0/0	0/0	0	6
Stallworth	1	0	1	0	0/0	0/0	0	8
Sweeney	1	0	1	Q	0/0	0/0	0	6
Edwards	0	0	0	0	0/0	0/0	1	2
Team	35	18	16	1	32/34	21/32	1	307
Opponents	39	10	22	7	36/38	22/39	0	336
Sacks: Willi Nelson 5.0,								5.
Sims 1.0 Te	me	1.0	intle	n	5 Cole l	15		

	No.	Yds	Avg	Long	TD
Jackson	216	910	4.2	31	5
Abercrombie	214	877	4.1	38t	6
Erenberg	42	170	4.0	17	1
Malone	31	107	3.5	45	5
Pollard	24	86	3.6	12	0
Hughes	14	32	2.3	8	0
Reeder	6	20	3.3	6	0
Sanders	4	12	3.0	13	0
Brister	6	10	1.7	9	1
Seitz	3	2	0.7	2	0
Lipps	4	-3	-0.8	8	0
Team	564	2223	3.9	45	18
Opponents	471	1872	4.0	61t	10

Team 43.0, Opponents 20.0

ponents	471	1872	4.0	61t	10
Receivin	g				
	No.	Yds	Avg	Long	TD
ercrombie	47	395	8.4	27	2
ps	38	590	15.5	48	3
allworth	34	466	13.7	40t	1
enberg	27	217	8.0	19	3
eeney	21	337	16.0	58	1
thard	21	246	11.7	34	1.
ompson	17	191	11.2	20	5
ckson	17	176	9.9	28	0
ighes	10	98	9.8	22	0
nders	2	19	9.5	10	0
llard	2	15	7.5	10	0
eder	5	-4	0.5	3	0
am	238	2747	11.5	58	16
ponents	311	3669	11.8	55t	22

Interceptions									
	No.	Yds	Avg	Long	TO				
Sanchez	3	71	23.7	671	1				
Williams	3	44	14.7	25	0				
Shell	3	29	9.7	17	0				
Woods	3	26	8.7	23	0				
Clayton	3	18	6.0	14	0				
Hinkle	3	7	2.3	6	0				
Merriweather	2	14	7.0	11	0				
Swain	0	9	1,0	1	0				
Team	20	218	10.9	67t	1				
Opponents	20	244	12.2	37t	2				

•	-	_		-	_	_	
No.	Yds	Avg	Net	TB	In	Lg	E
86	3447	40.1	N/A	11	18	64	1
3	0	0.0	0	0	0	0	0
89	3447	38.7	30.6	11	18	54	97.6
82	3194	39.0	31.0	7	17	69	(
	86 3 89	86 3447 3 0 89 3447	86 3447 40.1 3 0 0.0 89 3447 38.7	86 3447 40.1 N/A 3 0 0.0 0 89 3447 38.7 30.6	86 3447 40.1 N/A 11 3 0 0.0 0 0 89 3447 38.7 30.6 11	86 3447 40.1 N/A 11 18 3 0 0.0 0 0 0 89 3447 38,7 30.6 11 18	

runt keturns									
	Ret	FC	Yds	Avg	Long	TD			
Woods	33	12	294	8.9	41	0			
Lipps	3	1	16	5.3	10	0			
Team	36	13	310	8.6	41	0			
Opponents	34	14	364	10.7	44	0			

	No.	Yds	Avg	Long	TD
Sanchez	25	591	23,6	64	0
Elder	21	425	20,2	36	0
Sanders	8	148	18.5	29	0
Reeder	4	52	13.0	17	0
Hughes	2	16	8.0	16	0
Seitz	2	25	12.5	14	0
Merriweather	1	27	0.55	27	0
Woods	1	17	17.0	17	0
Rostosky	1	3	3,0	3	0
Sweeney	1	D	0.0	0	0
Team	66	1304	19.8	64	0
Opponents	56	1362	24.3	100t	3

Field Goals										
	1-19	20-29	30-39	40-49	50+					
Anderson	0/1	6/7	6/7	9/14	0/3					
Team	0/1	6/7	6/7	9/14	0/3					
Opponents	2/2	6/10	7/11	7/13	0/3					

1985 Final Regular-Season Statistics (Won 7, Lost 9)

Date	W-L	Score	Opponent	Attendance
9/8	W	45-3	Indianapolis	55,279
9/16	L	17-7	at Cleveland	79,042
9/22	W	20-0	Houston	58,752
9/30	L	37-24	Cincinnati	59,541
10/6	L	24-20	at Miami	72,820
10/13	L	27-13	at Dallas	62,932
10/20	W	23-10	St. Louis	56,478
10/27	L	26-21	at Cincinnati	55,421
11/3	W	10-9	Cleveland	51,976
11/10	W	36-28	at Kansas City	46,126
11/17	W	30-7	at Houston	45,977
11/24	L	30-23	Washington	59,293
12/1	L	31-23	Denver	56,797
12/8	L	54-44	at San Diego	52,098
12/15	W	30-24	Buffalo	35,953
12/21	L	28-10	at N.Y. Giants	66,785

	TD	Ru	Pa	Rt	PAT	FG	2Pt	Pts
Anderson	0	0	D	0	40/40	33/42	0	139
Lipps	15	1	12	2	0/0	0/0	0	90
Abercrombi	e 9	7	2	D	0/0	0/0	0	54
Stallworth	5	0	5	D	0/0	0/0	0	30
Erenberg	3	0	3	0	0/0	0/0	0	18
Pollard	3	3	0	D	0/0	0/0	0	18
Woodley	2	2	0	0	0/0	0/0	0	12
Malone	1	1	0	0	0/0	0/0	0	6
Thompson	1	0	1	0	0/0	0/0	0	6
Merriweath	er1	0	0	1	0/0	0/0	0	6
Team	40	14	23	3	40/40	33/42	0	379
Opponents	43	19	18	6	39/40	19/25	D	355
Sacks: Will	s 5.5	, Hir	ikle	5.0,	Metriw	eather	4.0,	Gary
3.0, Goodm	an 3	.0,0	ole 3	.0,	Catano	3.0, Du	nn Z	.5,
Team 2.0, C	arr 1	D, N	elso	n 1	D, Little	1.0, W	ood:	\$
1.0, Sims 1	O, Te	am :	36.0	, 0;	ponen	ts 33.0		

	No.	Yds	Avg	Long	TE
Woodruff	5	80	16.0	33	0
Williams	-4	47	11.8	29	
Shell	4	40	10.0	25	0
Merriweather	2	36	18.0	35t	3
Swain	5	4	2.0	4	0
Little	2	0	0.0	3	.0
Cole	1	4	4.0	4.	(
Team	20	211	10.6	35t	0
Opponents	27	409	15.2	57t	5

No. Yds Avg Net TB In Lg B Newsome 78 3088 39.6 N/A 7 17 59 0 Team 1 0 0.0 0.0 0 0 0 0 0 0 0 0 1 1 1 7 17 59 1 1 1 1 0

Ret FC Yds

Avg Long TD

36 2 437 12.1 71t 2

	Pittsburgh	Opponent
Total First Downs	315	273
Rushing	125	105
Passing	165	144
Penalty	25	24
3rd Down: Made/Att	92/237	71/207
3rd Down Pct.	38.8	34.3
Total Net Yards	5350	4659
Avg. Per Game	334.4	291.2
Total Plays	1086	990
Avg, Per Play	4.9	4.7
Net Yards Rushing	2177	1876
Avg. Per Game	136.1	117.3
Total Rushes	541	470
Net Yards Passing	3173	2783
Avg. Per Game	198.3	173.9
Sacked/Yards Lost	33/224	36/305
Gross Yards	3397	3088
Att./Completions	512/254	484/287
Completion Pct.	49.6	59.3
Had Intercepted	27	20
Punts/Average	79/39.1	86/40,9
Net Punting Avg.	79/32.5	86/32.9
Penalties/Yards	85/665	89/679
Fumbles/Ball Lost	31/9	34/14
Touchdowns.	40	43
Rushing	14	19
Passing	23	18
Returns	3	5

	No.	Yds	Avg	Long	TE
Pollard	233	991	4,3	56	3
Abercrombie	227	851	3.8	32t	7
Malone	15	80	5.3	25	1
Woodley	17	71	4.2	13	2
Erenberg	16	67	4.2	12	(
Spencer	13	56	4.3	11	. 0
Campbell	9	28	3.1	14	I
Morse	8	17	2.1	9	
Lipps	3	16	5.3	151	3
Team	541	2177	4.0	56	14
Opponents	470	1876	4.0	77t	15
Receivin	g				
Receivin	_				
	No.	Yds	Avg	Long	
Stallworth	No. 75	937	12.5	41	5
Stallworth Lipps	No. 75 59	937 1134	12.5	41 51	12
Stallworth Lipps Erenberg	No. 75 59 33	937 1134 326	12.5 19.2 9.9	41 51 35	12
Stallworth Lipps Erenberg Pollard	No. 75 59	937 1134 326 250	12.5 19.2 9.9 10.4	41 51 35 20	12
Stallworth Lipps Erenberg Pollard	No. 75 59 33	937 1134 326	12.5 19.2 9.9	41 51 35	12
Stallworth Lipps Erenberg Pollard Abercrombie	No. 75 59 33 24	937 1134 326 250	12.5 19.2 9.9 10.4	41 51 35 20	12
Stallworth Lipps Erenberg Pollard Abercrombie Sweeney	No. 75 59 33 24 24	937 1134 326 250 209	12.5 19.2 9.9 10.4 8.7	41 51 35 20 27	12
Stallworth Lipps Erenberg Pollard Abercrombie Sweeney Thompson	No. 75 59 33 24 24	937 1134 326 250 209 234	12.5 19.2 9.9 10.4 8.7 14.6	41 51 35 20 27 69	12 0
Stallworth Lipps Erenberg Pollard Abercrombie Sweeney Thompson Gothard	No. 75 59 33 24 24 16 B	937 1134 326 250 209 234 138	12.5 19.2 9.9 10.4 8.7 14.6 17.3	41 51 35 20 27 69 42	12 0
Stallworth Lipps Erenberg Pollard Abercrombie Sweeney Thompson Gothard Cunningham	No. 75 59 33 24 24 16 8 6	937 1134 326 250 209 234 138 83	12.5 19.2 9.9 10.4 8.7 14.6 17.3 13.8	41 51 35 20 27 69 42 24	12 12 12 12 12 12 12 12 12 12 12 12 12 1
Stallworth Lipps Erenberg Pollard Abercrombie Sweeney Thompson Gothard Cunningham Spencer Team	No. 75 59 33 24 24 16 8 6 6	937 1134 326 250 209 234 138 83 61	12.5 19.2 9.9 10.4 8.7 14.6 17.3 13.8 10.2	41 51 35 20 -27 69 42 24 17	12 00 00 00 00 00 00 00 00 00 00 00 00 00

Woods	13	S	46	3.5	10	0
Team	49	4	483	9.9	71t	5
Opponents	43	8	380	8.8	31	0
Kickoff	Retur	ns				
	No.		/ds	Avg	Long	TD
Spencer	27	E	17	22.9	40	0
Erenberg	21	4	41	21.0	35	0
Lipps	13	- 2	37	18.2	24	0
Washington	3		34	11.3	14	0
Tuggle	1		8	8.0	8	0
Team	65	13	37	20.6	40	0
Opponents	65	15	66	24.1	95	0

	1-19	20-29	30-39	40-49	50+
Anderson	1/1	12/13	14/15	5/9	1/4
Team	1/1	12/13	14/15	5/9	1/4
Opponents	2/2	2/3	11/12	4/5	0/3

Score By Periods

01 02 03 04 07 Pts
Team 58 134 83 104 0 379
Opponents 72 129 53 101 0 355

Passing									
	Att	Cmp	Yds	Cmp%	TD	Int	Long	Sack/Lost	Rating
Malone	233	117	1428	50.2	13	7	45t	10/80	75.6
Woodley	183	94	1357	51,4	5	14	69	13/84	54.7
Campbell	96	43	612	44.8	4	6	51	10/60	53.7
Team	512	254	3397	49.6	23	27	69	33/224	64.0
Opponents	484	287	3088	59.3	18	20	75t	36/305	73.3

Campbell

PITTSBURGH Steelers

1984 Final Regular-Season Statistics (Won 9, Lost 7)

Date	W-L	Score	Opponent	Attendance
9/2	L	37-27	Kansas Eity	56,709
9/6	W	23-17	at N.Y. Jets	70,564
9/15	W	24-14	L.A. Rams	58,104
9/23	L	20-10	at Cleveland	77,312
10/1	W	38-17	Eincinnati	57,098
10/7	L	31-7	Miami	59,103
10/14	W	20-17	at San Francisco	59,110
10/21	L	17-16	at Indianapolis	60,026
10/28	W	35-10	Atlanta	55,971
11/4	W	35-7	Houston	48,892
11/11	L	22-20	at Cincinnati	52,497
11/19	L	27-24	at New Orleans	66,005
11/25	W	52-24	San Diego	55,586
12/2	L	23-20	at Houston	39,786
12/9	W	23-20	Cleveland	55,825
12/16	W	13-7	L.A. Raiders	83,056

	Pittsburgh	Opponen
Total First Downs	302	282
Rushing	117	87
Passing	167	167
Penalty	18	28
3rd Down: Made/Att	92/227	75/225
3rd Down Pct.	40.5	33.3
Total Net Yards	5420	4916
Avg. Per Game	338.8	307,3
Total Plays	1052	1016
Avg. Per Play	5.2	4.8
Net Yards Rushing	2179	1617
Avg. Per Game	136.2	101.1
Total Rushes	574	454
Net Yards Passing	3241	3299
Avg. Per Game	202,6	206.2
Sacked/Yards Lost	35/278	47/390
Gross Yards	3519	3689
Att./Completions	443/240	515/299
Completion Pct.	54.2	58.1
Had Intercepted	25	31
Punts/Average	70/41.2	90/42.4
Net Punting Avg.	70/34.7	90/32.5
Penalties/Yards	112/948	107/945
Fumbles/Ball Lost	40/15	30/11
Touchdowns	45	35
Rushing	13	12
Passing	25	19
Returns	7	4

	01	02	03	04	OT	Pts
Team	50	147	95	95	0	387
Opponents	26	105	69	107	3	310

Att Cmp

272

156

443

147

85 1273

> 8 109

240 3519

Yds Cmp%

2137

TD Int Long

16 17 61t

19

54.0

53.3 1

54.2 25 25

	TD	Ru	Pa	Rt	PAT	FG	2Pt	Pts
Anderson	0	0	0	0	45/45	24/32	D	117
Stallworth	11	0	11	0	0/0	0/0	0	66
Lipps	11	1	9	1	0/0	0/0	0	68
Pollard	6	6	0	D	0/0	0/0	0	36
Erenberg	3	2	1	0	0/0	0/0	.0	18
Malone	3	3	0	0	0/0	0/0	0	18
Thompson	3	0	3	0	0/0	0/0	0	18
Washington	1.2	D	-0	5	0/0	0/0	0	12
Woodruff	5	0	0	5	0/0	0/0	0	12
Abercromb	e 1	1	0	0	0/0	0/0	0	8
Shell	1	0	0	1	0/0	0/0	0	8
Cunningha	m 1	0	1	0	0/0	.0/0	0	8
Hinkle	1	0	0	1	0/0	0/0	D	E
Team	45	13	25	7	45/45	24/32	0	387
Opponents	35	12	19	4	34/35	22/28	0	310
Sacks: Men	riwea	ther	15.0	*, E	Nelson	7.0, Hi	nkle:	5.5,
					2.5, Co			

	No.	Yds	Avg	Long	TD
Pollard	213	851	4.0	52	6
Abercrombie	145	610	4.2	31	1
Erenberg	115	405	3.5	31t	2
Corley	18	68	4.9	23	0
Veals	31	87	2.8	9	0
Lipps	3	71	23.7	36t	1
Malone	25	42	1.7	13t	3
Gillespie	7	18	2.6	9	0
Woodley	11	14	1.3	7	0
Spencer	1	0	0.0	0	0
Colquitt	1	0	0.0	0	0
Capers	.1	-3	-3.0	-3	0
Campbell	3	-5	-5.0	.5	0
Team	574	2179	3.8	52	13
Opponents	454	1617	3.6	31	12

	No.	Yds	Avg	Long	TD
Stallworth	80	1395	17.4	51	11
Lipps	45	860	19.1	80t	9
Erenberg	38	358	9.4	25	1
Pollard	21	186	8.9	18	C
Thompson	17	291	17.1	59	3
Abercrombie	16	135	8.4	59	0
Capers	7	81	11.6	19	.0
Kolodziejski	5	59	11.8	22	0
Cunningham	4	54	16,0	29	.1
D. Nelson	2	31	15,5	19	0
Sweeney	5	25	12.5	16	0
Gamity	2	22	11.0	12	0
Gillespie	1	12	12.0	12	0
Team	240	3519	14.7	80t	25
Opponents	299	3689	12.3	68	19

25t

80t

Sack/Lost

25/211

35/278

73.4

71.3

75.6

Scorin	g							
	TD	Ru	Pa	Rt	PAT	FG	2Pt	Pts
Anderson	0	0	0	0	45/45	24/32	D	117
Stallworth	11	0	11	0	0/0	0/0	0	66
Lipps	11	1	9	1	0/0	0/0	0	66
Pollard	6	6	0	D	0/0	0/0	0	36
Erenberg	3	2	1	0	0/0	0/0	.0	18
Malone	3	3	0	0	0/0	0/0	0	18
Thompson	3	0	3	0	0/0	0/0	0	18
Washington	1.2	D	-0	5	0/0	0/0	0	12
Woodruff	5	0	0	5	0/0	0/0	0	12
Abercrombi	e 1	1	0	- 0	0/0	0/0	0	6
Shell	1	0	0	1	0/0	0/0	0	6
Cunninghar	n 1	0	1	0	0/0	.0/0	0	6
Hinkle	1	0	0	1	0/0	0/0	D	6
Team	45	13	25	7	45/45	24/32	0	387
Opponents	35	12	19	4	34/35	22/28	0	310
Sacks: Men Willis 5.0, G								-
2.0, Little 1.								44.13

	No.	Yds	Avg	Long	TD
Shell	?	61	8.7	52t	1
Washington	6	138	23.0	69t	2
Woodruff	5	56	11.2	42t	1
Hinkle	3	77	25.7	43	0
E. Williams	3.	49	16.3	44	0
Merriweather	2	9	4.5	В	0
Woods	2	0	0.0	0	0
C. Brown	1	31	31.0	31	0
Cole	1	12	12.0	12	0
Clayton	1	0	0.0	0	0
Team	31	433	14.0	69t	4
Opponents	25	371	14.8	70	1

	No.	Yds	Avg	Net	TB	In	Lg	В
Colquitt	70	2883	41.2	34.7	5	21	62	0
Team	70	2883	41.2	34.7	5	21	62	0
Opponents	90	3818	42.4	32.5	10	13	60	0

Punt Re	Ret	FC	Yds	Avg	Long	TD
Woods	33	12	294	8.9	41	0
Lipps	3	1	16	5.3	10	0
Team	36	13	310	8.6	41	0
Opponents	34	14	364	10.7	44	0

Kickoff	Retur	ns			
	No.	Yds	Avg	Long	TD
Erenberg	28	575	20.5	47	0
Spencer	18	373	20.7	40	0
Veals	4	40	10.0	18	0
Corley	1	15	15,0	15	0
Gillespie	1	12	12.0	12	0
C. Brown	1	11	11.0	11	0
CataNo.	1	0	0.0	0	0
Team	54	1026	19.0	47	0
Opponents	61	1338	21.9	971	1

Field Goals								
	1-19	20-29	30-39	40-49	50+			
Anderson	0/0	8/9	6/9	8/11	2/3			
Team	0/0	8/9	6/9	8/11	2/3			
Opponents	2/2	5/5	8/10	6/9	1/2			

1983 Final Regular-Season Statistics (Won 10, Lost 6)

PAT

FG 2Pt Pts

Colquitt

Woods

Team

T. Harris

Date	W-L	Score	Opponent	Attendance
9/4	L	14-10	Denver	58,233
9/11	W	25-21	at Green Bay	58,154
9/18	W	40-28	at Houston	44,150
9/25	L	28-23	New England	58,282
10/2	W	17-10	Houston	56,901
10/10	W	24-14	at Cincinnati	56,086
10/16	W	44-17	Cleveland	59,263
10/23	W	27-21	at Seattle	61,615
10/30	W	17-12	Tampa Bay	57,468
11/6	W	26-3	San Diego	58,191
11/13	W	24-13	at Baltimore	57,319
11/20	L	17-14	Minnesota	58,417
11/24	L	45-3	at Detroit	77,724
12/4	L	23-10	Cincinnati	55,832
12/10	W	34-7	at N.Y. Jets	53,996
12/18	L	30-17	at Cleveland	72,313

Pittsburgh

312

156

141

15

99/231

42.9

5014

3134

1075

4.7

2610

163.1

614

2404

150.3

52/350

2754

Oppone

278

100

27

77/216

4728

295.5

1006

4.7

1833

114.6

509

2895

180.9

50/361

3256

Team Statistics

Total First Downs

3rd Down: Made/Att

3rd Down Pct.

Total Net Yards

Avg. Per Game

Total Plays

Avg. Per Play

Avg. Per Game

Total Rushes

Avg. Per Game

Gross Yards

Opponents

Net Yards Rushing

Net Yards Passing

Sacked/Yards Lost

Rushing

Passing

Penalty

233	Anderson	D	0	0	0	38/39	27/31	0	119
154	Abercrombie	7	4	3	0	0/0	0/0	0	42
150	F. Harris	7	5	2	0	0/0	0/0	0	42
282	Sweeney	5	0	5	0	0/0	0/0	0	30
901	Pollard	4	4	0	0	0/0	0/0	0	24
086	Stoudt	4	4	0	0	0/0	0/0	0	24
263	Cunningham	3	0	3	0	0/0	0/0	0	18
515	Hinkle	1	0	0	1	0/0	0/0	0	6
468	Woods	1	0	0	1	0/0	0/0	0	6
191	Johnson	1	0	0	1	0/0	0/0	0	6
319	Clayton	1	0	0	1	0/0	0/0	0	6
117	Merriweathe	11	0	0	1	0/0	0/0	0	6
224	Capers	1	0	1	0	0/0	0/0	0	6
332	Best	1	0	0	1	0/0	0/0	0	6
996	Blount	1	0	0	1	0/0	0/0	0	6
313	Garrity	1	0	1	0	0/0	0/0	0	6
	Kohrs	0	0	0	0	0/0	0/0	1	2
	Team	39	17	15	7	32/33	25/30	1	321
ent	Opponents	37	14	19	4	36/37	15/20	0	303
	Sacks: Willis	14	.0,6	ary 7	2.5,	Dunn 6	.O. Cole	5.0,	
	Lambert 4.0,	Ne	Ison	3.0,	Be	asley 2	.5, River	ra 2.	0,
	Clauton 2.0.	Kot	ors 1	5.6	nod	man 1	D. Wood	truff	1.0

Scoring

TD Ru Pa Rt

	No.	Yds	Avg	Long	TE
Woods	5	53	10.6	31	(
Shell	5	18	3.6	18	0
Blount	4	32	8.0	21	0
Woodruff	3	85	28.3	47	0
Johnson	3	84	28.0	341	1
Merriweather	3	55	18.3	31t	1
Lambert	2	-1	-0.5	0	C
Clayton	1	70	70.0	70t	1
Washington	1	25	25.0	25	0
Hinkle	1	14	14.0	14t	1
Team	28	435	15.5	70t	4
Opponents	23	252	11.0	41t	2

Yds Avg Net TB

88 3615 41.1 33.1 14 10 61 0

80 3352 41.9 35.0

80 3352 41.9 35.0

n 12 4.0 6 0

Ret FC Yds Avg

43 9 363 8.4 57 0

5 n 45 9.2 13 0

3

51

In Lg B

TD Long

7 20 58 0

7 20 58 0

8.3

0/0 0/0 D. 0/0 D/D 1 2 5 7 32/33 25/30 1 321 9 4 36/37 15/20 0 303 7.5, Dunn 6.0, Cole 5.0, O, Beasley 2.5, Rivera 2.0, Goodman 1.0. Woodruff 1.0. Merriweather 0.5, Team 50.0, Opponents 52.0

Rushing			-	_	_
	No.	Yds	Avg	Long	TD
F. Harris	279	1007	3.6	19	5
Pollard	135	608	4.5	32	4
Stoudt	77	479	5.2	53	4
Abercrombie	112	446	4.0	50t	4
Hawthorne	5	47	9.4	20	0
T. Harris	2	15	7.5	10	0
Odom	2	?	3.5	4	0
Bradshaw	8	?	0.9	2	0
Sweeney	3	5	1.7	2	0
Team	514	2610	4.3	50t	17
Opponents	509	1833	3.6	30	14

Opponents	44	5 418	9.5	81t	1
Kickoff	Retu	rns			
	No.	Yds	Avg	Long	TD
Odom	39	758	19.4	35	0
T. Harris	18	289	16.1	32	0
Bingham	1	15	15.0	15	0
Kohrs	1	6	6.0	6	0
Team	59	1068	18.1	35	0
Opponents	65	1507	23.2	97t	1

Att./Lompletions		409	1/211		4421	238	
Completion Pct.	Completion Pct.				53.2		
Had Intercepted	23			28			
Punts/Average		80/	41.9		88/4	1.1	
Net Punting Avg.		80/	35.0		88/3	3.1	
Penalties/Yards		99	836		96/7	282	
Fumbles/Ball Lost		42/20			34/17		
Touchdowns		3	39		37	7	
Rushing		d	17		1	4	
Passing		1	15		15	9	
Returns			7		4		
Score By Per	rio	ds		T			
-	01	02	03	04	OT	Pts	
Team	95	105	30	125	0	355	

80

78 72 73

	No.	Yds	Avg	Long	TD
Sweeneg	39	577	14.8	42	5
Cunningham	35	442	12.6	25	3
F. Harris	34	278	8.2	291	2
Abercrombie	26	391	15.0	51t	3
Hawthome	19	300	15.8	52	.0
Gamity	19	279	14.7	38	1
Pollard	16	127	7.9	17	0
Capers	10	185	18.5	36	1
Stallworth	8	100	12.5	20	0
Skansi	3	39	13.0	21	0
Rodgers	2	36	18.0	25	0
Team	211	2754	13.1	52	15
Opponents	238	3256	13.7	76t	19

	1-19	20-29	30-39	40-49	50+
Anderson	2/2	8/9	9/10	8/10	0/0
Team	2/2	8/9	9/10	8/10	0/0
Opponents	1/1	6/7	6/6	2/5	0/1

Passing									
	Att	Cmp	Yds	Cmp%	TD	Int	Long	Sack/Lost	Rating
Staudt	381	197	2553	51.7	12	21	52	51/339	60.6
Malone	20	9	124	45.0	1	2	38	1/11	42.5
Bradshaw	8	5	77	62.5	2	0	24	0/0	133.9
Team	409	211	2754	51.6	15	23	52	52/350	61.9
Opponents	447	238	3256	53.2	19	28	76t	50/361	64.9

1982 Final Regular-Season Statistics (Won 6, Lost 3)

Date	W-L	Score	Opponent	Attendance
9/13	W	36-28	at Dallas	63,431
9/19	W	26-20	Cincinnati	53,973
9/26	Can	celled	N.Y. Giants*	
10/3	Can	celled	at Denver*	
10/11	Can	celled	Philadelphia*	
10/17	Can	celled	at Washington	
10/31	Can	celled	at Cincinnati*	
11/7	Can	celled	Houston*	
11/14	Can	celled	NY Jets*	
11/21	W	24-10	at Houston	42,338
11/28	L	16-0	at Seattle	55,553
12/5	W	35-14	Kansas City	52,090
12/12	L	13-0	at Buffalo	58,391
12/19	L	10-9	at Cleveland	67,139
12/26	W	37-14	New England	50,515
1/2	W	37-21	Cleveland	52,312

PITTSBURGH Steelers

	TD	Ru	Pa	Rt	PAT	FG	2Pt	Pts
Anderson	0	0	0	0	22/23	10/12	0	52
Stallworth	.7	0	7	0	0/0	0/0	0	42
Smith	4	0	4	0	0/0	0/0	0	24
Hawthorne	3	0	3	0	0/0	0/0	0	18
Cunninghar	n 2	0	2	0	0/0	0/0	0	12
Pollard	.2	2	0	0	0/0	0/0	0	12
Harris	.2	2	0	0	0/0	0/0	0	12
Abererombi	e 2	2	0	0	0/0	0/0	0	12
Thomton	1	1	0	0	0/0	0/0	0	E
Pinney	1	0	1	()	0/0	0/0	0	E
Rodgers	1	0	0	1	0/0	0/0	0	6
Team	0	0	0	D	0/0	0/0	1	- 2
Team	25	17	7	1	22/23	10/12	1	204
Opponents	17	5	12	0	17/17	9/14	0	148
Sacks: Bear	sley	6.0,	Dun	n 6.	D, Cole	5.0, La	mbe	rt
4.0, Ham 3.	0, To	ews	25,	Kat	vrs 2.0,	Goodn	ian 1	.5,
Shell 1.0, H	inkle	1.0	Wo	odru	iff. 1.0.	Willis 1	D.	

		No.	Yds	Avg	Long	TD
Woodruff		5	53	10.6	30	0
Shell		5	27	5.2	18	0
Johnson		2	5	25	5	0
Toews		1	20	20.0	20	0
Woods		1	12	12.0	15	0
Lambert		1	6	6.0	5	0
Ham		1	2	2.0	2	0
Blount		1	2	2.0	2	0
Team		17	127	7.5	30	0
Opponents		16	168	10.5	28	0
Puntin	g					
	No.	Yds	Avg	Net 1	B In	Lg B

	Pittsburgh	Opponent
Total First Downs	171	174
Rushing	69	92
Passing	91	142
Penalty	11	14
3rd Down: Made/Att	47/121	47/126
3rd Down Pct.	39.0	37.3
Total Net Yards	2970	2874
Avg. Per Game	330.0	319.3
Total Plays	583	599
Avg. Per Play	5.1	4.8
Net Yards Rushing	1187	762
Avg. Per Game	131.9	84.7
Total Rushes	289	236
Net Yards Passing	1783	2112
Avg. Per Game	198.1	234.7
Sacked/Yards Lost	19/139	34/273
Gross Yards	1922	2385
Att./Completions	275/141	329/176
Completion Pct.	51.3	53,5
Had Intercepted	16	17
Punts/Average	49/40.4	53/38.1
Net Punting Avg.	49/35.1	53/30.6
Penalties/Yards	59/459	44/345
Fumbles/Ball Lost	18/?	17/8
Touchdowns	25	17
Rushing	3	5
Passing	17	12

	No.	Yds	Avg	Long	TD
Harris	140	604	4.3	21	2
Pollard	62	238	3.8	18	2
Abercrombie	21	100	4.8	34	2
Davis	24	72	3.0	9	0
Hawthome	15	68	4.5	11	0
Thornton	6	33	5.5	13	1
Stoudt	11	28	2,5	8	D
Swann	1	25	25.0	25	Ò
Bradshaw	8	10	2.3	6	0
Stallworth	1	9	9.0	9	0
Team	289	1187	4.1	34	7
Opponents	236	762	3.2	33	5
Receivin		-		-	

	Ret	FC	Yds	Avg	Long	TD
Sydnor	22	3	172	7.8	21	0
Woods	13	5	142	10.9	50	0
Merriweather	1	0	3	3,0	3	0
Team	36	5	317	8.8	21	0
Opponents	28	4	182	6.5	17	0
-		_	_	_	_	_

49 1981 40.4 35.1 Opponents 53 2019 38.1 30.6

	ricesourgn	upponent
Total First Downs	171	174
Rushing	69	92
Passing	91	142
Penalty	11	14
3rd Down: Made/Att	47/121	47/126
3rd Down Pct.	39.0	37.3
Total Net Yards	2970	2874
Avg. Per Game	330.0	319.3
Total Plays	583	599
Avg. Per Play	5.1	4.8
Net Yards Rushing	1187	762
Avg. Per Game	131.9	84.7
Total Rushes	289	236
Net Yards Passing	1783	2112
Avg. Per Game	198.1	234.7
Sacked/Yards Lost	19/139	34/273
Gross Yards	1922	2385
Att/Completions	275/141	329/176
Completion Pct.	51.3	53,5
Had Intercepted	16	17
Punts/Average	49/40.4	53/38.1
Net Punting Avg.	49/35.1	53/30.6
Penalties/Yards	59/459	44/345
Fumbles/Ball Lost	18/7	17/8
Touchdowns	25	17
Rushing	7	5
Passing	17	12
Returns	1	6

(Catt)	203	TTOL	4.4	24	
Opponents	236	762	3.2	33	5
Receivin	g				
	No.	Yds	Avg	Long	TD
Harris	31	249	8.0	20	0
Stallworth	27	441	16.3	741	7
Cunningham	21	277	13.2	31	2
Swann	18	265	14.7	60	0
Smith	17	387	22,8	51	4
Hawthorne	12	182	15,2	461	3
Pollard	6	39	6.5	11	0
Sweeney	5	50	10.0	17	0
Abercrombie	1	14	14.0	14	0
Davis	1	11	11.0	11	0
Thornton	1	4	4.0	4	0
Pinney	1	3	3.0	31	1
Team	141	1922	13.6	74t	17

	No.	Yds	Avg	Long	TD
Bohannon	14	329	23.5	57	0
Abercrombie	7	139	19.9	45	0
French	5	38	19.0	56	0
Sydnor	2	37	18.5	20	0
Moser	1	18	18.0	18	0
Donnalley	1	8	B.0	8	0
Swann	1	0	0.0	0	0
Team	28	569	20.3	57	0
Opponents	36	821	22.8	39	0

nusning			C-		2		
Passing		17			12		
Returns	1			6			
Score By	Perio	ds					
	01	02	03	04	OT	Pts	
Team	47	54	38	59	6	204	
Opponents	13	43	38	52	0	146	

	1-19	20-29	30-39	40-49	50+
Anderson	0/0	4/4	1/2	5/5	0/1
Team	0/0	4/4	1/2	5/5	0/1
Opponents	0/0	2/2	4/5	2/5	1/2

Passing						3			
	Att	Cmp	Yds	Cmp%	TD	Int	Long	Sack/Lost	Rating
Bradshaw	240	127	1768	52.9	17	11	74t	18/131	81.4
Stoudt	35	14	154	40,0	0	5	24	1/8	14.2
Team	275	141	1922	51.3	17	16	74t	19/139	70.3
Opponents	329	176	2385	53.5	12	17	75t	34/273	67.5

1981 Final Regular-Season Statistics (Won 8, Lost 8)

Date	W-L	Score	Opponent	Attendance
9/6	L	37-33	Kansas City	53,305
9/10	L	30-10	at Miami	74,190
9/20	W	38-10	NY Jets	52,973
9/27	W	27-21	New England	53,344
10/4	W	20-6	at New Orleans	64,578
10/11	W	13-7	Eleveland	53,255
10/18	L	34-7	at Cincinnati	57,090
10/26	W	26-13	Houston	52,732
11/1	L	17-14	San Francisco	52,878
11/8	L	24-21	at Seattle	59,058
11/15	W	34-20	at Atlanta	57,485
11/22	W	32-10	at Cleveland	77,958
11/29	W	24-0	Los Angeles	51,854
12/7	L	30-27	at Dakland	51,769
12/13	L	17-10	Cincinnati	50,623
12/20	L	21-20	at Houston	41,056

12/7 L 30-27		at Dakland	51,769			
12/13	L	17-10	Cincinnati	50,623		
12/20	L 21-20		at Houston	41,056		
Tear	n St	atisti	CS			
			Pittsburgh	Opponent		
Total Fir	st Do	wns	318	323		
Rushing			137	114		
Passing			156	181		
Penalty			25	28		
3rd Daw	in:Ma	de/Att	83/203	90/231		
3rd Dow	in Pct		40.9	39.0		
Total Ne	t Yard	ls	5598	5652		
Avg. Per	Gam	e	349.9	353.3		
Total Pla	Total Plays		1042	1084		
Avg. Per Play		5.4	5.2			

148.3

554

201,6 27/231

3457

461/247 53.6

116.8

500

236,4

40/325

4107

542/302

Yds Cmp%

17 33.3 0 19 901

54.3

51.1

53.6 25

55.5

22 14

22

0 17

2887

201

45 553

247 3457

302 4107

55.5

Net Yards Rushing

Net Yards Passing

Sacked/Yards Lost

Att. Completions

Completion Pct. Had Intercepted

Avg. Per Game

Total Rushes

Avg. Per Game

Gross Yards

Punts/Average		84/		78/4	2.1		
Net Punting Avg	Net Punting Avg.				78/35.8		
Penalties/Yards	Penalties/Yards			13	112/960		
Fumbles/Ball Li	39		31/16				
Touchdowns		- 4	17		35	5	
Rushing	Rushing		21	10			
Passing	Passing				22		
Returns	Returns		1		-3		
Score By	Perio	ds					
	01	02	03	04	OT	Pts	
Team	90	97	84	79	6	356	
Opponents	33	97	58	109	3	297	

	Q1	02	03	04	01	Pts
Team	90	97	84	79	6	356
Opponents	33	97	58	109	3	297

Att Cmp

370

88

3

461

544

Bradshaw

Malone

Stoudt

Team

Opponents

	TD	Ru	Pa	Rt	PAT	FG	2Pt	Pts
Trout.	0	0	0	0	38/46	12/17	0	74
Harris	9	8	1	0	0/0	0/0	0	54
Smith	7	0	7	D	0/0	0/0	0	42
Stallworth	5	0	5	0	0/0	0/0	0	30
Swann	5	0	5	.0	0/0	0/0	0	30
Thornton	4	4	0	0	0/0	0/0	0	24
Cunningham	m 3	0	3	Ď	0/0	0/0	0	18
Malone	3	2	1	0	0/0	0/0	0	18
Pollard	2	2	0	0	0/0	0/0	0	12
Hawthorne	2	2	0	0	0/0	0/0	0	12
Bradshaw	2	2	0	0	0/0	0/0	0	12
Davis	1	1	0	0	0/0	0/0	0	6
Blount	1	0	0	1	0/0	0/0	0	6
Grossman	1	0	1	0	0/0	0/0	0	6
Pinney	1	0	1	0	0/0	0/0	0	6
Moser	1	0	1	0	0/0	0/0	0	6
Team	47	21	25	1	38/46	12/17	0	356
Opponents	35	10	22	3	33/35	18/33	0	297

Team	47	21	25	1 38/46	12/17	0 356
Opponents	35	10	22	3 33/35	18/33	0 297
Sacks: Dun	n 8.0	J. Ko	hrs 5	.5. Beasle	y 5.0, Gr	eene
4.5, Banasz	ak 4	.O, G	reen	wood 3.0,	Goodma	n 3.0,
Cole 2.5, La	mbe	rt 2.	o, Wi	nston 1.5,	Woodru	ff 1.0,
T 40.0	n			70		

	No.	Yds	Avg	Long	TE
Harris	242	987	4.1	50	8
Pollard	123	570	4.6	29	ž
Davis	47	270	5.7	28	3
Thornton	56	202	3.6	17t	¥
Bradshaw	38	162	4.3	16	i
Malone	16	68	4.3	19	i
Hawthome	25	58	2.3	16	i
Stallworth	1	17	17.0	17	(
Smith	1	15	15.0	15	1
Stoudt	3	11	3.7	10	
Colquitt	1	8	8,0	8	1
Moser	1	4	4.0	4	1
Team	554	2372	4.3	50	21
Opponents	500	1869	3.7	60	10
Receivin	ng				
				_	

	No.	Yds	Avg	Long	TI
Stallworth	63	1098	17.4	55	
Cunningham	41	574	14.0	30	
Harris	37	250	6.8	26	
Swann	34	505	14.9	44	
Smith	29	571	19.7	46t	
Pollard	19	156	8.2	26	-
Thornton	8	78	9,8	30	- 4
Davis	4	34	8,5	19)
Hawthorne	4	23	5.8	12	1
Grossman	3	19	6.3	14t	
Sweeney	2	53	26.5	32	
Malone	1	90	90,0	90t	
Moser	1	5	5.0	5t	
Pinney	1	1	1.0	1t	
Team	247	3457	14.0	90t	2
Opponents	302	4108	13.6	73t	2

Long

90t

Sack/Lost

17/155

27/231

0/0 53.5

83.9

78.9

м	6.4	DIO
0	54	Lar
0	42	She
0	30	Tho
0	30	Wa
0	24	Joh
0	18	Col
0	18	Har
0	12	Wo
0	12	Wir
0	12	Tea
0	6	Opp
0	6	P
0	Б	U
0	5	
0	6	Col
0	356	Tea
0	297	Opp
en		P
3.		U
1.0	ο,	
		And
		Sm
-		Tea
	TD	Opp
	8	K
	2	
	1	
	4	Mo
	2	And
	2	Hav
	2	Dire
	0	Day
	0	Mai
	0	Tho

	No.	Yds	Avg	Long	TO
Moser	3	76	25.3	29	0
Anderson	37	825	22.3	35	0
Hawthorne	7	138	19.7	30	0
Dirden	3	45	15.0	18	0
Davis	1	8	8.0	8	(
Malone	1	3	3.0	3	
Thornton	1	1	1.0	1	0
Team	53	1096	20.7	35	
Opponents	52	1253	24.1	51	(

Thornton		1		1	1.0	1	0
Team		53	109	16	20.7	35	0
Opponents		52	125	3	24.1	51	0
Field G	1-19	20-	29	30	39	40-49	50+
Trout	4/5		1/4		1/2	3/5	
Team	4/5		1/4		1/2	3/5	
	o in	-	e inee				

	No.	Yds	Avg	Long	TD
Blount	6	106	17.7	50t	1
Lambert	6	76	12.7	31	0
Shell	5	52	10.4	25	0
Thomas	4	18	4.5	16	0
Washington	3	46	15.3	35	0
Johnson	2	8	4.0	8	0
Cole	1	29	29.0	29	0
Ham	1	23	23.0	23	0
Woodruff	1	17	17.0	17	0
Winston	1	1	1.0	1	0
Team	30	376	12.5	50t	1
Opponents	19	226	11.9	34	0

	No.	Yds	Avg	Net	TB	In	Lg	В
olquitt	84	3641	43.3	35.3	16	25	74	0
eam	84	3641	43.3	35.3	16	25	74	0
pponents	78	3286	42.1	35.8	4	12	62	0

Yds Avg Long

> 8.2 33

1 204 5.8 28 0

FC Ret

20 8 208 10.4 33

30

Opponents	34	10	358	10.5	87t	2
Kickoff	Retu	ırn	5			
	No	i i	Yds	Avg	Long	TD
Moser		3	76	25.3	29	0
Anderson	3	7	825	22.3	35	0
Hawthorne	3	7	138	19.7	30	0
Dirden	- 3	3	45	15.0	18	0
Davis		1	8	8.0	8	0
Malone		1	3	3.0	3	0
Thornton		1	1	1.0	1	0
Team	5	3	1096	20.7	35	0
Opponents	5	2	1253	24.1	51	0

8	
40	

PITTSBURGH Steelers

1980 Final Regular-Season Statistics (Won 9, Lost 7)

Date	W-L	Score	Opponent	Attendance
9/7	W	31-17	Houston	54,386
9/14	W	20-17	at Baltimore	54,914
9/21	L	30-2B	at Cincinnati	52,490
9/28	W	38-3	Chicago	53,987
10/5	W	21-24	at Minnesota	47,583
10/12	L	17-3	Cincinnati	53,668
10/20	L	13-9	Dakland	53,940
10/26	L	27-6	at Cleveland	79,099
11/2	W	15-16	Green Bay	52,165
11/9	W	10-16	at Tampa Bay	71,636
11/16	W	20-27	Cleveland	54,563
11/23	L	20-6	at Buffalo	79,659
11/30	W	24-31	Miami	51,384
12/4	L	35-19	at Houston	53,960
12/14	W	30-20	Kansas City	50,013
12/22	L	47-36	at San Diego	51,785
Teal	m St	atisti	CS	
			Pittsburgh	Opponent
Total Fi	rst Dov	vns	308	302
Rushin	404		111	101
Passing	p s		177	171

	TD	Ru	Pa	Rt	PAT	FG	2Pt	Pts
Bahr	0	0	0	0	39/42	19/28	0	96
Smith	9	D	9	0	0/0	0/0	0	54
Swann	7	0	7	0	0/0	0/0	0	42
Harris	6	4	.2	0	0/0	0/0	0	36
Hawthome	4	4	0	0	0/0	0/0	0	24
Thornton	4	3	1	0	0/0	0/0	0	24
Bradshaw	5	2	0	0	0/0	0/0	D	12
Bell	5	0	2	0	0/0	0/0	0	12
Bleier	2	1	1	0	0/0	0/0	0	12
Cunninghan	12	0	.2	0	0/0	0/0	0	12
Stallworth	1	0	1	0	0/0	0/0	0	6
Sweeney	1	0	1	0	0/0	0/0	0	6
Davis	1	1	0	0	0/0	0/0	0	6
Winston	1	0	0	1	0/0	0/0	0	6
Team	42	15	26	1	39/42	19/28	0	352
Opponents	37	9	25	3	34/37	19/29	0	313
Sacks: Gree	POLICE	and 5	0.6	ree	ne 3.5	Furnes	435	

Interce		No.	Yds	Avg	Lo	ong	TD
Shell		7	135	19.3		67	0
Wagner		6	27	4.5		6	D
Blount		4	28	7.0		17	.0
Ham		2	16	8.0		15	D
Lambert		2	1	0.5		1	0
Thomas		5	0	0.0		0	0
Cole		1	34	34.0		34	.0
Johnson		1	19	19.0		19	D
Woodruff		1	0	0,0		0	0
Team		26	260	10.0		67	0
Opponents		24	226	9.4		36	2
Puntin	g					E	3
	No.	Yds	Avg	TB	In	Lg	B
Colquitt	51	2483	40,7	5	13	54	0
Bradshaw	5	173	34,6	0	0	44	0
Team	66	2656	40.2	5	13	54	0
Opponents	73	2970	40.7	10	18	61	1

Ret FC Yds

34 6 339

0 19 6.3 13

0 28 4.0

6 391 8.7

Bell

Pollard

Avg Long 10.0 27

27 0

	Pittsburgh	Opponent
Total First Downs	308	302
Rushing	111	101
Passing	177	171
Penalty	20	30
3rd Down: Made/Att	101/224	94/232
3rd Down Pct.	45.1	40.5
Total Net Yards	5554	5134
Avg. Per Game	347.1	320.9
Total Plays	1033	1036
Avg. Per Play	5.4	5.0
Net Yards Rushing	1985	1762
Avg. Per Game	124.1	110.1
Total Rushes	512	486
Net Yards Passing	3568	3372
Avg. Per Game	223.0	8,015
Sacked/Yards Lost	18/145	37/264
Gross Yards	3832	3517
Att./Completions	484/250	532/280
Completion Pct.	51.7	52.6
Had Intercepted	24	26
Punts/Average	66/40.2	73/40.7
Penalties/Yards	111/933	93/806
Fumbles/Ball Lost	38/18	23/14
Touchdowns	42	37
Rushing	15	9
Passing	26	25
Returns	1	3
Returns	1	3

	No.	Yds	Avg	Long	TO
Harris	208	789	3.8	26	4
Bleier	78	340	4.4	19	-1
Thornton	78	325	4.2	28	3
Hawthorne	63	226	3.6	15	14
Davis	33	132	4.0	12	1
Bradshaw	36	111	3,1	18	2
Staudt	9	35	3.9	12	-0
Colquitt	1	17	17.0	17	- 0
Pollard	4	16	4.0	12	0
Smith	1	-1	-1.0	-1	0
Swann	1	-4	-4.0	-4	0
Team	512	1986	3.9	28	15
Opponents	486	1762	3.6	37	9

	No:	Yds	Avg	Long	TO
Anderson	14	379	27.1	63	0
Pollard	55	494	22.5	34	0
Cobb	1	19	19.0	19	0
Hawthorne	9	169	18.8	36	0
Davis	9	160	17.7	24	0
Bell	3	50	16.7	21	0
Thornton	1	15	15.0	15	.0
Sweeney	3	42	14.0	25	0
Winston	1	13	13.0	13	0
Blount	1	9	9.0	9	0
Valentine	1	0	0.0	0	O
Team	65	1350	20.8	63	0
Opponents	68	1339	19.7	41	0

20-29 30-39

40-49

Returns			1		3		
Score By	Perio	ds					
	01	02	03	04	OT	Pts	
Team	79	115	76	82	0	352	
Opponents	57	91	81	84	n	313	

				man.P	
Swann	44	710	15.1	68t	7
Smith	37	711	19.2	451	9
Harris	30	196	6,5	31	2
Belf	29	748	25.8	.72	2
Grossman	23	293	12.7	35	0
Bleier	21	174	8.3	17	1
Eunningham	18	232	12.9	35	2
Thornton	15	131	8,7	29t	1
Sweeney	12	282	23.5	34	1
Hawthorne	12	158	13.2	33	0
Stallworth	9	197	21.9	50t	1
Team	250	3832	15,3	72	26
Opponents	280	3517	12.5	69t	25

Bahr	2/2	8/9	2/10	5/8	0/1
Team	2/2	8/9	7/10	2/6	0/1
Opponents	0/0	8/9	7/11	3/6	1/3

opposite into	2.		-	323	· · · · · ·				
Passing									
	Att	Cmp	Yds	Cmp%	TD	Int	Long	Sack/Lost	Rating
Bradshaw	424	218	3339	51.4	24	22	681	33/245	75.0
Stoudt	60	32	493	53.3	2	2	72	4/19	78.0
Team	484	250	3832	51.7	26	24	72	37/264	75.4
Opponents	532	280	3517	52.6	25	26	69t	18/145	68.8

1979 Final Regular-Season Statistics (Won 12, Lost 4)

Date	W-L	Score	Opponent	Attendance
9/3	W	16-13/0T	at New England	60,978
9/9	W	38-7	Houston	49,792
9/16	W	24-21	at St. Louis	50,416
9/23	W	17-13	Baltimore	49,483
9/30	L	17-14	at Philadelphia	70,352
10/7	W.	51-35	at Cleveland	81,260
10/14	L	34-10	at Cincinnati	52,381
10/22	W	42-7	Denver	49,699
10/28	W	14-3	Dallas	50,199
11/4	W	38-7	Washington	49,462
11/11	W	30-3	at Kansas City	70,132
11/18	L	35-7	at San Diego	51,910
11/28	W	33-30/0T	Cleveland	48,773
12/2	W	37-17	Cincinnati	46,521
12/10	L	20-17	at Houston	55,923
12/16	W	28-0	Buffalo	48,002

	Pittsburgh	Opponent
Total First Downs	337	260
Rushing	141	95
Passing	179	135
Penalty	17	30
3rd Down: Made/Att	106/245	76/247
3rd Down Pct.	43.2	30.8
Total Net Yards	6258	4270
Avg. Per Game	391.1	266.9
Total Plays	1080	1035
Avg. Per Play	5.8	4.1
Net Yards Rushing	2603	1709
Avg. Per Game	162.7	106.8
Total Rushes	561	506
Net Yards Passing	3655	2561
Avg. Per Game	228.4	160.1
Sacked/Yards Lost	27/222	49/351
Gross Yards	3877	2912
Att./Completions	492/272	480/226
Completion Pct.	55.3	47.1
Had Intercepted	26	27
Punts/Average	68/40.2	100/40.0
Penalties/Yards	108/866	95/744
Fumbles/Ball Lost	47/26	32/15
Touchdowns	52	31
Rushing	25	9
Passing	56	19
Returns	1	3

acole by	r Gillo	40				
	01	02	03	04	DT	Pts
Team	89	114	62	145	6	416
Opponents	57	104	53	48	0	262

Scorin	g							
	TD	Ru	Pa	Rt	PAT	FG	2Pt	Pts
Bahr	0	0	0	0	50/52	18/30	0	104
Harris	12	11	1	0	0/0	0/0	0	72
Thornton	10	6	4	0	0/0	0/0	0	60
Stallworth	8	0	8	0	0/0	0/0	0	48
Swann	6	1	5	0	0/0	0/0	0	36
Cunninghar	n 4	0	4	0	0/0	0/0	0	24
Bleier	4	4.	0	0	0/0	0/0	0	24
Smith	2	0	5	0	0/0	0/0	0	12
Hawthorne	1	1	0	0	0/0	0/0	0	6
Winston	1	0	0	1	0/0	0/0	0	6
A. Anderson	1	1	. 0	0	0/0	0/0	0	6
Grossman	1	0	Ø	1	0/0	0/0	0	6
Moser	1	1	0	0	0/0	0/0	0	6
Brown	1	0	1	0	0/0	0/0	0	6
Team	52	25	26	1	50/52	18/30	0	416
Opponents	31	9	19	3	28/31	16/26	0	262
Sacks: Gree	nwo	od 7	0, F	urn	ess 7.0	Banas	zak	

5.5, Ham 5.0, Dunn 5.0, Greene 5.0, Shell 4.0,

Rushing					
	No.	Yds	Avg	Long	TD
Harris	267	1186	4.4	71t	11
Thornton	118	585	5.0	75	6
Bleier	92	434	4.7	70t	4
Hawthorne	28	123	4.4	19	1
A. Anderson	18	118	6.6	31	1
Bradshaw	21	83	4.0	28	0
Moser	11	33	3.0	8	1
Kruczek	4	20	5.0	22	0
Smith	1	12	12.0	12	0
Swann	1	9	9.0	9t	- 1
Team	561	2603	4.6	75	25
Opponents	506	1709	3.4	34	9

	No.	Yds	Avg	Long	TD
Stallworth	70	1183	16.9	65t	8
Swann	41	808	19.7	65	5
Cunningham	36	512	14.2	41	4
Harris	36	291	8.1	21	1
Bleier	31	277	8.9	28	0
Smith	17	243	14.3	25	2
Thornton	16	231	14.4	32	4
Grossman	12	217	18.1	54	1
Hawthorne	В	47	5.9	17	0
Bell	3	61	20.3	31	0
Moser	1	6	6.0	6	0
Brown	1	1	1,0	11	1
Team	272	3877	14.3	65t	26
Opponents	226	2912	12.9	64t	19

					Interce	epti	ons					
Rt	PAT	FG	2Pt	Pts			No.	Yds	Avg	Lo	ong	
0	50/52	18/30	0	104	Lambert		6	29	4.8		23	
0	0/0	0/0	0	72	Shell		5	10	2,0		8	
0	0/0	0/0	0	60	Wagner		4	31	7.8		19	
0	0/0	0/0	0	48	Winston		3	48	16.0	-	41t	
0	0/0	0/0	0	36	Blount		3	1	0.3		1	
0	0/0	0/0	0	24	Ham		2	8	4.0		5	
0	0/0	0/0	0	24	Woodruff		1	31	31.0		31	
0	0/0	0/0	0	12	Johnson		1	20	20,0		20	
0	0/0	0/0	0	6	L. Anderson		1	19	19.0		19	
1	0/0	0/0	0	6	Banaszak		1	3	3.0		3	
0	0/0	0/0	0	6	Team		27	200	7.4	1 7	411	
1	0/0	0/0	0	6	Opponents		26	401	15.4	i	77t	
0	0/0	0/0	0	6	-				_		-	
0	0/0	0/0	0	6	Puntin	g						
1	50/52	18/30	0	416	15 7	No.	Yds	Avg	TB	In	Lg	
3	28/31	16/26	0	262	Colquitt	68	2733	40.2	8	19	61	

68 2733 40.2

Opponents 100 3995 40.0

8 19

6 23 59

Long

Lambert 3.5, Co Toews 1.0, Whit						Punt Re	turi	ns			
Opponents 27.	0						Ret	FC	Yds	Avg	
Rushing						Smith	16	1	146	9.1	
Musimig	_		_	_		Bell	45	7	378	8.4	
	No.	Yds	Avg	Long	TD	Woodruff	1	.0	0	0.0	
Harris	267	1186	4.4	71t	11	Swann	1	3	-1	-1.0	
Thornton	118	585	5,0	75	6	Team	63	11	523	8.3	
Bleier	92	434	4.7	70t	4	Opponents	31	10	276	8.9	
Hawthorne	28	123	4.4	19	1	-				- "	
A. Anderson	18	118	6.6	31	1	Kickoff	Ret	urn	S		
Bradshaw	21	83	4.0	28	0			lo.	Yds	Avg	1
Moser	11	33	3,0	8	1	Hawthorne	-	2	45	23.0	
Kruczek	4	20	5.0	22	0	L. Anderson		34	732	21.5	
Smith	1	12	12.0	12	0	A. Anderson		13	200	15.4	
Swann	1	9	9.0	91	1	Moser		1	6	6.0	
Team	561	2603	4.6	75	25	Cole		1	3	3.0	

Opponen	ts	81 16	68 20.8	6 38	0
Field	Goals				
	1-19	20-29	30-39	40-49	50+
Bahr	0/0	6/6	6/11	6/12	0/1
Team	0/0	6/6	6/11	6/12	0/11

19.4

Passing									
	Att	Cmp	Yds	Cmp%	TD	Int	Long	Sack/Lost	Rating
Bradshaw	472	259	3724	54,9	26	25	65t	24/196	77.0
Kruczek	20	13	153	65.0	0	1	31	3/26	67.3
Team	492	272	3877	55.3	26	26	65t	27/222	76.6
Opponents	480	226	2912	47.1	19	27	64t	49/351	56.4

1978 Final Regular-Season Statistics (Won 14, Lost 2)

Date	W-L	Score	Opponent	Attendance
9/3	W	28-17	at Buffalo	64,147
9/10	W	21-10	Seattle	48,277
9/17	W	58-3	at Cincinnati	50,260
9/24	W	15-9	Cleveland	49,513
10/1	W	28-17	at N.Y. Jets	52,058
10/8	W	31-7	Atlanta	48,202
10/15	W	34-14	at Cleveland	81,302
10/23	L	24-17	Houston	48,021
10/29	W	27-24	Kansas City	48,185
11/5	W	20-14	New Orleans	48,525
11/12	L	10-7	at Los Angeles	63,089
11/19	W	7.6	Cincinnati	47,578
11/27	W	24.7	at San Francisc	0 51,657
12/3	W-	13-3	at Houston	54,267
12/9	W	35-13	Baltimore	41,957
12/16	W	21-17	at Denver	74,104

PITTSBURGH Steelers

	TO	Ru	Pa	Rt	PAT	FG	2Pt	Pts
Gereia	0	0	0	0	44/45	12/26	0	80
Swann	11	0	11	0	0/0	0/0	0	66
Stallworth	9	0	9	0	0/0	0/0	0	54
Harris	8	8	0	0	0/0	0/0	0	48
Bleier	6	5	1	0	0/0	0/0	0	36
Thornton	3	5	1	0	0/0	0/0	0	18
Cunninghan	0.2	0	2	0	0/0	0/0	0	12
Smith	2	0	5	0	0/0	0/0	Ø	12
Bradshaw	1	0	0	0	0/0	0/0	0	6
Bell	1	0	1	D	0/0	0/0	0	6
L. Anderson	1	0	0	1	0/0	0/0	0	6
Shell	1	0	0	1	0/0	0/0	0	6
Grossman	1	0	1	D	0/0	0/0	0	6
Team	46	16	28	2	44/45	12/26	0	356
Opponents	22	11	10	1	21/22	14/26	0	195

	No.	Yds	Avg	Long	TO
Dungy	6	95	15.8	65	0
Blount	4	55	13.8	35	.0
Lambert	4	41	10.3	24	0
Johnson	4	24	6.0	21	Ū
Shell	3	21	7.0	20	.0
Ham	3	7	2,3	7	0
Wagner	2	34	17.0	20	0
Toews	1	12	12.0	12	0
Team	27	289	10.7	65	0
Opponents	22	212	9.6	31	0

66 2642 40.0

	Pittsburgh	Opponent
Total First Downs	316	264
Rushing	133	105
Passing	149	119
Penalty	34	40
3rd Down: Made/Att	112/233	90/231
3rd Down Pct.	48,1	39.0
Total Net Yards	4987	4158
Avg. Per Game	311.7	260.5
Total Plays	1046	999
Avg. Per Play	4.8	4.2
Net Yards Rushing	2297	1774
Avg. Per Game	143.6	110.6
Total Rushes	641	513
Net Yards Passing	2690	2394
Avg. Per Game	168.1	149.6
Sacked/Yards Lost	25/271	44/361
Gross Yards	2961	2755
Att./Completions	380/212	442/221
Completion Pct.	55,8	50.0
Had Intercepted	22	27
Punts/Average	66/40,0	82/39,4
Penalties/Yards	108/943	106/954
Fumbles/Ball Lost	35/17	33/21
Touchdowns	46	55
Rushing	16	11
Passing	28	10

Rushing	1				
	No.	Yds	Avg	Long	TD
Harris	310	1082	3.5	37	8
Bleier	165	633	3.8	24	5
Thornton	71	264	3.7	27	2
Moser	42	153	3.6	15	0
Bradshaw	32	93	2.9	17	1
Deloplaine	11	49	4.5	19	(0
Maxson	4	9	2.3	7	0
Swann	1	7	7.0	7	0
Kruczek	5	7	1.4	В	0
Team	641	2297	3.6	37	16
Opponents	513	1774	3.5	30	11
Receivin	ng				
	No.	Yds	Avg	Long	TD
Swann	61	880	14.1	62	11
Stallworth	41	798	19.5	70	9
Grossman	37	448	121	26	1
Harris	22	144	6.5	15	0

Opponents	82 3	228	39.4	6 1	8 60	1				
Punt Returns										
	Ret	FC	Yds	Avg	Long	TD				
Terry	7	0	80	11.4	24	0				
Reutershan	20	0	148	7.4	18	0				
Bell	21	S	152	7.2	18	Ó				
Smith	9	0	65	7.2	13	0				
Shell.	1	0	6	6.0	6	0				
Team	58	2	451	7.8	24	0				
Opponents	38	9	239	6.3	42	0				

Opponents	513	1774	3.5	30	11
Receivin	g				
	No.	Yds	Avg	Long	TD
Swann	61	880	14.1	62	11
Stallworth	41	798	19.5	70	9
Grossman	37	448	12.1	56	1
Harris	22	144	6.5	15	0
Bleier	17	158	9.9	32	1
Cunningham	16	321	20.1	48	2
Smith	Б	83	13.8	291	2
Bett	6	53	8.8	151	1
Thamton	5	66	13.2	24	1
Moser	1	-1	-1.0	-1	0
Bradshaw	0	1		1	0
Team	212	2961	14.0	70	28
Opponents	221	2755	12.5	49	10

	No.	Yds	Avg	Long	TD
Thornton	1	37	37.0	37	0
L. Anderson	37	930	25.1	951	1
Deloplaine	1	19	19.0	19	0
Maxson	2	33	16.5	21	0
Smith	1	16	16.0	16	0
Moser	1	8	8.0	8	0
Mullins	1	0	0.0	0	0
Team	44	1043	23.7	95t	1
Opponents	60	1336	22.3	40	0

	Att		mp		Yds	Сп	
Passing							
Opponents	6	63	57	62	0	195	
Team	63	135	76	79	6	356	

upponents	ь	63 51	62 U	195					
Passing	Passing								
	Att	Cmp	Yds	Cmp%	TD	Int	Long	Sack/Lost	Rating
Bradshaw	368	207	2915	56.3	28	20	70	21/222	84.8
Kruczek	11	5	46	45.5	0	2	21	4/49	17.8
Harris	1	0	0	0.0	0	0	0	0/0	39.6
Team	380	212	2961	55.8	28	22	70	25/271	81.6
0	***	224	2255	500		22	40	Arines	

Field G	Field Goals						
	1-19	20-29	30-39	40-49	50+		
Bahr	2/2	8/9	7/10	2/6	0/1		
Team	2/2	8/9	7/10	2/6	0/1		
Opponents	0/0	8/9	7/11	3/6	1/3		

PITTSBURGH Steelers 1977 Final Regular-Season Statistics (Won 9, Lost 5)

Date	W-L	Score	Opponent	Attendance
9/19	W	27-0	San Francisco	48,046
9/25	L	16.7	Dakland	50,398
10/2	W	28-14	at Cleveland	80,588
10/9	L	27-10	at Houston	49,226
10/17	W	20-14	Cincinnati	47,950
10/23	W	27-10	Houston	48,517
10/30	L	31-21	at Baltimore	60,225
11/6	L	21-7	at Denver	74,967
11/13	W	35-31	Cleveland	47,055
11/20	W	28-13	Dallas	49,761
11/27	W	23-20	at N.Y. Jets	47,385
12/4	W	30-20	Seattle	45,429
12/10	L	17-10	at Cincinnati	36,133
12/18	·W	10-9	at San Diego	50,727

	TD	Ru	Pa	Rt	PAT	FG	2Pt	Pts
Harris	11	11	0	0	0/0	D/D	0	66
Gerela	0	0	D	0	34/37	9/14	0	61
Stallworth	7	0	7	0	0/0	0/0	0	42
Swann	7	D	7	O	0/0	0/0	0	42
Bleier	4	4	0	0	0/0	0/0	.0	24
Bradshaw	3	3	0	0	0/0	0/0	0	18
Cunningha	m 2	0	2	0	0/0	0/0	0	17
Thornton	2	2	0	1	0/0	0/0	0	12
Lewis	1	0	1	0	0/0	0/0	0	E
Team	37	20	17	0	34/37	9/14	0	283
Opponents	29	9	15	4	27/29	14/21	0	243
Sacks: Fur	ness	8,5,	Whit	e 5.	5, Hola	es 4.5	Gree	ene
4.0, Green	vood	25,	Ban	asza	k 2.5,	Cole 1.	5. Ha	m
1.0, Toews	1.0,	eam	32.	0,0	pponer	nts 27.0)	

	No.	Yds	Avg	Long	TO
Blount	6	65	10.8	37	Ü
Allen	5	76	15,2	48	0
Ham	4	17	4.3	9	0
Edwards	3	116	38.7	51	0
Dungy	3	37	12.3	29	0
Shell	3	14	4.7	8	0
White	2	27	13.5	19	0
Thomas	5	10	5.0	12	t
Winston	2	7	3.5	7	0
Lambert	1	5	5.0	5	. 0
Team	31	374	12.1	51	. (
Opponents	21	299	14.2	47t	.1

	Pittsburgh	Opponent
Rushing	122	80
Passing	124	112
Penalty	50	36
3rd Down: Made/Att	65/201	64/188
3rd Down Pct.	32.3	34.0
Total Net Yards	4645	3692
Avg. Per Game	331.8	263.7
Total Plays	949	882
Avg. Per Play	4.9	4.2
Net Yards Rushing	2258	1723
Avg. Per Game	161.3	123.1
Total Rushes	581	493
Net Yards Passing	2387	1969
Avg. Per Game	170.5	140.6
Sacked/Yards Lost	27/245	32/285
Gross Yards	2632	2254
Att/Completions	341/173	357/157
Completion Pct.	50.7	44.0
Had Intercepted	21	31
Punts/Average	73/36.3	79/40.3
Penalties/Yards	122/973	82/784
Fumbles/Ball Lost	41/28	28/13
Touchdowns	37	29
Rushing	20	9
Passing	17	16
Returns	0	4

	No.	Yds	Avg	Long	TD
Harris	300	1162	3.9	51t	11
Bleier	135	465	3,4	15	- 4
Harrison	36	175	4,9	33	0
Bradshaw	31	171	5.5	26	3
Thornton	27	103	3.8	18	2
Maxson	18	56	3.1	8	0
L. Smith	14	55	3.9	16	0
Stallworth	6	47	7,8	15	0
Swann	2	6	3.0	14	0
Dungy	3	8	2.7	6	0
Delopaine	2	7	3.5	5	0
Graff	5	3	0.5	4	0
Kruzcek	1	0	0.0	0	0
Walden	1	D	0.0	0	0
Team	581	2258	3.9	51t	20
Opponents	493	1723	3.5	39	9

	Ret	FC	Yds	Avg	Long	TO
Swann	9	0	88	9.8	31	0
J. Smith	36	0	294	8.2	30	0
Deloplaine	1	0	7	7.0	7	0
Team	46	0	389	8.5	31	-
Opponents	34	11	380	11.2	87t	1

33.8 73 2651 36.3

Opponents 79 3180 40.3

rumbles/ball Los	18	44.3	160		20	13	Calminia
Touchdowns		1	37		29	3	Bleier
Rushing		- 2	20		9		Lewis
Passing		13	17		18	5	Harris
Returns			0		4		Maxson
-			-				Grossma
Score By F	'erio	ds					J. Smith
	01	02	03	04	OT	Pts	Harrison
Team	30	109	47	97	0	283	Thornton
Opponents	59	71	44	59	0	243	Pough
							Team
							Opponer

	No.	Yds	Avg	Long	TD
Swann	50	789	15.8	47	7
Stallworth	44	784	17.8	49t	7
Cunningham	20	347	17.4	43t	2
Bleier	18	151	8.9	30	0
Lewis	11	263	23.9	65t	1
Harris	11	62	5.6	15	0
Maxson	5	70	14.0	34	0
Grossman	5	57	11.4	20	0
J. Smith	4	80	20.0	56	0
Harrison	3	11	3.7	5	0
Thornton	1	5	5.0	5	0
Pough	1	3	3,0	3	0
Team	173	2632	15.2	65t	17
Opponents	157	2254	14.4	65t	16

	No.	Yds	Avg	Long	TO
Maxson	5	120	24.0	43	0
J. Smith	16	381	23.8	37	.0
L. Smith	16	365	8,55	33	0
Deloplaine	1	18	18.0	18	0
Pough	7	106	15.1	22	0
Team	45	990	0.55	43	0
Opponents	48	1080	22.5	48	0

	Att	Cmp	Yds	Emp%	TD	Int	Long	Sack/Lost	Rating
Bradshaw	314	162	2523	51.6	17	19	65t	26/235	71.2
Graff	12	6	47	50.0	0	0	21	1/10	20.5
Dungy	8	3	43	37.5	0	2	18	0/0	16.1
Kruczek	7	2	19	28.6	0	0	13	0/0	39.6
Team	341	173	2632	50.7	17	21	65t	27/245	67.3
Opponents	357	157	2254	43.9	16	31	65t	32/285	43.7

1976 Final Regular-Season Statistics (Won 10. Lost 4)

Date	W-L	Score	Opponent	Attendance
9/12	L	31-28	at Dakland	51,371
9/19	W	31-14	Cleveland	49,169
9/26	L	30-27	New England	47,379
10/4	L	17-6	at Minnesota	47,809
10/10	L	18-16	at Cleveland	76,411
10/17	W	23-6	Cincinnati	48,311
10/24	W	27-0	at N.Y. Giants	69,783
10/31	W	23-0	San Diego	45,484
11/7	W	45-0	at Kansas City	71,516
11/14	W	14-3	Miami	48,945
11/21	W	32-16	Hauston	47,947
11/28	W	7-3	at Cincinnati	55,142
12/5	W	42-0	Tampa Bay	43,385
12/11	W	21-0	at Houston	44,743

	Pittsburgh	Opponent
Total First Downs	271	182
Rushing	163	68
Passing	94	96
Penalty	14	17
3rd Down: Made/Att	81/208	61/210
3rd Down Pct.	38.9	29.0
Total Net Yards	4637	3322
Avg. Per Game	331.2	237.3
Total Plays	957	866
Avg. Per Play	4.8	3.8
Net Yards Rushing	2971	1457
Avg. Per Game	212.2	104.1
Total Rushes	653	452
Net Yards Passing	1666	1865
Avg. Per Game	119.0	133.2
Sacked/Yards Lost	27/269	41/313
Gross Yards	1935	2178
Att./Completions	277/143	373/158
Completion Pct.	51.6	42.4
Had Intercepted	12	22
Punts/Average	76/39.2	94/37.4
Penalties/Yards	111/836	80/637
Fumbles/Ball Lost	40/19	42/24
Touchdowns	43	14
Rushing	33	5
Passing	10	9
Returns	0	0

Score By Periods									
	01	02	03	04	OT	Pts			
Team	37	57	69	116	0	279			
Opponents	15	44	36	43	0	138			

	TD	Ru	Pa	Rt	PAT	FG	2Pt	Pts
Harris	14	14	0	0	0/0	0/0	0	84
Gerela	0	0	0	O	40/43	14/25	0	82
Bleier	5	5	0	0	0/0	0/0	0	30
Harrison	4	4	0	0	0/0	0/0	0	24
Stallworth	3	1	2	0	0/0	0/0	0	18
Bradshaw	3	3	D	0	0/0	0/0	0	18
Swann	3	0	3	0	0/0	0/0	.0	18
Lewis	2	1	1	0	0/0	0/0	0	12
Deloplaine	2	2	0	0	0/0	0/0	0	12
Kruczek	2	2	0	0	0/0	0/0	0	12
Bell	1	0	1	0	0/0	0/D	0	E
Grossman	1	0	1	0	0/0	0/0	0	6
Cunninghar	n 1	0	1	0	0/0	0/0	0	6
Pough	1	0	1	D	0/0	0/0	0	E
Fuqua	1	1	0	0	0/0	0/0	0	E
Toews	0	0	0	0	0/0	0/0	1	2
Team	43	33	10	0	14/26	40/43	. 1	279
Opponents	14	5	9	0	14/24	13/14	0	138

Holmes 4.0, Lambert 3.5, White 3.0, Russell 3.0, Banaszak, 3.0, Toews 2.5. Furness 2.5, Wagner 2.0, Shell 1.5, Allen 0.5, Edwards 0.5 Team 41.0,

Rushing	3				
	No.	Yds	Avg	Long	TD
Hams	289	1128	3.9	30	14
Bleier	550	1036	4.7	28	5
Harrison	54	235	4.4	27	4
Bradshaw	31	219	7.1	17	3
Kruczek	18	106	5.9	2Zt	2
Deloplaine	17	91	5.4	19	2
Fuqua	15	63	4.2	12	1
Lewis	2	24	12.0	15t	1
Pough	2	8	4.0	6	0
Walden	3	7	2.3	7	0
Bell	1	5	5.0	5	0

0 47

653 2971 4.5 452 1457 3.2

2.0

47t

Receivin	g				
	No.	Yds	Avg	Long	TD
Swann	28	516	18.4	47	3
Bleier	24	294	12,3	32	B
Harris	23.	151	5.6	39	0
Lewis	17	306	18.0	54	1
Grossman	15	181	1.51	35	1
Stallworth	9	111	12.3	25	2
Pough	8	161	20.1	50	.1
Brown	.7	97	13.9	35	0
Cunningham	5	49	9.8	20	1
Bell	3	43	14.3	19	1
Harrison	2	19	9.5	10	0
Fuqua	1	4	4.0	4	0
Deloplaine	1	3	3.0	3.	.0

Passing			-						
	Att	Cmp	Yds	Cmp%	TO	Int	Long	Sack/Lost	Rating
Bradshaw	192	92	1177	47.9	10	9	50	16/164	65.3
Kruczek	85	51	758	50.0	0	3	64	11/105	74.7
Team	277	143	1935	51.6	10	12	64	27/269	68.2
Opponents	373	158	2178	42.4	9	22	69t	41/313	45.2

Stallworth

rin	3								Interce	epti	ons		
	TD	Ru	Pa	Rt	PAT	FG	2Pt	Pts			No.	Yds	Avg
	14	14	0	0	0/0	0/0	0	84	Edwards		6	95	15.8
	0	0	0	O	40/43	14/25	0	82	Blount		6	75	12.5
	5	5	0	0	0/0	0/0	0	30	Thomas		2	43	21.5
on.	4	4	0	0	0/0	0/0	0	24	Lambert		2	32	16.0
orth	3	1	2	0	0/0	0/0	0	18	Ham		2	13	6.5
wer	3	3	D	0	0/0	0/0	0	18	Wagner		5	0	0.0
	3	0	3	0	0/0	0/0	.0	18	Shell		1	4	4.0
	2	1	1	0	0/0	0/0	0	12	Russell		1	0	0.0
aine	2	2	0	0	0/0	0/0	0	12	Team		22	262	11.9
k	2	2	0	0	0/0	0/0	0	12	Opponents		12	106	8.8
	1	0	1	0	0/0	0/D	0	6	-	70	-	-	-
nan	1	0	1	0	0/0	0/0	0	6	Puntin	g			
nghan	1	0	1	0	0/0	0/0	0	6		No.	Yds	Avg	TB
	1	0	1	D	0/0	0/0	0	6	Walden	76	2982	39.2	13
	1	1	0	0	0/0	0/0	0	6	Team	76	2982	39.2	13
	0	0	0	0	0/0	0/0	1	2	Opponents	94	3513	37.4	4

Punt Returns									
	Ret	FC	Yds	Avg	Long	TD			
Bell	39	2	390	10.0	35	0			
Deloplaine	17	0	150	8.8	36	0			
Edwards	1	0	8	8.0	8	0			
Fuqua	11	0	77	7.0	13	0			
Swann	3	0	11	3.8	?	0			
Team	71	2	636	9.0	36	0			
Opponents	36	0	206	5.7	32	0			

> 55 30

Kickoff Returns									
	No.	Yds	Avg	Long	TD				
Harrison	1	26	26.0	26	0				
Deloplaine	17	385	22.6	39	0				
Pough	18	369	20,5	29	0				
Fuqua	- 4	75	188	26	0				
Clack	1	0	0.0	0	0				
Team	41	855	20.9	39	0				
Opponents	61	1284	21.0	47	0				

Blount

Wagner

Edwards Thomas

TD Long

0

0

47 0

2 0 65 0

PITTSBURGH Steelers 🐳

11

3 68

2 n 0.0 n 0

1

Avg Yds

22.7

121 11.0

122 30.5

44 14.7

29 29.0 29 0

1975 Final Regular-Season Statistics (Won 12, Lost 2)

Date	W-L	Score	Opponent	Attendance
9/21	W	37-0	at San Diego	37,987
9/28	L	30-21	Buffalo	49,348
10/5	W	42-6	at Cleveland	73,595
10/12	W.	20-9	Denver	49,164
10/19	W	34-3	Chicago	47,579
10/26	W	16-13	at Green Bay	52,815
11/2	W	30-24	at Cincinnati	58,418
11/9	W	24-17	Houston	49,450
11/16	W	28-3	Kansas City	48,803
11/24	W	32-9	at Houston	49,947
11/30	W	20-7	at N.Y. Jets	52,618
12/7	W	31-17	Cleveland	47,962
12/13	W	35-14	Cincinnati	48,889
12/20	L	10-3	at Los Angeles	69,389

	TD	Ru	Pa	Rt	PAT	FG	2Pt	Pts
Gerela.	.0	0	0	0	44/46	17/21	0	95
Swann	11	0	11	0	D/D	0/0	0	66
Harris	11	10	1	0	0/0	0/0	0	66
Collier	4	3	0	1	0/0	0/0	0	24
Stallworth	4	0	4	0	0/0	0/0	0	24
Harrison	3	3	0.	0	0/0	0/0	0	18
Bradshaw	3	3	0.	0	0/0	0/0	0	18
Bleier	2	2	0	0	0/0	0/0	0	12
Lewis	2	0	5	0	0/0	0/0	0	12
Mullins	1	0	0	1	0/0	0/0	0	- 6
Grossman	1	0	1	0	0/0	0/0	0	6
Garrett	1	0	1	0	0/0	0/0	0	6
L. Brown	1	0	1	0	0/0	0/0	0	6
Fuqua	1	1	0	0	0/0	0/0	0	6
Thomas	1	0	0	1	0/0	0/0	0	6
White	D	0	0	0	0/0	0/0	1	2
Team	46	22	21	3	44/46	17/21	1	373
Opponents	19	8	q	2	15/19	11/18	n	162

Team		27	421	15.6	65	0
Opponents		12	47	3.9	25	0
Punting	g					
	N	o.	Yds	Avg	Long	В
Walden	ŧ	59	2717	39.4	67	1
Team		59	2717	39.4	67	1
Opponents	9	90	3612	40.1	68	1
Punt Re	Ret	FC	Yds	Avg	Long	TO
Edwards	25	3		10.7	25	0
D. Brown	22	g	217	9.9	48	0
Swann	7	1	64	9.1	21	0
Team	54	13	548	10.5	48	0
Opponents	36	3	199	5.5	19	0

	Pittsburgh	Opponent
Total First Downs	288	214
Rushing	149	91
Passing	125	97
Penalty	14	26
3rd Down: Made/Att	92/205	79/216
3rd Down Pct.	44.9	36.6
Total Net Yards	4887	3661
Avg. Per Game	349.1	261.5
Total Plays	949	870
Avg. Per Play	5.1	4.2
Net Yards Rushing	2633	1825
Avg. Per Game	188,1	130,4
Total Rushes	581	431
Net Yards Passing	2254	1835
Avg. Per Game	151.0	131.1
Sacked/Yards Lost	31/290	43/358
Gross Yards	2544	2194
Att./Completions	337/191	396/183
Completion Pct.	56.7	46.2
Had Intercepted	27	12
Punts/Average	69/39.4	90/40.1
Penalties/Yards	89/756	85/700
Fumbles/Ball Lost	34/23	22/10
Touchdowns	46	19
Rushing	22	8
Passing	21	9
Returns.	3	2

01 02 03 04

Opponents

63 118

62 23 68

81 111

	No.	Yds	Avg	Long	TD
Harris	262	1246	4.8	36	10
Bleier	140	528	3.8	17	5
Fuqua	74	285	3.9	18	1
Bradshaw	35	210	6.0	27	3
Harrison	43	191	4.4	17	3
Collier	21	124	5.9	23	3
Lewis	2	36	18.0	24	0
Swann	3	13	4.3	11	0
Hanratty	1	0	0.0	0	0
Team	581	2633	4.5	36	22
Opponents	431	1825	4.2	88t	8

Greenwood 6.0, Greene 3.0, Ham 3.0, Russell 3.0,

Toews 2.5, Banaszak 2.0, Lambert 1.0, Team 43.0,

Opponents 31.0

Upponents	431	1825	4.2	881	8	
Receivin	ng					
	No.	Yds	Avg	Long	TD	
Swann	49	781	15.9	431	11	
Harris	28	214	7.6	441	1	
Stallworth	20	423	21.2	59	4	
Fuqua	18	145	8.1	21	0	
Lewis	17	308	18.1	40	.2	
L. Brown	16	244	15.3	52	1	
Bleier	15	65	4.3	13	0	
Garrett	13	178	13.7	45	1	
Grossman	11	135	12.3	21	1	
Shell	2	39	19.5	20	0	
Collier	1	7	7.0	7	0	
Harnson	1	4	4.0	4	0	
Team	191	2544	13.3	59	21	
Opponents	183	2194	12.0	59t	9	

	No.	Yds	Avg	Long	TO
Harris	1	27	27.0	27	0
Collier	55	523	23.8	94t	1
D. Brown	6	126	21.0	26	0
Blount	8	139	17.4	23	0
Fuqua	1	0	0.0	0	0
Team	38	815	21.4	94t	1
Opponents	64	1304	20.4	40	0

Passing:		-	-	-	-				
	Att	Cmp	Yds	Cmp%	TD	Int	Long	Sack/Lost	Rating
Bradshaw	286	165	2055	57.7	18	9	59	31/290	88.2
Gilliam	48	24	450	50.0	3	3	53	0/0	77.8
Walden	3	5	39	66.7	a	0	20	0/0	109.7
Team	337	191	2544	56.7	21	12	59	31/290	86.5
Opponents	396	183	2194	46.2	9	27	51	43/358	43.0

1974 Final Regular-Season Statistics (Won 10, Lost 3, Tied1)

Date	W-L	Score	Opponent	Attendance
9/15	W	30-0	Baltimore	48,890
9/22	T	35-35/OT	at Denver	51,068
9/29	L	17-0	Dakland	48,304
10/6	W	13-7	at Houston	30,049
10/13	W	34-24	at Kansas City	65.517
10/20	W	20-16	Cleveland	48,100
10/28	W	24-17	Atlanta	48,094
11/3	W	27-0	Philadelphia	47,998
11/10	L	17-10	at Cincinnati	57,532
11/17	W	26-16	at Cleveland	77,739
11/25	W	28-7	at New Orleans	71,907
12/1	L	13-10	Houston	41,199
12/8	W	21-17	at New England	52,107
12/14	W	27-3	Cincinnati	42,878

	Pittsburgh	Opponent
Total First Downs	251	200
Rushing	136	87
Passing	98	83
Penalty	17	30
3rd Down: Made/Att	89/227	68/208
3rd Down Pct.	39.2	32.7
Total Net Yards	4375	3074
Avg. Per Game	312.5	219.6
Total Plays	950	863
Avg. Per Play	4.5	3.6
Net Yards Rushing	2417	1508
Avg. Per Game	172.6	114.9
Total Rushes	546	472
Net Yards Passing	1958	1466
Avg. Per Game	139.2	104.7
Sacked/Yards Lost	18/195	52/406
Gross Yards	2154	1872
Att./Completions	386/166	339/147
Completion Pct.	43.0	43.4
Had Intercepted	21	25
Punts/Average	78/39.0	91/41.2
Penalties/Yards	104/978	76/575
Fumbles/Ball Lost	33/19	38/22
Touchdowns	35	22
Rushing	19	7
Passing	12	14
Returns	4	1

Score By	Perio	ds				
	01	02	03	04	DT	Pts
Team	69	102	78	56	0	305
Opponents	41	74	44	30	0	189

	TD	Ru	Pa	Rt	PAT	FG	2Pt	Pts
Gerela	0	0	0	0	33/35	20/29	0	93
Harris	6	5	1	0	0/0	0/0	0	36
Pearson	4	4	0	0	0/0	0/0	0	24
Lewis	4	0	4	0	0/0	0/0	0	24
S. Davie	3	2	1	0	.0/0	0/0	0	18
Swann	3	0	2	1	0/0	0/0	0	18
Fuqua	2	2	0	0	0/0	0/0	Ū	12
Bleier	2	2	D	0	0/0	0/0	0	12
Bradshaw	5	2	D	0	0/0	0/0	0	12
Gilliam	1	1	0	0	0/0	0/0	0	6
Edwards	1	0	0	1	0/0	0/0	0	6
Blount	1	0	0	1	0/0	0/0	0	6
Shanklin	1	Đ	1	0	0/0	0/0	0	8
Thomas	1	O	0	1	0/0	0/0	0	6
Brown	1	0	1	0	0/0	0/0	0	6
Stallworth	1	O	1	0	0/0	0/0	0	6
Mullins	1	0	1	0	0/0	0/0	0	8
Harrison	1	1	0	0	0/0	0/0	. 0	ε
Greenwood	0	0	0	0	0/0	0/0	1	2
Team	35	19	12	4	33/35	20/29	1	305
Opponents	22	7	14	1	21/22	12/17	0	189
Sacks: Holn 9.0, White 8 2.0, Ham 1.	.5. F	luss	ell 5.	O, F	urness	3.0, La	mbe	

	No.	Yds	Avg	Long	TD
Harris	208	1006	4.8	54	5
Bleier	88	373	4.2	18	2
Pearson	70	317	4.5	53	4
S. Davis	71	245	3.5	22	2
Bradshaw	34	224	5.6	34	2
Fugua	50	156	3.2	14	2
Gilliam	14	41	2.9	13	1
Harrison	6	30	5.0	15	1
Lewis	2	25	12.5	55	0
Swann	1	14	14.0	14	0
Hanratty	1	-6	-6.0	-6	0
Stallworth	1	-9	-9.0	-9	10
Team	546	2417	4.4	54	19
Opponents	472	1608	3.4	47t	7

	No.	Yds	Avg	Long	TD
Lewis	30	365	12.2	311	4
Harris	23	200	8.7	31t	1
Shanklin	19	324	17.1	35	1
Brown	17	190	11.2	35	1
Stallworth	16	289	15.8	56	1
Grossman	13	164	12.6	32	0
Swann	11	208	18.9	54t	. 2
S. Davie	11	152	13.8	61t	1
Pearson	11	118	10.7	31	0
Bleier	7	87	12.3	24	0
Fuqua	6	68	11.3	18	.0
Mullins	1	7	7.0	71	1
Harrison	1	2	0.5	2	0
Team	166	2154	13.0	61t	12
Opponents	147	1872	12.7	52	14

Passing									
-	Att	Emp	Yds	Cmp%	TD	Int	Long	Sack/Lost	Rating
Bradshaw	192	92	1177	47.9	10	9	50	16/164	65.3
Kruczek	85	-51	758	60.0	0	3	64	11/105	74.7
Team	277	143	1935	51.6	10	12	64	27/269	68.2
Opponents	373	158	2178	42.4	9	22	69t	41/313	45.2

	No.	Yds	Avg	Long	TD
Edwards	5	153	30.6	59	1
Thomas	5	22	4.4	14	0
Ham	5	13	2.5	10	.0
Blount	2	74	37.0	52t	1
Lambert	2	19	19.0	19	0
Wagner	2	13	5.5	9	0
Greene	1.	26	26.0	26	.0
Kellum	1	0	0,0	0	.0
Russell	1	0	0.0	0	0
Shell	1	0	0.0	0	Ü
Team	25	320	12.8	59	2
Opponents	21	222	10.6	62	1

			-	
No.	Yds	Avg	Lg	В
78	3040	39.0	65	0
78	3040	39.0	65	0
91	3749	41.2	62	0
	78	78 3040 78 3040	78 3040 39.0 78 3040 39.0	78 3040 39.0 65 78 3040 39.0 65

Punt Returns										
	Ret	FC	Yds	Avg	Long	TD				
Swann	41	3	577	14.1	59	1				
Edwards	16	0	128	8.0	19	0				
Conn	10	0	69	5.9	18	0				
Team	67	3	774	11.6	69	1				
Opponents	47	4	413	8.8	74	0				

	No.	Yds	Avg	Long	TO
Conn	1	34	34.0	34	0
Blount	S	152	30.4	60	0
S. Davis	12	269	22.4	34	0
Bleier	3	67	22.3	35	0
Pearson	12	258	21.5	25	0
Harrison	4	72	18.0	27	0
Edwards	2	31	15.5	19	0
Allen	1	7	7.0	7.	0
Swann	2	11	5.5	11	0
Team	42	901	21.5	60	C
Opponents	56	1275	22.8	45	0

STEELERS HISTORY

1973 Final Regular-Season Statistics (Won 10, Lost 4)

Date	W-L	Score	Opponent	Attendance
9/15	W	24-10	Detroit	48,913
9/23	W	33-6	Cleveland	49,936
9/30	W	36-7	at Houston	39,331
10/7	W	38-21	San Diego	48,795
10/14	L	19-7	at Cincinnati	55,819
10/21	W	26-14	N.Y. Jets	48,682
10/28	W	20-13	Cincinnati	45,761
11/5	W	21.15	Washington	48,969
11/11	W	17-9	at Dakland	47,535
11/18	L	23-13	Denver	48,580
11/25	L	21-16	Cleveland	67,773
12/3	L	30-26	at Miami	68,901
12/9	W	33-7	Houston	38,004
12/15	W	37-14	at San Francisco	0 52,752

	TD	Ru	Pa	Rt	PAT	FG	2Pt	Pts
Gerela	0	0	0	0	36/37	29/43	0	123
Shanklin	10	0	10	0	0/0	0/0	D	60
P. Pearson	4	2	2	0	0/0	0/0	0	24
Bradshaw	3	3	0	0	0/0	0/0	0	18
Harris	3	3	0	0	0/0	0/0	0	18
B. Pearson	3	0	3	0	0/0	0/0	0	18
Lewis	3	0	3	0	0/0	0/0	0	18
S. Davis	3	2	1	0	0/0	0/0	0	18
Fuqua	2	2	0	0	0/0	0/0	0	12
McMakin	1	D	1	0	0/0	0/0	0	6
Edwards	1	, 0	0	1	0/0	0/0	0	6
Wagner	1	0	0	1	0/0	0/0	0	Б
Ham	1	0	0	1	0/0	0/0	0	6
Russell	1	0	0	1	0/0	0/0	0	6
Rowser	1	0	0	1	0/0	0/0	0	6
Greene & W	/hite						1	2

Team 37 12 20 5 36/37 29/43 1 347 Opponents 22 8 11 3 21/21 19/29 0 210

Sacks: Greenwood 8.5, White 7.5, Holmes 7.0,

Greene 4.0, Russell 2.0, Ham 1.0, Furness 1.0, H

A. 7.4	No.	Yds	Avg	Long	B
Punting					
Opponents	26	512	19.7	55	2
Team	37	673	18.2	86t	3
Dockery	1	0	0,0	0	0
Thomas	1	10	10.0	10	0
White	5	10	5.0	8	0
Toews	2	13	6.5	8	0
H. Davis	2	23	11.5	15	0
Ham	2	30	15.0	27	0
Russell	3	54	18.0	45t	1
Blount	4	82	20.5	24	0
Rowser	6	131	21.8	711	1
Edwards	6	186	31.0	861	1
Wagner	8	134	16.8	38	0
	No.	Yds	Avg	Long	TO

2548 41.1

3182 42.4

80 4.4

0.0

Ret FC Yds Avg

Meyer

Bleier

34 5 376 9.9

18

0

60

18

44 0

	Pittsburgh	Opponent
Total First Downs	217	210
Rushing	111	95
Passing	89	91
Penalty	17	24
3rd Down: Made/Att	84/223	69/207
3rd Down Pct.	37.7	33.3
Total Net Yards	4070	3324
Avg. Per Game	290,7	237.4
Total Plays	894	880
Avg. Per Play	4.6	3.8
Net Yards Rushing	2143	1652
Avg. Per Game	153.1	118.0
Total Rushes	555	488
Net Yards Passing	1927	1672
Avg. Per Game	137,6	119.4
Sacked/Yards Lost	30/230	33/251
Gross Yards	2157	1923
Att/Completions	309/140	359/164
Completion Pct.	45.3	45.7
Had Intercepted	26	37
Punts/Average	62/41.1	75/42.4
Penalties/Yards	84/817	86/757
Fumbles/Ball Lost	36/14	41/18
Touchdowns	37	22
Rushing	12	8
Passing	20	11
Returns	5	3

Rushing					
	No.	Yds	Avg	Long	TD
Harris	188	698	3.7	35	3
P. Pearson	132	554	4.2	47	2
Fuqua	117	457	3,9	25	2
S. Davis	67	265	4.0	27	2
Bradshaw	34	145	4.3	21	3
Gilliam	6	23	3.8	14	0
Shanklin.	3	1	0.3	10	0
Bleier	3	0	0.0	1	0
Hanratty	3	0	0.0	0	0
Walden	1	0	0.0	0	0
Lewis	1	-1	-1.0	0	0
Team	555	2143	3.9	47	12
Opponents	488	1652	3.4	50	8
Receivin	ng				
	Alle	W.L.	A	1200	70

Team	52	9	416	8.0	44	U
Opponents	37	8	308	8.3	62	0
Kickoff	Retu	rn	5			
	No.		Yds	Avg	Long	TD
S. Davis	15		404	26.9	48	0
Harris	1		23	23.0	23	0
Fuqua	1		22	22.0	22	0
Hanneman	1		20	20.0	20	0
P. Pearson	16		308	19.3	28	0
Bleier	3		47	15.7	50	0
Edwards	1		10	10.0	10	0
Webster	.1		9	9.0	9	0
Mansfield	1		0	0.0	0	0
Team	40		843	21.1	48	0
Acres and				22.0	400	

Score By Periods						
	01	02	03	04	OT	Pts
Team	60	93	83	111	0	347
Opponents	56	56	27	71	0	210

	No.	Yds	Avg	Long	TD
Shanklin	30	711	23.7	67	10
Lewis	23	409	17.8	53t	3
B. Pearson	53:	317	13.8	46t	3
Fuqua	17	150	8.8	55	0
McMakin	13	195	15.0	44	1
P. Pearson	1.1	173	15.7	36	2
Harris	10	69	6.9	19	0
S. Davis	7	31	4.4	9	1
Brown	5	88	17.6	45	0
D. Davis	1	14	14.0	14	0
Team	140	2157	15.4	67	20
Opponents	164	1923	11.7	84t	11

					Landing				
Passing						-			
	Att	Cmp	Yds	Cmp%	TD	Int	Long	Sack/Lost	Rating
Bradshaw	180	89	1183	49.4	10	15	67	24/186	54.7
Hanratty	69	31	543	44.9	В	5	531	3/27	86.6
Gilliam	60	20	331	33.3	S	6	46t	3/7	24.3
Team	309	140	2157	45.3	20	26	67	30/230	55.3
Opponents	359	164	1923	45.7	11	37	84t	33/251	33.3

PITTSBURGH Steelers

1972 Final Regular-Season Statistics (Won 11, Lost 3)

Date	W-L	Score	Opponent	Attendance
9/17	W.	34-28	Dakland	50,141
9/24	L	15-10	at Cincinnati	54,292
10/1	W	25-19	at St. Louis	49,140
10/8	L	17-13	at Dallas	65,582
10/15	W	24-7	Houston	42,929
10/22	W	33-3	New England	46,081
10/29	W	38-21	at Buffalo	45,882
11/5	W	40-17	Cincinnati	50,350
11/12	W	16-7	Kansas City	50,350
11/19	L	26-24	at Cleveland	83,009
11/26	W	23-10	Minnesota	50,348
12/3	W	30-0	Cleveland	50,350
12/10	W	9-3	at Houston	36,528
12/17	W	24-2	at San Diego	52,873

	Pittsburgh	Opponent
Total First Downs	228	219
Rushing	131	79
Passing	79	116
Penalty	18	24
3rd Down: Made/Att	63/188	66/208
3rd Down Pct.	33.5	31,7
Total Net Yards	4231	3771
Avg. Per Game	302.2	269.4
Total Plays	853	896
Avg. Per Play	5.0	4.2
Net Yards Rushing	2520	1715
Avg. Per Game	180.0	122.5
Total Rushes	497	445
Net Yards Passing	1711	2056
Avg. Per Game	122.2	146.9
Sacked/Yards Lost	32/247	40/337
Gross Yards	1958	2393
Att./Completions	324/155	411/206
Completion Pct.	48.1	50.1
Had Intercepted	12	28
Punts/Average	66/43.6	74/40.3
Penalties/Yards	81/729	77/712
Fumbles/Ball Lost	27/14	37/20
Touchdowns	37	18
Rushing	22	5
Passing	12	9
Returns	3	3

Score By	Perio	ds				
	01	02	Q3	04	OT	Pts
Team	66	103	73	101	0	343
Opponents	28	40	46	61	0	175

	TD	Ru	Pa	Rt	PAT	FG	2Pt	Pts
Gerela	0	0	0	0	35/36	28/41	à	119
Hams	11	10	1	0	0/0	0/0	0	66
Bradshaw	7	7	0	0	0/0	0/0	0	42
Lewis	5	0	5	0	0/0	0/0	0	30
Fuqua	4	4	0	0	0/0	0/0	0	24
Shanklin	3	0	3	0	0/0	0/0	0	18
H. Davis	1	0	0	1	10/0	0/0	0	6
Blount	1	0	0	1	0/0	0/0	0	6
Ham	1	0	0	1	0/0	0/0	0	6
L. Brown	1	0	-1	0	0/0	0/0	0	6
S. Davis	1	1	0	0	0/0	0/0	0	6
Mullins	1	0	1	0	0/0	0/0	0	6
McMakin	1	0	1	0	0/0	0/0	0	6
N/A	0	0	Ü	0	0/0	0/0	1	2
Team	37	22	12	3	35/36	28/41	1	343
Opponents	18	6	9	3	17/18	16/27	1	175
Sacks: Gree	ne l	11.0,	Whi	te 1	0.0, Gr	eenwa	d 4	0,
E. Holmes 4 Wagner 2.0, Opponents	Har	nem						

	No.	Yds	Avg	Long	TD
Harris	188	1055	5.6	75t	10
Fuqua	150	665	4.4	47	4
Bradshaw	58	346	6.0	201	?
Pearson	67	264	3.9	21	0
S. Davis	20	85	4.3	2Bt	1
Lewis	3	68	22.7	41	0
Bankston	7	20	2.9	11	0
Bleier	1	17	17.0	17	0
McMakin	1	0	0.0	0	0
Gilliam	5	0	0.0	0	0
Team	497	2520	5.1	75t	22
Opponents	444	1719	3.9	941	6

Receivir	ıg				
	No.	Yds	Avg	Long	TD
Shanklin	38	669	17.9	57t	3
Lewis	27	391	14.5	52	5
McMakin	21	277	13.2	78t	1
Harris	21	180	8.5	29	1
Fuqua	18	152	8.4	28	0
Pearson	11	79	7.2	15	- 0
Smith	10	98	9.8	25	0
Young	Б	86	14.3	33	0
L. Brown	1	13	13.0	13t	1
Bankston	1	5	5.0	5	D
S. Davis	1	5	5.0	5	0
Mullins	1	3	3.0	3	0
Team	156	1958	12,6	78t	12
Opponents	206	2393	11.6	70t	9

	No.	Yds	Avg	Long	TD
Ham	7	83	11.8	32t	1
Wagner	6	77	12.9	35	0
Bowser	4	30	7.5	23	0
Blount	3	75	25.0	34	0
Anderson	3.	68	22.7	41	0
H. Davis	5	32	16.0	28	0
Beatty	5	15	8.0	16	0
Edwards	1	14	14.0	14	0
Team	28	395	14.1	41	1
Opponents	12	195	16.3	65t	1

Punting					
	No.	Yds	Avg	Lg	В
Walden	65	2846	43.8	72	5
Gerela	1	29	29.0	29	0
Team	66	2875	43.6	72	2
Opponents	74	2982	40.3	65	1
			_	_	

	Ret	FC	Yds	Avg	Long	TD
Lewis	5	1	56	11.2	26	0
Edwards	22	19	202	9,2	52	0
Pearson	1	0	3	3.0	3	0
Bleier	2	0	1	0.5	1	0
Team	30	20	262	8.7	52	0
Opponents	37	10	169	4.5	30	0

	No.	Yds	Avg	Long	TD
S. Davis	7	207	29.6	82	0
Harris	8	183	22.9	32	0
Pearson	13	292	22.4	42	0
Bleier	2	40	20.0	20	0
Bankston	1	20	20.0	20	0
Edwards	1	18	18,0	18	0
McMakin	.1	0	0.0	0	0
Team	33	760	23.0	82	0
Opponents	54	1190	22.0	47	0

						_			
Passing									
	Att	Cmp	Yds	Cmp%	TD	Int	Long	Sack/Lost	Rating
Bradshaw	308	147	1897	47.7	12	12	78t	29/237	64.3
Gilliam	1.1	7	48	63,6	0	0	9	2/8	73.3
Hanratty	4	2	23	50.0	0	0	14	1/2	67.7
Walden	1	0	0	0.0	0.	Ð	0	0/0	39.6
Team	324	156	1958	48.1	12	12	78t	32/247	64.3
Opponents	411	206	2393	50.1	9	28	70t	40/337	47.0

0 0

0.0 0.0 0 0

1971 Final Regular-Season Statistics (Won 6, Lost 8)

Date	W-L	Score	Opponent	Attendance
9/19	L	17-15	at Chicago	55,049
9/25	W.	21-10	Cincinnati	48,448
10/3	W	21-17	San Diego	44,339
10/10	L	27-17	at Cleveland	83,391
10/18	L	38-16	at Kansas City	49,533
10/24	W	23-16	Houston	45,872
10/31	L	34-21	at Baltimore	60,238
11/7	W	26.9	Cleveland	50,202
11/14	L	24-21	at Miami	66,435
11/21	W	17-13	N.Y. Giants	50,008
11/28	L	22-10	Denver	39,710
12/5	L	29-3	at Houston	37,778
12/12	W	21-13	at Cincinnati	60,022
12/17	L	23-14	Las Angeles	45,233

12/12	W	21-13	at Cincinnati	60,022
12/17	ι	23-14	Las Angeles	45,233
Tear	n St	atisti	0S	
			Pittsburgh	Opponent
Total Fire	st Dov	wns	226	225
Rushing			98	81
Passing			111	132
Penalty			17	12
Total Ne	t Yard	is	3885	4248
Avg. Per	Gami	e	277.3	303.4
Total Pla	iys		867	881
Avg. Per	Play		4.5	4.8
Net Yard	s Rus	shing	1758	1482
Avg. Per	Gami	е	125.6	105.9
Total Ru	shes		416	440
Net Yard	s Pas	sing	2124	2766
Avg. Per	Gami	e	151.7	197.6
Sacked	Yards	Lost	37/322	33/294
Gross Ya	ards		2446	3060
Att./Com	pleti	ons	414/214	408/235
Complet	tion P	ct.	51.7	57.6
Had Inte	ercept	ted	26	17
Punts/A	verag	e	79/43.9	77/41.5
Penaltie	s/Yar	ds	88/898	81/784
Fumble	s/Ball	Lost	37/21	27/9
Touchdo	wns		28	32
Rushing			10	13
Passing			15	16

Score By Per	ods	
leturns	3	3
assing	15	16
lushing	10	13
puchdowns	28	32

53 117

04 60 57 76 0 246

42 64 0 292

81	1
132	1
12	1
4248	3
303.4	1
881	-
4.8	0
1482	18
105.9	1
440	-
2766	-
197.6	
3/294	
3060	-
08/235	1

Opponents	440	1482	3.4	28	13
Receivi	ng				
	No.	Yds	Avg	Long	TI
Shanklin	49	652	13.3	42	8
Fuqua	49	427	8.7	40	1
Smith	47	663	14.1	49	
Pearson	20	246	12.3	44	- 7
Adams	20	160	8.0	21	(
Bankston	17	148	8.7	31	(
Staggers	8	103	12.9	20	(
Lewis	3	44	14.8	55	(
L. Brown	1	3	3.0	31	1
Team	214	2446	11.4	49	11

	TD	Ru	Pa	Rt	PAT	FG	2Pt	Pts
Gerela	0	0	0	0	27/27	17/27	0	78
Shanklin	5	0	6	0	0/0	0/0	0	36
Bradshaw	5	5	0	0	0/0	0/0	0	30
Smith	5	D	5	0	0/0	0/0	0	30
Fugua	5	4	1	0	0/0	0/0	0	30
Pearson	3	0	2	1	0/0	0/0	0	18
Staggers	1	0	0	1	0/0	0/0	0	6
Rowser	1	0	0	1	0/0	0/0	0	6
Hanratty	1	1	0	0	0/0	0/0	0	6
L. Brown	1	0	1	0	0/0	0/0	0	6
Team	28	10	15	3	27/27	17/27	0	246
Opponents	32	13	16	3	30/32	22/35	0	292

	No.	Yds	Avg	Long	TD
Fuqua	155	625	4.0	30	4
Pearson	131	605	4.6	27	0
Bankston	70	274	3.9	30	0
Bradshaw	53	247	4.7	39	5
Walden	1	14	14.0	14	0
Staggers	1	5	5.0	5	0
Hanratty	1	3	3.0	3	1
Shanklin	2	1	0.5	2	0
Leahy	1	-6	-6.0	-6	0
Smith	1	-10	-10.0	-10	0
Team	415	1758	4.2	39	10
Opponents	440	1482	3.4	28	13

Receivin	'g					
	No.	Yds	Avg	Long	TD	
Shanklin	49	652	13.3	42	6	
Fugua	49	427	8.7	40	1	
Smith	47	663	14.1	49	5	
Pearson	20	246	12.3	44	2	
Adams	20	160	8.0	21	0	
Bankston	17	148	8.7	31	0	
Staggers	8	103	12.9	20	0	
Lewis	3	44	14.8	22	0	
L. Brown	1	3	3.0	3t	1	
Team	214	2446	11.4	49	15	
Opponents	235	3060	13.0	86	16	

	No.	Yds	Avg	Long	TD
Rowser	4	94	23.5	70	1
Allen	3	45	15.0	29	0
Wagner	2	53	26.5	29	0
Blount	2	16	8.0	16	0
Ham	2	4	2.0	4	0
Calland	2	0	0.0	0	0
Edwards	1	20	20.0	20	0
Anderson	1	14	14.0	14	0
Team	17	246	14.5	70	1
Opponents	26	350	13.5	44	1

		lo.	Yds	Avg	Long	В
Walden	-	79	3455	43.7	57	0
Team	i	79	3455	43.7	57	0
Opponents	7	77	3195	41.5	73	1
Punt Re	turi	15				
	Ret	FC	Yds	Avg	Long	TD

0

Wagner

Opponents

Bleier	0	- 1	U	0.0	D	U
Team	35	18	264	7.5	67	1
Opponents	45	15	319	7.1	47	1
Kickoff	Ret	urn	S			
	N	о.	Yds	Avg	Long	TD
Pearson		7	205	29.3	77	0
Staggers	- 1	0	261	26.1	47	0
Brumfield	1	2	271	22.6	35	0
Edwards		9	198	22.0	29	0
Bleier		1	21	0.15	21	0
Blount		4	76	19.0	23	0
Bankston		5	76	15.2	23	0
Clack		1	12	12.0	12	0
Trans			4420	22.0	27	0

1002 22.3

Passing									
	Att	Cmp	Yds	Cmp%	TD	Int	Long	Sack/Lost	Rating
Bradshaw	373	203	2259	54.4	13	22	49	33/287	59,7
Hanratty	29	7	159	24.1	2	3	40	3/32	33,3
Leahy	11	3	18	27.3	0	1	18	1/3	1.7
Walden	1	1	10	100.0	0	0	10	0/0	108.3
Team	414	214	2157	51.7	15	26	49	37/322	52.8
Opponents	408	235	3060	57.6	16	17	86	33/294	66.8

STEELERS HISTORY

PITTSBURGH Steelers

1970 Final Regular-Season Statistics (Won 5, Lost 9)

Date	W-L	Score	Opponent	Attendance
9/20	L	19-7	Houston	45,538
9/27	L	16-13	at Denver	50,705
10/3	L	15-7	at Cleveland	84,349
10/11	W	23-10	Buffalo	42,140
10/18	W	7.3	at Houston	42,799
10/25	L	31-14	at Oakland	54,423
11/2	W	21-10	Cincinnati	38,968
11/8	W	21-17	N.Y. Jets	50,028
11/15	L	31-14	Kansas City	50,081
11/22	L	34-7	at Cincinnati	59,276
11/29	W	28-9	Cleveland	50,214
12/6	L	20-12	Green Bay	46,418
12/13	L	27-16	at Atlanta	54,128
12/20	L	30-50	at Philadelphia	55,252

	Pittsburgh	Opponent
Total First Downs	206	225
Rushing	84	91
Passing	97	120
Penalty	25	14
Total Net Yards	3752	3996
Avg. Per Game	268.0	285.4
Total Plays	844	906
Avg. Per Play	4.4	4.4
Net Yards Rushing	1715	1679
Avg, Per Game	122.5	119.9
Total Rushes	432	487
Net Yards Passing	2037	2317
Avg. Per Game	145,5	165.5
Sacked/Yards Lost	28/275	26/238
Gross Yards	2312	2555
Att./Completions	384/150	393/191
Completion Pct.	39.1	48.5
Had Intercepted	32	23
Punts/Average	78/44.2	85/41.9
Penalties/Yards	82/835	76/790
Fumbles/Ball Lost	30/14	29/14
Tauchdowns	26	32
Rushing	13	8
Passing	12	21
Returns	1	3

	01	92	03	04	OT	Pts
Team	33	76	50	51	0	210
Opponents	63	65	82	62	0	272

	TD	Ru	Pa	Rt	PAT	FG	2Pt	Pts
Fuqua	9	7	5	0	0/0	0/0	0	54
Mingo	0	0	0	0	17/17	5/18	0	32
Shanklin	4	0	4	D	0/0	0/0	0	24
Watson	0.	0	0	D	7/9	5/10	0	22
Hughes	3	0	3	0	0/0	0/0	0	18
Pearson	2	2	0	0	0/0	0/0	0	12
Bankston	5	2	0	0	0/0	0/0	0	12
Smith	2	0	2	0	0/0	0/0	0	12
Hoak	1	1	0	0	0/0	0/0	0	6
Bradshaw	1	1	O	0	0/0	0/0	0	6
Staggers	1	0	1	0	0/0	0/0	0	6
Beatty	1	0	0	1	0/0	0/0	0	6
Team	26	13	12	1	24/26	10/28	0	210
Opponents	32	8	21	3	29/32	15/32	3	272

	No.	Yds	Avg	Long	TD
Fuqua	138	691	5.0	85	7
Pearson	173	503	2.9	30	2
Bradshaw	32	233	7.3	22	1
Bankston	26	122	4.7	31	2
Hoak	40	115	2.6	13	1
Bryant	3	25	8.3	24	0
Wilburn	5	25	5.0	10	0
Cole	9	8	0.9	6	0
Smith	1	6	6.0	5	0
Hanratty	4	-5	-1.3	0	0
Hughes	1	-8	-8.0	-8	0
Team	432	1715	4.0	85	13
Opponents	487	1679	3.4	N/A	8
Receiving	ng				
	No	Yde	Ave	Long	TD

	No.	Yds	Avg	Long	TD
Shanklin	30	691	23.0	81	4
Smith	30	458	15.3	87	2
Hughes	24	332	13.8	72	3
Fuqua	53	289	12.6	57	2
Bryant	8	154	19.3	63	0
Bankston	7	30	4.3	20	0
Staggers	5	118	19.7	31	1
Wilburn	5	77	12.8	15	0
Pearson	6	71	11.8	18	0
Hoak	4.	25	5,3	18	0
Adams	3	36	12.0	17	0
Cole	3	31	10.3	20	0
Team	150	2312	15.4	87	12
Opponents	191	2555	13.4	N/A	21

Passing									
	Att	Cmp	Yds	Cmp%	TD	Int	Long	Sack/Lost	Rating
Bradshaw	218	83	1460	38.1	6	24	87	25/242	31.3
Hanratty	163	54	792	39.3	5	8	72	3/33	44.8
Hoak	2	2	40	100.0	1	0	27	0/0	158.3
Walden	1	1	20	100.0	0	0	20	0/0	118.8
Team	384	150	2312	39.1	12	32	87	28/247	35.4
Opponents	393	191	2555	48.6	21	23	N/A	26/238	63.1

	No.	Yds	Avg	Long	TD
Calland	7	38	5.4	21	0
Allen	4	48	12.0	30	0
Russell	3	64	21.3	37	0
Rowser	3	27	9.0	12	0
Beatty	2	49	24.5	30	1
Hillebrand	2	14	7.0	14	0
Austin	1	55	0.55	55	0
Blount	1	-4	4.0	4	-0
Team	23	266	11.5	37	1
Opponents	32	318	9.9	N/A	1
Punting					
	No.	Yds	Avg	Lg	8
Walden	75	3393	45.2	66	1

	Ret	FC	Yds	Avg	Long	TO
Blount	1	0	52	52.0	52	.0
Staggers	13	12	70	5.4	15	0
Bryant	37	7	159	4.3	33	0
Team	51	19	281	5.5	52	0
Opponents	51	N/A	304	6.0	N/A	0
Kickoff	Ret	urn	S			
	1	lo.	Yds	Avg	Long	TD

	No.	Yds	Avg	Long	1
Blount	18	535	29.7	91	
Pearson	4	114	28.5	35	
Staggers	14	333	23.8	46	
Sharp	1	9	9.0	9	
Wenzel	1	6	6.0	6	
Calland	1	0	0,0	0	
Washington	1	0	0.0	0	
Team	40	997	24,9	91	
Opponents	49	1068	21.8	N/A	

0

0

0

Date	W-L	Score	Opponent	Attendance
9/21	W	16-13	Detroit	51,360
9/28	L	41-27	at Philadelphia	60,658
10/5	L	27-14	St. Louis	45,011
10/12	L	10-7	at N.Y. Giants	62,987
10/18	L	42-31	at Cleveland	84,078
10/26	L	14-7	Washington	47,557
11/2	L	38-34	Green Bay	46,403
11/9	L	38-7	at Chicago	45,856
11/16	L	24-3	Cleveland	47,670
11/23	L	52-14	at Minnesota	47,202
11/30	L	47-10	at St. Louis	43,721
12/7	t	10-7	Dallas	24,990
12/14	1	21-17	N.Y. Giants	21,069
12/21	L	27-24	at New Orleans	72,256

	TD	Ru	Pa	Rt	PAT	FG	2Pt	Pts
Mingo	0	0	0	0	26/26	12/26	0	67
Jefferson	9	0	9	0	0/0	0/0	0	54
Gros	7	4	3	0	0/0	0/0	0	42
Hoak	3	2	1	0	0/0	0/0	0	18
Henderson	3	0	3	0	0/0	0/0	0	18
Bankston	1	1	0	0	0/0	0/0	0	E
Shiner	1	1	0	0	0/0	0/0	D	
Williams	1	0	1	0	0/0	0/0	0	6
McCall	1	0	0	1	0/0	0/0	0	E
Team	26	8	17	1	26/26	12/26	0	218
Opponents	50	17	27	6	49/50	17/25	2	404
Sacks: N/A	Tean	n 33.	0,0	ppo	nents !	52.0		

1969 Final Regular-Season Statistics (Won 1, Lost 13)

	No.	Yds	Avg	Long	T
Hohn	5	64	12.8	24	
Martha	5	37	7.4	15	
Shorter	3	47	15.7	23	
Stenger	3	36	0.51	19	
Russell	2	48	24.0	26	
May	2	4	2.0	2	
Calland	2	0	0.0	0	
Hillebrand	1	14	14.0	14	
Hinton	1	7	7.0	7.	
Woodson	1	0	0.0	0	ð
Team	25	257	10.3	26	U
Opponents	29	535	18.4	N/A	
Punting					
-	No	Yde	Ava	Long	

77 3254 42.3 61

77 3254

65

Ret FC Yds 1 1 9

28 7 133

2

0 0 0.0 Ò 0

2608

23 5.8

n

40.1 N/A

9.0

4.8 23 0

0.0 0 0

nn

	Pittsburgh	Opponent
Total First Downs	210	260
Rushing	81	101
Passing	115	142
Penalty	14	17
Total Net Yards	3626	4401
Avg. Per Game	259.0	314.4
Total Plays	843	898
Avg. Per Play	4.3	4.9
Net Yards Rushing	1542	1732
Avg. Per Game	110.1	123.7
Total Rushes	400	455
Net Yards Passing	2084	2669
Avg. Per Game	148.9	190.6
Sacked/Yards Lost	52/374	33/304
Gross Yards	2458	2973
Att./Completions	391/176	410/227
Completion Pct.	45.0	55.4
Had Intercepted	29	25
Punts/Average	77/42.3	65/40.1
Penalties/Yards	67/659	74/772
Fumbles/Ball Lost	36/16	25/9
Touchdowns	26	50
Rushing	8	17
Passing	17	27
Returns	1	6

	No.	Yds	Avg	Long	TE
Hoak	151	531	3.5	13	- 2
Gros	116	343	3.0	16	1
Bankston	62	259	4.2	15	- 1
Hanratty	10	106	10.6	31	
McCall	30	98	3.3	14	(
Nix	10	70	7.0	20	0
Shiner	14	55	3.9	18	1
Jefferson	4	45	11.5	22	E
Wilburn	2	29	14.5	35	1
Campbell	1	5	5.0	5	
Team	400	1542	3.9	35	. 8
Opponents	455	1732	3.8	N/A	17

67 1079 16.1

20 373 20 190 9.5

17

12 188

12

6

2

176 2458 14.0

227

18.7

7.7 19.3

13.3 80

1.0

4.7 1.0

32.0

16.0

20	0	
18	1	Hoak
22	0	Jefferso
35	0	Campbe
5	0	Martha
35	8	Davis
/A	17	Beatty
		Team
		Oppone
ng	TD	100
53	9	Kick
53	0	
26	1	McCall
20	3	Campbe
34	0	Banksto
15	3	Jefferso
19	0	Woodso
19	0	Davis
8	0	Kolb
5t	1	Team
5	0	Oppone
32	0	
16	0	
53	17	

beatty	· U	1	U	U.U	· U	- 4
Team	37	13	165	4.5	23	0
Opponents	41	N/A	396	9.7	N/A	1
Kickoff	Ret	um	S			
	1	lo.	Yds	Avg	Long	TD
McCall		21	532	25.3	101t	1
Campbell	26		522	20.1	46	D
Bankston	4		89	22,3	41	D
Jefferson		4	80	20.0	27	0
Woodson		1	18	18.0	18	0
Davis		3	0	0.0	0	Ū
Kolb		1	0	0.0	0	0
Team	1	60	1241	21.0	101t	1
Opponents	- 3	46	962	20.9	N/A	1

acole by	r Gillo	uo.			
	01	02	03	04	01
Team	57	47	35	79	0
A In Pilits		2.22	an		

Passing									
	Att	Cmp	Yds	Cmp%	TD	Int	Long	Sack/Lost	Rating
Shiner	209	97	1422	45.4	7	10	63	24/157	60.3
Hanratty	126	52	715	41.3	9	13	41	20/168	41.7
Nix	53	25	290	47.2	2	6	47	7/39	37.2
Hoak	3	2	30	66.7	0	0	16	1/10	99.3
Team	391	176	2458	45.0	17	29	63	52/374	49.4
Opponents	410	227	2973	55.4	27	25	N/A	33/304	75.0

Pts

218 404 Jefferson

Wilburn

Hoak

Hilton

Adams

McCall

Campbell

Opponents

Bankston

Henderson

3	0	0.0	0	0	
1	0	0.0	0	0	
0	1241	21.0	101t	1	
6	962	20.9	N/A	1	
					1
					1
					11.

Notes	
	_

Notes
·

Notes		

Notes

STEELERS HISTORY

STEELERS HISTORY

Notes		

STEELERS HISTORY

Notes		
	_	
<u>y</u>		



FOUNDING PARTNERS

Heinz





GIANT

Coco Cola

UPMC

University of Pittsburgh Medical Center



TELEVISION WITH CONTROL CONT



- DRAFT SHOWS
- MINI CAMP
- A DAY IN THE LIFE...
- MEN'S FANTASY CAMP
- TRAINING CAMP



For all your steelers information go to

STEELERS TV PROGRAMMING NOW AVAILABLE ON COMCAST ON-DEMAND